This document is made available electronically by the Minnesota Legislative Reference Library as part of an ongoing digital archiving project. http://www.leg.state.mn.us/lrl/lrl.asp

January 1999

Minnesota Local Government Pay Equity Compliance Report

Submitted to the Minnesota Legislature by the Department of Employee Relations

200 Centennial Office Building 658 Cedar Street St. Paul, MN 55155-1603 This report is submitted to the Legislature by the Department of Employee Relations (DOER) as required by state law.

"The commissioner of employee relations shall report to the legislature by January 1 of each year on the status of compliance with section 471.992, subdivision 1, by governmental subdivisions."

"The report must include a list of the political subdivisions in compliance with section 471.992, subdivision 1, and the estimated cost of compliance. The report must also include a list of political subdivisions found by the commissioner to be not in compliance, the basis for that finding, recommended changes to achieve compliance, estimated cost of compliance, and recommended penalties, if any. The commissioner's report must include a list of subdivisions that did not comply with the reporting requirements of this section. The commissioner may request, and a subdivision shall provide, any additional information needed for the preparation of a report under this subdivision."

- Minnesota Statutes 471.999

This report was prepared entirely by DOER staff as part of routine work assignments and 20 copies of the report were printed in house. The amount of staff time required to prepare the report would equal approximately \$450.

This document can be made available, upon request, in alternate formats such as large print, Braille or audio tape.

Questions on this report may be directed to the DOER pay equity coordinator at (612) 296-2653.

Page 3

Contents

	Page
Summary	5
Section One Background Information	7
Section Two Summary of Compliance Status of Local Governments	9
Section Three Tests for Compliance	16
Section Four Jurisdictions not in Compliance	18
Section Five Jurisdictions in Compliance	24

Summary

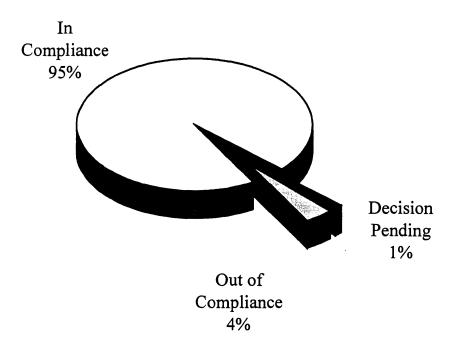
Fifteen years ago the Minnesota Legislature passed the Local Government Pay Equity Act (LGPEA). All local governments (approximately 1600) were required to implement pay equity by December 31, 1991 and submit reports to the Department of Employee Relations (DOER) in January of 1992.

After 1992 when all jurisdictions were required to report, a staggered reporting cycle was implemented whereby each jurisdiction would report once every three years to ensure that pay equity was maintained. This meant that beginning in 1994, approximately one-third of all jurisdictions reported. Another third reported in 1995 and the final third in 1996. Beginning in 1997, the cycle started over. In order to include all jurisdictions, information in this report summarizes the years of 1996, 1997 and 1998.

• Current Status

Due to the staggered reporting that begun in 1994, the current compliance status of local governments includes a composite of results from three reporting years, 1996, 1997 and 1998. At this time, 95% of all jurisdictions are in compliance, 4% are out of compliance and 1% are yet to be decided.

Current Status—Composite of 1996, 1997 and 1998 Reports



Summary of Compliance Status by Jurisdictional Type - Composite 1995, 1996 & 1997

Jurisdiction	In	Out of	Decision	
Туре	Compliance	Compliance	Pending	Total
City	597	30	9	636
County	85	0	2	87
Schools	342	18	4	364
SWCD	86	0	0	86
Other Districts	117	2	0	119
HRAs	75	1	0	76
Townships	76	1	·0	77
Utilities	52	0	0	52
Health Care Fac.	45	2	0	47
TOTAL	1475	54	15	1544

• Maintaining Compliance

In each reporting cycle approximately one-third of all jurisdictions were initially found out of compliance. Jurisdictions found out of compliance in 1996, 1997 and 1998 had previously been in compliance but then did not maintain compliance. While 95% of all jurisdictions are currently in compliance, it is clear that on-going monitoring is needed to ensure that pay equity is maintained.

• Penalty Provision

The penalty provision of the LGPEA allows any non-complying jurisdiction a grace period to achieve compliance prior to any penalty being assessed. Jurisdictions not in compliance are advised that if compliance is not achieved within the grace period and they are found out of compliance a second time, they are subject to a penalty of a 5% reduction in state aid or \$100 per day, whichever is greater. Jurisdictions have the right to appeal the penalty.

Penalties were enforced for the first time in 1994 and this prompted discussion about the penalty process and the formula for calculating penalties. In response to concerns from some legislators, in November of 1995, DOER reconvened its pay equity advisory committee including representatives from local governments, unions and women's groups to consider these issues. The group commended DOER's effort to work with jurisdictions to resolve past inequities for many female employees in exchange for a reduction in penalties, most by 99%. In recent reporting years less than 3% of jurisdictions reporting in a given year have received penalty notices. This appears to indicate that local governments are strongly motivated to avoid penalties by complying with the law. In 1997 DOER initiated an additional reminder notice to non-complying jurisdictions in an effort to further reduce penalties.

Section One Background Information

Requirements of the Law

The Local Government Pay Equity Act (LGPEA) of 1984 (M.S. 471.991 to 471.999) required local governments to "establish equitable compensation relationships" by December 31, 1991. Compliance must be maintained and jurisdictions are evaluated every three years. Other common terms for "equitable compensation relationships" are "comparable worth" or "pay equity."

The purpose of the law is "to eliminate sex-based wage disparities in public employment in this state." Equitable compensation relationships are achieved when "the compensation for female-dominated classes is not consistently below the compensation for male-dominated classes of comparable work value ... within the political subdivision."

The law requires DOER to determine whether local governments have achieved pay equity, based on implementation reports submitted by local governments.

Responsibilities of the Department of Employee Relations

A. Pay Equity Rule Adopted

In 1991 the Legislature authorized DOER to adopt rules under the Administrative Procedures Act to assure compliance with the Local Government Pay Equity Act (Laws 1991, chapter 128, section 2). The department adopted the rule MCAR 3920 in October of 1992.

B. Assistance to Local Governments

During the 15 years since the law was passed, DOER has communicated in various ways with the approximately 1600 local governments required to comply with the law. The department has produced ten technical assistance publications and distributed them free of charge to all local governments.

In addition, DOER has developed computer software to help jurisdictions determine the underpayment of female job classes and calculate the results for several of the compliance tests. A two-disk set was made available for \$15 and approximately 700 copies of the program have been distributed. An upgrade of the program was distributed free of charge. DOER has periodically offered training sessions since 1984, and thousands of individuals from throughout the state have attended.

In 1991, DOER asked employer organizations, unions, and women's groups to name representatives to serve on rulemaking advisory committee. This 30-member group met a number of times to discuss and review compliance guidelines and advise the department on the pay equity rule.

In 1989, DOER established a full-time pay equity coordinator position. The coordinator has assisted local governments through extensive training, telephone consultation, and evaluations of their pay equity reports. In addition to ongoing daily technical assistance, the pay equity coordinator conducted the following major activities in 1998:

- Reviewed and made compliance determinations regarding approximately 100 second reports filed by jurisdictions that were initially found out of compliance in 1997.
- Prepared materials and sent notification packets to approximately 570 jurisdictions required to report in January of 1998.
- Reviewed and made compliance determinations regarding approximately 570 Pay Equity Implementation Reports submitted in 1998.
- Reviewed and made compliance determinations regarding approximately 200 second reports filed by jurisdictions that were initially found out of compliance in 1998.
- Continued an additional step in the non-compliance notification process. Thirty days prior to the end of their grace periods, non-complying jurisdictions that have not submitted a report receive a courtesy reminder letter.
- Distributed hundreds of two publications, "Guide to Understanding Pay Equity Compliance and Computer Reports" and "Instructions for Completing Pay Equity Implementation Report."
- Distributed approximately 100 "Pay Equity Compliance Review" video tapes to interested parties for a nominal fee of \$15.
- Prepared materials, evaluated evidence and continued coordination of an internal team of DOER staff to review and make decisions regarding reconsideration requests and requests for suspension of penalties.
- Conducted meetings with individuals from penalized jurisdictions to discuss their particular circumstances, ways to achieve compliance and action regarding penalties.
- Resolved 11 of 16 penalty cases and settled all contested cases. Prepared findings and conclusions and notified jurisdictions of DOER decisions.
- Sent penalty notices to nine jurisdictions.

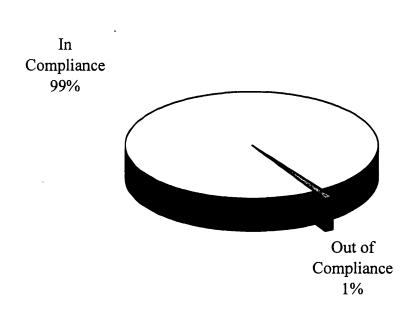
Section Two

Summary of Compliance Status of Local Governments

Due to the staggered reporting schedule that began in 1994, information in this section is divided into four parts; results of reports reviewed in 1996, 1997 and 1998 and a composite summary of reports from all three years.

1996 Reports


After reviewing the 595 reports submitted in 1996, DOER determined that 587 or 99% of the jurisdictions required to report were in compliance. Seven jurisdictions or 1% remain out of compliance and all are pending penalty cases.



Compliance Status—1996 Reports

1997 Reports

The current status of the 344 reports submitted in 1997 shows that 343 or 99.9% are in compliance. There is one jurisdiction out of compliance and this is a pending penalty case.

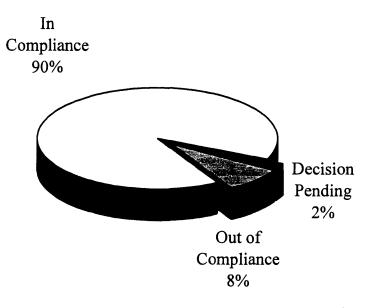


1998 Reports

After the initial review of 574 reports was completed, DOER determined that 399 or 70% of jurisdictions were in compliance and that 161 or 28% were not in compliance. The decision is pending for 14 jurisdictions or 2%.

Jurisdictions found out of compliance were given a grace period of several months to make adjustments and submit new second reports. Non-complying jurisdictions were also given 30 days to file reconsideration requests if they wanted the grace period extended or wanted to explain their particular circumstances and seek a reversal of DOER's decision. A few of the 161 jurisdictions initially found out of compliance have exercised this option.

Over 100 of the 161 jurisdictions initially found out of compliance have now achieved compliance. Any jurisdiction failing to achieve compliance within the grace period and found out of compliance a second time will be subject to a penalty.



Compliance Status—1998 Reports

1998 Reports Continued - Examples of Inequities

DOER is in the process of doing a comprehensive study of inequities typically found in local governments. This study will evaluate the amount of inequities and how the wage gap between male and female employees has changed since the implementation of the LGPEA. This study is not yet complete, but DOER has identified typical inequities found in the 1998 reports.

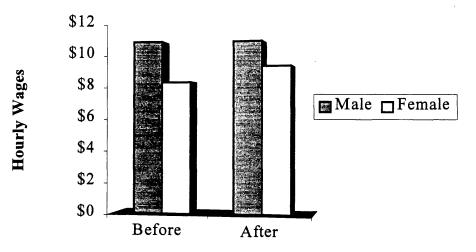
The sample is made up primarily of cases where females were paid less than males even though their job evaluation ratings indicated otherwise. In addition, disparities in this sample could not be accounted for by length of service or performance differences. For example, a female in the position of city clerk, rating of 275 points, was paid less than a male in a maintenance position with a rating of 213 points. The dollar amounts of such inequities were calculated for this sample.

Typical inequities in cities were found primarily between city clerks and maintenance workers. In schools, female classes of secretarial and food service workers were paid less than male classes of custodians and bus drivers. In other types of jurisdictions, females holding clerical or accounting positions were paid less than male caretakers or light equipment operators.

The average increase in wages for females in this sample was \$1.12 per hour or 13%. Before the inequities were corrected, the average pay for females was \$8.60 per hour and for males in the sample it was \$11.24 per hour. That is, the females were paid 77% of the wages paid to males despite favorable job evaluation ratings. After adjustments were made, the average pay for females was \$9.72 per hour and for males it was \$11.36 per hour. The wage gap narrowed significantly and, on average, wages for females increased to 86% of the males in the sample.

Wages Before and After Pay Equity Adjustments

(sample jurisdictions where inequities for females were identified)



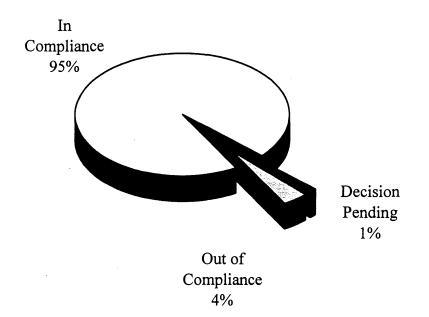
Specific Increases by Position for Sample Inequities

Position	"Before" Hrly. Wage	"After" Hrly. Wage	Hrly. Wage Increase
city clerk	6.65	7.05	0.40
city clerk	8.50	10.99	2.49
city clerk	8.00	9.00	1.00
city clerk/treas	9.00	10.56	1.56
city clerk/treas	9.04	9.60	0.56
city clerk/treas	7.58	8.19	0.61
city clerk/treas	8.11	10.27	2.16
city clerk/treas	11.82	12.44	0.62
clerk/treas	9.00	10.55	1.55
clerk	6.48	8.65	2.17
clerk	9.75	10.19	0.44
clerk	9.64	10.00	0.36
clerk	12.00	13.87	1.87
dep clerk	6.99	8.31	1.32
dep clerk	6.75	7.40	0.65
clerk typist	6.72	7.25	0.53
sec./recept.	10.50	10.90	0.40
sec./recept.	8.74	13.58	4.84
dist. sec.	11.07	11.51	0.44
supt. sec.	9.50	9.79	0.29
secretary	7.28	8.39	1.11
office secretary	10.50	12.00	1.50
dist clerk	11.15	12.78	1.63
office manager	15.82	16.79	0.97
pool manager	7.50	8.00	0.50
janitor	5.71	5.78	0.07
librarian	5.49	7.13	1.64
librarian	11.54	12.70	1.16
lib. teacher aide	7.11	9.00	1.89
dist tech	8.25	10.56	2.31
housing manager	7.00	8.87	1.87
bartender	6.25	6.67	0.42
bartender	6.50	6.80	0.30
bartender	6.90	7.10	0.20
bartender	6.36	6.49	0.13
bartender/waitress	7.07	7.50	0.43
liq. store mgr.	11.29	11.64	0.34
head cook	8.52	8.78	0.26
head cook	10.10	10.90	0.80
comm. ed. coord.	7.80	10.75	2.95

Composite of 1996, 1997 and 1998 Reports

Due to the staggered reporting cycle begun in 1994, the current compliance status of local governments includes a composite of information from three reporting years 1996, 1997 and 1998. As of January 1999, 95% of all jurisdictions are in compliance, 4% are out of compliance and 1% are yet to be decided.

Compliance Status Composite of 1996, 1997 and 1998



A listing of all jurisdictions currently in compliance is in Section Five. Of the jurisdictions still out of compliance, most have time remaining in their grace periods to submit new reports that pass all compliance tests. In the event that any of these jurisdictions does not achieve compliance within the grace period, they will receive a second notice of non-compliance and a penalty notice.

Section Three Tests for Compliance

A. Tests for Compliance

The tests for compliance are summarized below. Complete details for each of the tests can be found in the pay equity rule. The "recommended action" after each is a brief overview of the general advice DOER gave to jurisdictions that did not pass a particular test. Reports to each jurisdiction were individualized and identified specific problems and requirements to pass the compliance test(s).

1. Completeness and accuracy test (CA) - determines whether jurisdictions have filed reports on time, included correct data and supplied all required information.

Recommended action: Supply any required information not included in the report, make certain all data is correct and submit report by the required date.

2. Statistical analysis test (ST) - compares salary data to determine if female classes are paid consistently below male classes of comparable work value (job points). Software is used to calculate this test. For smaller jurisdictions, the alternative analysis is used instead of the statistical analysis.

Recommended action: Adjust salaries to reduce the number of female classes compensated below male classes of comparable value, or reduce the difference between the average compensation for male classes and female classes to the level where it is not statistically significant.

3. Alternative analysis test (ALT) - compares salary data to determine if female classes are paid below male classes even though the female classes have similar or greater work value (job points). Also evaluates the compensation for female classes rated lower than all other classes to see if it is as reasonably proportionate to points as other classes.

Recommended action: Eliminate the amount of the inequity identified between the salaries for female classes and male classes.

4. Salary range test (SR) - compares the average number of years it takes for individuals in male and female classes to reach the top of a salary range. This test only applies to jurisdictions that have classes where there is an established number of years to move through salary ranges.

Recommended action: Bring more consistency to the average number of years it takes to move through a salary range for male and female classes to meet the minimum standard for passing the test.

5. Exceptional service pay test (ESP) - compares the number of male classes in which individuals receive longevity or performance pay above the maximum of the salary range to the number of female classes where this occurs. This test applies only to jurisdictions that provide exceptional service pay.

Recommended action: Bring more consistency to the number of male and female classes receiving exceptional service pay to meet the minimum standard for passing the test.

B. Summary of Tests Failed After Initial Review

Of the 161 jurisdictions whose 1998 reports were initially found out of compliance, 39% failed the completeness and accuracy test and 48% failed either the statistical or alternative analysis tests and. A specific breakdown regarding each test follows:

Test Failed	Number
Completeness and Accuracy Test	63
Statistical Analysis Test	22
Alternative Analysis Test	55
Salary Range Test	9
Exceptional Service Pay Test	6
More Than One Test	6
Total	161

Section Four Jurisdictions Not in Compliance

A. Jurisdictions Not in Compliance - Penalty May Be Assessed

The jurisdictions listed below are currently out of compliance but at this time no penalties have been assessed. Most jurisdictions on this list have recently submitted reports yet to be reviewed or they submitted reconsideration requests. Any jurisdiction on this list could receive a penalty notice at a later time if they fail to submit a new report that passes all compliance tests. The specific actions DOER recommended to each jurisdiction to achieve compliance are described in the previous section.

Jurisdiction	Test(s) Failed	Est. Monthly Cost to Achieve Compliance	Cost as % Payroll
		×.	•
Cities		00 (
Alexandria	ST	236	0.1
Appleton	CA		0.1*
Bayport	ST	61	0.1
Bigfork	ALT	29	0.1
Cass Lake	ST	60	0.1
Delano	ST	311	0.7
Dundee	CA	*	0.1*
Elbow Lake	ALT	320	0.1
Gary	ALT	52	2.6
Gilbert	ST,SR	468	0.6
Hartland	ALT	*	0.1*
Lewiston	ALT	294	1.8
Madelia	ST	94	0.2
Maple Grove	ST	2780	0.4
Marshall	ESP	*	0.1
Milan	CA	0	0.0
Minnetonka	ESP	*	0.1*
Moorhead	CA	*	0.1*
Morris	ST	781	0.6
Pierz	CA	*	0.1
Ramsey	ST	46	0.1
South Haven	ALT	151	1.6
Stewartville	ST	116	0.1
Winona	ESP	*	0.1*
Winsted	ALT	62	0.1
School Districts			
ISD No. 347 Willmar	ST	4000	0.2
ISD No. 402 Hendricks	Alt	2074	2.7
ISD No. 423 Hutchinson	SR	*	0.1*

ISD No. 486 Swanville	ALT	303	0.2
ISD No. 561 Goodridge	SR	*	0.1*
ISD No. 577 Willow River	ST	25	0.1
ISD No. 627 Oklee	ALT	144	0.1*
ISD No. 630 Red Lake Falls	ALT	720	0.4
ISD No. 717 Jordan	ESP	*	0.1*
ISD No. 743 Sauk Centre	ESP	*	0.1*
ISD No. 787 Browerville	SR	*	0.1*
ISD No. 806 Elgin-Millville	SR	*	0.1*
ISD No. 879 Delano	CA	*	0.1*
ISD No. 891 Canby	CA	*	0.1*
ISD No. 2159 Buffalo Lk-Hector	ST	550	0.2
Health Care Facilities			
Lakewood Health System	CA,ST	9600	1.8
Ridgewood Medical Center	SR	*	0.1*
HRA's			
Becker County HRA	CA	*	0.1*
Townships			
Albert Lea	CA	*	0.0*
Others			
Redwood-Cottonwood Rivers Con.	ALT	200	4.8
SELCO	CA	*	*

* Data to calculate a specific amount was not provided to DOER, but based on DOER analysis of average costs, this is the estimated cost to achieve compliance. All cost estimates less than 0.1% of payroll were rounded to 0.1%.

B. Jurisdictions Not in Compliance - Penalties Assessed

The jurisdictions listed on the following pages have received a second notice of noncompliance with the Local Government Pay Equity Act and a notice that they are subject to a penalty. DOER has also specified the reason for non-compliance, recommended actions to achieve compliance and estimated the cost of achieving for compliance for each of these jurisdictions.

Prior to any penalties being assessed, each jurisdiction on this list had several opportunities to avoid such a notice. Each received a first notice of non-compliance and each was given a grace period to make corrections and achieve compliance. They also were:

- warned that failure to achieve compliance by the end of the grace period would result in a second notice of non-compliance and a penalty notice. Also, that the penalty would be the greater of a 5% reduction in state aid or \$100 per day, assessed from the original deadline for compliance and would continue until compliance was achieved.
- advised of the reason they were found out of compliance, the results of the tests for compliance and an explanation of the results.
- encouraged to contact DOER for technical assistance and review of potential salary and other adjustments to see if they would meet compliance requirements.
- advised to request reconsideration if they wished to explain circumstances and ask for a reversal of DOER's decision, or request an extension of the grace period to achieve compliance.

All penalized jurisdictions had the option to request a suspension of the penalty and/or file a contested case appeal. Penalties may not be imposed while an appeal is pending.

The law allows DOER to consider the following factors when deciding whether to suspend any portion of a penalty: circumstances beyond a jurisdiction's control, severe hardship, non-compliance due to factors unrelated to gender, and steps the jurisdiction has taken to achieve compliance. Jurisdictions also have the option to submit a contested case appeal on the new penalty amounts.

Because penalties continue until compliance is achieved, jurisdictions that do not achieve compliance are subject to additional penalties. No penalties may be imposed until the end of the legislative session in which DOER submits a report listing a jurisdiction as not in compliance. DOER makes compliance decisions on an ongoing basis and updates the legislature annually.

Information on Penalized Jurisdictions

Described below is a summary of the penalty cases that have been resolved since 1994. Following the summary is a list of eight penalty cases that are currently pending. All jurisdictions that received penalty notices twice failed to pass one or more compliance tests and therefore received a second notice of non-compliance and a penalty notice for failure to comply with the Local Government Pay Equity Act M.S. 471.991 - .999.

In all penalty cases that have been resolved jurisdictions exercised their right to request a suspension of the penalty. In each case DOER made a decision on the jurisdiction's request for a suspension of the penalty and issued a "Findings and Conclusions" report. This report detailed the circumstances of the case and identified the portion of the penalty that would be suspended. In all cases jurisdictions achieved compliance and took the necessary steps to ensure that penalties would be reduced to a significant degree.

Penalty Cases Resolved 1994-1997

Between 1994 and the end of 1997, a total of 71 penalty cases were resolved. Penalized jurisdictions included 33 cities, 21 school districts, 5 counties and 12 other types of jurisdictions.

In over 40 of the cases, lump sum payments were made to individuals in female-dominated classes where inequities existed. Approximately 1.5 million dollars was paid to approximately 1000 employees. In most cases penalties were reduced by 99% and a total of \$192,149 was paid to the general fund. Specific details on each of the penalized jurisdictions has appeared in previous reports to the legislature.

Penalty Cases Resolved in 1998

Information as of January 15, 1999

Jurisdiction	Original	Final Amount	Considerations for Reducing Original
	Penalty		Amount of Penalty
Cities			
Aitkin	\$ 37,400	\$ 500	\$10,918 to one employee
Cook	\$ 37,500	\$ 500	\$29,514 to eight employees
Harris	\$ 29,600	\$ 500	reported late and/or inaccurately
Prior Lake	\$ 51,800	\$ 518	reported late and/or inaccurately
Rogers	\$ 29,600	\$ 500	reported late and/or inaccurately
Trimont	\$ 34,700	\$ 500	reported late and/or inaccurately
Counties			
Douglas County	\$ 83,600	\$ 836	reported late and/or inaccurately
School Districts			
Barnum ISD No. 91	\$200,065	\$ 2000	\$3086 to 24 employees
Others			
Eveleth Recreation Dept.	\$ 30,400	\$ 0	merged with another entity
Mahnomen County & Village	\$ 31,800	\$ 0	became private entity
Hospital			
Sibley County Cooperative	\$ 30,400	\$ 0	merged with another entity
Center			
Totals		\$ 5854	\$43,518 to 33 employees

Summary - Penalty Cases Resolved in 1998 - Total of 11

6 cities, 1 county, 1 school district and 3 others

Penalty Cases Pending

Information as of January 15, 1999

Cities		
Barrett	\$ 29,600	decision pending
Canton	\$ 29,600	decision pending
Clear Lake City	\$ 26,000	decision pending
Harmony City	\$ 47,500	decision pending
Rush City	\$ 29,600	decision pending
School Districts		
ISD No. 88 New Ulm	\$507,277	decision pending
ISD No. 628 Plummer	\$ 49,000	decision pending
ISD No. 2154 Eveleth/Gilbert	\$473,052	decision pending

Summary - Penalty Cases Pending - Total of 8

5 cities, 3 school districts

Page 23

Section Five Jurisdictions in Compliance

Cities

City Ada Adams Adrian Afton Aitkin Akeley Albany Albert Lea Albertville Alden Alpha Altura Alvardo Amboy Andover Annandale Anoka Apple Valley Arco Arden Hills Argyle Arlington Ashby Askov Atwater Audubon Aurora Avoca Avon Babbitt Backus Badger Bagley Balaton Barnesville Barnum Battle Lake Baudette Baxter Beardsley Beaver Bay Becker Belgrade **Belle** Plaine

Bellingham Belview Benson Bertha Bethel **Big Falls Big** Lake Birchwood Bird Island Biscav **Biwabik** Blackduck Blaine **Blooming Prairie** Bloomington Blue Earth Bovey Boyd Braham Brainerd Brandon Breckenridge **Breezy Point** Brewster Bricelyn Brooklyn Center Brooklyn Park Brooten Browerville **Browns Valley** Brownsdale Brownsville Brownton Buffalo **Buffalo** Lake Buhl Burnsville Butterfield Byron Caledonia Callaway Calumet Cambridge Canby Cannon Falls Carlos Carlton

Carver Center City Centerville Ceylon Champlin Chandler Chanhassen Chaska Chatfield Chisago City Chokio **Circle Pines** Clara City Claremont Clarissa Clarkfield Clarks Grove Clearbrook Clearwater Clements Cleveland Climax Clinton Clontarf Cohasset Cokato Cold Spring Coleraine Cologne **Columbia Heights** Comfrey Conger Cook **Coon Rapids** Corcoran Cosmos **Cottage Grove** Cottonwood Cromwell Crookston Crosby Crosslake Crystal Currie Danube Danvers Darwin

Dassel Dawson Dayton De Graff Deephaven Deer River Deerwood Delavan Dellwood Detroit Lakes Dilworth Dodge Center Donnelly Duluth Dundas Dunnell Eagan Eagle Bend Eagle Lake East Bethel East Grand Forks East Gull Lake Echo Eden Prairie Eden Valley Edgerton Edina Elgin Elizabeth Elk River Ellendale Ellsworth Elmore Ely Elysian Emily Emmons Erhard Erskine Evansville Eveleth Excelsior Eyota Fairfax Fairmont Falcon Heights Faribault Farmington **Fergus Falls** Fertile Fifty Lakes Finlayson

Flensburg Floodwood Foley Forest Lake Foreston Fosston Fountain Franklin Frazee Freeport Fridley Frost Fulda Gaylord Geneva Gibbon Gilman Glencoe Glenville Glenwood Glyndon Golden Valley Gonvick Good Thunder Goodhue Goodridge Goodview Graceville Grand Marais Grand Meadow **Grand Rapids Granite Falls** Green Isle Greenbush Greenfield Grey Eagle Grove City Grygla Hackensack Hadley Hallock Halstad Ham Lake Hamburg Hancock Hanley Falls Hanover Hanska Harris Hastings Hawley Hayfield

Hayward Hector Henderson Hendricks Hendrum Henning Herman Hermantown Heron Lake Hewitt Hibbing Hill City Hills Hilltop Hinckley Hitterdal Hoffman Hokah Holdingford Holland Hopkins Houston Howard Lake Hoyt Lakes Hugo Hutchinson Independence International Falls Inver Grove Heights Ironton Isanti Isle Ivanhoe Jackson Janesville Jasper Jeffers Jordan Kandivohi Karlstad Kasota Kasson Keewatin Kelliher Kellogg Kennedy Kensington Kenyon Kerkhoven Kettle River Kiester Kilkenny

Kimball Kinnev La Crescent La Prairie Lafayette Lake Benton Lake Bronson Lake City Lake Crystal Lake Elmo Lake Lillian Lake Park Lake Shore Lake St. Croix Beach Lake Wilson Lakefield Lakeland Lakeville Lamberton Lancaster Lanesboro Lauderdale Le Center Le Sueur LeRoy Lester Prairie Lewisville Lexington Lindstrom Lino Lakes Lismore Litchfield Little Canada Little Falls Littlefork Long Lake Long Prairie Longville Loretto Lucan Luverne Lyle Lynd Mabel Madison Madison Lake Mahnomen Mahtomedi Mankato Mantorville Maple Lake Maple Plain

Mapleton Mapleview Maplewood Marble Marietta Marine on St. Croix Maynard Mazeppa McGregor **McIntosh** Medford Medina Melrose Menahga Mendota Heights Mentor Middle River Milaca Millerville Milroy Miltona Minneapolis Minneota Minnesota Lake Minnetonka Beach Minnetrista Montevideo Montgomery Monticello Montrose Moose Lake Mora Morgan Morristown Morton Motley Mound Mounds View Mountain Iron Mountain Lake Murdock Nashwauk Nerstrand Nevis New Auburn New Brighton New Hope New London New Prague New Richland New Ulm New York Mills

Newfolden Newport Nicollet Nisswa North Branch North Mankato North Oaks North St. Paul Northfield Northome Norwood Young America Oak Grove Oak Park Heights Oakdale Odessa Ogema Ogilvie Okabena Oklee Olivia Onamia Orono Oronoco Orr Ortonville Osakis Oslo Osseo Ostrander Otsego Owatonna Palisade Park Rapids **Parkers Prairie** Paynesville **Pelican Rapids** Pennock Pequot Lakes Perham Peterson Pillager Pine City **Pine Island** Pine River Pipestone Plainview Plato Plummer Plymouth Preston Princeton Prinsburg

Prior Lake Proctor Randall Ranier Raymond Red Lake Falls Red Wing **Redwood Falls** Remer Renville Rice Richfield Richmond Robbinsdale Rochester Rock Creek Rockford Rogers Rollingstone Rose Creek Rosemount Roseville Rothsay Round Lake Royalton Rushford Rushford Village Rushmore Russell Sacred Heart Sandstone Sartell Sauk Centre Sauk Rapids Savage Scanlon Sebeka Shafer Shakopee Shelly Sherburn Shoreview Shorewood Silver Bay Silver Lake Slavton Sleepy Eye South St. Paul Spicer Spring Grove Spring Lake Park Spring Park

Spring Valley Springfield St. Anthony St. Bonifacius St. Charles St. Clair St. Cloud St. Francis St. Hilaire St. James St. Joseph St. Leo St. Louis Park St. Michael St. Paul St. Paul Park St. Peter Stacy Staples Starbuck Stephen Stewart Stillwater Stockton Storden Swanville Taconite **Taylors Falls** Thief River Falls Thomson Tonka Bay Tower Tracy Trimont Truman Twin Valley Two Harbors Tyler Ulen Underwood Upsala Vadnais Heights Vergas Verndale Vernon Center Vesta Victoria Virginia Wabasha Wabasso Waconia Wadena

÷.

Wahkon Waite Park Waldorf Walker Walnut Grove Walters Wanamingo Warren Warroad Waseca Watertown Waterville Watkins Watson Waubun Waverly Wayzata Welcome Wells West Concord West St. Paul Westbrook Wheaton White Bear Lake Willernie Williams Willmar Wilmont Windom Winger Winnebago Winthrop Winton Wolf Lake Wolverton Wood Lake Woodbury Worthington Wrenshall Wykoff Wyoming Zimmerman Zumbrota Counties **Aitkin County** Anoka County Becker County **Beltrami** County

Big Stone County Blue Earth County

Brown County Carlton County Carver County Cass County Chippewa County Chisago County Clay County Clearwater County Cook County Cottonwood County Crow Wing County Dakota County Dodge County **Douglas** County Faribault County **Fillmore County** Freeborn County Goodhue County Grant County Hennepin County Houston County Hubbard County Isanti County Itasca County Jackson County Kanabec County Kandiyohi County **Kittson County**

Koochiching County Lac Oui Parle County Lake County Lake of the Woods County Le Sueur County Lincoln County Lyon County Mahnomen County Marshall County Martin County McLeod County Meeker County Mille Lacs County Morrison County Government Center Mower County Murray County Nicollet County Nobles County Norman County **Olmstead** County Otter Tail County Pennington County **Pine County** Pipestone County Polk County Pope County **Ramsey County Personnel**

Redwood County Renville County Rice County **Rock County** Roseau County Scott County Sherburne County Sibley County St. Louis County Stearns County Administration Center Steele County Stevens County Swift County **Todd County** Traverse County Wabasha County Wadena County Waseca County Washington County Watonwan County Wilkin County Winona County Wright County Yellow Medicine County

Health Care Facilities

- Appleton Municipal Hospital/ Nursing Home Arlington Municipal Hospital **Cannon Falls Community Hospital District** Cedarview Nursing Home Chippewa County Montevideo Hospital Community Hospital and Health Care Center Cook County North Shore Hospital Cook-Orr Health Care District Cottonwood/Jackson Community Health Service **Countryside Public** Cuyuna Range Hospital District Dassel Lakeside Community Home **Douglas County Hospital** Glacial Ridge Hospital Glencoe Area Health Center Goodhue/Wabasha Community Health Granite Falls Municipal Hospital Hutchinson Area Health Care Inter County Nursing Service Itasca Medical Center
- Itasca Nursing Home Johnson Memorial Health Services L.L.M.P. Community Health Services Lakeview Home Louis Weiner Memorial Hospital Mercy Hospital and Health Care Center Monticello/Big Lake Community Hospital District Multi County Nursing Service Northern Itasca Hospital District Northfield City Hospital Ortonville Area Health Service Parkview Manor Nursing Home Paynesville Community Hospital Pelican Valley Health Center Perham Hospital District Quin County Community Health Service Redwood Falls Municipal Hospital Rice County District One Hospital Shady Lane Nursing Home

Sleepy Eye Municipal Hospital Sunrise Nursing Home Swift County Benson Hospital United Hospital District Western Pope Co. Hosp. Dist. Minnewaska District Hospital Worthington Municipal Hospital

Housing and Redevelopment Authorities

Aitkin County HRA Austin HRA **Bagley Housing Authority** Barnesville HRA Benson HRA Big Stone County HRA Blue Earth HRA Brainerd HRA Breckenridge HRA Cass County HRA Cass Lake HRA Chippewa County HRA Chisholm HRA Clay County Housing and Redevelopment Authority Clearwater County HRA Cloquet HRA Cook HRA Cottonwood HRA Crookston HRA Crosby HRA Dakota County HRA Detroit Lakes HRA **Duluth HRA** Economic Development HRA Ely HRA **Eveleth HRA** Fairmont HRA Fergus Falls HRA Grand Rapids HRA Hibbing HRA International Falls HRA Lake Benton HRA Lincoln County HRA Litchfield HRA Little Falls HRA Luverne HRA Madison HRA Montevideo HRA Moorhead HRA Mora HRA Morrison County HRA

Mound HRA Mountain Lake HRA Mower County HRA New Richland HRA North Mankato HRA Northwest Multi-County HRA Pequot Lakes HRA Pine City HRA Pine River HRA Pipestone HRA Princeton HRA Red Lake Falls HRA Red Wing HRA Redwood Falls HRA SE Minnesota Multi-County HRA Sleepy Eye HRA South St. Paul HRA St. Cloud HRA St. James HRA St. Peter HRA Swift County HRA Thief River Falls HRA Todd County HRA Tracy HRA Virginia HRA Wadena HRA Walker HRA Warren HRA Waseca HRA Washington County HRA Willmar HRA Windom HRA Winona HRA Worthington HRA

Independent School Districts

ISD No. 1 - Aitkin ISD No. 1A - Minneapolis ISD No. 2 - Hill City ISD No. 4 - McGregor ISD No. 6 - South St. Paul ISD No. 11 - Anoka-Hennepin ISD No. 12 - Centennial ISD No. 13 - Columbia Heights ISD No. 14 - Fridley ISD No. 15 - St. Francis ISD No. 16 - Spring Lake Park ISD No. 21 - Audubon ISD No. 22 - Detroit Lakes ISD No. 23 - Frazee ISD No. 24 - Lake Park/Audubon

ISD No. 25 - Pine Point ISD No. 31 - Bemidji ISD No. 32 - Blackduck ISD No. 36 - Kelliher ISD No. 38 - Red Lake ISD No. 47 - Sauk Rapids ISD No. 51 - Foley ISD No. 55 - Clinton-Graceville ISD No. 57 - Beardsley ISD No. 61-6026 West Central Education Dist. ISD No. 62 - Ortonville ISD No. 75 - St. Clair ISD No. 77 - Mankato ISD No. 81 - Comfrey ISD No. 84 - Sleepy Eye ISD No. 85 - Springfield ISD No. 91 - Barnum ISD No. 93 - Carlton ISD No. 94 - Cloquet ISD No. 95 - Cromwell-Wright ISD No. 97 - Moose Lake ISD No. 99 - Esko ISD No. 100 - Wrenshall ISD No. 108 - Norwood ISD No. 110 - Waconia ISD No. 111 - Watertown ISD No. 112 - Chaska ISD No. 113 - Walker-Akeley ISD No. 115 - Cass Lake-Bena ISD No. 116 - Pillager ISD No. 118 - Remer/Longville ISD No. 138 - North Branch Area Schools ISD No. 139 - Rush City ISD No. 146 - Barnesville ISD No. 150 - Hawley ISD No. 152 - Moorhead ISD No. 166 - Cook County ISD No. 173 - Mountain Lake ISD No. 175 - Westbrook ISD No. 177 - Windom ISD No. 178 - Storden-Jeffers ISD No. 181 - Brainerd ISD No. 182 - Crosby-Ironton ISD No. 186 - Pequot Lakes ISD No. 191 - Burnsville-Eagan-Savage ISD No. 192 - Farmington ISD No. 194 - Lakeville ISD No. 195 - Randolph ISD No. 196 - Rosemount-Apple Valley-Eagan ISD No. 197 - West St. Paul ISD No. 199 - Inver Grove Hgts. ISD No. 200 - Hastings

ISD No. 203 - Hayfield ISD No. 204 - Kasson-Mantorville ISD No. 206 - Alexandria ISD No. 207 - Brandon ISD No. 208 - Evansville ISD No. 213 - Osakis ISD No. 227 - Chatfield ISD No. 229 - Lanesboro ISD No. 238 - Mabel-Canton ISD No. 239 - Rushford-Peterson ISD No. 241 - Albert Lea ISD No. 242 - Alden ISD No. 243 - Emmons ISD No. 245 - Glenville ISD No. 252 - Cannon Falls ISD No. 253 - Goodhue ISD No. 255 - Pine Island ISD No. 256 - Red Wing ISD No. 261 - Ashby ISD No. 264 - Herman-Norcross ISD No. 270 - Hopkins ISD No. 271 - Bloomington ISD No. 272 - Eden Prairie ISD No. 273 - Edina ISD No. 276 - Minnetonka ISD No. 277 - Westonka ISD No. 278 - Orono ISD No. 279 - Osseo ISD No. 280 - Richfield ISD No. 281 - Robbinsdale ISD No. 282 - St. Anthony-New Brighton ISD No. 283 - St. Louis Park ISD No. 284 - Wayzata ISD No. 286 - Brooklyn Center ISD No. 294 - Houston ISD No. 297 - Spring Grove ISD No. 299 - Caledonia ISD No. 300 - LaCrescent-Hokah ISD No. 306 - LaPorte ISD No. 308 - Nevis ISD No. 309 - Park Rapids ISD No. 314 - Braham ISD No. 316 - The Greenway Schools ISD No. 317 - Deer River ISD No. 318 - Grand Rapids ISD No. 319 - Nashwauk-Keewatin ISD No. 328 - Sioux Valley ISD No. 330 - Heron Lake-Okabena ISD No. 332 - Mora ISD No. 333 - Ogilvie ISD No. 345 - New London-Spicer ISD No. 356 - Lancaster

ISD No. 361 - International Falls ISD No. 362 - Littlefork-Big Falls ISD No. 363 - South Koochiching ISD No. 371 - Bellingham ISD No. 378 - Dawson ISD No. 381 - Lake Superior ISD No. 390 - Lake of the Woods ISD No. 391 - Cleveland ISD No. 392 - LeCenter ISD No. 394 - Montgomery ISD No. 403 - Ivanhoe ISD No. 404 - Lake Benton ISD No. 409 - Tyler ISD No. 411 - Balaton ISD No. 413 - Marshall ISD No. 414 - Minneota ISD No. 415 - Lynd ISD No. 417 - Tracy ISD No. 418 - Russell ISD No. 421 - Brownton ISD No. 424 - Lester Prairie ISD No. 426 - Stewart ISD No. 427 - Winsted ISD No. 432 - Mahnomen ISD No. 435 - Waubun ISD No. 441 - Newfolden ISD No. 447 - Grygla ISD No. 458 - Truman ISD No. 463 - Eden Vallev ISD No. 465 - Litchfield ISD No. 466 - Dassel-Cokato ISD No. 473 - Isle ISD No. 477 - Princeton ISD No. 480 - Onamia ISD No. 482 - Little Falls ISD No. 484 - Pierz ISD No. 485 - Royalton ISD No. 487 - Upsala Area Schools ISD No. 492 - Austin ISD No. 495 - Grand Meadow ISD No. 497 - Lyle ISD No. 499 - LeRoy/Ostrander ISD No. 500 - Southland ISD No. 505 - Fulda ISD No. 507 - Nicollet ISD No. 508 - St. Peter ISD No. 511 - Adrian ISD No. 513 - Brewster ISD No. 514 - Ellsworth ISD No. 516 - Round Lake ISD No. 518 - Worthington ISD No. 531 - Byron

ISD No. 533 - Dover-Eyota ISD No. 534 - Stewartville ISD No. 535 - Rochester ISD No. 542 - Battle Lake ISD No. 544 - Fergus Falls ISD No. 545 - Henning ISD No. 547 - Parkers Prairie ISD No. 548 - Pelican Rapids ISD No. 549 - Perham ISD No. 550 - Underwood ISD No. 553 - New York Mills ISD No. 564 - Thief River Falls ISD No. 578 - Pine City ISD No. 581 - Edgerton ISD No. 584 - Ruthton ISD No. 592 - Climax ISD No. 593 - Crookston ISD No. 595 - East Grand Forks ISD No. 599 - Fertile-Beltrami ISD No. 600 - Fisher ISD No. 601 - Fosston ISD No. 604 - Mentor ISD No. 611 - Cyrus ISD No. 621 - Mounds View Public Schools ISD No. 622 - North St. Paul-Maplewood ISD No. 623 - Roseville ISD No. 624 - White Bear Lake ISD No. 625 - St. Paul ISD No. 633 - Lamberton ISD No. 635 - Milroy ISD No. 638 - Sanborn ISD No. 640 - Wabasso ISD No. 641 - Walnut Grove ISD No. 656 - Faribault ISD No. 671 - Hills ISD No. 676 - Badger ISD No. 682 - Roseau ISD No. 690 - Warroad ISD No. 695 - Chisholm ISD No. 696 - Elv ISD No. 698 - Floodwood ISD No. 700 - Hermantown ISD No. 701 - Hibbing ISD No. 704 - Proctor ISD No. 706 - Virginia ISD No. 707 - Nett Lake ISD No. 709 - Duluth ISD No. 712 - Mountain Iron-Buhl ISD No. 716 - Belle Plaine ISD No. 719 - Prior Lake-Savage ISD No. 720 - Shakopee ISD No. 721 - New Prague

ISD No. 726 - Becker ISD No. 727 - Big Lake ISD No. 728 - Elk River ISD No. 738 - Holdingford ISD No. 739 - Kimball ISD No. 740 - Melrose ISD No. 741 - Paynesville ISD No. 745 - Albany ISD No. 748 - Sartell St. Stephen ISD No. 750 - Rocori Area Schools ISD No. 756 - Blooming Prairie ISD No. 761 - Owatonna ISD No. 763 - Medford ISD No. 768 - Hancock ISD No. 769 - Morris ISD No. 771 - Chokio-Alberta ISD No. 775 - Kerkhoven-Murdock-Sunburg ISD No. 777 - Benson ISD No. 784 - Appleton ISD No. 786 - Bertha-Hewitt ISD No. 801 - Browns Valley ISD No. 803 - Wheaton ISD No. 810 - Plainview ISD No. 811 - Wabasha-Kellogg ISD No. 813 - Lake City ISD No. 815 - Prinsburg ISD No. 818 - Verndale ISD No. 820 - Sebeka ISD No. 821 - Menahga ISD No. 829 - Waseca ISD No. 831 - Forest Lake ISD No. 832 - Mahtomedi ISD No. 833 - South Washington County ISD No. 834 - Stillwater ISD No. 836 - Butterfield-Odin ISD No. 837 - Madelia ISD No. 840 - St. James ISD No. 846 - Breckenridge ISD No. 850 - Rothsay ISD No. 852 - Campbell-Tintah ISD No. 857 - Lewiston ISD No. 858 - St. Charles ISD No. 861 - Winona ISD No. 876 - Annandale ISD No. 877 - Buffalo ISD No. 880 - Howard Lake - Waverly ISD No. 881 - Maple Lake ISD No. 882 - Monticello ISD No. 883 - Rockford ISD No. 885 - St. Michael-Albertville ISD No. 911 - Cambridge-Isanti ISD No. 912 - Milaca

ISD No. 914 - Ulen-Hitterdal NE Metro Intermediate School District 916 Intermediate School Dist. 917 ISD No. 2134 - United South Central Public Schools ISD No. 2071 - Lake Crystal-Garden City-Vernon Center ISD No. 2125 - Triton ISD No. 2135 Maple River Schools ISD No. 2137 Kingsland Public School ISD No. 2142 St. Louis County Schools ISD No. 2143 Waterville-Elysian-Morristown ISD No. 2144 Chisago Lakes School District ISD No. 2149 - Minnewaska ISD No. 2155-Wadena/Deer Creek ISD No. 2164 - Dilworth-Glyndon-Felton ISD No. 2165 - Hinckley-Finlayson Pub. School ISD No. 2167 - Cottonwood-Wood Lake ISD No. 2168 - NRHEG Public Schools ISD No. 2169 - Murray County Central ISD No. 2170 - Staples/Motley ISD No. 2171 - Kittson Central School ISD No. 2172 - Kenyon/Wanamingo ISD No. 2174 - Pine River-Backus Public Schools ISD No. 2176 - Warren/Alvarado/Oslo ISD No. 2180 - MacCray ISD No. 2184 - Luverne ISD No. 2190 - Yellow Medicine East ISD No. 2198 - Fillmore Central ISD No. 2215 - Norman County East ISD No. 2310 - Sibley E. Schools ISD No. 2311 - Clearbrook-Gonvick ISD No. 2342 - West Central Area Schools ISD No. 2358 - Tri County Schools ISD No. 2364 - Belgrade-Brooten-Elrosa ISD No. 2365 - GFW Gibbon-Fairfax-Winthrop ISD No. 2396 - Atwater-Cosmos-Grove City ISD No. 2397 - LeSueur - Henderson ISD No. 2448 - Martin County West Schools ISD No. 2527 - Halstad-Hendrum ISD No. 2534 - BOLD Bird Island-Olivia-Lk. Lillian ISD No. 2536 - Granada-Huntley-East Chain ISD No. 2580 - East Central Schools ISD No. 2609 - WIN-E-MAC ISD No. 2683 - Greenbush/Middle River ISD No. 2689 - Pipestone-Jasper ISD No. 2711 - Mesabi East ISD No. 2752 - Fairmont Area Schools ISD No. 2753 - Long Prairie/Grey Eagle ISD No. 2754 - Morgan/Franklin ISD No. 2758 - Redwood Falls ISD No. 2759 - Eagle Valley

ISD No. 2805 - Zumbrota-Mazeppa
ISD No. 2835 - Janesville-Waldorf-Pemberton
ISD No. 2853 - Lac Qui Parle Valley
ISD No. 2854 - Ada-Borup Public Schools
ISD No. 2856 - Stephen/Argyle Central
ISD No. 2859 - Glencoe-Silver Lake
ISD No. 2860 - Blue Earth Area Schools
ISD No. 2862 - Jackson County Central
ISD No. 3001 - BDRSH
ISD No. 4003 - New Heights
ISD No. 4004 - Cedar Riverside Community School
ISD No. 4005 - Metro Deaf School
ISD No. 4008 - PACT Charter School
ISD No. 4012 - Emily Charter School

Other

A.L.F. Joint Powers Ambulance Service Anoka Conservation District Anoka-Champlin Fire Board Area Special Education Cooperative Arrowhead Library System Arrowhead Region Computing Consortium Arrowhead Regional Development Commission Arrowhead Regional Corrections Bemidji Regional Interdistrict Council Benton/Stearns Education District #6383 Brainerd/Crow Wing County Airport Commission Brown Nicollet Community Health Board Brown-Nicollet-Cottonwood Clean Water Partnership Carver-Scott Cooperative District #930 Central Minnesota Computing Center Central Minnesota Community Corrections-**Corrections** Center Central MN Education Resource and **Development Council Circle Pines-Lexington Police Department** Cottonwood River Technical Center Crow River Special Educ. Coop. Joint Powers District #937 **Duluth Airport Authority** Duluth State Convention Center Administrative Board East Central Regional Development Commission East Central Regional Library East Central Solid Waste Commission **Education Technology Alliance** Fergus Falls Area Special Education Coop No. 935

Freshwater Education District #6004 Government Trng. Service (GTS) Great River Regional Library Headwaters Regional Development Commission Hennepin Parks Hennepin Technical College Intermediate District 287 Human Services of Faribault and Martin Counties International Falls Recreation Commission Joint Recreation Board Kitchigami Regional Library Lake Agassiz Regional Library Lake Agassiz Special Education Cooperative Lakes Country Service Cooperative Leaf River Education District Marshall Public Housing Commission **MAWSECO District No. 938** Metro ECSU Metro Library Service Agency Metro Mosquito Control District Metronet Metropolitan Airports Commission Metropolitan Council Metropolitan Sports Facilities Commission Mid-Minnesota Development Commission Midwest Special Education Interdistrict Cooperative Minneapolis Community Development Agency Minneapolis Municipal Building Commission Minneapolis Parks and Recreation Board Minneapolis Public Housing Authority Minneapolis Public Library Board Minnesota Counties Information Systems Minnesota River Valley Special Education Cooperative Minnesota State High School League Minnesota Valley Cooperative Center Minnesota Valley Regional Library Minnesota Valley Transit Authority Mississippi Headwaters Board MN Valley Education District #6027 North Central Service Coop 5 North Country Library Cooperative Northeast Service Cooperative Northern Lights Library Network Northwest Hennepin Human Services Council Northwest MN Education Cooperative Services Unit Northwest Regional Development Commission Northwest Regional Library

Northwest Suburbs Cable Communications Commission NW Regional Inter-District Council No. 382-52 Pine-Prairie Cooperative Center Pioneerland Library System Plum Creek Library System Quad Cities Cable Communications Commission Ramsey County District Court Ramsey/Washington Co. Suburban Cable Communications Comm. II **Region 5 Development Commission Region I ESV Information Services Region Nine Development Commission Region V Computer Service** Region VIII North-Welfare Board **Rice Creek Watershed District River Bend Education District #6049** S.A.M.M.I.E. Seaway Port Authority/Duluth South Central Minnesota Inter-Library Exchange (SMILE) South Hennepin - Regional Planning Agency South Lake Minnetonka Public Safety Department Southeast Minnesota Education Service Unit Southern Plains Cooperative Southwest & West Central ECSU Southwest Metro Transit Commission Southwest Regional Development Commission Spirit Mountain Authority St. Bonifacius & Minnetrista Public Safety Department St. Cloud Area Planning Organization St. Cloud Metro Transit Commission St. Paul Port Authority St. Paul Public Housing Agency Stearns-Benton Employment and Training Council T.B. Sheldon Performing Arts Theatre **Technology Information Educational Services** (TIES) **Todd-Wadena Community Corrections** Traverse Des Sioux Library System **Tri-County Commission Corrections** Upper Minnesota Valley Regional Development Comm. Viking Library System Waseca-Le Sueur Regional Library West Central Area Agency on Aging West Hennepin Public Safety Department Wright Technical Center

Soil and Water Conservation Districts Aitkin County SWCD Becker SWCD Beltrami SWCD Benton County SWCD **Big Stone SWCD** Blue Earth County SWCD Brown SWCD Carlton County SWCD Carver County SWCD Cass County SWCD Chippewa County SWCD Chisago SWCD Clay County SWCD Clearwater SWCD Cottonwood SWCD Crow Wing SWCD Dakota County SWCD Dodge County SWCD **Douglas SWCD** East Ottertail SWCD East Polk SWCD Faribault County SWCD Freeborn SWCD Goodhue SWCD Grant County SWCD Hubbard County SWCD Isanti SWCD Itasca County SWCD Kanabec SWCD Kandiyohi SWCD Kittson SWCD Koochiching SWCD Lac Qui Parle SWCD Lake County SWCD Lake Minnetonka SWCD Lake of the Woods SWCD Le Sueur County SWCD Lincoln County SWCD Lyon County SWCD Mahnomen County SWCD Marshall SWCD Marshall-Beltrami SWCD Martin SWCD McLeod SWCD Meeker SWCD Mille Lacs SWCD Morrison SWCD Mower County SWCD Nicollet SWCD

Nobles SWCD

Norman County SWCD North St. Louis SWCD Olmstead SWCD Pennington SWCD Pine County SWCD Pipestone County SWCD Pope SWCD Ramsey County SWCD Red Lake County SWCD Redwood County SWCD Renville County SWCD **Rice SWCD** Rock SWCD Root River SWCD Roseau County SWCD Scott County SWCD Sherburne SWCD Sibley County SWCD So. St. Louis SWCD Stearns County SWCD Steele County SWCD Stevens SWCD Swift County SWCD Todd SWCD Traverse SWCD Wabasha County SWCD Wadena SWCD Waseca SWCD Washington County SWCD Watonwan County SWCD West Ottertail SWCD West Polk SWCD Wilkin SWCD Winona County SWCD Wright SWCD Yellow Medicine SWCD

Townships

Albion Township Arbo Township Balkan, Town of Beaver Creek Township Belgrade Township Big Lake, Town of Biwabik Township Breitung Township Burns Township Cannon Falls, Town of Chisago Lake Township Clearwater, Town of Columbus, Town of

Concord Township Corinna, Town of Dahlgren Township Embarrass, Town of Fair Haven, Town of Fayal, Town of Fish Lake Township Forest Lake, Town of Franconia Township Franklin, Town of Grand Rapids, Town of Great Scott, Town of Greenway Township Hassan, Town of Hollywood Township Ideal Township Iron Range, Town of Irondale Township Krain Township LaGrande, Town of Laketown Township Lakeview Township Leon, Town of Linwood Township Mankato Township Maple Lake, Town of Marysville Township May, Town of Middleville Township Monticello Township Mountain Lake Township Nashwauk Township Nessel Township Nevis, Town of New Scandia Township Newburg Township Northern Township Oak Lawn Township Pokegama Township **Rice Lake Township** Rochester, Town of Rockford, Town of Scandia Valley Township Shingobee, Town of Sibley Township Silver Creek, Town of Silver Creek. Town of Springdale Township St. Augusta Township Stanford Township - Isanti Co. Stillwater, Town of Sverdrup Township

Thomson Township Township Maintenance Association Vasa Township Victor Township Waconia Township Warsaw Township Watertown Township White Bear Township White, Town of Wyoming Township York Township

Utilities

Aitkin Public Utilities Commission Albertville Joint Power Water System Alexandria Board of Public Works Alexandria Lake Area Sanitary District Austin Utilities **Bagley Public Utilities Commission** Blue Earth Light & Water Board of Water Commissioners Bovey-Coleraine Water & Waste Water Commission Chisago Lakes Joint Sewage Treatment Commission City of Babbitt Public Utilities Commission **Delano** Municipal Utilities Dover-Eyota-St. Charles Area Sanitary District East Grand Forks Utilities Elk River Municipal Utilities Glencoe Power & Light Commission Grand Rapids Public Utilities Commission **Hibbing Utilities** Hutchinson Utility Commission Kenyon Municipal Utilities Kittson-Marshall Rural Water Users Lakefield Public Utilities Madelia Municipal Power/Light Marshall & Polk Rural Water System

Marshall Water, Light and Power Commission Middle River-Snake River Watershed District Moorhead Public Service Department Moose Lake Water and Light Commission North Branch Water & Light North Kittson Rural Water System Otter Tail Water Management District **Owatonna Public Utilities** Pope/Douglas Solid Waste Management Prairieland Joint County Compost Facility **Princeton Public Utilities** Prior Lake - Spring Lake Watershed District Proctor Public Utilities Commission **Public Utilities Commission Red Lake Watershed District Redwood Falls Utilities Commission** Rock County Rural Water District Sauk Centre Water, Light & Power Commission Shakopee Public Utilities Commission Sleepy Eye Public Utility Southern Minnesota Municipal Power Agency Spring Valley Public Utilities Commission Springfield Public Utilities Commission **Truman Municipal Light Plant** Upper Minnesota River Watershed District Wells Public Utilities Department West Lake Superior Sanitary District Westbrook Power & Water Department