This document is made available electronically by the Minnesota Legislative Reference Library as part of an ongoing digital archiving project. http://www.leg.state.mn.us/lrl/lrl.asp 950536



Minnesota Amateur Sports Commission 1993 – 1994

Addendum to 1987 – 1992 Report Presented February 1995

The purpose of the Minnesota Amateur Sports Commission (MASC)

is to elevate the social and economic benefits of

sport to enrich the lives of all Minnesotans.

MASC Mission Statement

MASC Background

The MASC was created in 1987 by the Minnesota State Legislature to promote the economic and social benefits of sports. Since then, the MASC has made enormous strides in accomplishing its goals and Minnesota is considered a national role model for its proactive methods in creating benefits from amateur sports. The MASC has been a model agency in creating public /private partnerships. Many MASC projects are funded primarily through private sponsors and partnership organizations.

MASC Goals

- (1) TO CREATE ECONOMIC DEVELOPMENT THROUGH AMATEUR SPORT
 - by attracting major sport events to Minnesota
 - by developing annual sport events, camps and programs that create annual benefits in Minnes ta 55155
 - by assisting Minnesota communities in developing local sports tourism

1993, 1994 Highlights

- Partner to bring 1997 World Figure Skating Championships to Minnesota
- Created three new major annual events: All American Women's Hockey Tournament, All American Women's Soccer Tournament and USA International Hockey Cup
- Assisted local sport committees in: Iron Range, Mankato Area, Moorhead, Mora, Rochester, St. Cloud

(2) TO CREATE THE MAXIMUM OPPORTUNITY FOR SPORT PARTICIPATION FOR ALL MINNESOTANS

- by sponsoring Olympic-style summer and winter State Games events
- by targeting special programs to increase opportunity for women, seniors and disadvantaged
- by supporting Minnesota's amateur sport associations and organizations

1993, 1994 Highlights


- Created opportunities for more than 70,000 Minnesotans via Star of the North Games program since 1988
- Created statewide girls' and women's sports campaign (television, print and in-school) called Breaking Barriers
- Hosted Minnesota Amateur Sports Annual Conference for Minnesota sport organizers
- Launched Minnesota Amateur Sports Commission Foundation, fund raising arm of MASC
- Administered study on Minnesota ice usage and currently completing task force study to build additional ice sheets

(3) TO ESTABLISH MINNESOTA AS A NATIONAL MODEL FOR THE OLYMPIC AND AMATEUR SPORT MOVEMENT

- by developing Olympic-caliber training and event facilities for all winter and summer sports
- by establishing relationships with the national governing bodies and other sport organizations **1993, 1994 Highlights**
 - Administered opening of John Rose Minnesota OVAL
 - Appropriated additional funding for John Rose Minnesota OVAL, National Sports Center, Shooting Sports Center and North American Indigenous Games
 - Supervised successful financial administration of National Sports Center

OET O 6 1995 LEGISLATIVE REFERENCE LIBRARY STATE OFFICE BUILDING

University of Minnesota Aquatic Center, Minneapolis



1993, 1994 Update

The University of Minnesota Aquatic Center continues to attract the most prestigious aquatic sport events available. The University of Minnesota hosted the men's and women's NCAA Swimming and Diving Championships during the past two years. The return on investment from the Aquatic Center well exceeds the original \$3 million invested.

State Investment

\$3 million (1987)

(+ \$15 million U of M resources)

Current Financial Support

Operated by University of Minnesota

Estimated Economic Impact

1990 - 1992 = \$9.076 million 1993 - 1994 = \$26.162 million

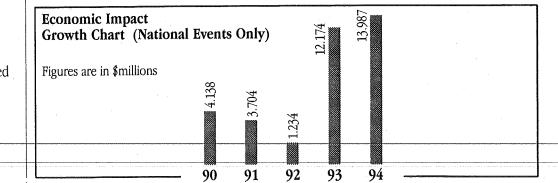
Total economic impact since opening (1990) = \$35.238 million

Estimated Users

1990 - 1992 = 223,729

1993 - 1994 = 513,920

Total users since opening (1990) = 737,649



Sports Served

Diving Swimming Synchronized Swimming Water Polo

Major Events Hosted 1993

Kansas University Diving Gold Country Invitational Ohio State Swimming & Diving Iowa Swimming & Diving 1993 NCAA Women's Swimming & **Diving Championships** Beat the Heat Meet Twin Cities Diving Invitational Midwest Senior Swimming Championships Speedo Junior National Swimming Championships Masters National Swimming Championships National Aquatic Therapy Symposium U.S. Regional Diving Championships Minnesota Invitational Bloomington Invitational 1994 Penn State Swimming & Diving Gold Country Invitational Iowa Swimming & Diving Live From Belize **Ouad Duals Swimming & Diving** All Comers Open Meet Synchronized Swimming Invitational Twin Cities Diving Winter Invitational Men's Big 10 Swimming & Diving Championships 1994 NCAA Men's Swimming & Diving Championships Phillips 66 National Diving Championships International Aquatic Exercise Conference U.S. Diving Technical Directors Conference Beat the Heat Meet National Age Group Synchronized Swimming Championships Midwest Senior Championships Iowa State Swimming & Diving

Minnesota Invitational Bloomington Invitational

National Sports Center, Blaine

Sports Served

Athletics (track and field) Basketball Cycling In—Line Skating Jazzercise Judo Karate Rugby Soccer Taekwondo Tennis Ultimate Disk Volleyball Weightlifting Wrestling


Major Events Hosted

1993

Minnesota Wrestling Invitational USA CUP International Youth Soccer Tournament World Masters Cycling Championships Addidas NSC Soccer Cup International Human Powered Championships National Wheelchair Shooting Championships

1994

Minnesota Wrestling Invitational USA CUP International Youth Soccer Tournament World Masters Cycling Championships Addidas NSC Soccer Cup Snickers U.S. Youth National Soccer Championships Face Off Hockey Camp National Wheelchair Shooting Championships



1993, 1994 Update

The National Sports Center in Blaine has achieved an annual profit of more than \$100,000 for four consecutive years since 1991. The National Sports Center (NSC) continues to utilize its versatile facilities for local, national and international events and training programs. If the NSC were a state park, it would rank third for number of annual visitors.

State Investment

\$14.7 million (1987)\$.4 million (1992)\$.119 million (1994)

Current Financial Support

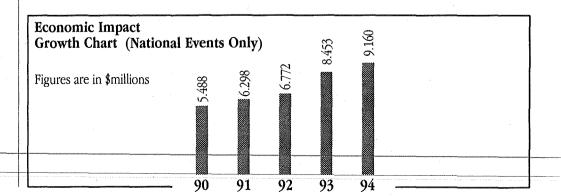
Self-supporting non-profit organization

Estimated Economic Impact


1990 - 1992 = \$18.558 million 1993 - 1994 = \$17.613 million Total economic impact since opening (1990) = \$36.171 million

Estimated Users

1990 - 1992 = 1,158,000 1993 - 1994 = 875,000 Total users since opening (1990) = 2,033,000



National Hockey Center, St. Cloud



1993, 1994 Update

The National Hockey Center continues to successfully support a quality Division I ice hockey program. In addition to meeting University needs of intercollegiate competition, physical education and recreation, the facility hosts national and regional sport programs and camps.

State Investment

\$9.5 million (1987)

Current Financial Support

Operated by St. Cloud State University

Estimated Economic Impact

1990 - 1992 = \$.398 million 1993 - 1994 = \$.392 million Total economic impact since opening (1990) = \$.79 million

8

94

. 196

93

30

92

91

90

Estimated Users

 $\begin{array}{rcl} 1990-1992 = & 156,123 \\ 1993-1994 = & 280,000 \\ & & & & \\ & & & & \\ & & & \\ & & & \\ & & & \\ & & & \\ & & & \\ & & & & \\ & & & \\$

Economic Impact Growth Chart (National Events Only)

Figures are in \$millions

Sports Served

Broomball Curling Figure Skating Ice Hockey Ice Ringette


Major Events Hosted 1993

1993 USA Hockey "Select 16" Training Camp
Home of the St. Cloud State Husky Hockey Team
Home of the St. John's University Hockey Team
High school and public events, programs and camps

1994

1993 USA Hockey "Select 16" Training Camp
Home of the St. Cloud State Husky Hockey Team
Home of the St. John's University Hockey Team
High school and public events, programs and camps

Giants Ridge Recreation Area, Biwabik



1993, 1994 Update

Giants Ridge continues its tradition in hosting national and regional events, while at the same time serving regional recreational needs. Giants Ridge hosts many events that attract out-of-state visitors, including many from nearby Canada. One Winnipeg, Canada tour operator alone sent 110 bus loads of skiers to Giants Ridge during the 1994 season.

State Investment

\$2.2 million (1987)

Current Financial Support

Has a goal to be self-supporting - IRRRB operation

Estimated Economic Impact


1987 – 1992 = \$3.683 million 1993 – 1994 = \$2.302 million

Total economic impact since 1987 expansion = \$5.985 million

Estimated Users

1987 - 1992 = 691,7701993 - 1994 = 274,000

Total users since 1987 expansion = 965,770



Sports Served

Alpine Skiing Archery Biathlon Cross Country Skiing Freestyle Skiing Golf (1996) n–Line Skating Mountain Biking Nordic Combined Ski Jumping Snowboard Skiing


Major Events Hosted 1993

Pepsi Challenge Cup Race Junior Olympics Cross Country Skiing Championships Senior Nationals Cross Country Skiing Championships

1994

Pepsi Challenge Cup Race U.S. National Masters Cross Country Skiing Championships U.S. Cross Country Skiing Championships NCAA/NCSA Cross Country Skiing Championships

National Whitewater/Kayak Center, Carlton



1993, 1994 Update

The National Kayak Center continues to be a favorite site in the U.S. for national and Olympic caliber paddlers. In 1994, the Kayak Center organizers opened their "Outpost Visitor's Center," a natural log structure that serves as a rest stop for athletes and a tourist stop along the river. Thousands of people stopped at the Outpost during its first year.

State Investment

\$.260 million (1989)

Current Financial Support

Carlton Area Chamber of Commerce Kayak Committee in cooperation with the University of Minnesota, Duluth

Estimated Economic Impact

1989 – 1992 = \$.853 million 1993 – 1994 = \$1.293 million **Total economic impact since 1989 = \$2.146 million**

Estimated Users

1989 - 1992 = 26,8741993 - 1994 = 25,745

Total users since 1989 = 52,619

Economic Impact Growth Chart (National Events Only) Figures are in \$millions 642 651 205 268 27 103 89 90 91 92 93 94

Sports Served

Biking Flat Water Canoe Hiking In–Line Skating Whitewater Kayak & Canoe

Major Events Hosted

Champion International Whitewater Series

1994

Outpost Grand Opening Champion International Whitewater Series

Ole Mangseth Memorial Ski Jump, Coleraine



1993, 1994 Update

The Ole Mangseth Memorial Ski Jump is a successful example of a public partnership with a local community group. The Itasca Ski & Outing Club has raised substantial dollars and resources to develop this facility. The investment by the State has enabled them to host regional and national caliber events and camps.

State Investment

\$.175 million (1989)

Current Financial Support

Operated by Itasca Ski & Outing Club

Estimated Economic Impact

1991 – 1992 = \$.097 million 1993 – 1994 = \$.082 million Total economic impact since opening (1991) = \$.179 million

.0567

91

.0401

92

93

<u>4</u>

94

Estimated Users

1987 - 1992 = 2,249 1993 - 1994 = 2,982Total users since opening (1991) = 5,231

Economic Impact Growth Chart (National Events Only)

Figures are in \$millions

Sports Served

Alpine Skiing Cross Country Skiing Ski Jumping


Major Events Hosted

Coleraine Junior Ski Jumping Invitational USSA Thanksgiving Training Camp USSA Christmas Training Camp

1994

Coleraine Junior & Senior Ski Jumping Invitational USSA Christmas Training Camp

John Rose Minnesota OVAL, Roseville



1993, 1994 Update

The John Rose Minnesota OVAL opened late in 1993 and is already a major event and training center for speedskating, bandy and in-line skating. In early 1994, the OVAL became the home for the nation's first ever high school girl's speedskating league. The OVAL hosted five major national/international events in it's first year.

State Investment

\$1.9 million (1992) \$.5 million (1994)

Current Financial Support

Operated by the City of Roseville

Estimated Economic Impact

1993 = \$.114 million (December only) 1994 = \$.316 million Total economic impact since opening (Dec. 1993) = \$.430

Estimated Users

1993/1994 = 85,204

Total users since opening (Dec. 1993) = 85,204

0£7.

Economic Impact Growth Chart (National Events Only)

Figures are in \$millions (Dec. 1993 & 1994 combined)

Sports Served

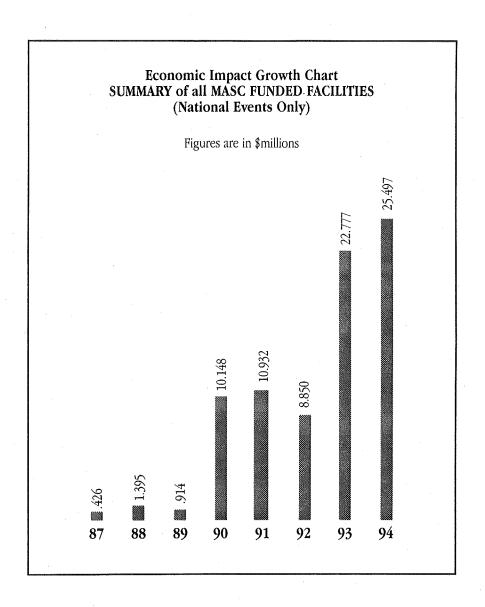
Bandy Ice Hockey Ice Skating In–Line Hockey In–Line Skating Roller Hockey Speedskating

Major Events Hosted 1993/1994*

John Rose Cup Speedskating Championships (1993 & 1994) North American Cup Bandy Championships (1993 & 1994) U.S. National Long Track Speedskating Championships U.S. National In–Line Skating Sprint Championships

*the John Rose OVAL opened officially on December 19, 1993.

ECONOMIC IMPACT & USER NUMBER SUMMARY MASC Affiliate Facilities (1987 – 1994)



Total State Investment in MASC Affiliate Sport Facilities (1987 – 1994) \$35.654 million

Total Return on Investment (economic impact) From MASC Affiliate Sport Facilities (1987 – 1994) \$80.944 million

Total Estimated Users at MASC Affiliate Sport Facilities (1987 – 1994) 4,315,596