Twin Cities Campus

Office of Associate Vice President for Budget and Finance, Chief Financial Officer and Treasurer

Office of Executive Vice President and Provost

334B Morrill Hall 100 Church Street S.E. Minneapolis, MN 55455 612-625-4517

Fax: 612-626-2278 MAR 1 1 2002

February 14, 2002

STATE OFFICE BUILDING

To:

Rep. Jim Knoblach, Chair, House Capital Investment Committee

Rep. Peggy Leppik, Chair, House Higher Education Finance Committee

Sen. Keith Langseth, Chair, Senate Capital Investment Committee

Sen. Deanna Wiener, Chair, Senate Higher Education Budget Division

Sen. Doug Johnson, Chair, Senate Finance Committee

Pam Wheelock, Commissioner, Minnesota Department of Finance

From: Richard Pfutzenreuter

CFO and Treasurer, University of Minnesota

RE:

Capital Appropriation Expenditure Report

As required by Minnesota Statutes 135A.046, I am forwarding you a report on the University's progress in completing projects funded by the State of Minnesota through the HEAPR statute. As has been the University's practice, this report also provides you information about our progress in completing all capital projects funded by the State.

We are pleased with the projects that have been completed and the progress in completing those remaining. All projects funded with appropriations prior to 1998 have been completed and 99% of the funds you have appropriated to the University in 1998 and 2000 have been expended or are contractually obligated with builders.

### Enclosed are:

- 1. Summary graphs showing our progess spending capital appropriations
- 2. A project specific timeline for design and construction
- 3. A detailed financial spreadsheet for all HEAPR and major projects

If you have any specific questions, please call Mike Berthelsen at 612-626-9279.

—Minn. Stat. 135A.046 Subd. 3 —



# Capital Appropriations Expenditure Report

February 15, 2002

### U of M HEAPR Status

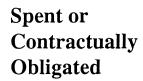



- Funding Summary: \$31 million 1998-2000
  - 2000 \$9 million
  - 1998 \$4 million
- Status January 31, 2002
  - 100 percent allocated to projects in capital budget
  - Percent of Funds Spent or Contractually Obligated
    - **•** 2000 93.8%
    - 1998 95.1%

## U of M HEAPR Status 1998 -2000



Total: \$13 million

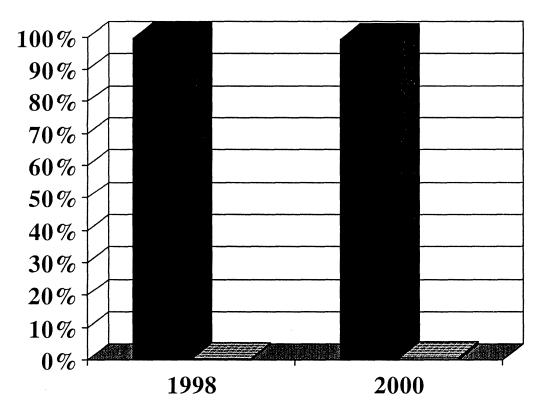




Committed for construction, design or programming

# Status of U of M Total State Capital Appropriations 1998-2000





- Spent or Contractually Obligated
- **Committed for** construction, design or programming

### **Total Appropriations**

1998	\$138.3 million
2000	\$100.2 million


Total \$238.5 million

University of Minnesota

1998 & 2000 MAJOR STATE CAPITAL CONSTRUCTION PROJECTS

**FEBRUARY 2002** 

# SCHEDULE KEY Predesign Regents Approval Plan Review Updates Consultant Selection Design Development Bid & Award Schematic Design Contract Documents Construction



University of Minnesota Status Report: Total Capital Appropriations 1998 to 2000 (Projected 1/31/02) Definitions on last page

(170)boted 1701702) Definitions of last page		(C)		(B-C-D)		
	(B)	Spent or		Allotted		(G)
(A)	Appropriation	Contractually	(D)	but	(F)	Estimated
Project Name	Amount	Obligated	Committed	Uncommitted	Status	Occupancy
2000 State Capital Appropriations: Major Projects						
MOLECULAR & CELLULAR BIOLOGY BLDG	35,000,000	35,000,000	0	0	Construction	04/01/0
ART BUILDING	18,500,000	18.500,000	0		Construction	05/01/0
MICROBIAL & PLANT GENOMICS BLDG	10,000,000	10,000,000	0	_	Construction	12/01/0
PLANT GROWTH FACILITIES-PHASE I	5,963,000	5,963,000	0		Construction	07/01/0
JMC KIEHLE BUILDING RENOV	6,500,000	6,500,000	0	_	Construction	08/01/0
JMD MUSIC PERFORMANCE CENTER	6,100,000	6,100,000	0		Construction	06/01/0
JMM SCIENCE & MATH BLDG RENOV	8,000,000	8,000,000	0		Construction	01/15/0
Min dolertoe a mixtii beba ileitov	0,000,000	0,000,000	Ü	•	Construction	01/15/0
CLOQUET-REM FACILITIES & SEWAGE SYSTEM	300,000	300,000	0	0	Substantial Comp	Occupie
WASECA-SES SWINE RESEARCH FACILITY	850,000	850,000	0	0	Construction	01/15/0
Subtotals - '00 Research & Outreach Ctrs	1,150,000	1,150,000	0	(	)	
00 HEAPR Projects						
AHC DISTRICT CHILLING	4,275,000	4,275,000	0	0	Construction	10/15/
MERG HAZ MATERIALS/AIR QUALITY	193,625	9,756	183,869	0	Programming	TI
MERG ASBESTOS ABATE/ENCAPSULATE	72,000	11,442	60.558	0	Programming	T
NDOOR AIR QUALITY ASSESS & IMPROV	67,000	. 0	67,000		Programming	T
IMC ADA ACCESS IMPROVEMENTS	30,000	18,505	11,495		Programming	Т
IMC FIRE ALARM UPGRADES & NETWK	180,000	65,805	114,195		Programming	Ti
JMC HAZARDOUS WASTE STORAGE FAC	65,000	65,000	0	0	•	02/15/
JMM CAMDEN HALL UTILITY TUNNEL	440,000	440,000	0	0	•	12/15/
ACULTY/STAFF/STUDENT ACCOM FUND	30,000	30,000	0	0		TI
IORTICULTURE RESEARCH FUME HOOD	60,000	60,000	0	-	Substantial Comp	09/30/
SOCIAL SCIENCE SPRINKLER-DESIGN	250,000	250,000	0	0	•	10/01/
JMD ADA SIGNAGE UPGRADES	65,000	65,000	0	0	•	TI
JMD BUILDING SEPARATIONS-PHASE I	500,000	500,000	0	0		Ti
LEVATOR INSTALLATION - SCOTT HALL	370,000	370,000	0	0		04/01/
NVIRON AIR QUALITY ASSESS-MCNEAL	83,000	83,000	. 0	0		12/31/
MUNDSON HALL SPRINKLER SYST 4TH FL	100,000	100,000	0	0		12/31/
SURGERY VENTILIATION STUDY-RAPTOR	5,000	5,000	0	0	•	02/15/
BIERMAN-REMOVAL OF TARTAN FLOORING	30,000	30,000	0		Construction	03/31/
MOOS HIGH PRESS ABSORBER	1,000,000	·	0	0		
SARITA WETLAND STUDY		1,000,000	=	-		07/15/
	3,900	3,900 0	120,000		Pre-Design	04/15/
JMC HEATING PLANT STACK REPAIR JMC SELVIG HALL CRAWLSPACE	120,000		120,000	. 0		TI
MAYO BUILDING CRAWLSPACE	43,000	43,000	0	0	• • • • • • • • • • • • • • • • • • • •	06/15/
Completed Projects	35,000	35,000	0	Ü	Construction	06/15/
Subtotals - '00 HEAPR	982,475 9,000,000	982,475 8,442,882	557,118	0		<del>~~~~~~~~~~~~~~~~~~~~~~~~~~~~~~~~~~~~~</del>
	<i>'</i>	·				
Total - 2000 Appropriations	100,213,000	99,655,882	557,118	(	)	

(E)

d 1\_31\_02 State Appr Balances

Status Report: Total Capital Appropriations 1998 to 2000 (Projected 1/31/02) Definitions on last page

(Projected 1/31/02) Definitions on last page				(E)		
		(C)		(B-C-D)		
	(B)	Spent or		Allotted		(G)
(A)	Appropriation	Contractually	(D)	but	(F)	Estimated
Project Name	Amount	Obligated	Committed	Uncommitted	Status	Occupancy
		•				
1998 State Capital Appropriations: Major Projects						
FOLWELL HALL RENOVATION	690,000	392,253	297,747	0	Schematics Comp	<ul> <li>On Hold</li> </ul>
WALTER DIGITAL TECH CTR	53,600,000	53,600,000	0	0	Substantial Comp	02/15/02
PLANT GROWTH FACILITIES PH I	900,000	900,000	0	0	Construction	07/01/02
UMD ACADEMIC SPACE REN: DESIGN	200,000	150,000	50,000	0	Predesign	TBD
Completed Projects	67,030,000	67,030,000	0	0	-	
98 DIGITAL & UTILITY INFRASTRUCTURE	3,500,000	3,500,000	(0)	(0	) Various	Various
98 EXPERIMENT STATIONS	4,400,000	4,400,000	0	0	Substantial Comp	Occupied
UMC EARLY CHILD DEV CTR	1,391,500	1,391,500	0	0	Substantial Comp	Occupied
UMC KNUTSON H REMODEL	760,000	760,000	0	0	Substantial Comp	Occupied
UMC OWEN H ADD & REMODEL	728,600	728,600	0	0	Substantial Comp	Occupied
UMC UTOC STABLE EXPANSION	919,900	919,900	0	0	Substantial Comp	Occupied
UMC KIEHLE BLDG RENOV: DESIGN	180,000	180,000	0	0	Construction	08/01/02
Subtotals - '98 Crookston	3,980,000	3,980,000	0	0		
'98 HEAPR Projects						
MAYO SPRINKLER - PHASE 2	1,266,074	1,266,074	0	0	Construction	02/01/02
UMC HEATING PLANT STACK REPAIR	196,544	0	196,544	0	Design Dev	TBD
AMUNDSON COMPRESSED GAS STOR FAC	<b>88,</b> 315	88,315	0	0	Construction	01/15/02
ELEVATOR INSTALLATION - SCOTT HALL	136,465	136,465	0	0	Construction	04/01/02
Completed Projects	2,312,601	2,312,601	0	0		
Subtotals - '98 HEAPR	4,000,000	3,803,455	196,544	0		
Total - 1998 Appropriations	138,300,000	137,755,708	544,291	(0	)	
Grand Totals	238,513,000	237,411,590	1,101,410	(0	)	

NOTE: All capital appropriations prior to 1998 have been expended or returned to the State. The only exception being \$37,338 for Haecker Hall which has yet to be billed to the University.

Status Report: Total Capital Appropriations 1998 to 2000 (Projected 1/31/02) Definitions on last page

		(C)		(B-C-D)		
	(B)	Spent or		Allotted		(G)
(A)	Appropriation	Contractually	· (D)	but	(F)	Estimated
Project Name	Amount	Obligated	Committed	Uncommitted	Status	Occupancy

(E)

### Notes:

- 1) Definitions of columns:
  - B. Appropriation Amount: The Legislative appropriation for each project. Although HEAPR funds are appropriated in a block of funds, they are detailed in this report by the University's allocation.
  - C. Spent or Contractually Obligated. The amount the University has paid or will spend to complete projects that have been awarded and have signed contracts.
  - D. Committed: This includes three categories.
    - a. Project scope has been defined and project design is under contract to develop a project to meet the budget. "Committed" equals the forecast project cost based upon the predesign estimate.
    - b. Pre-bid estimate has been completed and bids are being prepared. "Committed" equals the forecast project cost based upon the pre-bid estimate.
    - c. Project is under construction. The "committed" equals the forecasted project cost through close-out.
  - E. Uncommitted: The balance of the appropriation, which has been allotted to a specific project, but has not been spent, encumbered, or pre-encumbered.

### 2) Definitions of project phases:

- a. Programming: Defining in detail the scope of the project, describing the facility components required to accommodate the academic/operational program, and establishing the functional and physical relationships of those components.
- b. Schematic Design: Evaluating alternatives for meeting the project program and establishing the general size, shape, and massing of building elements; exterior finishes; and design criteria for structural, mechanical, and electrical systems.
- c. Design Development: Developing the preliminary design into a detailed design that establishes final floor plans, building elevations, interior and exterior materials, room finishes, building systems, furnishings, and equipment.
- d. Construction Documents: Preparing detailed drawings and specifications required to obtain bids and to describe and direct the construction work.
- e. Bidding: Soliciting bids from contractors for completing the work described in the construction documents.
- f. Construction: Mobilizing of the contractor's equipment, purchasing of building materials, and implementing the work described in the construction documents.
- g. Substantial completion: Completing work on the project to a point that the Owner can occupy and use the facility for its intended use.
- h. Closeout: Making final payments to contractors and vendors, closing all contracts, and preparing the final project accounting.

University of Minnesota Status Report: Total Capital Appropriations 1998 to 2000 (Projected 1/31/02) Definitions on last page

(Projected 1/31/02) Definitions on last page				(E)		
( rejected we well be millione on last page		(C)		(B-C-D)		
	(B)	Spent or		Allotted		(G)
(A)	Appropriation	Contractually	(D)	but	(F)	Estimated
Project Name	Amount	Obligated	Committed	Uncommitted	Status	Occupancy
Summary of University State Capital Appropriations						
2000 Appropriations						
HEAPR Projects	9,000,000	8,442,882	557,118	0		
Major Projects	91,213,000	91,213,000	0	0		
Subtotal	100,213,000	99,655,882	557,118	O		
1998 Appropriations						
HEAPR Projects	4,000,000	3,803,455	196,544	0		
Major Projects	134,300,000	133,952,253	347,747	(0)		
Subtotal	138,300,000	137,755,708	544,291	(0)		
Grand Total: 1998-2000 Appropriations	238,513,000	237,411,590	1,101,410	(0)		
HEAPR Projects Only	13,000,000	12,246,337	753,662	0		
2000 Appropriations						
HEAPR Projects	9,000,000	93.8%	6.2%	0.0%		
Major Projects	91,213,000	100.0%	0.0%	0.0%		
Subtotal	100,213,000	99.4%	0.6%	0.0%		
1998 Appropriations						
HEAPR Projects	4,000,000	95.1%	4.9%	0.0%		
Major Projects	134,300,000	99.7%	0.3%	0.0%		
Subtotal	138,300,000	99.6%	0.4%	0.0%		,
Grand Total: 1998-2000 Appropriations	238,513,000	99.5%	0.5%	0.0%		
HEAPR Projects Only	13,000,000	94.2%	5.8%	0.0%		