Minnesota Governor's Council on Developmental Disabilities Business Results

Federal Fiscal Year 2024

(October 1, 2023 - September 30, 2024)

Executive Summary

As part of its focus on continuous quality improvement, the Governor's Council on Developmental Disabilities (GCDD) uses data to assess progress on its Five-Year Plan and Annual Work Plan. Data are analyzed and compiled into a Business Results report and organized into four results areas: Customer Focus, Financial and Market, Human Resource, and Supplier and Partner.

The Council began publishing the Business Results report more than 20 years ago. During that time, results were presented in terms of levels and trends.

Key observations for each of the four results areas follow:

Customer Focus:

- Total compliments for GCDD products and services continued to trend up for FFY 2024.
- Social media reach and paid impressions increased from FFY 2023.
- The number of PDF downloads and video views increased compared to FFY 2023.

Financial and Market:

The 25% matching fund goal has been exceeded every year in the financial and market results area.

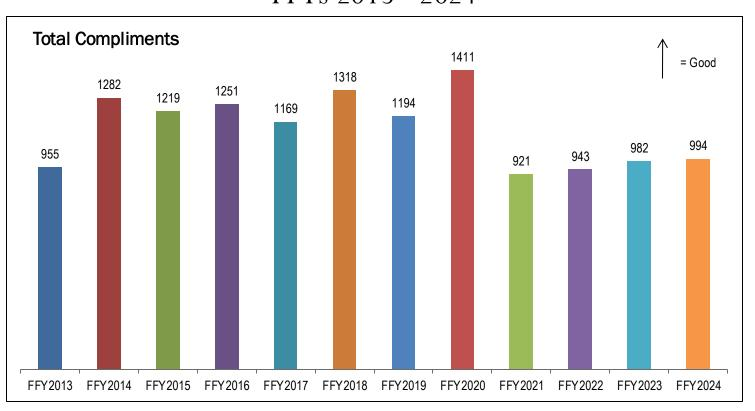
Human Resource:

Training hours for Council members and staff increased compared to FFY 2023.

Supplier/Partner:

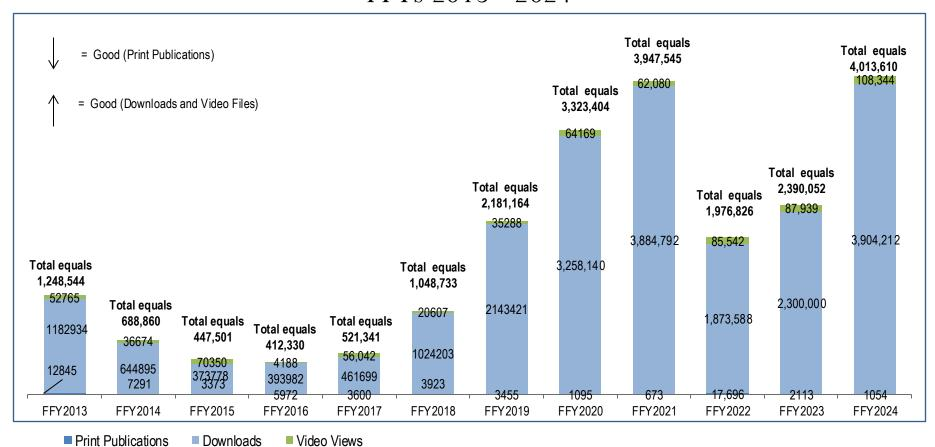
- The pre- and post-IPSII scores increased for individuals attending the Somali and Latinx training sessions and the Partners in Policymaking program.
- The number of students in transition and the number of adults who were employed decreased compared to FFY 2023.
- Training conference attendance increased compared to FFY 2023.

Customer Focus Results
Total Compliments (mail/email)
Technical assistance; timeliness; and presentations, products/services, and Partners in Policymaking
FFYs 2013 - 2024



Business Results

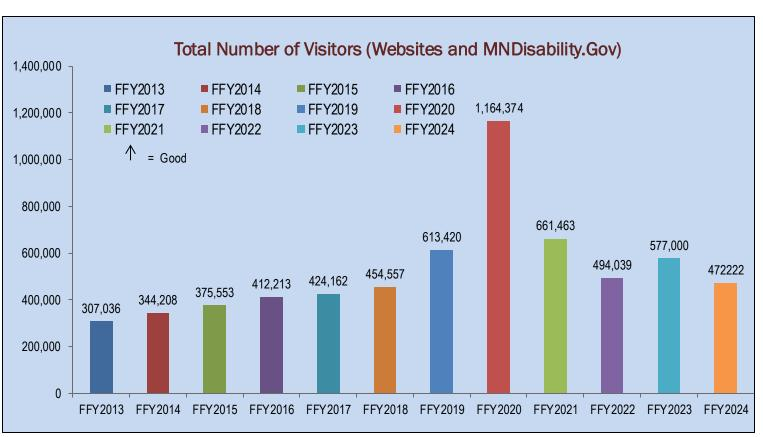
Customer Focus Results
Print Publications, Downloads, and Video Views
FFYs 2013 - 2024



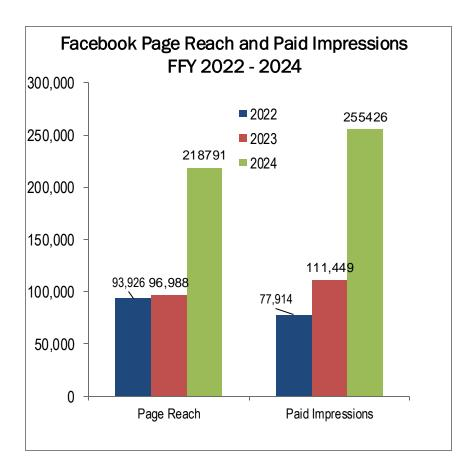
FFYs 2014 and 2015: Decrease in downloads due to IT infrastructure changes; some IP addresses dropped.

FFY 2022: MN.IT did not report data for two months

Customer Focus Results Online Visitors (Websites) FFYs 2013 – 2024

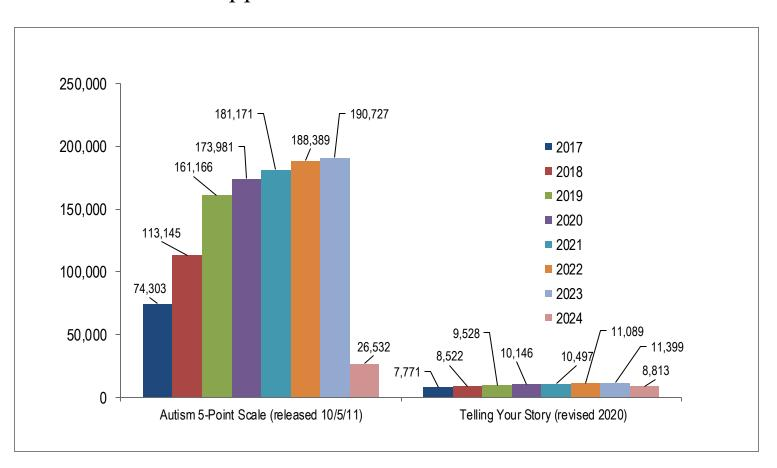


Customer Focus Results Facebook Data



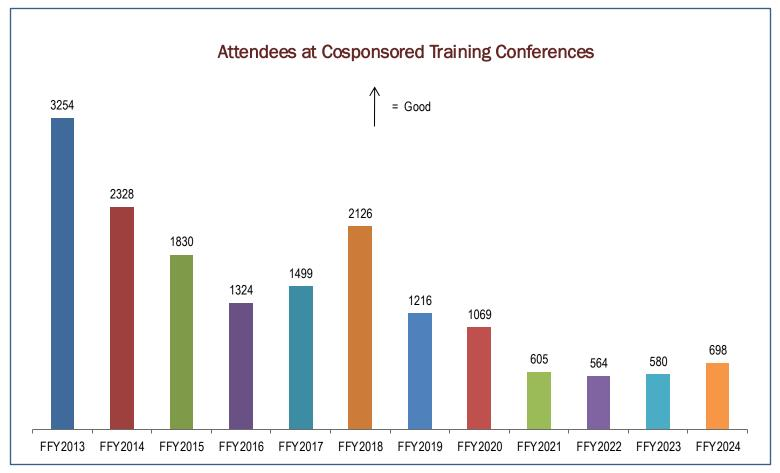
NOTE: Facebook data categories changed FFY2022

Customer Focus Results Mobile App Downloads FFY 2017-2024



NOTE: Totals are cumulative from release date

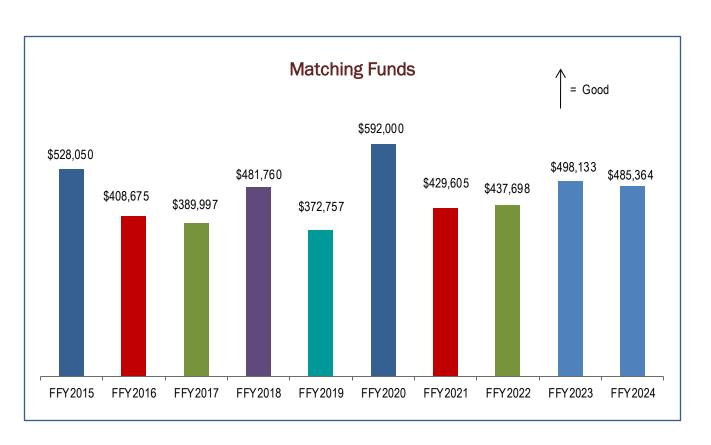
Customer Focus Results
Cosponsored Training Conferences - Attendees
FFYs 2013 - 2024



^{*}After the pandemic, the number of large conferences decreased. Some recent events are for 10 people or fewer.

Business Results

Financial and Market Results Matching Funds FFYs 2015 - 2024



Goal = 25% Match

FFY2024 \$391,955

FFY2023

\$370,668

FFY2022 \$369,645

FFY2021 \$350,475

FFY2020 \$516,524

FFY2019 \$347,922

FFY2018

\$343,490

FFY2017 \$341,603

FFY2016 \$338,347

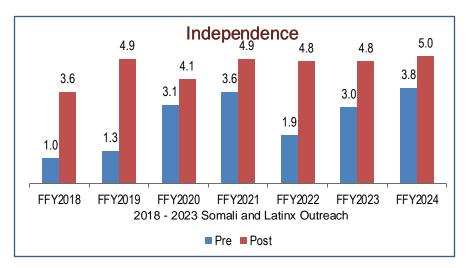
FFY2015 \$337,358

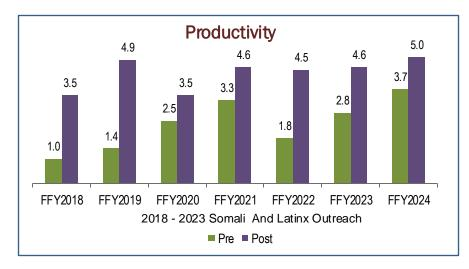
Human Resource Results
Training Hours – Council Members and Staff
FFYs 2013 - 2024

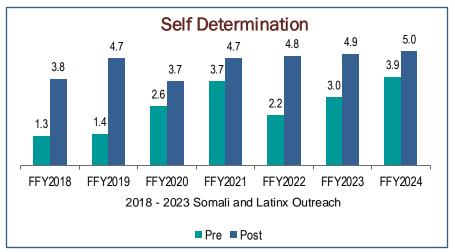


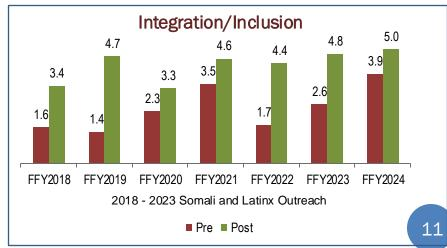
Business Results

Supplier/Partner Results
Somali and Latinx Outreach Pre-Post IPSII (scale of 1 - 5; 5 = highest)
Levels and Trends FFYs 2018 — 2024





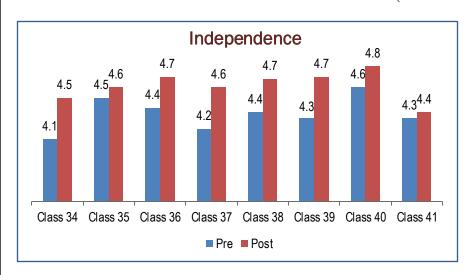


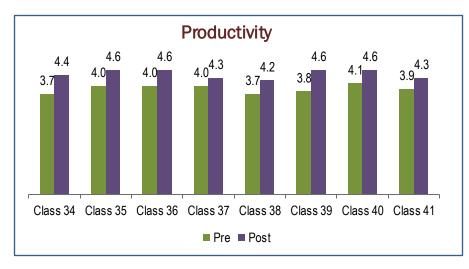


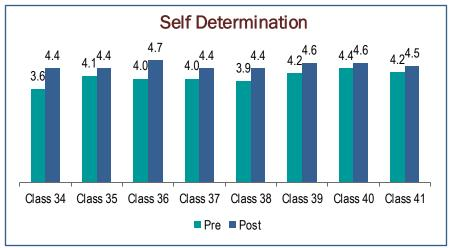
Business Results

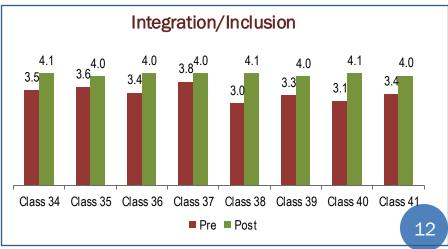
Supplier/Partner Results

Partners in Policymaking Pre-Post IPSII (scale of 1-5; 5= highest) Levels and Trends (Classes 34-41) FFYs 2017-2024



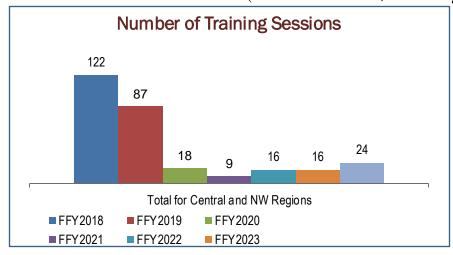


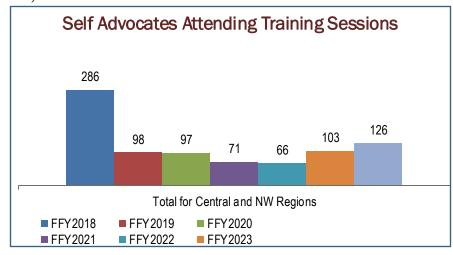


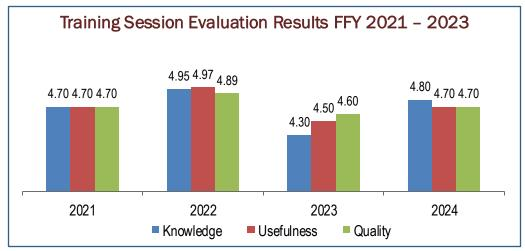


Business Results

Supplier/Partner Results
Self Advocacy – SAM Central and NW Regions
Training Sessions and Attendees, Evaluation Results
(scale of 1-5; 5= highest) FFYs 2019 - 2024

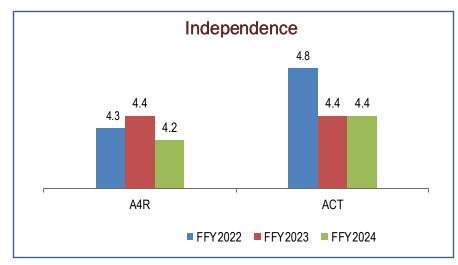


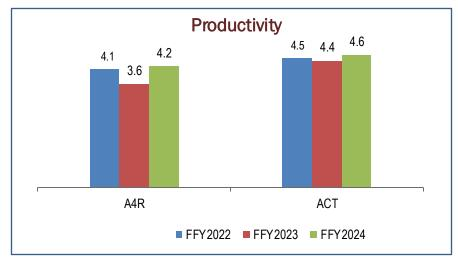





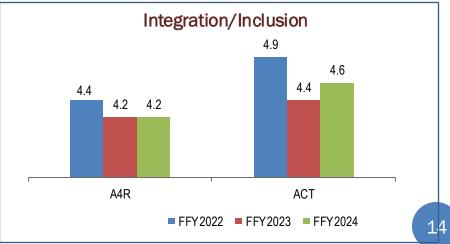
Business Results

Supplier/Partner Results
Self Advocacy – Ambassadors for Respect (A4R) and ACT (SAM)
IPSII (scale of 1 – 5; 5 = highest) FFY 2022 – 2024









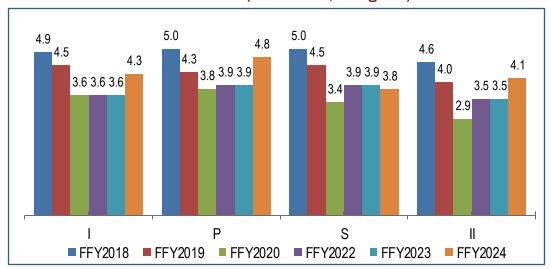
Business Results

Supplier/Partner Results
Individuals Employed, and IPSII Results (scale of 1 - 5, 5 = highest)
FFY 2018 -2024

Individuals Employed

Transition Students FFY2018 FFY2021 FFY2022 FFY2023

IPSII Results (scale of 1-5, 5=highest)



IPSII scores not collected in 2021

Governor's Council on Developmental Disabilities Minnesota Department of Administration

Administration Building 50 Sherburne Avenue Room G10 Saint Paul, Minnesota 55155

> <u>www.mn.gov/mnddc</u> <u>www.mn.gov/mnddc/pipm</u>

Alternative formats are available upon request.

Please contact the Council office:

Call: 651.296.4018

MN Relay Service: 800.627.3529 or 711

Toll Free: 877.348.0505

Email: admin.dd.info@state.mn.us

Reduce, Reuse, Recycle