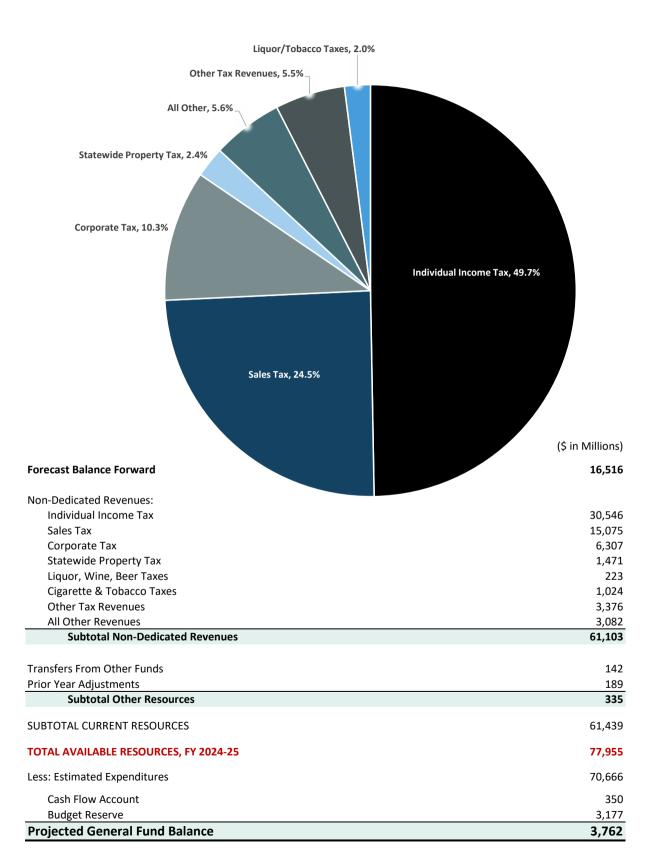
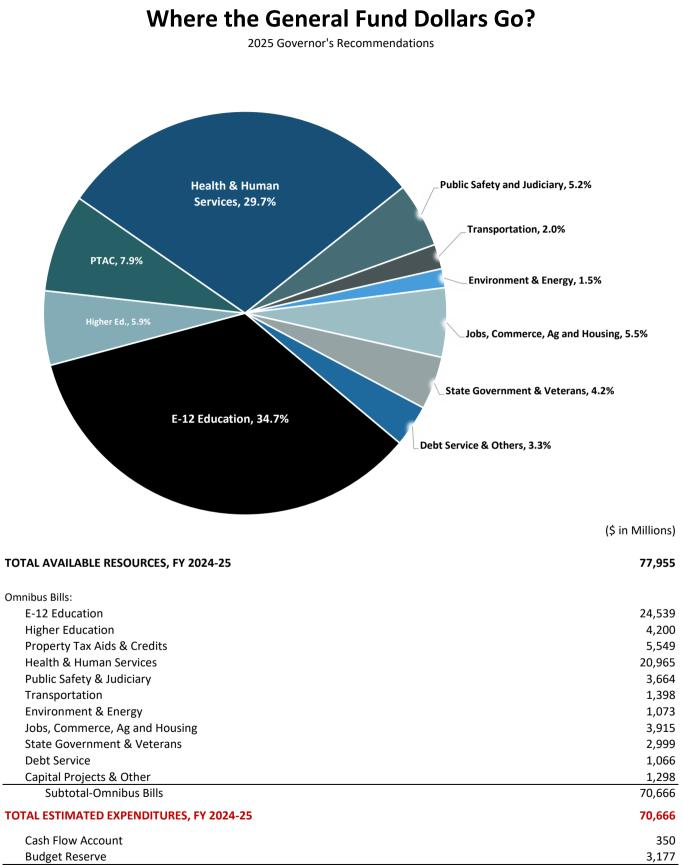
## 2024-25 Biennium Where the General Fund Dollars Come From?

m

2025 Governor's Recommendations





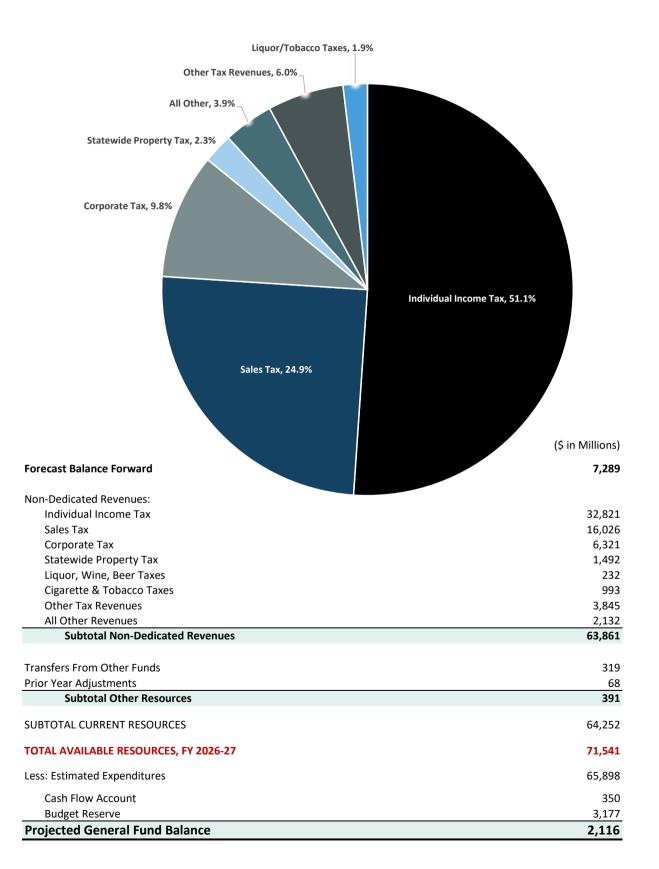
2024-25 Biennium

3,762

m

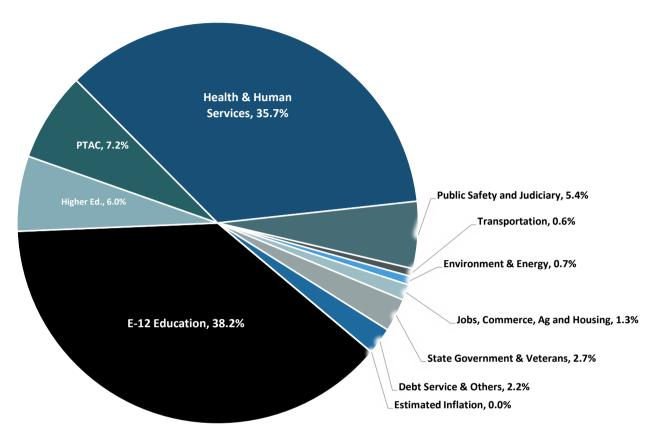
## Where the General Fund Dollars Come From?

2025 Governor's Recommendations



## 2026-27 Biennium Where the General Fund Dollars Go?

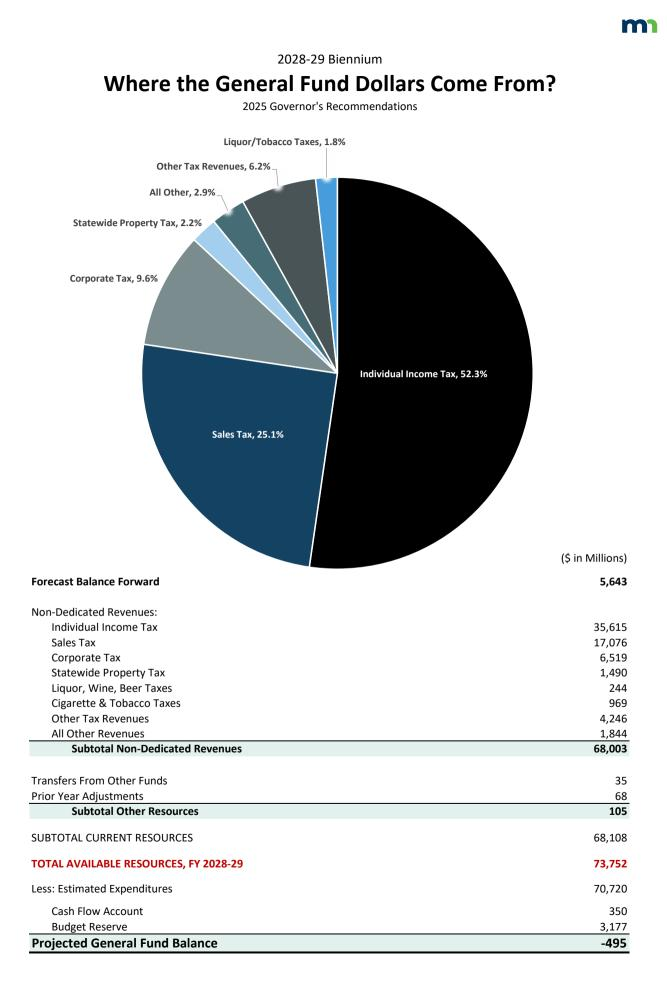
2025 Governor's Recommendations



(\$ in Millions)

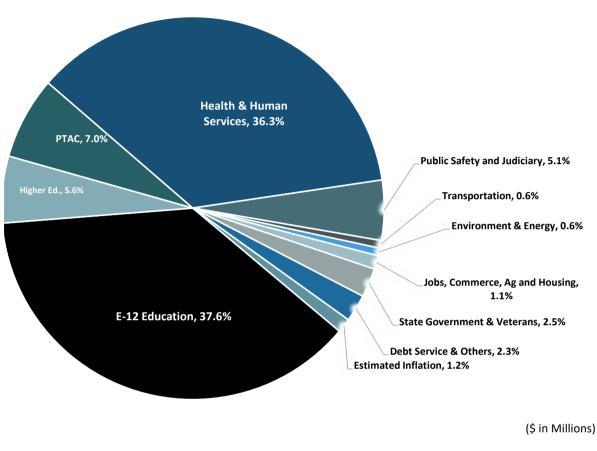
m

TOTAL AVAILABLE RESOURCES, FY 2026-27	71,541
Omnibus Bills:	
E-12 Education	25,193
Higher Education	3,986
Property Tax Aids & Credits	4,726
Health & Human Services	23,530
Public Safety & Judiciary	3,554
Transportation	417
Environment & Energy	456
Jobs, Commerce, Ag and Housing	834
State Government & Veterans	1,765
Debt Service	1,221
Capital Projects & Other	215
Subtotal-Omnibus Bills	65,898
TOTAL ESTIMATED EXPENDITURES, FY 2026-27	65,898
Cash Flow Account	350
Budget Reserve	3,177
Projected General Fund Balance	2,116



## 2028-29 Biennium Where the General Fund Dollars Go?

2025 Governor's Recommendations



TOTAL AVAILABLE RESOURCES, FY 2028-29	73,752
Omnibus Bills:	
E-12 Education	26,614
Higher Education	3,986
Property Tax Aids & Credits	4,925
Health & Human Services	25,674
Public Safety & Judiciary	3,585
Transportation	457
Environment & Energy	457
Jobs, Commerce, Ag and Housing	811
State Government & Veterans	1,733
Debt Service	1,403
Capital Projects & Other	226
Subtotal-Omnibus Bills	69,870
Estimated Inflation	850
TOTAL ESTIMATED EXPENDITURES, FY 2028-29	70,720
Cash Flow Account	350
Budget Reserve	3,177
Projected General Fund Balance	-495