## Minnesota Governor's Council on Developmental Disabilities Business Results

Federal Fiscal Year 2023

(October 1, 2022 - September 30, 2023)

### **Executive Summary**

As part of its focus on continuous quality improvement, the Governor's Council on Developmental Disabilities (GCDD) uses data to assess progress on its Five-Year Plan and Annual Work Plan. Data are analyzed and compiled into a Business Results report and organized into four results areas: Customer Focus, Financial and Market, Human Resource, and Supplier and Partner.

The Council began publishing the Business Results report more than 20 years ago. During that time, results were presented in terms of levels and trends.

Key observations for each of the four results areas follow:

#### **Customer Focus:**

- Total compliments for GCDD products and services continued to trend up for FFY 2023.
- Social media reach and technical app downloads for the Emergency Planning App and Telling Your Story App increased from FFY 2022.
- The number of visitors to the Council's websites and the number of PDF downloads increased.

#### **Financial and Market:**

• The 25% matching fund goal has been exceeded every year in the financial and market results area.

#### **Human Resource:**

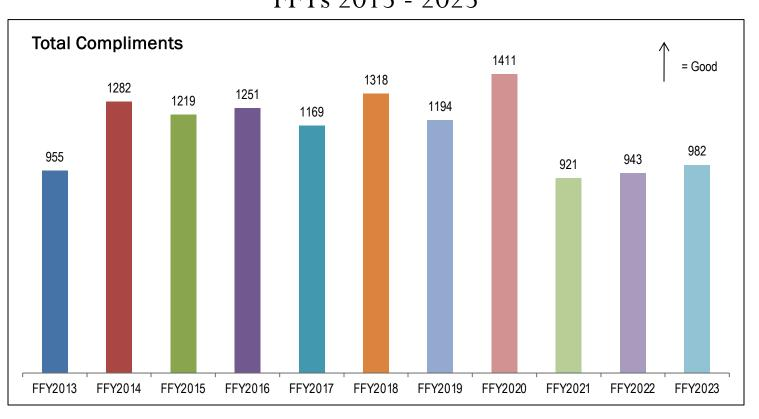
Training hours for Council members and staff decreased.

### Supplier/Partner:

- The pre and post IPSII scores increased for individuals attending the Somali and Latinx training sessions, and the Partners in Policymaking sessions.
- The number of students in transition and the number of adults who were employed decreased compared to FFY2022.

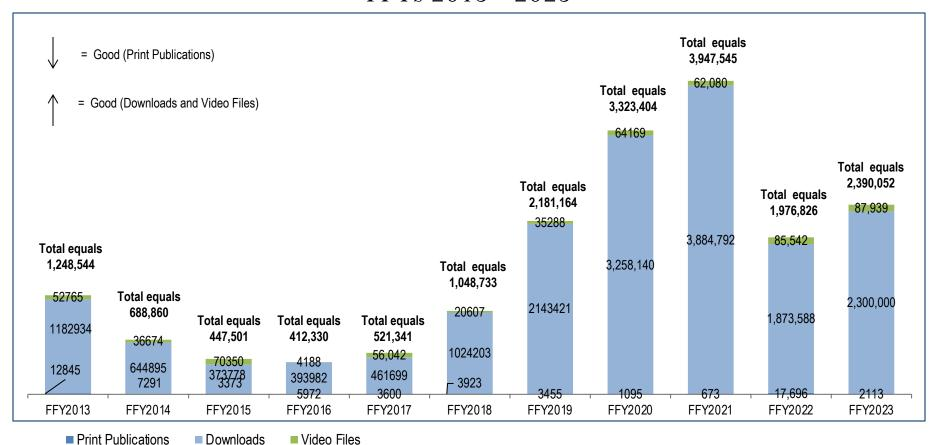
Customer Focus Results
Total Compliments (mail/email)

Technical assistance; timeliness; and presentations, products/services, and Partners in Policymaking FFYs 2013 - 2023



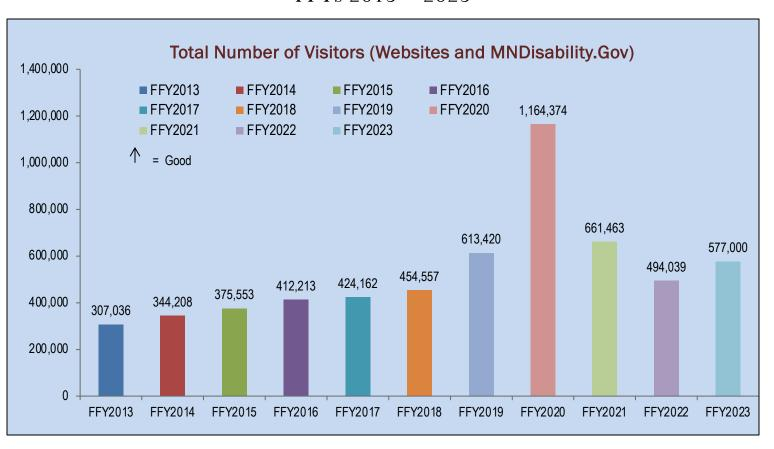
## **Business Results**

Customer Focus Results
Print Publications, Downloads, and Video Views
FFYs 2013 - 2023

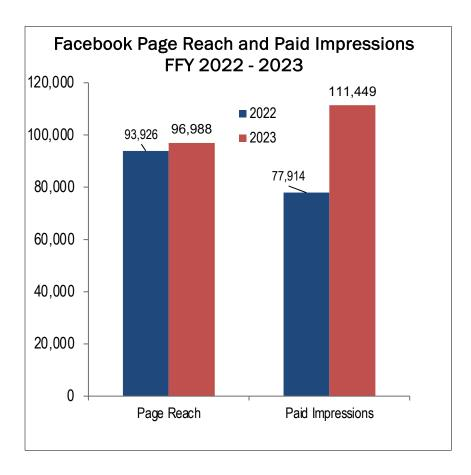


FFYs 2014 and 2015: Decrease in downloads due to IT infrastructure changes; some IP addresses dropped. FFY 2022: MN.IT did not report data for two months

Customer Focus Results Online Visitors (Websites) FFYs 2013 – 2023

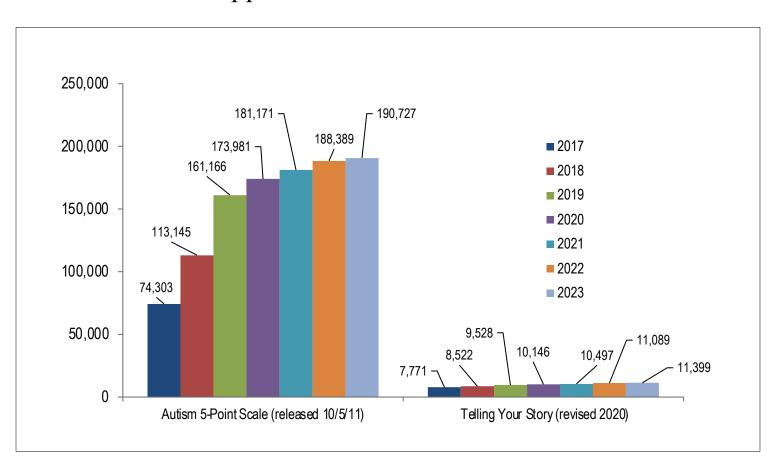


### Customer Focus Results Facebook Data



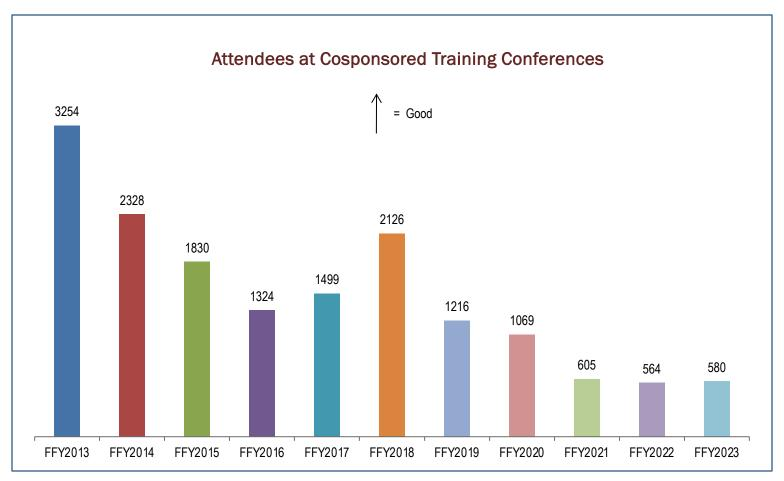
**NOTE:** Facebook data categories changed FFY2022

Customer Focus Results Mobile App Downloads FFY 2017-2023



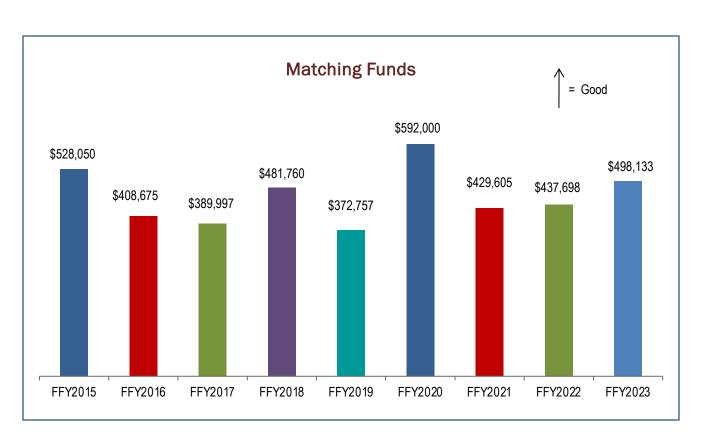
**NOTE**: Totals are cumulative from release date

Customer Focus Results
Cosponsored Training Conferences - Attendees
FFYs 2013 - 2023



<sup>\*</sup>After the pandemic, the number of large conferences decreased. Some recent events are for 10 people or fewer.

Financial and Market Results
Matching Funds
FFYs 2015 - 2023



FFY2023 \$370,668 FFY2022 \$369,645 FFY2021 \$350,475 FFY2020 \$516,524 FFY2019 \$347,922 FFY2018 \$343,490 FFY2017 \$341,603 FFY2016 \$338,347 FFY2015 \$337,358

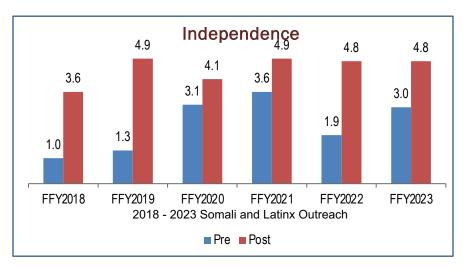
Goal = 25% Match

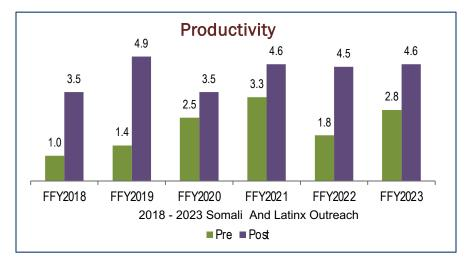
Human Resource Results
Training Hours — Council Members and Staff
FFYs 2013 - 2023

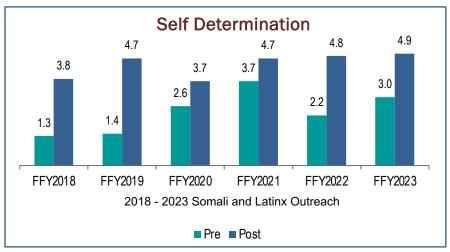


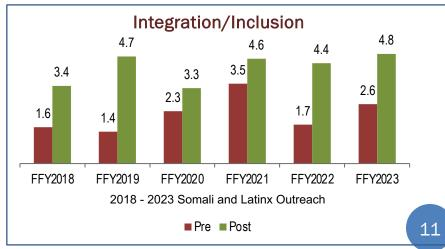
## **Business Results**

Supplier/Partner Results
Somali and Latinx Outreach Pre-Post IPSII (scale of 1 - 5; 5 = highest)
Levels and Trends FFYs 2018 — 2023





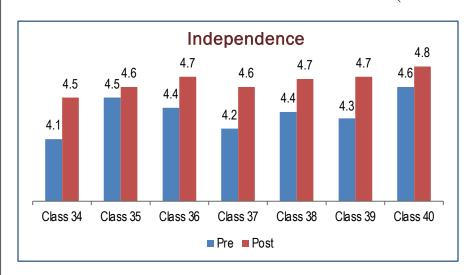


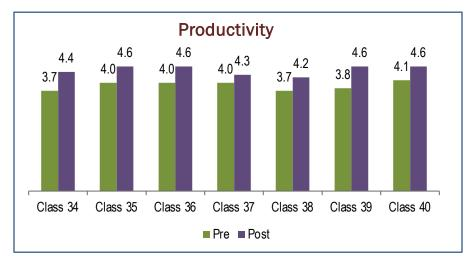



### **Business Results**

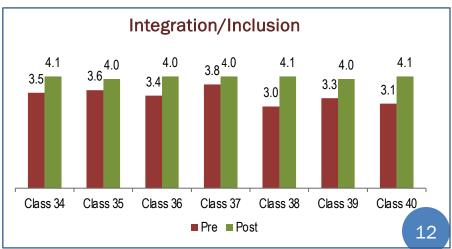
Supplier/Partner Results

Partners in Policymaking® Pre-Post IPSII (scale of 1-5; 5= highest) Levels and Trends (Classes 34-40) FFYs 2017-2023



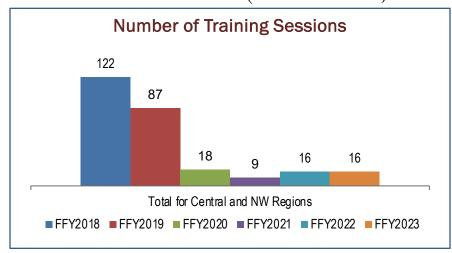


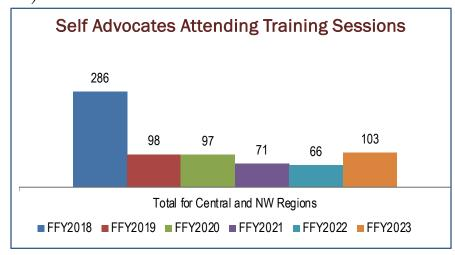


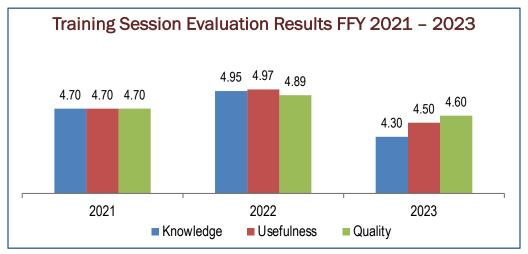


### **Business Results**

Supplier/Partner Results
Self Advocacy – SAM Central and NW Regions
Training Sessions and Attendees, Evaluation Results
(scale of 1-5; 5= highest) FFYs 2019 - 2023

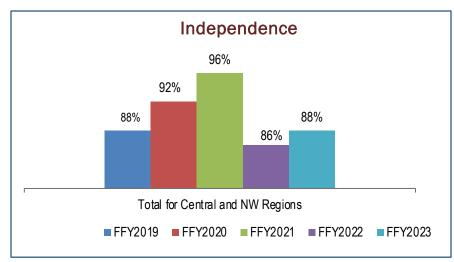


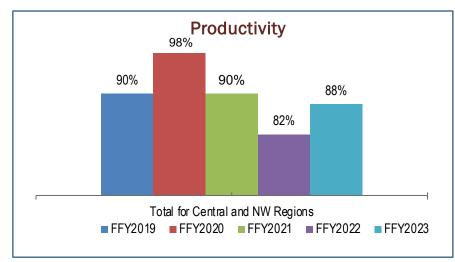


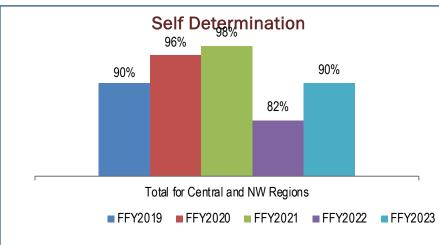


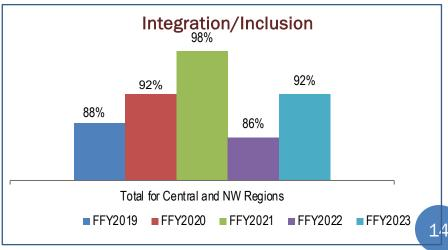
### **Business Results**

Supplier/Partner Results Self Advocacy – SAM Central and NW Regions IPSII Results (% = Yes) FFYs 2019 - 2023

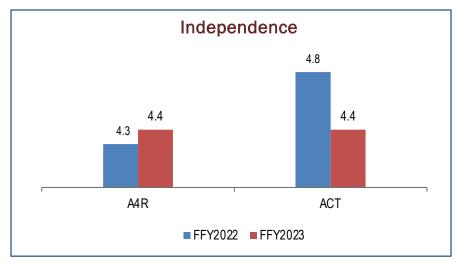


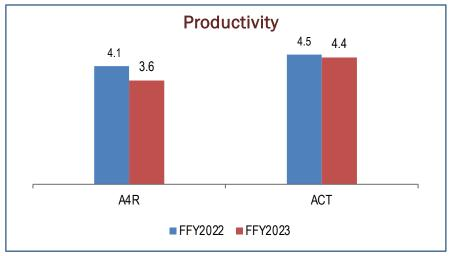


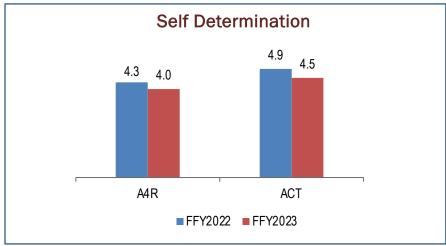


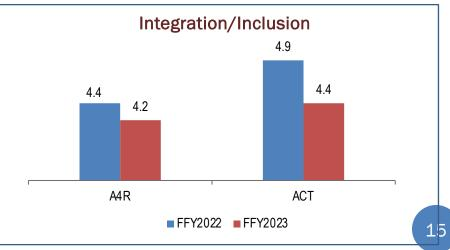


Supplier/Partner Results
Self Advocacy – Ambassadors for Respect (A4R) and ACT (SAM)
IPSII (scale of 1-5; 5= highest) FFY 2022-2023





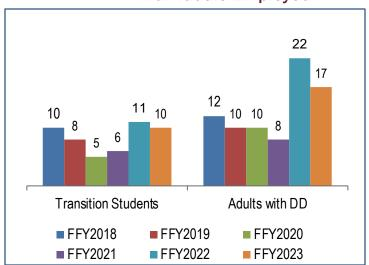




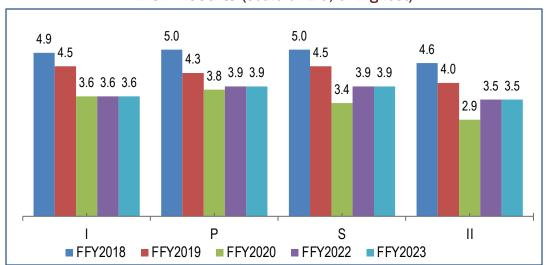
### **Business Results**

Supplier/Partner Results
Individuals Employed, and IPSII Results (scale of 1 - 5, 5 = highest)
FFY 2018 -2023

### **Individuals Employed**



### IPSII Results (scale of 1-5, 5=highest)



IPSII scores not collected in 2021

## Governor's Council on Developmental Disabilities Minnesota Department of Administration

Administration Building 50 Sherburne Avenue Room G10 Saint Paul, Minnesota 55155

> www.mn.gov/mnddc www.mn.gov/mnddc/pipm

Alternative formats are available upon request.

Please contact the Council office:

Call: 651.296.4018

MN Relay Service: 800.627.3529 or 711

Toll Free: 877.348.0505

Email: admin.dd.info@state.mn.us

Reduce, Reuse, Recycle