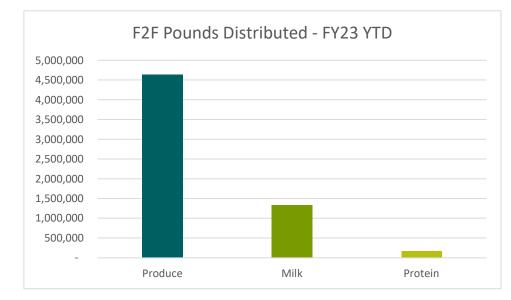
# Farm to Foodshelf (F2F) Quarterly Reporting

YTD: July 2022 - June 2023



								Prop. Of
				Re	emaining			Total
	Pounds	Fu	nds Spent		Funds	To	tal Budget	Budget
Produce	4,641,492	\$	931,701	\$	-	\$	931,701	100%
Milk	1,336,200	\$	600,000	\$	-	\$	600,000	100%
Protein	169,454	\$	168,300	\$	-	\$	168,300	100%

#### Key Notes:

- This grant is administered by Second Harvest Heartland on behalf of the six Feeding America food banks who serve MN. Each food bank is responsible for distributing the food to the counties they serve.
- The milk funds are allocated up front to food banks based on food insecurity rates in the counties they serve. Milk is procured by each food bank separately. Both Second Harvest Heartland and Channel One Food Bank spent their entire milk grant allocations by the end of Q1. The remaining food banks traditionally wait until October to begin using their milk grant allocations.
- Approximately 155,372 gallons of milk have been distributed to the community with the grant funds spent throughtout the grant year.



No. of Suppliers				
Farmers				
36				
Milk Producers				
2				
<b>Protein Producers</b>				
2				

Varieties Sourced				
Produce				
Apples				
Bok Choi				
Broccoli				
Cabbage				
Cantaloupe				
Carrots				
Cucumber				
Eggplant				
Green Beans				
Herbs				
Kohlrabi				
Lettuce				
Onions				
Peppers				
Potatoes				
Sweet Corn				
Tomatoes				
Watermelon				
Winter Squash				
Yellow Squash				
Zucchini				
Milk				
Half Gallon, 1%				
Gallon, 1%				
Protein				
Chicken Drumsticks				
Pork Tenderloin				

#### **Counties Receiving Pounds Funded by F2F Funds - YTD**

Protein

848

325

1,334

1,265

655

40

132

1,090

182

360

1,850

672

858 434 1,197

96

294

154

132

291

1,361

2,376

5,784

2,464

1,500

405

196

274

300

683

80

656

300

2317

308

13,891

748

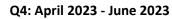
1,240

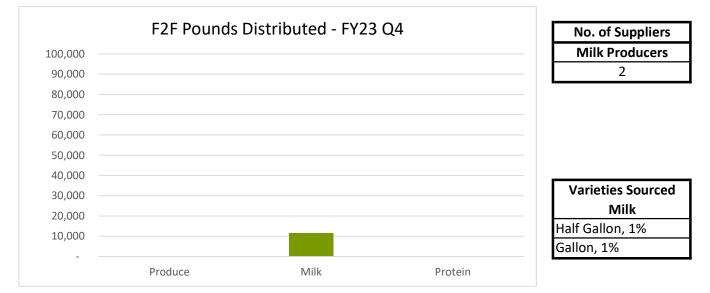
21,185

			i ounus	S Fullueu by FZI	Tunus	
County	Produce	Milk	Protein	County	Produce	Milk
AITKIN	16,356	3,060	200	MARTIN	9,990	3,003
ANOKA	386,173	104,614	17,068	MCLEOD	16,902	2,535
BECKER	1,933	4,680	659	MEEKER	7,099	819
BELTRAMI	9,722	22,112	3,263	MILLE LACS	18,774	2,304
BENTON	13,741	3,903	1,022	MORRISON	1,857	3,154
BIG STONE	2,826	423	110	MOWER	8,604	13,433
BLUE EARTH	71,242	21,569	2,264	MURRAY	331	1,026
BROWN	13,618	2,580	176	NICOLLET	21,157	3,032
CARLTON	20,477	7,783	650	NOBLES	8,916	7,473
CARVER	74,915	18,559	3,102	NORMAN	22,588	1,248
CASS	62,024	10,332	1,399	OLMSTED	155,065	154,193
CHIPPEWA MN	811	1,211	526	OTTER TAIL	96,742	3,198
CHISAGO	8,005	4,416	286	PENNINGTON	3,561	14,469
CLAY	85,708	15,938	1,188	PINE	7,947	3,159
CLEARWATER	11,955	3,666	239	PIPESTONE	8,000	
СООК	10,011	5,762		POLK	30,830	13,812
COTTONWOOD	5,273	3,117	154	POPE	4,825	1,541
CROW WING	53,456	4,464	1,088	RAMSEY	465,573	114,569
DAKOTA	309,683	91,317	5,178	RED LAKE	8,391	742
DODGE	2,609	8,676	200	REDWOOD	4,417	7,163
DOUGLAS	16,506	4,680	1,389	RENVILLE	4,359	2,938
FARIBAULT	1,894	10,976		RICE	32,494	56,876
FILLMORE	3,570	5,351	300	ROCK	1,591	1,598
FREEBORN	4,040	6,224		ROSEAU	791	802
GOODHUE	2,949	7,106		SCOTT	99,678	18,000
GRANT	1,533	2,365	142	SHERBURNE	53,953	12,062
HENNEPIN	1,405,684	367,639	37,026	SIBLEY	8,744	3,756
HOUSTON	4,552	4,365	40	ST. CROIX	113,004	
HUBBARD	15,550	8,307	1,350	ST. LOUIS	155,297	49,708
ISANTI	41,774	4,368	308	STEARNS	27,854	15,504
ITASCA	110,566	9,617	555	STEELE	16,797	51,026
JACKSON MN	6,616	2,798	1,098	STEVENS	5,722	1,014
KANABEC	16,073	1,692	244	SWIFT	4,468	1,002
KANDIYOHI	13,514	1,130	700	TODD	3,422	1,491
KITTSON	300	1,261	439	TRAVERSE		430
KOOCHICHING	25,870	1,224	22	WABASHA	3,698	6,453
LAC QUI PARLE	754	156		WADENA	740	274
LAKE	2,364	1,333	1,672	WASECA	1,757	4,374
LAKE OF WOODS		1,560	135	WASHINGTON	297,458	122,907
LESUEUR	9,891	4,407	1,518	WATONWAN	22,474	2,450
LINCOLN	13,653	472	44	WINONA	11,225	9,450
LYON	3,526	4,306		WRIGHT	76897	12530
MAHNOMEN	2,597	2,313	224	YELLOW MEDICINE	3640	540
MARSHALL	100	2,931	842			

## Farm to Foodshelf (F2F) Quarterly Reporting







	Pounds	Spent	Remaining Funds	Total Budget	Prop. of Budget
Produce	-	-	-	931,701	0%
Milk	11,602	5,315	(0)	600,000	1%
Protein	-	-	-	168,300	0%

#### **Key Notes:**

- Approximately 1,349 gallons of milk have been distributed to the community with the grant funds spent during Q4.
- In Q4 11 agencies were served across 3 Minnesota counties.
- In Q4, only Great Plains Food Bank and Northern Lakes Food Bank had grant funds remaining to be spent on milk.
- While most cluster members source their milk from Kemps, Great Plains Food Bank sources milk from Land O'Lakes.

## Counties Receiving Pounds Funded by F2F Funds - Q4

			0	
County	Produce	Milk	Protein	Count
AITKIN				MARTIN
ANOKA				MCLEOD
BECKER				MEEKER
BELTRAMI				MILLE LACS
BENTON				MORRISON
BIG STONE				MOWER
BLUE EARTH				MURRAY
BROWN				NICOLLET
CARLTON				NOBLES
CARVER				NORMAN
CASS				OLMSTED
CHIPPEWA MN				OTTER TAIL
CHISAGO				PENNINGTO
CLAY		3,040		PINE
CLEARWATER		-,		PIPESTONE
СООК		1,505		POLK
COTTONWOOD		,		POPE
CROW WING				RAMSEY
DAKOTA				RED LAKE
DODGE				REDWOOD
DOUGLAS				RENVILLE
FARIBAULT				RICE
FILLMORE				ROCK
FREEBORN				ROSEAU
GOODHUE				SCOTT
GRANT				SHERBURNE
HENNEPIN				SIBLEY
HOUSTON				ST. CROIX
HUBBARD				ST. LOUIS
ISANTI				STEARNS
ITASCA				STEELE
JACKSON MN				STEVENS
KANABEC				SWIFT
KANDIYOHI				TODD
KITTSON				TRAVERSE
KOOCHICHING				WABASHA
LAC QUI PARLE				WADENA
LAKE				WASECA
LAKE OF WOODS				WASHINGTO
LESUEUR				WATONWAI
LINCOLN				WINONA
LYON				WRIGHT
MAHNOMEN				YELLOW MEI
MARSHALL				<b></b>

County	Produce	Milk	Protein
MARTIN			
MCLEOD			
MEEKER			
MILLE LACS			
MORRISON			
MOWER			
MURRAY			
NICOLLET			
NOBLES			
NORMAN			
OLMSTED			
OTTER TAIL			
PENNINGTON			
PINE			
PIPESTONE			
POLK			
POPE			
RAMSEY			
RED LAKE			
REDWOOD			
RENVILLE			
RICE			
ROCK			
ROSEAU			
SCOTT			
SHERBURNE			
SIBLEY			
ST. CROIX			
ST. LOUIS		7,009	
STEARNS			
STEELE			
STEVENS			
SWIFT			
TODD			
TRAVERSE			
WABASHA			
WADENA			
WASECA			
WASHINGTON			
WATONWAN			
WINONA			
WRIGHT			
YELLOW MEDICINE			

### Agencies Receiving Product Funded by F2F Funds - Q4

Bread Of Life Food Pantry - Mn Duluth Salvation Army SK Duluth Vineyard Food Shelf Ely Area Food Shelf Gimaajii(Aicho) Glyndon Community Food Pantry Individuals Grand Marais Mobile Food Pantry Individuals Grand Portage Mobile Food Pantry Individuals Second Harvest Food Shelf Reach Safe Haven Shelter