2021 TWIN CITIES METROPOLITAN REGION HOUSING REPORT CARD





March 2023

The Council's mission is to foster efficient and economic growth for a prosperous metropolitan region

Metropolitan Council Members

Charles Zelle
Judy Johnson
Reva Chamblis
Dr. Tyronne Carter
Deb Barber
Anjuli Cameron
John Pacheco Jr.
Robert Lilligren
Yassin Osman

Chair District 1 District 2 District 3 District 3 District 4 District 5 District 6 District 7 District 8

Diego Morales Peter Lindstrom Susan Vento Dr. Gail Cederberg Chai Lee W. Toni Carter Tenzin Dolkar Wendy Wulff District 9 District 10 District 11 District 12 District 13 District 14 District 15 District 16



The Metropolitan Council is the regional planning organization for the seven-county Twin Cities area. The Council operates the regional bus and rail system, collects and treats wastewater, coordinates regional water resources, plans and helps fund regional parks, and administers federal funds that provide housing opportunities for low- and moderate-income individuals and families. The 17-member Council board is appointed by and serves at the pleasure of the governor.

On request, this publication will be made available in alternative formats to people with disabilities. Call Metropolitan Council information at 651-602-1140 or TTY 651-291-0904

Contents

About This Report Card	3
2021 Twin Cities Metropolitan Region Housing Report Card	ŀ

About This Report Card

Under Minn. Stat. § 473.254, the Metropolitan Council (Council) is responsible for preparing a "comprehensive report card on affordable and life-cycle housing in each municipality in the metropolitan area." The Council fulfills this responsibility by conducting an annual survey of local governments regarding new affordable housing, named the Housing Policy and Production Survey.

This report card contains information on:

- Affordable housing production, including tenure, affordability by Area Median Income (AMI)¹, building type, and any restrictions
- How the region's cities and townships are responding to affordable housing need with adoption and use of local policies and programs

¹ Levels of area median income (AMI) are defined annually and change from year to year as calculated by the U.S. Department of Housing and Urban Development (HUD). Find more information on AMI in the metro area here: <u>2021 Ownership and Rent Affordability Limits -</u> <u>Metropolitan Council (metrocouncil.org)</u>

2021 Twin Cities Metropolitan Region Housing Report Card

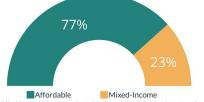
A Regional Look at Affordable Housing

The 2022 Housing Policy and Production Survey asked all potential Livable Communities Act (LCA) participants in the Twin Cities region about their affordable housing efforts in 2021.

In 2022, 63 of 100 communities participated in the annual survey. The survey asked about affordable units created through new construction or preservation, and at what level of Area Median Income (AMI) rent and income restriction. as well as policies and programs to create more affordable housing options.

For a more in-depth look at the tools that were used to create affordable housing, take a look at the community designation pages.

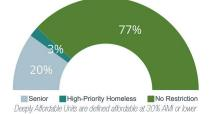
New Affordable Units in 2021 by Project Type



Affordable projects were projects that did not include any market rate units

Of all new construction units reported, 23% were created in mixed income projects, all of which were in urban and urban center cities.

2021 Deeply Affordable Units by Restriction



Out of the 350 deeply affordable units reported (new construction or preservation) in 2021, 20% were restricted for seniors and 3% for the high-priority homeless population.

How Can We Help?

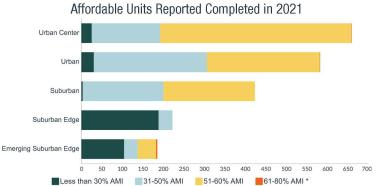
Highlights from what cities said they would like Met Council support in:

More funding for affordable housing

Guidelines for engagement and meeting equity criteria

Community education on the benefits of affordable housing

Data and resource support



* The (5) 61-80% AMI units are all ownership units, which are considered affordable at 80% AMI and below (these were the total ownership units reported completed in 2021.

Active Affordable Housing Policies Reported for 2021

	COMMUNITY DESIGNATION					
POLICY TYPE	Urban Center	Urban	Suburban	Suburban Edge	Emerging Suburban Edge	Rural Centers
Active Code Enforcement Program	9	12	14	7	7	2
Accessory Dwelling Unit (ADU) policy	5	4	7	3	3	2
Displacement Prevention Policy	4	5	1	1		
Equity in Development and Hiring Policy	1	3	1			
Mixed-income (inclusionary) housing policy	3	3	5	1		
Rental licensing program	8	12	11	6	4	2
Strong Partnership with County HRA/CDA/EDA	3	7	11	4	5	2
Tenants' Rights policies	5	6	2	1		
Housing Improvement Area		1				

2021 Housing Highlights from Around the Region

...used TIF funding in conjunction with the local Inclusionary Housing Ordinance to secure affordability in three new projects...comprising of approximately 910 total units. We are securing not only the statutorily required 20% affordable to HHs at/below 50% AMI for the max term of 26 years but also 5% affordable at/below 80% AMI in perpetuity.

-Eden Prairie

The city has utilized Planned Unit Development (PUD) ordinances to allow for a mixture of housing types that did not make up large percentages of housing inventory stock before. -Jordan

...amended its First Time Homeownership Loan guidelines to include a zero-percent interest loan for first generation homebuyers... Woodbury has issued three first generation homebuyer loans to date. -Woodbury

the city has been working with two different student groups associated with the Humphrey School and the Center for Urban and Regional Affairs' Resilient Communities Project to develop an impactful and sustainable single-family housing rehabilitation program. -Maplewood

"Minneapolis Homes: Financing was launched in 2021. In the first two years of the program 190 affordable ownership housing units were approved. Half of the units are affordable to buyers below 80% AMI and half of the units are affordable below 60% AMI. Two-thirds of the units will remain perpetually affordable through shared equity housing models."

-Minneapolis

Affordable Housing by Community Designation: Urban Center

In 2022 8 cities participated in the Housing Policy and Production Survey in the Urban Center community designation (map of community designations):



Columbia Heights Hopkins Minneapolis Richfield Robbinsdale South St. Paul St. Louis Park St. Paul West St. Paul

Cities that adopted a new housing related policy in 2021:




Tenants' Rights Policy

Households served by affordable housing programs in 2021

CITY	HOUSEHOLDS SERVED IN 2021
Richfield	18
South St. Paul	11
St. Louis Park	12
St. Paul	33
West St. Paul	18

Only includes households reported by the city or county. Some cities did not report any households served, and the county reported households served for some cities that did not complete the survey

Highlights from upcoming plans and projects:





The (1) 61-80% AMI unit is an ownership unit, which are considered affordable at 80% AMI and below (these were the total ownership units reported completed in 2021 for this community designation)



From new construction units with affordable units that reported a total development cost completed in 2021

Project Tools Used to Create Affordable Housing in 2021

PROJECT TOOL TYPE	# OF PROJECTS USED IN 2021
Created a Tax Increment Finance (TIF) District	2
Density approved at original developer request	1
Density bonus or density transfer granted	1
Increased Building Height Flexibility	1
Parking variances granted	1
Other - Rezoning	1
Rehab & conversion of units from non-restricted to rent/income restricted status	2

- "Rising construction costs and land values make new development very expensive"
- "our [HRA] program is too small to be able to provide our own project-based vouchers to a project."
- "Creating units affordable at 30% AMI continues to be a challenge due to the funding gap created in developing 30% affordable units."
- "The increasing complexity of funds and capital stacking is incredibly onerous and adds so much time and cost to projects."
- "There isn't sufficient tax credit or tax exempt bond funds available to meet the need."

Affordable Housing by Community Designation: Urban

In 2022 12 Urban community designation cities participated in the Housing Policy and Production Survey (map of community designations):

Bloomington Brooklyn Center Crystal Edina Fridley Golden Valley Lauderdale Maplewood New Brighton New Hope Newport

Cities that adopted a new housing related policy in 2021:

Roseville

Roseville

Equity in Development and Hiring Policy

Edina

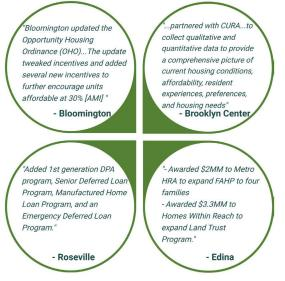
Housing Improvement Area

Households served by affordable housing programs in 2021

CITY	HOUSEHOLDS SERVED IN 2021
Brooklyn Center	17
Crystal	102
Edina	35
Fridley	93
Newport	41
Roseville	18

Only includes households reported by the city or county. Some cities did not report any households served, and the county reported households served for some cities that did not complete the survey.

Highlights from 2021 efforts to meet housing goals:





ownership units reported completed in 2021 for this community designation)



From new construction units with affordable units that reported a total development cost completed in 2021

Project Tools Used to Create Affordable Housing in 2021

PROJECT TOOL TYPE	# OF PROJECTS USED IN 2021
Created a Tax Increment Finance (TIF) District	4
Density approved at original developer request	4
Land clean-up and/or Site Assembly	3
Parking variances granted	3
Inclusionary Housing requirement applied	2
Private Street Allowances	2
Setback reductions	2
Special or Conditional use permits granted	2
Other- Rezoning	2
Density bonus or density transfer granted	1
Public Land Dedication or Write-Down	1
Tax Abatement, Reduction, or Credit	1
Rehab & conversion of units from non-restricted to rent/income restricted status	1

- "Moving forward, the biggest challenges will be maintaining political will and support for implementation of the Comprehensive Plan..."
- "The City is built out so land costs are high and opportunity is mostly redevelopment. This makes it difficult to build at a large scale."
- "The complexity of the issues relative to staff capacity."
- "Identifying and receiving funding to build housing at those deeper affordability levels."
- . "Land owners interest in selling their land at a reasonable price"

Affordable Housing by Community Designation: Suburban

In 2022 18 Suburban community designation cities participated in the Housing Policy and Production Survey (map of community designations):



Apple Valley Mounds View Arden Hills Oakdale Brooklyn Park Savage Coon Rapids Shoreview Vadnais Heights Eden Prairie Wayzata Little Canada White Bear Lake Mahtomedi Mendota Minnetonka Minnetonka Beach

Cities that adopted a new housing related policy in 2021:



Mixed-Income (inclusionary) Housing Policy

Households served by affordable housing programs in 2021

CITY	HOUSEHOLDS SERVED IN 2021
Apple Valley	33
Brooklyn Park	279
Coon Rapids	124
Eagan	25
Eden Prairie	21
Mahtomedi	30
Mendota	1
Minnetonka	70
Mounds View	4
Oakdale	177
Savage	9
White Bear Lake	2

Only includes households reported by the city or county. Some cities did not report any households served, and the county reported households served for some cities that did not complete the survey

Highlights from upcoming plans and projects:

"The City of Shoreview adopted a formal inclusionary housing policy in 2022"

-Shoreview

"The City of Eagan is currently exploring a rental licensing program and expects to have it in place in 2023." -Eagan

"In partnership with the Dakota County CDA...a 172 unit senior apartment and town home development with 20 percent, 36 units, affordable at 50 percent of median income." -Apple Valley



From new construction units with affordable units that reported a total development cost completed in 2021

Project Tools Used to Create Affordable Housing in 2021

PROJECT TOOL TYPE	# OF PROJECTS USED IN 2021
Created a Tax Increment Finance (TIF) District	1
Density approved at original developer request	2
Parking variances granted	2
Setback reductions	1
Tax Abatement, Reduction, or Credit	1
Energy & Resource Conservation Improvements (Rehab & Preservation)	1

- "...community opposition in the permitting stages frequently leads to increased costs and delays in many affordable housing projects."
- "...timing as some developments do not follow the twice a year timing for grant funding."
- · "Rising land costs, construction costs and financing costs are making affordable projects more difficult."
- "The lack of transit makes deeply affordable housing difficult to support in our community as we are traditionally car dependent."
- · "Funding to meet deeply subsidized affordable housing goals"

Affordable Housing by Community Designation: Suburban Edge

In 2022 8 Suburban Edge community designation cities participated in the Housing Policy and Production Survey (map of community designations):



Blaine Chaska Inver Grove Heights Lakeville Maple Grove Plymouth Shakopee Woodbury

Cities that adopted a new housing related policy in 2021:





Accessory Dwelling Unit (ADU) policy

Households served by affordable housing programs in 2021

CITY	HOUSEHOLDS SERVED IN 2021
Blaine	2
Chaska	556
Cottage Grove	126
Inver Grove Heights	18
Lakeville	18
Maple Grove	3
Plymouth	6
Shakopee	19
Woodbury	230

Only includes households reported by the city or county. Some cities did not report any households served, and the county reported households served for some cities that did not complete the survey

Highlights from upcoming plans and projects:

"Develop rental housing licensing program that requires life/safety building code inspection of rental homes to improve/maintain quality of that housing stock for residents"

-Inver Grove Heights

"We are working with Scott County on the development of a minimum of 8 affordable land trust homes... [and] We are working with Scott County on annexation and expansion / provision of sewer and water services to Bonnevista Terrace, a large manufactured home community."

-Shakopee

"The City will monitor the availability of housing choice vouchers in the community and identify potential pilot programs to leverage this tool."

-Woodbury





From new construction units with affordable units that reported a total development cost in 2021

Project Tools Used to Create Affordable Housing in 2021

110,000 10010 0000 10 010010 110100010 1100	ioning in EOET
PROJECT TOOL TYPE	# OF PROJECTS USED IN 2021
Density approved at original developer request	1
Land clean-up and/or Site Assembly	1
Reduction in Lot Sizes/Widths	1
Equity Take-Out to Prevent Owner Opt-Out (Rehab & Preservation)	1
Rehab & Conversion of units from non-restricted to rent/income restricted status	1

- "The instability of manufactured home ownership is also a barrier to preserving that affordable housing source."
- "The high inflationary environment that has increased housing prices, land prices, labor costs, lumber cost, and other construction costs, has made it more difficult to build new affordable housing."
- "older projects with affordability restrictions and NOAH properties....it continues to be difficult to respond to properties that potentially will come up on the market for sale in a timely manner to continue to preserve ongoing rental affordability..."

Affordable Housing: Emerging Suburban Edge

In 2022 11 Emerging Suburban Edge cities participated in the Housing Policy and Production Survey (map of community designations):



Carver Chanhassen Hastings Hugo Lake Elmo Lino Lakes Medina Prior Lake Rosemount St. Paul Park Waconia

Cities that adopted a new housing related policy in 2021:

Lake Elmo Active Code Enforcement Program

Households served by affordable housing programs in 2021

CITY	HOUSEHOLDS SERVED IN 2021
Carver	43
Chanhassen	129
Farmington	14
Forest Lake	79
Hastings	6
Hugo	36
Lake Elmo	4
Prior Lake	7
Rosemount	10
St. Paul Park	30
Victoria	6
Waconia	132

Only includes households reported by the city or county. Some cities did not report any households served, and the county reported households served for some cities that did not complete the survey

Highlights from 2021 efforts to meet housing goals:







* The (3) 61-80% AMI unit is an ownership unit, which are considered affordable at 80% AMI and below (these were the total ownership units reported completed in 2021 for this community designation) No Preservation units were reported competed in 2021 for this community designation

Project Tools Used to Create Affordable Housing in 2021

PROJECT TOOL TYPE	# OF PROJECTS USED IN 2021
Allowed alternative construction methods	1
Density approved at original developer request	3
Density bonus or density transfer granted	1
Increased Building Height Flexibility	2
Land clean-up and/or Site Assembly	1
Parking variances granted	1
Reduction in Lot Sizes/Widths	1
Setback reductions	1
Sewer or Water service line size reduction	1
Special or Conditional use permits granted	1
Tax Abatement, Reduction, or Credit	1
Other - Sign Variance	1
Other - Cul-de-Sac Length Reduction	1

- "Construction costs and lack of transit opportunities are the largest impediment to meeting local affordable/life cycle housing goals."
- "While the City has reduced requirements for lots sizes and increased housing densities, developers continue to maximize the housing constructed in these areas."
- "The limited number of developers looking to develop these types of projects."
- "Construction costs, water pressure, water access issues..."
- "...land and development costs can make it difficult for builders to construct housing, especially single-family homes."

Affordable Housing by Community Designation: Rural Centers

In 2022 4 Rural Center community designation cities participated in the Housing Policy and Production Survey (map of community designations):



Belle Plaine Jordan New Germany St. Francis

Cities that adopted a new housing related policy in 2021:



Households served by affordable housing programs in 2021

CITY	HOUSEHOLDS SERVED IN 2021
Belle Plaine	5
Cologne	3
Jordan	5
Mayer	11
Norwood Young America	53
Watertown	38
011177 J 111	11 1 1 1 0 11 11 1

Only includes households reported by the city or county. Some cities did not report any households served, and the county reported households served for some cities that did not complete the survey Highlights from upcoming plans to meet housing goals:

"The city has utilized Planned Unit Development (PUD) ordinances to allow for a mixture of housing types that did not make up large percentages of housing inventory stock before. The city recently approved of the Beaumont Bluffs subdivision that will provide for villas and townhomes, the Jordan Apartment mixed use building that will provide for 72 market rate multi-family units, and Bridle Creek 11th and 12th, that will provide for single family detached townhome units."

- Jordan

"Work session discussion with elected officials regarding need and prospects for development of additional affordable units. Code review to provide for increased density and limitation of single-family only zoning classifications. Pursue preservation of NOAH unit in downtown core as public improvement project proceeds. Support local manufactured housing park operator, including resolution of direct metering/billing of utility usage."

- Belle Plaine

Barriers to Building Affordable Housing

- "Supply chain and labor shortages. Increasing interest rates and uncertainty about inflation/economy in general."
- "Limited interest in active subsidy options to developers for affordable housing from the City Council."
- "Staff shortages and limited capacity, even with a full staff."
- "Physical challenges with high percentage of landcover being wetlands and the proximity to the river. This makes development more complicated and expensive."

Affordable Housing by Community Designation: Diversified Rural

In 2022 1 Diversified Rural community designation city participated in the Housing Policy and Production Survey (map of community designations):



Independence

Households served by affordable housing programs in 2021

CITY	HOUSEHOLDS SERVED IN 2021
Afton	6
Denmark Township	2
Grant	1
Marine on St. Croix	1
New Trier	1
Scandia	4

Only includes households reported by the city or county. Some cities did not report any households served, and the county reported households served for some cities that did not complete the survey



390 Robert Street North Saint Paul, MN 55101-1805

651.602.1000 TTY 651.291.0904 public.info@metc.state.mn.us metrocouncil.org

Follow us on: twitter.com/metcouncilnews facebook.com/MetropolitanCouncil youtube.com/MetropolitanCouncil