

Calendar Year Addendum to the

Annual Report

of the

Gambling Control Board

Calendar Year 2008 January 1 - December 31, 2008

Highlights

- Gross receipts were \$1.1 billion.
- Lawful purpose expenditures totaled \$85 million (including taxes).
 - State gambling taxes paid \$41 million (net after refund).

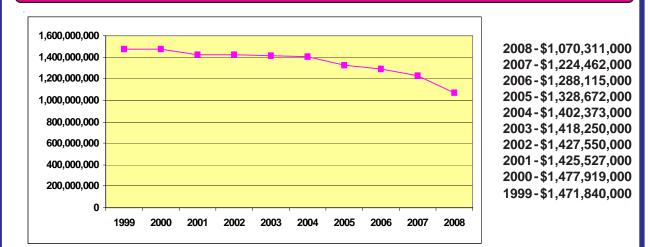
Minnesota Gambling Control Board

Suite 300 South 1711 West County Road B Roseville, MN 55113 651-639-4000 www.gcb.state.mn.us

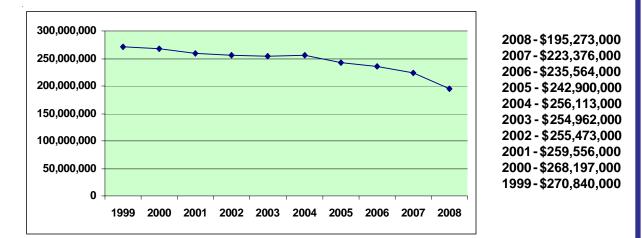
Statistics for this report were provided by the Minnesota Department of Revenue. CY07 means calendar year 2007 (January 1 - December 31, 2007). CY08 means calendar year 2008 (January 1 - December 31, 2008).

	CY ross Recei l Gross Pr	-	Prizes Pa		CY2007 Gross Receipts	% Change in Gross Receipts					
Activity Pull-Tabs Bingo Paddlewheels Raffles Tipboards Interest Income	Gross Receipts \$982,467,000 60,848,000 13,908,000 7,148,000 5,665,000 275,000 \$1,070,311,000	% GR 91.8 5.7 1.3 0.7 0.5 0.0 100.0 Pri	Prizes Paid \$810,433,000 46,957,000 10,240,000 3,428,000 3,980,000 \$875,038,000 ze payout 81.8%	Gross Profit \$172,034,000 13,891,000 3,668,000 3,720,000 1,685,000 275,000 \$195,273,000 18.2% of gross rece	Gross Receipts \$1,132,320,000 64,089,000 15,979,000 6,288,000 5,418,000 368,000 \$1,224,462,000	-25.3					
How Organizations Spent Their Gross Receipts \$1,070,311,00 Lawful Purpose (Contributions) \$40,788,000 40% 40% \$40,788,000 505,003,000 205,003,000 30,750,030,000 10,065,000 10,065,000 30,000											

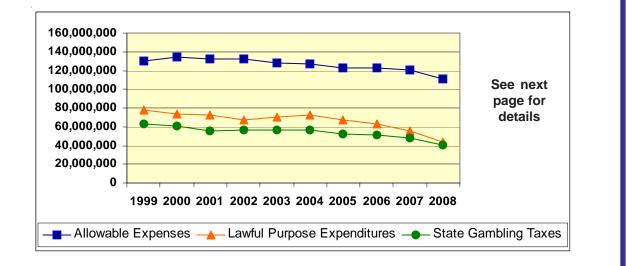
10 Year History - Gross Receipts (amount wagered)



10 Year History - Gross Profits (net receipts)



10 Year History - Use of Gross Profits



Ten Year History												
CY			Prizes	Gross	ross Allowable		Lawful Purpose State Lawful					
	CY Receipts		Paid	Profits		Expenses	Taxes	Purpose				
		\$875,038,000	\$195,273,000 223,376,000		\$110,965,000	\$40,788,000 47,494,000	\$43,520,000 55,687,000					
		1,001,086,000 1,052,551,000	223,376,000		120,195,000 122,354,000	47,494,000 50,713,000	62,497,000					
		1,085,772,000	233,304,000		122,334,000	52,322,000	67,382,000					
		1,146,260,000	242,900,000		123,190,000	56,146,000	72,674,000					
			1,163,288,000	254,962,000		128,237,000	56,773,000	69,952,000				
			1,172,077,000	255,473,000		131,860,000	56,562,000	67,051,000				
2002			1,165,971,000	259,556,000		132,117,000	55,438,000	72,001,000				
2001			1,209,722,000	268,197,000		134,002,000	60,550,000	73,645,000				
1999		71,840,000	1,201,000,000	270,840,00		130,034,000	62,655,000	78,151,000				
1333	1,41	1,040,000	1,201,000,000	270,040,00	0	130,034,000	02,000,000	70,131,000				
		Mo	nthly			State Ga	mbling T	axes				
Gross Receipts Collected (deposited - general fun												
<u>Month</u>		<u>2008</u>	2007	<u>% Change</u>		<u>2008</u>	2007	<u>% Change</u>				
Januar	ſy	\$ 88,334,000	\$104,868,000	-15.8		\$4,381,000	\$5,184,000) -15.5				
Februa	ary	88,977,000	100,125,000	-11.1		4,558,000	5,170,000) -11.8				
March		98,227,000	118,428,000	-17.1		5,128,000	6,313,000) -18.8				
April		94,196,000	106,494,000	-11.5		5,213,000	6,001,000) -13.1				
Мау		94,118,000	104,729,000	-10.1		5,369,000	6,096,000) -11.9				
June		87,820,000	100,453,000	-12.6		5,121,000	5,986,000) -14.5				
July		88,795,000	102,520,000	-13.4		2,202,000	2,324,000) -5.2				
Augus	t	89,843,000	106,100,000	-15.3		2,359,000	2,916,000) -19.1				
Septer	nber	86,837,000	103,046,000	-15.7		2,703,000	3,268,000) -17.3				
Octobe	ər	90,476,000	96,444,000	-6.2		3,419,000	3,691,000) -7.4				
Novem	nber	83,609,000	92,485,000	- 9.6		3,400,000	3,939,000) -13.7				
Decem	nber	79,079,000	88,770,000	- 10.9		3,625,000	4,083,000) -11.2				
Total		\$1,070,311,000	\$1,224,462,000	- 12.6		\$47,478,000	\$54,971,000) -13.6				
					Re	funded 6,690,000) 7,477,000) -10.5				
					Ne	et tax \$40,788,000) \$47,494,000) -14.1				
1.7% Gross receipts tax on pull-tab and tipboard games (after tax refund) CY08 \$17,045,000 CY07 \$19,227,000 Percent change -11.3%8.5% Net receipts tax on bingo, raffles, and paddlewheels CY08 \$1,828,000 CY07 \$1,902,000 Percent change -3.9%						Combined receipts tax, a progressive tax on pull-tab and tipboard gross receipts and interest income that is calculated on a fiscal year basis CY08 \$21,915,000 CY07 \$26,365,000 Percent change -16.9%						