# Anoka Police Relief Association Annual Actuarial Valuation December 31, 1986

#### TABLE OF CONTENTS

Page	Item
1	Signature Page
A-1	Comments
A-2	Contribution Rate
A-3	Present Actuarial Condition
A-5	Comparative Contribution Schedule
A-6	Contribution Work Sheet
B-1	Retirant and Beneficiary Data
B-4	Active Member Data
B-6	Brief Summary of Benefits
C-1	Valuation Method and Assumptions
D-1	Pension Benefit Obligation Schedule (for GASB 5 compliance)

Appendix I Financial Principles and Operational Techniques

Appendix II Meaning of Unfunded Accrued Liabilities

200 Globe Building • 407 East Fort • Detroit, Michigan 48226 • 313-961-3346

June 12, 1987

Board of Trustees Anoka Police Relief Association Anoka, Minnesota

Submitted in this report are the results of the December 31, 1986 actuarial valuation of the assets, actuarial values and contribution requirements associated with the benefits provided by the Anoka Police Relief Association.

The valuation results contained in Section A provide the actuarial information needed to determine the employer's "minimum obligation" effective January 1, 1988. Section A also contains comments regarding the valuation results.

The valuation was based upon information furnished by the Association concerning benefits, financial transactions, active members, terminated members, retirants and beneficiaries. Data was checked for year to year consistency but was not otherwise audited by us. This information is summarized in Section B.

A description of the actuarial funding method and the risk experience assumptions used is contained in Section C. The economic risk experience assumptions, as well as the actuarial funding method to be used, are established by state law.

Information needed to comply with Statement No. 5 of the Governmental Accounting Standards Board is contained in Section D.

The actuarial valuation was prepared using generally accepted actuarial principles and practices based upon the methods, assumptions, summary of plan provisions and the member and financial data described in this report.

Respectfully submitted.

Ronald J W Smith

ary **W.** Findlay

### Section A

Valuation Results

#### COMMENTS

#### Economic Assumptions and Financing Method

The economic assumptions of 5% annual investment return and 3-1/2% annual salary increases are established by state law. State law also specifies that the annual minimum obligation of the municipality shall be determined by adding (i) the employer normal cost percent times covered payroll to (ii) the level dollar amount required to amortize the unfunded actuarial accrued liability by December 31, 2010.

It is worth noting that when the same assumptions and methods are applied to plans which differ in nature, the valuation results may not be comparable. Caution should be exercised when attempting to assess the financial condition of one Association relative to another on the basis of valuation results produced using the assumptions and methods mandated by state law.

# Anoka Police Relief Association CONTRIBUTION RATE TO PROVIDE BENEFITS

Member portion & Employer portion Effective January 1, 1988

	If Paid Equally Normal Cost	Thr	oughout Year
Contributions for	% of Active Payroll for 1988	+	UAAL Dollars
Normal cost of annuities:			
Age & service: to members Age & service: to survivors Disability Death before retirement Refunds of member contributions Total Normal Cost	15.11% 3.89 2.95 2.82 0.30 25.07%		
Amortization of unfunded actuarial accrued liabilities (UAAL) (23 year level dollar payment)			
Retired lives Active members Total			\$40,622 31,220 71,842
Total Cost of Benefits	25.07%	+	\$71,842
Member contributions	8.00%		
COMPUTED EMPLOYER RATE:			
<ul><li>(a) If Paid Equally Throughout Year</li><li>(b) IF PAID AT CALENDAR YEAR END</li></ul>	17.07% 17.49%	++	\$71,842 \$73,616

# Anoka Police Relief Association Present Actuarial Condition

The Association's accrued actuarial assets were in excess of \$1.7 million on December 31, 1986 -- a considerable sum of money if unencumbered and allocated among a small group of persons. This is not the case with the Association's assets.

The following schedule puts the \$1.7 million into perspective by showing the relationship between accrued actuarial assets, actuarial accrued liabilities, and the number of persons with actual and potential claims on the Association's assets.

	Accrued Actuarial Assets	Actuarial Accrued Liabilities	Unfunded Actuarial Accrued Liabilities	% <u>Funded</u>
Retirants and Beneficiaries Retired Members (6) Surviving Spouses (5) Surviving Children (1)		\$1,660,896 580,008 12		
Total (12)	\$1,679,402	\$2,240,916	\$561,514	74.9%
Deferred Members (0)	0	0	0	
Active Members (3)	79,696	511,248	431,552	15.6
Total	\$1,759,098	\$2,752,164	\$993,066	63.9%

Actuarial accrued liabilities represent the value, computed as of December 31, 1986 of:

- (i) retirement allowances likely to be paid the 12 retirants and beneficiaries; and
- (ii) the contributions assumed to have been made for the 3 active members from entry into the plan until December 31, 1986.

The value of retirement allowances likely to be paid the 12 retirants and beneficiaries, discounted for investment earnings and mortality, was computed to be \$2,240,916 as of December 31, 1986. To put this amount in perspective, the \$2,240,916, together with investment earnings, will just be sufficient to pay the 12 retirants and beneficiaries their allowances for their remaining lifetimes. This assumes the 12 retirants and beneficiaries live and die according to the assumed mortality and the \$2,240,916 is invested to yield an average annual return of 5.0% over the remaining lifetimes of the retirants and beneficiaries.

With respect to the active members, the actuarial accrued liability of \$511,248 represents the amount that would have been accumulated by December 31, 1986. This assumes the normal cost (which is expressed as a level percentage of pay) had been contributed from the date of hire until December 31, 1986 for the 3 actives, and that these amounts had earned 5.0% interest. It also assumes that the members in the past had lived, died, withdrawn, retired and received salary increases according to the actuarial assumptions shown in this report.

Historical Funding Ratio Schedule (\$ in thousands)

Valuation Date December 31	Actuarial Accrued Liabilities	Accrued Actuarial Assets	Percent Funded
1978	\$1,865	\$ 820	44.0%
1979	N/A	N/A	N/A
1980	1,954	961	49.2
1981	2,000	1,011	50.6
1982	2,114	1,116	52.8
1983	2,375	1,267	53.3
1983*	2,524	1,267	50.2
1984	2,569	1,314	51.2
1985	2,690	1,620	60.2
1986	2,752	1,759	63.9

<sup>\*</sup> After change in assumptions.

Anoka Police Relief Association

Computed Contributions - Comparative Schedule

		,	
Year En Decembe Valuation	r 31	Total Normal Cost as a Percent of Valuation Payroll*	Contribution For Unfunded Actuarial Accrued Liabilities \$ or %
1978	1980	26.01%	\$65,389
1979	1981	N/A	N/A
1980	1982	26.17	64,038
1981	1983	N/A	N/A
1982	1984	26.04	66,515
1983	1985	27.04	75,217
1983	1985**	28.96	85,310
1984	1986	28.98	86,878
1985	1987	25.04	75,673
1986	1988	25.07	71,842

<sup>\*</sup> Includes employee contributions.

<sup>\*\*</sup> After change in assumptions.

# Anoka Police Relief Association CONTRIBUTION FOR CALENDAR YEAR EFFECTIVE JANUARY 1, 1988

For any period of time the percent-of-payroll contribution rate is converted to dollars. The amount of dollars for any calendar year depends upon the results of the last actuarial valuation, and the timing of contributions within the year. The later the contribution date, the greater the dollar amount will be.

The municipality's dollar contribution for the year may be determined as follows:

(1)	Estimated covered payroll for 1988	\$	
(2)	Total normal cost % from page A-2	25.07%	
(3)	Total normal cost (Line 1 times line 2)		\$
(4)	Amortization payment on UAAL from page A-2		71,842
(5)	Total contributions required (Line 3 plus line 4)		-
(6)	Employee contributions (Line 1 times 8%)	\$	
(7)	(a) State amortization aid based on 12/31/78 UAAL of \$1,044,918 \$15,726 (b) State amortization aid based on 1984 legislation 2,021 (c) Total State amortization aid	17,747	
(8)	Estimated insurance premium aid		
(9)	Estimated total contributions from other sources (Line 6 plus line 7 plus line 8)		-
10)	Employer's Minimum Obligation if payment is made in equal installments throughout the year (Line 5 minus line 9)		\$
11)	EMPLOYER'S MINIMUM OBLIGATION IF PAYMENT IS MADE AT YEAR END (Line 10 times 1.0247)		\$

### Section B

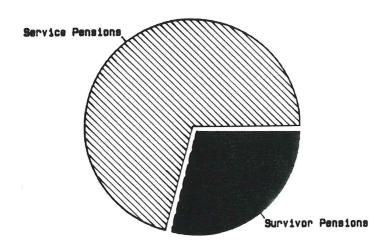
Valuation Data and Summary of Benefit Provisions

Anoka Police Relief Association

Retirants and Beneficiaries December 31, 1986

By Type of Annuity Being Paid

Type of Annuity Being Paid	No.	Monthly Amounts	Computed Actuarial Accrued Liabilities
Retirants receiving: Age & Service Disability	6	\$ 7,993.74 0	\$1,660,896 0
Totals	6	7,993.74	1,660,896
Beneficiaries receiving: Spouse Child	5 1	3,272.49 25.00	580,008 12
Totals	6	3,297.49	580,020
Totals	12	\$11,291.23	\$2,240,916



Monthly Amount Paid by Benefit

Anoka Police Relief Association

Retirants and Beneficiaries December 31, 1986

By Attained Ages

		Number	
Attained Ages	Age & Service	Disability	Death Before Retirement
Under 20			1
50-54 55-59	1 2	1	1
60-64 65-69 70-74	1 3		1
80-84	1		
Totals	8	1	3

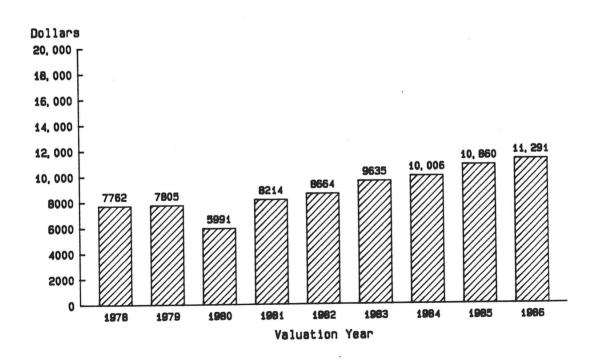
Anoka Police Relief Association

Retirants and Beneficiaries Added to and Removed from Rolls

Comparative Statement

Valuation Date December 31	No. Added	No. Removed from Rolls	<u>Rolls</u>	S End of Year Annual Allowances	Discounted Value of Total Allowances
1978			8	\$ 62,100	\$1,314,978
1979	3	1	10	78,048	11,382,143
1980	4		14	83,880	1,447,849
1981	3	7	10	82,140	1,401,015
1982			10	86,640	1,435,535
1983	1		11	105,984	1,917,522
1984			11	110,069	1,897,140
1985	1		12	130,325	2,224,920
1986			12	135,495	2,240,916

## Average Annual Allowances



# Anoka Police Relief Association Active Members December 31, 1986 By Attained Age and Years of Service

							Totals
							Valuation
0-4	5-9	10-14	15-19	20-24	25-29 30 Plus	No.	Payroll
				1		1	\$31,975
			1	1		2	63,950
			1	2		3	\$95,925
	0-4				0-4 5-9 10-14 15-19 20-24 1 1 1	1 1	0-4         5-9         10-14         15-19         20-24         25-29         30 Plus         No.           1         1         1         2

While not used in the financial computations, the following group averages are computed and shown because of their general interest.

Age: 45.0 years.

Service: 19.9 years.

Annual Pay: \$31,975.

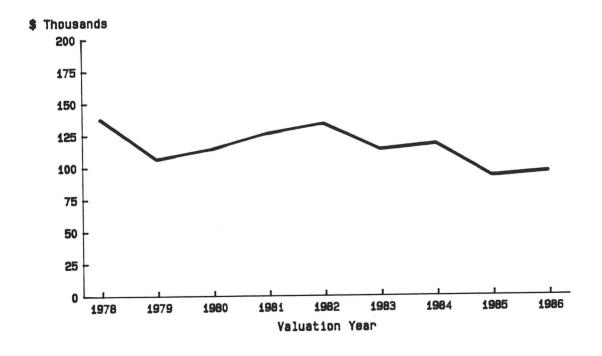
Anoka Police Relief Association

Comparative Schedule

Of Active Members

Valuation Date		Valuation		Averag	e	
December 31	Active Members	Payroll	Age	Service	Pay	% Incr.
1978	7	\$137,289	42.0 yrs.	13.9 yrs.	\$19,613	- %
1979	5	105,900	42.2	14.1	21,180	8.0
1980	5	114,000	43.2	15.1	22,800	7.6
1981	5	126,000	44.2	16.1	25,200	10.5
1982	5	133,500	45.2	17.1	26,700	6.0
1983	4	113,280	45.3	17.3	28,320	6.1
1984	4	117,696	46.3	18.3	29,424	3.9
1985	3	92,232	44.0	18.9	30,744	4.5
1986	3	95,925	45.0	19.9	31,975	4.0

### Valuation Payroll



#### Anoka Police Relief Association

Brief Summary (12/31/86) of Benefit Provisions Evaluated and/or Considered

#### Age & Service Retirement

Eligibility. 20 years of service and 50 years of age.

Amount. 50% of base pay at retirement.

Pay Used For Plan Purposes. "Base pay" means the salary of a first class patrolman.

#### Disability Retirement

<u>Eligibility</u>. Disabled to the extent that no longer able to perform the duties of a policeman.

Amount. 50% of base pay.

#### Member's Death While Active, Or In Deferred Status, Or Retired

#### Eligibility.

<u>Spouse</u>. Legally married to member at separation from service and residing with member at time of death. Benefits terminate upon remarriage.

Child. Younger than age 18.

#### Amount.

Spouse. 30% of base pay.

Child. \$300 each per year.

Maximum Family Benefit. 50% of base pay.

<u>Vested Deferred</u>. 20 years of service and separated before age 50. Payment beginning is deferred to attainment of age 50.

<u>Post Retirement Adjustments ("Escalator")</u>. Each time base pay is changed, retired member and surviving spouse benefits are simultaneously changed by the same percent that base pay is changed. Children's benefits are not escalated.

Member Contributions. 8% of base pay. Total member contributions are refundable, without interest, upon separation from service if no monthly benefit is payable.

## Section C

Valuation Methods and Assumptions

# Anoka Police Relief Association Valuation Methods and Assumptions

The Entry Age Normal Cost method was used to determine the normal cost of all benefits. The rate of investment return (interest) as required by state law used in making the valuation was 5.0 percent per annum, compounded annually. Age & service retirement was assumed to occur at age 58, or attained age if older.

#### Mortality Table\*

Single Life Values:

	Pres	sent Value	thly				
	Lev	/el	Increa	asing	Future Life		
Sample	For L	.ife	3.5%	/early	Expectano	y (Years)	
Ages	Men	Women	Men	Women	Men	Women	
45	\$177.21	\$189.58	\$280.82	\$314.75	29.50	34.00	
50	163.12	177.21	246.55	280.82	25.20	29.50	
55	147.50	163.12	212.60	246.55	21.16	25.20	
60	130.52	147.50	179.49	212.60	17.42	21.16	
65	112.87	130.52	148.28	179.49	14.05	17.42	
70	95.20	112.87	119.70	148.28	11.09	14.05	
75	77.77	95.20	93.83	119.70	8.52	11.09	
80	61.71	77.77	71.69	93.83	6.39	8.52	

<sup>\*</sup> UP-1984 Table set forward 2 years for males and set back 3 years for females.

Sample Rates of Separation from Active Employment
Before Retirement, Death or Disability

Sample	% of Active Members
Ages	Separating within Next Year
20	1.50%
25	1.25
30	1.00
35	0.75
40	0.50
45	0.25
50+	0.00

Sample Ages	Present Pay Resulting in Pay of \$1,000 at Age 60	Present Increase in Pay During Next Year
20	\$ 253	3.5%
25	300	3.5
30	356	3.5
35	423	3.5
40	503	3.5
45	597	3.5
50	709	3.5
55	842	3.5
60	1,000	3.5

Use of the pay adjustment factor illustrated above is required by state law.

### Anticipated Disability Retirements

Sample	% of Active Members Becoming
Ages	_Disabled within Next Year
20	0.08%
25	0.08
30	0.08
35	0.08
40	0.20
45	0.26
50	0.49
55	0.89

#### Section D

The Pension Benefit Obligation and Certain Other Disclosures Required by Statement No. 5 of the Governmental Accounting Standards Board

#### PENSION BENEFIT OBLIGATION

The amount shown below as the "pension benefit obligation" is a standardized disclosure measure of the present value of pension benefits, adjusted for the effects of projected salary increases, estimated to be payable in the future as a result of employee service to date. The measure is the actuarial present value of credited projected benefits and is intended to (i) help users assess the plan's funding status on a going-concern basis, (ii) assess progress being made in accumulating sufficient assets to pay benefits when due, and (iii) allow for comparisons among public employee retirement plans. The measure is independent of the actuarial funding method used to determine contributions to the plan.

The pension benefit obligation was determined as part of an actuarial valuation of the plan as of December 31, 1986. Significant actuarial assumptions used in determining the pension benefit obligation include (a) a rate of return on the investment of present and future assets of 5.0% per year compounded annually, (b) projected salary increases of 3.5% per year compounded annually, attributable to inflation, and (c) the assumption that benefits will increase 3.5% per year after retirement.

At December 31, 1986, the unfunded pension benefit obligation was \$1,040,887, determined as follows:

Pension Benefit Obligation:

Retirees and beneficiaries currently receiving benefits and terminated employees not yet receiving benefits	\$2,240,916
Current employees	
Accumulated employee contributions including allocated investment income	79,696
Employer financed	402,230
Total Pension Benefit Obligation	\$2,722,842
Net assets available for benefits, at cost (market value was \$1,913,384)	1,681,955
Unfunded Pension Benefit Obligation	\$1,040,887

Appendices

#### APPENDIX I

#### FINANCIAL PRINCIPLES AND OPERATIONAL TECHNIQUES

<u>Promises Made, and Eventually Paid</u>. As each year is completed, the plan in effect hands an "IOU" to each member then acquiring a year of service credit -- the "IOU" says: "The Pension Plan owes you a portion of your retirement benefits, payments to be made in cash, commencing when you qualify for retirement."

The related key financial questions are: Which generation of taxpayers contributes the money to cover the IOU? The present taxpayers, who receive the benefit of the member's present year of service? Or the future taxpayers, who happen to be in town paying taxes at the later time when the IOU becomes a cash demand?

A sound principle of sound retirement plan financing is to have this year's taxpayers contribute the money to cover the IOUs being handed out this year. By following this principle, THE CONTRIBUTION RATE WILL REMAIN APPROXIMATELY LEVEL FROM GENERATION TO GENERATION -- our children and grandchildren will contribute the same percents of active payroll we contribute now.

#### A PENSION PLAN BECOMES CLOSED

The diagram in this appendix shows two important activities which occur after a plan has been closed to employees hired in the future.

Cash benefits paid continue to increase for decades, while active member payroll begins to decrease to zero. <u>Funding Method</u>. A funding method is the long-term, planned pattern for employer contributions.

For an open plan (a plan covering future employees), the level-percent-of-active-member payroll funding method is the basic funding method.

The level-percent funding method can also be applied to a closed plan. However, the resulting contribution percent usually jumps to a high rate, because the number of covered active members is decreasing.

A preferred funding method for a closed plan consists of: level-percent funding for normal cost (the cost of members' service now being rendered); plus a level dollar contribution for unfunded actuarial accrued liabilities over a limited period of years. The period of years must be limited so that plan assets don't become zero while benefits are still payable.

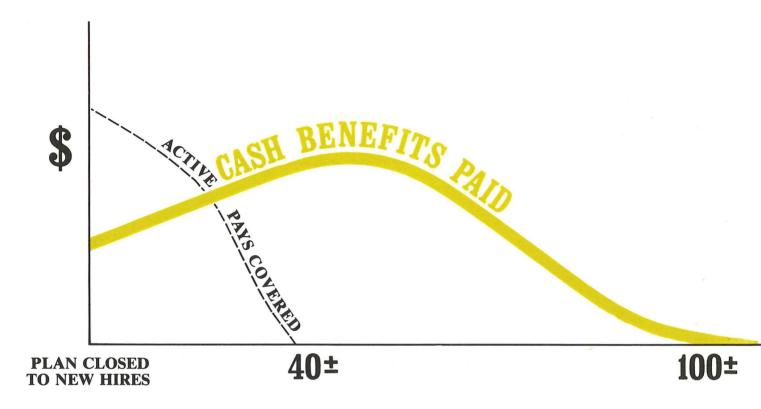
<u>Computing Contributions To Support Plan Benefits</u>. From a given schedule of benefits and from the employee data and asset data furnished him, the actuary determines the contribution rates to support the benefits by means of an actuarial valuation and a funding method.

In making an actuarial valuation, assumptions must be made regarding anticipated financial experiences for the next year and for decades in the future. Only the subsequent actual experience of the plan can indicate the degree of accuracy of the assumptions.

Reconciling Differences Between Assumed Experience and Actual Experience. Once actual experience has occurred and been observed, it will not coincide exactly with assumed experience, regardless of the wisdom of the assumptions or the skill of the actuary and the millions of calculations he made. The future can be predicted with considerable but not 100% precision, except for inflation which seems to defy reliable prediction.

A well-managed plan copes with these continually changing differences by having periodic actuarial valuations. Each actuarial valuation is a complete recalculation of assumed future experience, taking into account all past differences between assumed and actual experience. The result is continuing adjustment in financial position.

# A CLOSED PENSION PLAN



# YEARS OF TIME

A plan becomes closed when no new hires are admitted to active membership. The persons covered by the plan at the time of closing continue their normal activities and continue to be covered by the plan, until the last survivor dies.

CASH BENEFITS LINE. After a pension plan becomes closed, the usual pattern is for cash benefits to continue to increase for decades of time. Eventually the cash benefits will peak, and then gradually decrease over more decades of time, ultimately to zero. The last cash benefit is likely to occur a century after the time the plan is closed.

The precise amounts of cash benefits cannot be known now, and must be estimated by assumptions of future experiences in a variety of financial risk areas.

#### APPENDIX II

#### MEANING OF UNFUNDED ACCRUED LIABILITIES

Almost every pension plan (public or private) has "unfunded accrued liabilities", so whatever they are, they aren't rare. Since the term is not part of everyday conversation, it needs some definition.

"Accrued liabilities" are the present value \$ of plan promises to pay benefits in the future based upon service already rendered - - - a liability has been established ("accrued") because the service has been rendered, but the resulting monthly cash benefit may not be payable until years in the future. Accrued liabilities \$ are the result of complex mathematical calculations, which are made by the plan's actuary (which is the name given to the specialist who makes such calculations).

If "accrued liabilities" at any time exceed the plan's accrued assets (cash & investments), the difference is "unfunded accrued liabilities". This is the common condition. If the plan's assets equalled the plan's "accrued liabilities", the plan would be termed "fully funded". This is a rare condition.

Each time a plan adds a new benefit which applies to service already rendered, an "accrued liability" is created, which is also an "unfunded accrued liability" because the plan can't print instant cash to cover the accrued liability. Payment for such unfunded accrued liabilities is spread over a period of years, commonly in the 20-40 year range.

Unfunded accrued liabilities can occur in another way: If actual financial experience is less favorable than assumed financial experience, the difference is added to unfunded accrued liabilities. In plans where plan benefits are directly related to an employee's pay near time of retirement (a common plan provision) rather than his average pay throughout his working career, unfunded accrued liabilities have been increasing in recent years because unexpected rates of pay increase have created additional accrued liabilities which could not be matched by reasonable investment results. Some of these unexpected pay increases are the direct result of inflation, which is a very destructive force on financial stability.

The existence of unfunded accrued liabilities is not bad, then (any more than a mortgage on your house is "bad"), but the changes from year to year in amount of unfunded accrued liabilities are important - - - "bad" or "good" or somewhere in between.

Nor are unfunded accrued liabilities a bill payable immediately (your food costs are payable immediately), but it is important that policy-makers prevent the amount from becoming unreasonably high and it is vital that your plan have a sound method for making payments toward them so that they are controlled.

The existence of large amounts of unfunded accrued liabilities indicates that total contributions in past years were less than level - - - an almost certain history if retired life liabilities are not fully funded now.