# **Table of Contents Minnesota Racing Commission**

Agency Profile	1
Agency Expenditure Overview	3
Agency Financing by Fund	4
Agency Change Summary	5

https://mn.gov/mrc/

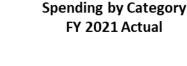
#### **AT A GLANCE**

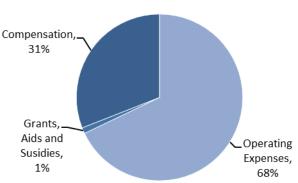
- Regulates wagering activities on Horse Racing (\$92 million annually) and Card Playing (\$82 million annually) at both Canterbury Park and Running Aces Casino, Hotel and Racetrack
- Licenses Advance Deposit Wagering (ADW) providers and regulates wagering conducted in Minnesota on horseracing via ADW platforms (\$69 million annually)
- Administers \$1.2 million in the Minnesota Breeders Fund for the benefit of owners and breeders of Minnesota bred racehorses
- Issues more than 4500 occupational and vendor licenses to industry participants per year

#### **PURPOSE**

The Minnesota Racing Commission (MRC) operates in the public interest to ensure the integrity of horseracing and card playing by providing robust regulatory oversight, overseeing the distribution of funds back into the industry, and providing for the safety and welfare of the human and equine participants. Additionally, the commission works to promote the horse racing and breeding industries in Minnesota to provide economic stimulus, offer residents and visitors exciting entertainment options, and support agriculture and rural agribusiness.

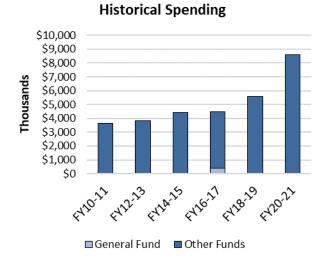
#### BUDGET





Note: FY 19 operating expenses include \$1,147,000 in breeder fund payouts, which is 49% of the total operating expenses.

Source: Budget Planning & Analysis System (BPAS)



Source: Consolidated Fund Statement

The Racing Commission's basic operations are currently financed entirely by the industry it regulates. Racetrack and occupational license fees (limited by a direct appropriation from the special revenue fund per statute), reimbursements outlined in M.S 240.30 Subd.9 (<a href="https://www.revisor.mn.gov/statutes/cite/240.30">https://www.revisor.mn.gov/statutes/cite/240.30</a>) and M.S. 240.155 Subd.1 (<a href="https://www.revisor.mn.gov/statutes/cite/240.155">https://www.revisor.mn.gov/statutes/cite/240.155</a>) paid by the racetracks, and regulatory fees paid by advance deposit wagering (ADW) providers provide the funding for Commission operations.

#### **STRATEGIES**

To accomplish the Racing Commission's mission of regulating this extremely complex industry, administering the Breeders Fund, and overseeing the safety and welfare of the human and equine participants, several strategies are employed:

- 1. Licensing Facilitate a licensing process that is detailed, accurate, and administered in a way that licenses are issued only to individuals and vendors who meet the criteria established in law and rule, and whose participation in racing and/or card playing is consistent with the best interests of the industry.
- 2. Fiscal Oversight Ensure that all monies flowing through the pari-mutuel, ADW, and card revenue streams are reviewed, tested, and verified to keep associations in compliance with their obligations to the participants, the public, and the state.
- 3. Policing Engage contractors and hire staff who are experts in the fields of veterinary science, criminal justice, and the rules of racing to conduct drug testing, investigate potential criminal activity, and administer the rules governing horseracing and card playing to maintain the highest level of integrity for the wagering public.
- 4. Civic Engagement Lead the industry forward through active communication with all areas of state government to encourage public policy that will afford the greatest opportunity for the industry to expand and thrive.
- 5. Education Educate all participants including licensees, vendors, and all those who work with our equines or the public, on what is expected under our laws and rules.

#### **RESULTS**

Type of Measure	Name of Measure	Total	Dates
Quantity	Equine Drug Testing (blood, urine, and hair)	CY 20/ 4,420 samples CY21/ 5,160	CY 20/CY21
Quantity/Results	Purse Money Industry Awarded to Horse Owners	\$13.7/\$19.7 million	CY 20/CY 21
Quality	Overtime & Premium Compensation	1.5%/1.0% of total comp	FY 21/FY 22
Results	Breeders Awards	\$602,178/\$612,629	CY 20/CY 21

Source: Minnesota Racing Commission record

The Minnesota Racing Commission's legal authority comes from M.S. Chapter 240 (https://www.revisor.mn.gov/statutes/?id=240).

# **Agency Expenditure Overview**

(Dollars in Thousands)

	Actual	Actual	Actual	Estimate	Forecast Base	
	FY20	FY21	FY22	FY23	FY24	FY25
Expenditures by Fund						
2000 - Restrict Misc Special Revenue	4,070	4,541	4,347	6,397	5,116	5,126
Total	4,070	4,541	4,347	6,397	5,116	5,126
Biennial Change				2,133		(502)
Biennial % Change				25		(5)
Expenditures by Program						
Racing Commission	4,070	4,541	4,347	6,397	5,116	5,126
Total	4,070	4,541	4,347	6,397	5,116	5,126
Expenditures by Category						
Compensation	1,310	1,403	1,243	1,639	1,775	1,832
Operating Expenses	2,701	3,097	2,944	4,520	3,154	3,132
Grants, Aids and Subsidies	59	38	154	236	185	160
Other Financial Transaction		2	5	2	2	2
Total	4,070	4,541	4,347	6,397	5,116	5,126
Full-Time Equivalents	15.50	16.09	14.67	19.30	19.30	19.30

# **Racing Commission**

# **Agency Financing by Fund**

(Dollars in Thousands)

	Actual	Actual	Actual	Estimate	Forecast	Base
	FY20	FY21	FY22	FY23	FY24	FY25
2000 - Restrict Misc Special Revenue						
Balance Forward In	2,673	3,193	3,275	3,961	2,530	2,766
Direct Appropriation	913	913	913	913	913	913
Receipts	3,282	4,044	4,120	4,053	4,439	4,463
Transfers In	673	602	613	653	653	653
Transfers Out	673	602	613	653	653	653
Cancellations		464				
Balance Forward Out	2,798	3,145	3,961	2,530	2,766	3,016
Expenditures	4,070	4,541	4,347	6,397	5,116	5,126
Biennial Change in Expenditures				2,133		(502)
Biennial % Change in Expenditures				25		(5)
Full-Time Equivalents	15.50	16.09	14.67	19.30	19.30	19.30

# **Agency Change Summary**

(Dollars in Thousands)

	FY23	FY24	FY25	Biennium 2024-25
Direct				
Fund: 2000 - Restrict Misc Special Revenue				
FY2023 Appropriations	913	913	913	1,826
Forecast Base	913	913	913	1,826
Dedicated				
Fund: 2000 - Restrict Misc Special Revenue				
Planned Spending	5,205	4,203	4,213	8,416
Forecast Base	5,205	4,203	4,213	8,416
Revenue Change Summary				
Dedicated				
Fund: 2000 - Restrict Misc Special Revenue				
Forecast Revenues	4,053	4,439	4,463	8,902
Non-Dedicated				
Fund: 2000 - Restrict Misc Special Revenue				
Forecast Revenues	820	820	820	1,640