Table of Contents Governor's Office

Agency Profile	1
Agency Expenditure Overview	3
Agency Financing by Fund	4
Agency Change Summary	6

Governor's Office Agency Profile

mn.gov/governor/

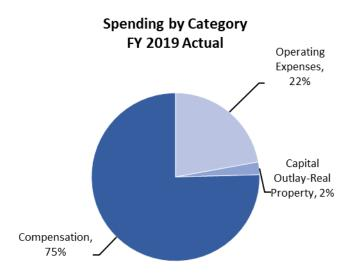
AT A GLANCE

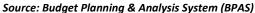
- Serve more than 5.6 million Minnesota residents
- Deliver services with a balanced state budget
- Responded to more than 300,000 citizen calls and contacts in the first 6 months of 2020
- Appoint department heads, members of boards and commissions and judges
- Appoint 1,300 citizens to approximately 140 boards and commissions
- Oversee state-wide emergency response to the COVID-19 pandemic and natural disasters

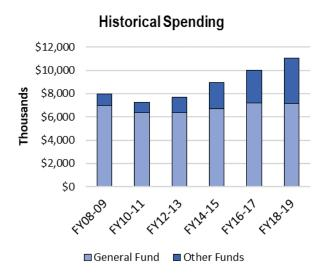
PURPOSE

The Office of the Governor represents all Minnesotans. The priority of the Governor's Office is to ensure that Minnesota is the best state in the country for children to grow up in - those of all races, ethnicities, religions, economic statuses, gender identities, sexual orientations, (dis)abilities, and zip codes. Our goals include enhancing our workforce, supporting housing stability, improving access to affordable health care, helping rural communities thrive with border-to-border high-speed internet and a thriving agricultural sector, and transforming criminal justice, all while protecting and improving our natural resources.

BUDGET







Source: Consolidated Fund Statement

The office is funded through a general fund appropriation and receipts in the special revenue fund from agency contributions. The majority of the Governor's Office budget is focused on personnel and associated costs. Its operating expenses include general overhead such as rent, centralized IT services, and supplies, as well as dues to the National Governor's Association, Lieutenant Governor's Association and Midwestern Governor's Association.

STRATEGIES

The Office is organized to advance the goals and priorities of the Governor and Lt. Governor and to administer the duties of the chief executive. Major duties of the governor include:

- Appoint state department heads, members of state boards and commissions, and judges to the state's ten judicial districts, the Court of Appeals, and the Supreme Court when vacancies occur. The governor appoints 1,300 citizens to approximately 140 state boards and commissions;
- Chair the State Executive Council, the State Board of Investment, the Land Exchange Board, and the Board of Pardons;
- Serve as Commander-in-Chief of the Minnesota National Guard, and oversee emergency responses;
- Issue extradition papers, proclamations, and writs of special elections;
- Inform the legislature of the state's general condition; review, veto, or sign into law legislation and rules; call special sessions of the legislature when needed; and consult with 201 state legislators during annual legislative sessions; and
- Perform all other duties as specified by the laws of the state.

The lieutenant governor's chief duty is to assist the governor in carrying out the functions of the executive branch and is prepared to act in the governor's place in the event of the governor's absence or disability. The lieutenant governor's official duties also include:

- Chairing the Capitol Area Architectural Planning Board (CAAPB); and
- Serving as a member of the State Executive Council.

Agency Expenditure Overview

(Dollars in Thousands)

	Actual	Actual	Actual	Estimate	Forecast Base		Governo Recommer	
	FY18	FY19	FY20	FY21	FY22	FY23	FY22	FY23
Expenditures by Fund								
1000 - General	3,276	3,879	3,295	3,947	3,622	3,622	3,622	3,622
2000 - Restrict Misc Special Revenue		0	0	34	34	34	34	34
2001 - Other Misc Special Revenue	2,304	1,620	2,295	2,683	2,113	2,113	2,113	2,113
3010 - Coronavirus Relief			290	285				
Total	5,580	5,499	5,881	6,949	5,769	5,769	5,769	5,769
Biennial Change				1,750		(1,292)		(1,292)
Biennial % Change				16		(10)		(10)
Governor's Change from Base								0
Governor's % Change from Base								0
Expenditures by Program								
Governor's Office	5,580	5,499	5,881	6,949	5,769	5,769	5,769	5,769
Total	5,580	5,499	5,881	6,949	5,769	5,769	5,769	5,769
Expenditures by Category		1						
Compensation	4,377	4,130	4,516	5,077	4,666	4,689	4,666	4,689
Operating Expenses	1,203	1,226	1,397	1,872	1,103	1,080	1,103	1,080
Capital Outlay-Real Property		134	(32)					
Other Financial Transaction		10						
Total	5,580	5,499	5,881	6,949	5,769	5,769	5,769	5,769
Total Agency Expenditures	5,580	5,499	5,881	6,949	5,769	5,769	5,769	5,769
Internal Billing Expenditures			0					
Expenditures Less Internal Billing	5,580	5,499	5,880	6,949	5,769	5,769	5,769	5,769
		I		ı				
Full-Time Equivalents	45.28	41.42	48.12	61.00	52.30	51.00	52.30	51.00

Agency Financing by Fund

(Dollars in Thousands)

	Actual	Actual	Actual	Estimate	Forecast Base		Governo Recommen	
	FY18	FY19	FY20	FY21	FY22	FY23	FY22	FY23
1000 - General	,							
Balance Forward In		321		326				
Direct Appropriation	3,601	3,616	3,622	3,622	3,622	3,622	3,622	3,622
Transfers Out	11	36	1	1				
Cancellations		22						
Balance Forward Out	313		326					
Expenditures	3,276	3,879	3,295	3,947	3,622	3,622	3,622	3,622
Biennial Change in Expenditures			,	87		2		2
Biennial % Change in Expenditures				1		0		0
Governor's Change from Base								0
Governor's % Change from Base								0
Full-Time Equivalents	25.79	25.02	26.49	31.00	31.00	30.30	31.00	30.30

2000 - Restrict Misc Special Revenue

2000 Restrict Wilse Special Revenue							
Balance Forward In		0					
Receipts			34	34	34	34	34
Balance Forward Out	0	0					
Expenditures	o	0	34	34	34	34	34
Biennial Change in Expenditures			34		34		34
Biennial % Change in Expenditures					99		99
Governor's Change from Base							0
Governor's % Change from Base							0

2001 - Other Misc Special Revenue

Balance Forward In	215	168	583	420				
Receipts	96	96	77	96	96	96	96	96
Transfers In	2,161	1,941	2,055	2,167	2,017	2,017	2,017	2,017
Balance Forward Out	168	583	420					
Expenditures	2,304	1,620	2,295	2,683	2,113	2,113	2,113	2,113
Biennial Change in Expenditures				1,054		(752)		(752)
Biennial % Change in Expenditures				27		(15)		(15)
Governor's Change from Base								0
Governor's % Change from Base								0
Full-Time Equivalents	19.49	16.40	21.63	25.00	21.30	20.70	21.30	20.70

Governor's Office

Agency Financing by Fund

(Dollars in Thousands)

Actual	Actual	Actual	Estimate	Forecast Base	Governor's Recommendation
FY18	FY19	FY20	FY21	FY22 FY2	FY22 FY23

3010 - Coronavirus Relief

Direct Appropriation	290	285	0	0	0	0
Cancellations	0					
Expenditures	290	285				
Biennial Change in Expenditures		575		(575)		(575)
Biennial % Change in Expenditures				(100)		(100)
Governor's Change from Base						0
Governor's % Change from Base						
Full-Time Equivalents		5.00				

Agency Change Summary

(Dollars in Thousands)

	FY21	FY22	FY23	Biennium 2022-23
Direct				
Fund: 1000 - General				
FY2021 Appropriations	3,622	3,622	3,622	7,244
Forecast Base	3,622	3,622	3,622	7,244
Total Governor's Recommendations	3,622	3,622	3,622	7,244
Fund: 3010 - Coronavirus Relief				
FY2021 Appropriations	285	285	285	570
Base Adjustments				
All Other One-Time Appropriations		(285)	(285)	(570)
Forecast Base	285	0	0	0
Total Governor's Recommendations	285	0	0	0
Dedicated				
Fund: 2000 - Restrict Misc Special Revenue				
Planned Spending	34	34	34	68
Forecast Base	34	34	34	68
Total Governor's Recommendations	34	34	34	68
Fund: 2001 - Other Misc Special Revenue				
Planned Spending	2,683	2,113	2,113	4,226
Forecast Base	2,683	2,113	2,113	4,226
Total Governor's Recommendations	2,683	2,113	2,113	4,226
Revenue Change Summary				
Dedicated				
Fund: 2000 - Restrict Misc Special Revenue				
Forecast Revenues	34	34	34	68
Total Governor's Recommendations	34	34	34	68
Fund: 2001 - Other Misc Special Revenue				
Forecast Revenues	96	96	96	192
Total Governor's Recommendations	96	96	96	192