Table of Contents Veterinary Medicine, Board of

Agency Profile	1
Agency Expenditure Overview	4
Agency Financing by Fund	5
Agency Change Summary	6

mn.gov/boards/veterinary-medicine/

AT A GLANCE

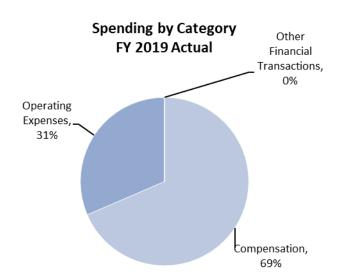
- 3,542 veterinarians served: 3,158 active licenses and 384 inactive licenses
- 60% of Minnesotans estimated to own animals
- Veterinarians renew licenses every two years
- Average of 170 new licensees yearly
- 91 complaints from the public investigated annually
- Two full time staff persons

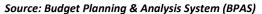
PURPOSE

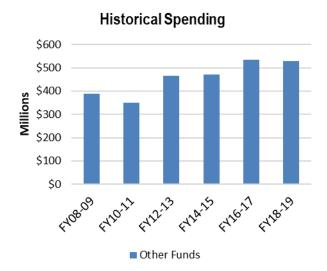
The mission of the Minnesota Board of Veterinary Medicine (BVM) is to promote, preserve, and protect the health, safety, and welfare of the public and animals. We achieve this through the effective control and regulation of the practice of veterinary medicine on behalf of animals and their owners. We ensure Minnesota veterinarians have the education and skills needed to become licensed, and that they will work to optimize animal health. We curb the unlicensed practice of veterinary medicine that endangers animals and the public.

We work effectively to maintain current standards for the practice of veterinary medicine in Minnesota. These services include assessment of veterinarians' qualifications for licensure, investigation, and remediation of public complaints pertaining to veterinary medicine, and provision of public access to disciplinary and corrective actions. To prevent substandard veterinary care, we monitor veterinarians' ongoing completion of continuing education and communicate strategies to optimize veterinarians' professional conduct.

BUDGET







Source: Consolidated Fund Statement

The Board is funded by licensure fees and receives no general fund dollars. Minnesota Statutes section 214.06, subdivision 1(a) compels the Board to collect fees in the amount sufficient to cover direct and indirect expenditures. Funds are deposited as non-dedicated revenue into the state government special revenue fund.

From this fund, the Board receives a direct appropriation to pay for agency expenses such as salaries, rent, costs associated with disciplinary/contested cases and operating expenditures. It also pays statewide indirect costs through an open appropriation.

In addition to Board operations, licensure fees fund activities that support multiple boards and/or other agencies. Some of these are: the Administrative Services Unit (inter-board), Health Professionals Services Program (inter-board), Office of the Attorney General for legal services, and the Criminal Background Check Program (inter-board).

STRATEGIES

To accomplish our mission, we utilize the following strategies:

1. Regulatory:

- ensure license applicants are qualified to practice veterinary medicine in Minnesota by careful review of credentials, including the criminal background check
- examine each license applicant's knowledge of standards of veterinary practice, laws, and rules
- evaluate declarations of any criminal charges, license discipline or insufficient continuing education
- hold veterinarians accountable for their professional conduct based on legal, ethical and professional standards
- require veterinarians to stay updated on advances in veterinary medicine through continuing education
- investigate complaints pertaining to veterinarians or unlicensed practice of veterinary medicine
- take corrective or disciplinary action if a risk to human or animal safety is identified, and determine what course of action will improve a veterinarian's performance
- register professional firms practicing veterinary medicine and update the database via annual reports
- facilitate license application, license renewal, and filing of complaints via our interactive website
- provide other states with verification of the license status of a veterinarian when requested
- collaborate with the other MN government agencies: Board of Pharmacy, Board of Chiropractic
 Examiners, Criminal Background Check Program, Health Professionals Services Program, Board of Animal
 Health, Department of Health, Racing Commission, and Department of Revenue
- collaborate with federal government agencies: Drug Enforcement Administration, US Department of Agriculture, and Internal Revenue Service
- participate in committees and programs presented by the American Association of Veterinary State Boards pertaining to current regulatory issues and best practices to address these in Minnesota

2. Education:

- inform veterinarians of any regulatory changes that impact the practice of veterinary medicine
- provide education on regulatory issues via: written materials on our website, newsletters, direct mail, and presentations at veterinary conference, webinars, and the University of Minnesota
- assist the public by relaying information regarding the scope of practice of veterinary medicine, complaint process and past corrective and disciplinary action for veterinarians
- address questions posed by the media, legislature, veterinarians, public, agencies, firms, and associations

RESULTS *

Type of Measure	Name of Measure	Previous	Current	Dates
Quantity	Number of licensees (active and inactive)	3454	3542	FY18 & FY19
Quality	Percent of license renewals done online/electronically	82%	93%	FY18 & FY19
Quantity	Number of complaints against licensees	96	169	FY18 & FY19
Quantity	Number of complaints against non- veterinarians	10	26	FY18 & FY19
Quantity	Professional firm renewals	495	532	FY18 & FY19

^{*}Source is the Automated Licensing Information System.

Our statutory, legal authority is granted by M.S. 156. (https://www.revisor.mn.gov/statutes/?id=156)

Other statutes and rules that significantly apply to the function of our board and the practice of veterinary medicine include M.S. 13, M.S. 14, M.S. 151, M.S. 152, M.S. 214, M.S. 319B, and MN Rules 6800 and 9100.

Agency Expenditure Overview

(Dollars in Thousands)

	Actual	Actual	Actual	Estimate	Forecast Base	
	FY18	FY19	FY20	FY21	FY22	FY23
Expenditures by Fund						
1201 - Health Related Boards	253	261	272	426	353	353
2000 - Restrict Misc Special Revenue	6	7	4	6	6	e
Total	259	269	277	432	359	359
Biennial Change				181		9
Biennial % Change				34		1
Expenditures by Program						
Veterinary Medicine Board	259	269	277	432	359	359
Total	259	269	277	432	359	359
Expenditures by Category						
Compensation	193	184	199	220	224	225
Operating Expenses	66	85	76	200	125	124
Other Financial Transaction			1	12	10	10
Total	259	269	277	432	359	359
Full-Time Equivalents	2.00	1.76	2.00	2.00	2.00	2.00

Biennial % Change in Expenditures

Agency Financing by Fund

(Dollars in Thousands)

	Actual	Actual	Actual	Estimate	Forecast	Base
	FY18	FY19	FY20	FY21	FY22	FY23
1201 - Health Related Boards						
Balance Forward In		63		73		
Direct Appropriation	316	325	345	353	353	353
Transfers Out		5				
Cancellations		122				
Balance Forward Out	63		73			
Expenditures	253	261	272	426	353	353
Biennial Change in Expenditures				184		8
Biennial % Change in Expenditures				36		1
Full-Time Equivalents	2.00	1.76	2.00	2.00	2.00	2.00
2000 - Restrict Misc Special Revenue						
Balance Forward In	1	1	1	3	3	3
Receipts	7	6	6	6	6	6
Balance Forward Out	1		3	3	3	3
Expenditures	6	7	4	6	6	6
Biennial Change in Expenditures				(3)		2

14

(23)

Agency Change Summary

(Dollars in Thousands)

	FY21	FY22	FY23	Biennium 2022-23
Direct				
Fund: 1201 - Health Related Boards				
FY2021 Appropriations	353	353	353	706
Forecast Base	353	353	353	706
Dedicated				
Fund: 2000 - Restrict Misc Special Revenue				
Planned Spending	6	6	6	12
Forecast Base	6	6	6	12
Revenue Change Summary				
Dedicated				
Fund: 2000 - Restrict Misc Special Revenue				
Forecast Revenues	6	6	6	12
Non-Dedicated				
Fund: 1201 - Health Related Boards				
Forecast Revenues	388	388	388	776