# STATE OF MINNESOTA DEPARTMENT OF PUBLIC SAFETY 2019



MINNESOTAJUSTICE INFORMATION SERVICES

This document is made available electronically by the Minnesota Legislative Reference Library as part of an ongoing digital archiving project. http://www.leg.state.mn.us/lrl/lrl.asp



### State of Minnesota Minnesota Crime Information - 2019

#### John Harrington

Commissioner Minnesota Department of Public Safety

#### Drew Evans

Superintendant Bureau of Criminal Apprehension

#### Dana Gotz

Deputy Superintendant Minnesota Justice Information Services

#### Kris Rush

Editor, UCR Program Administrator Minnesota Justice Information Services

Prepared By: Minnesota Department of Public Safety Bureau of Criminal Apprehension Minnesota Justice Information Services 1430 Maryland Avenue East St. Paul, Minnesota 55106

Uniform Crime Report location: https://dps.mn.gov/divisions/bca/bca-divisions/mnjis/Pages/uniform-crime-reports.aspx

## Contents

C	onter	$\mathbf{nts}$	<b>2</b>
Li	st of	f Figures	<b>5</b>
Li	st of	f Tables	7
1		EFACE NOTICE	<b>8</b> 8
2	LAV	W ENFORCEMENT AGENCIES CONTRIBUTING	9
3	CR	IME REPORTING REQUIREMENTS, PROCEDURES AND FACTORS	11
	3.1	BACKGROUND	11
		3.1.1 Section 299C.05 CRIME DATA COLLECTION.	11
		3.1.2 Section 299C.06 DIVISION POWERS AND DUTIES; COOPERATION.	11
		3.1.3 Section 299C.12 RECORD KEPT BY PEACE OFFICERS; REPORTS	12
	3.2	GOALS AND OBJECTIVES	12
	3.3	REPORTING PROCEDURES	12
	3.4	CRIME FACTORS	13
	3.5	A DESCRIPTION OF UNIFORM CRIME REPORTING OFFENSES AND THEIR CLAS-	
		SIFICATION	14
	3.6	PART I OFFENSE DEFINITIONS (Serious Crime)	14
		3.6.1 Criminal Homicide	14
		3.6.2 Rape	15
		3.6.3 Robbery	15
		3.6.4 Aggravated Assault	15
		3.6.5 Burglary - Breaking and Entering	15
		3.6.6 Larceny - Theft (does not include Motor Vehicle Theft)	16
		3.6.7 Motor Vehicle Theft	16
		3.6.8 Arson	16
		3.6.9 Human Trafficking - Commercial Sex Acts	16
		3.6.10 Human Trafficking - Involuntary Servitude	16
	3.7	PART II OFFENSE DEFINITIONS (Less Serious Crime)	16
		3.7.1 Other Assaults	16
		3.7.2 Forgery and Counterfeiting	16
		3.7.3 Fraud	16
		3.7.4 Embezzlement	17
		3.7.5 Stolen Property - Buying, Receiving, Possessing	17
		3.7.6 Vandalism - Destruction of Property	17
		3.7.7 Weapons	17
		3.7.8 Prostitution and Commercialized Vice	17
		3.7.9 Sex Offenses	17

	3.7.10 Drug Abuse Violation	
	3.7.11 Gambling	
	3.7.12 Offenses Against Family and Children	
	3.7.13 Driving Under the Influence	
	3.7.14 Liquor Laws	18
	3.7.15 Disorderly Conduct - Disturbing the Peace	18 18
	3.7.16       Vagrancy         3.7.17       All Other Offenses	18
	3.7.17 An Other Ohenses	18
	3.7.19 Runaways (Juvenile)	
	5.1.15 Itunaways (Suvenile)	10
4	MINNESOTA OFFENSE INFORMATION	19
	4.1 CRIME INDEX - SERIOUS (OR PART I) CRIMES	19
	4.1.1 Violent Crimes	19
	4.1.2 Property Crimes	20
	4.1.3 Total Arrests	20
	4.2 CRIMES OF VIOLENCE	22
	4.2.1 Criminal Homicide - Murder	22
	4.2.2 Rape	31
	4.2.3 Robbery	32
	4.2.4 Aggravated Assault	34
	4.2.5 Human Trafficking	35
	4.3 CRIMES AGAINST PROPERTY	39
	4.3.1 Burglary	39
	4.3.2 Larceny - Theft	42
	4.3.3         Motor Vehicle Theft           4.3.4         Arson	$45 \\ 46$
	4.3.4 Alson	40 48
	4.4 ADDITIONAL STATEWIDE OFFENSE INFORMATION	40 50
	4.4.1 Crime Rate per 100,000 Inhabitants and Percent Cleared by Agency	50
	4.4.2 Crime Rate per 100,000 Inhabitants and Percent Cleared by Judicial District and County	
	4.4.3 Historical Crime Index Summary	
	v	
5	MINNESOTA ARREST INFORMATION	51
	5.1 STATEWIDE ARREST INFORMATION	
	5.2 DRUG ABUSE ARREST INFORMATION	57
~		-
6	COMPARISON OF METRO-NONMETRO OFFENSES AND ARRESTS	59
7	CRIME OFFENSES AND ARRESTS FOR STATE JUDICIAL DISTRICTS	63
		00
8	LAW ENFORCEMENT EMPLOYEE INFORMATION	65
9	LAW ENFORCEMENT OFFICERS KILLED OR ASSAULTED	67
10	LAW ENEODOEMENT OFFICEDS FIDEADMS DISCULADOES OFFICED	
10	LAW ENFORCEMENT OFFICERS FIREARMS DISCHARGES, OFFICER- INVOLVED SHOOTINGS, AND USE OF FORCE	- 71
	10.1 SUMMARY	71
	10.1 SOMMART	11
	FORCE DATA COLLECTION	75
11	POLICE PURSUITS	83
	11.1 SUMMARY	83
10	BIAS MOTIVATED CRIMES	88

	12.1 SUMMARY	88
13	<b>CARGO THEFT</b> 13.1 SUMMARY	<b>96</b> 96
14	MINNESOTA MISSING PERSONS REPORT14.1 BACKGROUND14.2 GOALS AND OBJECTIVES	
15	COUNTY AND MUNICIPAL OFFENSE INFORMATION	101
A	GLOSSARY OF TERMS	102

# List of Figures

4.1	Violent Crimes Reported	21
4.2	Property Crimes Reported	21
4.3	Criminal Homicides by Relationship to Offender	23
4.4	Weapons Used in Commiting Criminal Homicides	23
4.5	Circumstances Indicated for Criminal Homicide Incidents	24
4.6	Homicide Victims by Age	25
4.7	Homicide Victims by Sex	25
4.8	Homicide Victims by Race	26
4.9	Homicide Offenders by Age	26
		27
4.11	Homicide Offenders by Race	27
4.12	Rapes Completed and Attempted	31
		32
		33
		33
		34
		36
		36
		37
		37
		38
		38
		39
		40
		40
		41
		41
		42
	0 0 0 1	43
		43
		44
		45
		46
		47
		47
4.36	Total Estimated Stolen Value in Property Offenses	48
5.1	Arrests by Age	52
5.2	Arrests by Sex	52
5.3	Arrests by Race	53
5.4	Drug Abuse Arrests by Drug Type	57

9.1 Law Enforcement Officers Killed or Assaulted By Type of Weapon
9.2 Law Enforcement Officers Killed or Assaulted By Type of Activity
9.3 Law Enforcement Officers Killed or Assaulted By Type of Assignment
9.4 Law Enforcement Officers Killed or Assaulted By Type of Injury
9.5 Law Enforcement Officers Killed or Assaulted By Time of Incident
10.1 Firearms Shots Fired By Time of Day
10.2 Firearms Shots Fired By Activity Type
10.3 Firearms Shots Fired By Assignment Type
10.4 Firearms Shots Fired By Weapon Type
10.5 Firearms Shots Fired By Incident Level
10.6 Use of Force Subject Injury
10.7 Use of Force Officer Injury
10.8 Use of Force Subject Impairment Indicated
10.9 Use of Force Subject Impairment Type
10.10Use of Force Subject Armed
10.11Use of Force Resistance
10.12Use of Force Utilized
10.13Subject Age
10.14Subject Race
10.15Subject Sex
10.16Officer Age
10.17Officer Race
10.18Officer Sex
10.19Officer Years of Service
11.1 Pursuits By Time of Incident
11.2 Reason for Pursuit Initiation
11.3 Reason for Pursuit Termination
11.4 Pursuit Duration
12.1 Bias Incidents by Bias Motivation Type
12.2 Bias Incidents by Offense Committed
12.3 Bias Incidents by Bias Location Type
12.4 Bias Incidents by Bias Situation Type
12.5 Bias Victims by Age
12.6 Bias Victims by Sex
12.7 Bias Victims by Race
12.8 Bias Offenders by Age
12.9 Bias Offenders by Sex
12.10Bias Offenders by Race

# List of Tables

2.1	*	10
$2.2 \\ 2.3$		$\begin{array}{c} 10 \\ 10 \end{array}$
4.1		28
4.2		28
4.3		28
4.4		29
$4.5 \\ 4.6$		30 49
4.0 4.7		49 49
4.8		49 50
E 1		54
$5.1 \\ 5.2$		55
$5.2 \\ 5.3$		56
5.4		58
5.5		58
5.6		58
5.7	Arrests for Drug Abuse Sale	58
5.8	Arrests for Drug Abuse Possession	58
6.1		60
6.2		61
6.3	Metro and Nonmetro Crime Rate per 100,000 and Offense Ratio <sup>*</sup>	62
7.1	Violent and Property Crimes by Judicial District	64
7.2	Arrests by Judicial District	64
8.1	Police Department Employee Data	66
8.2	Sheriff Department Employee Data	66
8.3	Zero Population Employee Data	66
10.1	Firearms Shots Fired by Agency Population Group	72
11.1	Injury Type for Persons Involved in or Affected by Pursuit	87
		87
14.1	Missing Person Totals by Month	00
	Totals for Juveniles and Adults by Record Type	
	Missing Persons Entered by Sex and Race	

## PREFACE

In 1935, the Bureau of Criminal Apprehension (BCA) was given the responsibility to collect activity information from law enforcement agencies throughout the state of Minnesota. Reports containing this information were completed and forwarded to the concerned parties every two years as required by state statute until 1972, when the reports began to be produced annually.

This report measures criminal activity in the state using data submitted by individual law enforcement agencies. The criminal activity consists of incidents, stolen and recovered property, and arrests. In addition to crime data, this report also contains other data required in statute including the number of law enforcement officers killed or assaulted; firearms discharges by police officers; missing person reports; police pursuits, and bias offenses. Limited information is also available on law enforcement personnel.

Comparisons with previous years' statistics are presented for trend changes that may be of use to the reader.

The Minnesota Uniform Crime Report – 2019 report is compiled from crime statistics provided by Minnesota law enforcement agencies. Law enforcement agencies use Minnesota Offense Codes (MOCs) to categorize crime for reporting purposes. MOCs are created based on Minnesota statutes and each code represents a specific crime category. Each year the BCA makes additions, deletions, and corrections to MOCs based on statute changes, FBI clarification, and identification of errors. As a result the way crimes are categorized can change from year to year. Any comparisons with previous years should be viewed with caution. The Minnesota Department of Public Safety, Bureau of Criminal Apprehension wishes to thank the cooperating law enforcement agencies whose assistance make this report possible.

#### 1.1 NOTICE

The data presented in this report is submitted by law enforcement agencies in Minnesota. Each agency is responsible for the accuracy, completeness and timeliness of the data the agency chooses to submit. Agency policy on what to submit may vary and those variances are reflected in the data and statistics presented.

# LAW ENFORCEMENT AGENCIES CONTRIBUTING

To assure an accurate interpretation of the data presented in this report, the exact number of law enforcement agencies submitting information must be provided. Reports are submitted according to the definitions of Uniform Crime Reporting. Police departments submit information for cities while sheriff's departments submit information for rural areas. Since 1936, the average percent of sheriff's offices and police departments forwarding information has been at least 94 percent.

Population Group	Population	Agencies	Agencies Reporting
City 250,000 - 499,999	741,279	2	2
City 100,000 - 249,999	118,267	1	1
City 50,000 - 99,999	1,098,960	16	16
City 25,000 - 49,999	721,352	22	22
City 10,000 - 24,999	795,131	48	48
City 2,500 - 9,999	438,184	86	86
City under 2,500	153,633	117	105
Total	4,066,806	292	280

Table 2.1: Total Number of Police Department Contributors

Table 2.2: Total Number of Sheriff's Office Contributors

Population Group	Population	Agencies	Agencies Reporting
Non-metro County 25,000 - 99,999	154,742	5	5
Non-metro County 10,000 - 24,999	303,365	18	18
Non-metro County under 10,000	$218,\!559$	37	35
Metro County 100,000 or over	$115,\!559$	1	1
Metro County 25,000 - 99,999	539,424	9	9
Metro County 10,000 - 24,999	216,083	13	13
Metro County under 10,000	25,094	4	4
Total	1,572,826	87	85

Table 2.3: Total Number of Non-City Contributors <sup>1</sup>

Population Group	Agencies	Agencies Reporting
City under 2,500	10	10
Non-metro County under 10,000	5	5
Metro County under 10,000	8	8

 $<sup>^1</sup>$ Non-City entities, such as Minnesota State Patrol, Three Rivers Park District, University of Minn. - Duluth, University of Minn. - Minneapolis, University of Minn. - Morris, Metropolitan Airport Police, Fond du Lac Tribal Police and Mille Lacs Tribal Police are not assigned population numbers.

# CRIME REPORTING REQUIREMENTS, PROCEDURES AND FACTORS

#### 3.1 BACKGROUND

The state of Minnesota has participated in the FBI's Uniform Crime Reporting (UCR) Program since 1936. Minnesota statutes require and authorize the Bureau of Criminal Apprehension to collect UCR data. The statutes are as follows.

#### 3.1.1 Section 299C.05 CRIME DATA COLLECTION.

It shall be the duty of this division to collect, and preserve as a record of the bureau, information concerning the number and nature of offenses known to have been committed in the state, of the legal steps taken in connection therewith from the inception of the complaint to the final discharge of the defendant, and such other information as may be useful in the study of crime and administration of justice. The information so collected and preserved shall include such data as may be requested by the United States Department of Justice, at Washington, under its national system of crime reporting. To the extent possible, the superintendent must utilize a nationally recognized system or standard approved by the Federal Bureau of Investigation to collect and preserve crime data.

#### 3.1.2 Section 299C.06 DIVISION POWERS AND DUTIES; COOPERATION.

It shall be the duty of all sheriff's, chiefs of police, prison wardens, superintendents of hospitals for persons with mental illnesses, reformatories and correctional schools, probation and parole officers, school attendance officers, coroners, county attorneys, court clerks, the commissioner of public safety, the commissioner of transportation, and the state fire marshal to furnish to the division statistics and information regarding the number of crimes reported and discovered; arrests made; complaints, informations and indictments filed, and the disposition made of same; pleas, convictions, acquittals, probations granted or denied; conditional release information; receipts, transfers, and discharges to and from prisons, reformatories, correctional schools and other institutions; paroles granted and revoked; commutation of sentences and pardons granted and rescinded; and all other data useful in determining the cause and amount of crime in this state and to form a basis for the study of crime, police methods, court procedure, and penal problems. Such statistics and information shall be furnished upon the request of the division and upon such forms as may be prescribed and furnished by it. Unless otherwise required or permitted by the superintendent of the Bureau of Criminal Apprehension, an agency or person furnishing information under this section must utilize a nationally recognized system or standard approved by the Federal Bureau of Investigation for reporting statistics and information. The

division shall have the power to inspect and prescribe the form and substance of the records kept by those officials from which the information is so furnished.

#### 3.1.3 Section 299C.12 RECORD KEPT BY PEACE OFFICERS; REPORTS.

Every peace officer shall keep or cause to be kept a permanent written record, in such form as the superintendent may prescribe, of all felonies reported to or discovered by the officer within the officer's jurisdiction and of all warrants of arrest for felonies and search warrants issued to the officer in relation to the commission of felonies, and shall make or cause to be made to the sheriff of the county and the bureau, reports of all such crimes, upon such forms as the superintendent may prescribe, including a statement of the facts and a description of the offender, so far as known, the offender's method of operation, the action taken by the officer, and such other information as the superintendent may require.

#### 3.2 GOALS AND OBJECTIVES

The primary goal of the UCR program in Minnesota is to provide statistical information on the volume and effect of crime. The major objectives of Minnesota's UCR Program include:

- 1. Statistics on crime in Minnesota to be used by the Governor, Legislature, and other concerned individuals.
- 2. Statistics on crime for administrative and operational use by law enforcement administrators.
- 3. Statistics on specific criminal offenses to be used in the FBI's national crime reports.
- 4. Statistics involving the age, sex and race of offenders and bias crime factors to determine the proper focus for crime prevention and enforcement.
- 5. Statistics on crime for researchers to assist in the understanding of the causes of crime within a biological, sociological and/or psychological framework.
- 6. Statistics on crime to measure the workload and effectiveness of the current state criminal justice system.
- 7. Statistics on crime for personnel employed by the criminal justice system to help assist in improving the efficiency and performance of criminal justice agencies.

#### 3.3 REPORTING PROCEDURES

Through Minnesota's crime reporting statutes, participating Minnesota law enforcement agencies are required to submit information as determined by the Department of Public Safety. The required information is tallied from each agency's internal record of complaints, investigations, miscellaneous reports and arrests. To help achieve a uniformity of reporting throughout the state, a copy of the Summary Reporting System User Manual is made available to each agency. Department of Public Safety personnel review the submissions and contact the submitting agency if inconsistent reporting or errors are noted.

The Department of Public Safety, with input from the FBI, established its specific program to measure criminal activity for state and federal purposes. The result is a tabulation of the number and type of offenses committed, cases cleared or solved, and persons arrested. One violation is all that is required to trigger reporting requirements, but a criminal act may involve several crimes, several persons, and several victims. When a criminal act involves more than one offense, only the most serious offense is counted, with some exceptions.

One part of criminal data collection involves juvenile offenses (committed by an individual under age 18). Many times juvenile offenses are handled informally within agencies and therefore go unreported. In cases where an offense involves both adults and juveniles, and subsequent arrests are made of both, the crime reporting program will indicate this offense to be cleared by the arrest of the adult. Juvenile arrests are used for clearance purposes in those instances where only juveniles are involved.

"Clearance by arrest" indicates that at least one person was arrested, cited, or appeared in court based on a summons. This does not preclude the fact that others may also have been involved in the offense.

Clearance Rate is calculated by counting the clearances reported for the year divided by the offenses reported for the year. Clearances that an agency reports in the calendar year may pertain to offenses that occurred in previous years. Therefore an agency could have more clearances than offenses for the year.

Clearing an offense by the arrest of a person(s) is but one means of indicating such activity. Another involves "exceptional clearances." An exceptional clearance exists when some element beyond law enforcement action prevents formal charges against the offender. Such a situation might arise if:

- 1. The offender commits suicide.
- 2. A double murder occurs (two persons kill each other).
- 3. The offender dies after making a confession (dying declaration).
- 4. The offender is killed by a law enforcement officer.
- 5. The offender confesses to committing the crime while already in custody for another crime or serving a sentence.
- 6. The offender is prosecuted in another city for a different crime by federal, state, or local authorities, or for the same offense, and the other jurisdiction refuses to release the offender.
- 7. Another jurisdiction refuses to extradite the offender.
- 8. The victim of a crime refuses to cooperate in the prosecution.
- 9. The offender is a juvenile who is handled by a verbal or written notice to the parents in instances involving minor offenses.

The count of offenses is the complaints received by law enforcement agencies from victims, witnesses, or other sources, or discovered by agencies. Complaints determined by subsequent investigation to be unfounded are eliminated from the count. The resulting number of actual offenses for each crime offense category is reported whether anyone is arrested, stolen property is recovered, local prosecutorial policy, or any other consideration. Reported offenses are recorded by the agency that has jurisdiction where the offenses occur. Law enforcement agencies also submit additional offense information that is included in this report.

Crime data and information submitted by law enforcement agencies is collected in the Minnesota Crime Reporting System. Once received, it is processed and published for use in state and national reports as well as by the participating agencies.

"Crime rate" is a term used in evaluating criminal statistics. It is the number of crimes reported by law enforcement per 100,000 in population.

#### 3.4 CRIME FACTORS

The current method of crime reporting presents several limitations to the accuracy of this report. Law enforcement agencies can only report what is known to them. In many instances crime victims do not inform the law enforcement agency about the crime. The public tends to not report minor crimes or crimes that leave the victim concerned about public embarrassment or personal safety.

Another element of concern is that not all law enforcement agencies report crime information. When agencies neglect to report crime information it reduces the accuracy of the larger crime picture. In addition, while many agencies have transitioned to the National Incident-Based Reporting System, or NIBRS, others continue to report information using the Summary Reporting approach, which only captures the most serious offense when an incident includes multiple offenses. All Minnesota agencies will move to NIBRS reporting by the 2021 reporting period.

"Selective reporting" can also affect the accuracy of this report. Selective reporting reflects only the crimes which an agency considers important or necessary to be reported through the system. This results in a misleading account of the crime picture within a jurisdiction and across the state.

The FBI has also identified conditions beyond the control of law enforcement also affect the measurement and analysis of crime.

- Population density and degree of urbanization.
- Variations in composition of the population, particularly youth concentration.

- Stability of the population with respect to residents; mobility, commuting patterns, and transient factors.
- Economic conditions, including median income, poverty level, and job availability.
- Modes of transportation and highway systems.
- Cultural factors and educational, recreational, and religious characteristics.
- Family conditions with respect to divorce and family cohesiveness.
- Climate.
- Effective strength of law enforcement agencies.
- Administrative and investigative emphases on law enforcement.
- Policies of other components of the criminal justice system (i.e., prosecutorial, judicial, correctional, and probational).
- Citizens' attitudes toward crime.
- Crime reporting practices of the citizenry.

Information provided in the *Minnesota Uniform Crime Report 2019* is as accurate as currently available in the state. Crime and arrest statistics should be interpreted with caution when comparing different law enforcement jurisdictions. Reported crimes relate to events, while arrests relate to persons. For any one criminal act there may be multiple crimes, multiple offenders, and multiple victims.

#### 3.5 A DESCRIPTION OF UNIFORM CRIME REPORTING OFFENSES AND THEIR CLASSIFICATION

The Department of Public Safety Bureau of Criminal Apprehension uses reporting techniques recommended by the FBI to record data submitted by Minnesota law enforcement agencies. The submitted data contains information regarding Part I Offenses.

Part I Offenses are ten serious crimes that occur on a regular basis and are likely to be reported to law enforcement.

Part I Offenses are generally referred to as the "Crime Index" measurement. Part II Offenses represent "less serious" crime classifications. Part I and Part II crimes are defined by the FBI Uniform Crime Reporting Program.

Part I Offenses include murder, rape, aggravated assault, robbery, burglary, larceny, motor vehicle theft, arson, human trafficking – commercial sex acts, and human trafficking – involuntary servitude. These crimes were chosen by the FBI because of their uniformity of definition, total volumes, and likelihood of being reported. Murder, rape, aggravated assault, human trafficking, and robbery are also known as "violent crimes." Burglary, larceny, motor vehicle theft and arson are considered "property crimes." A law enforcement agency becomes aware of these crimes in several ways: reports of its own officers, citizen complaints, notification from a prosecuting attorney or information supplied by court officials.

#### 3.6 PART I OFFENSE DEFINITIONS (Serious Crime)

#### 3.6.1 Criminal Homicide

The killing of another person.

- a) Murder and Nonnegligent Manslaughter The willful (nonnegligent) killing of one human being by another. As a general rule, any death caused by injuries received in a fight, argument, quarrel, assault, or commission of a crime is classified as Murder and Nonnegligent Manslaughter.
- b) Manslaughter The killing of another person through gross negligence. As a general rule, any death caused by the gross negligence of another is classified as Criminal Homicide Manslaughter by Negligence.

The 'Unborn' age category is considered a homicide by the state of Minnesota, but not by the FBI. Minnesota began collecting this category in 2011.

#### 3.6.2 Rape

- a) Penetration, no matter how slight, of the vagina or anus with any body part or object, or oral penetration by a sex organ of another person, without the consent of the victim.
- b) Assault to Rape-Attempts All assaults and attempts to rape. Does not include Statutory Rape.

#### 3.6.3 Robbery

The taking or attempting to take anything of value from the care, custody, or control of a person or persons by force or threat of force or violence and/or by putting the victim in fear.

- a) Armed Robbery-Any Weapon When any object is so employed as to constitute force or the threat of force, it will be considered a weapon. This would include firearms, knives, clubs, brass knuckles, blackjacks, broken bottles, acid, explosives, etc. Cases involving possible pretended weapons or cases involving weapons not seen by the victim but which the robber claims to have with him should be counted in this category.
- b) Strong Arm-No Weapon This includes muggings and similar offenses where no weapon is used but strong-arm tactics are employed to deprive the victim of his property. This definition is limited to hands, arms, fists, feet, etc. This includes all attempts.

#### 3.6.4 Aggravated Assault

An unlawful attack by one person upon another for the purpose of inflicting severe or aggravated bodily injury. This type of assault usually is accompanied by the use of a weapon or by means likely to produce death or great bodily harm.

- a) Gun Includes all assaults or attempted assaults involving the use of any type of firearm. This includes revolvers, automatic pistols, shotguns, zip guns, pellet guns, etc.
- b) Knife or Cutting Instrument Includes all assaults or attempted assaults involving the use of cutting or stabbing objects such as knives or razors, hatchets, axes, cleavers, scissors, glass, broken bottles, daggers, ice picks, etc.
- c) Other Dangerous Weapons Includes all assaults or attempted assaults when an object other than a gun, knife or cutting instrument is used. This includes clubs, bricks, jack handles, bottles, explosives, acid, lye, poisons, scalding water, and cases of attempted drowning and burning, etc.
- d) Hands, Fists, Feet, etc. Aggravated Includes all assaults with hands, fists, feet, etc., which could result in an aggravated assault conviction. In order for the crime to be classified as aggravated, the victim must suffer great bodily harm.

#### 3.6.5 Burglary - Breaking and Entering

Includes any unlawful entry or attempted forcible entry of any structure to commit a felony or larceny. A burglary is any unlawful entry or attempted forcible entry of any dwelling, attached structure, public building, shop, factory, storehouse, apartment, house, trailer, warehouse, mill, farm, ship, railroad car, etc. This does not include breaking and entering of motor vehicles. These are scored in the larceny category.

- a) Forcible Entry Includes all offenses where force of any kind is used to unlawfully enter a locked structure such as any of those listed above with intent to steal or commit a felony. This includes entry by use of a master key or other device that leaves no mark to open a lock.
- b) Unlawful Entry-No Force The entry of a structure is achieved by use of an unlocked door or window. The element of trespass to the structure is essential in this category, which includes thefts from open garages, open warehouses, open or unlocked dwellings, and open or unlocked common basement areas in apartment houses where entry is achieved by other than the tenant who has lawful access.
- c) Attempted Forcible Entry This category includes those situations where a forcible entry is attempted but not achieved.

#### 3.6.6 Larceny - Theft (does not include Motor Vehicle Theft)

The unlawful taking, carrying, leading, or riding away of property from the possession or constructive possession of another. Larceny and theft are synonymous in the UCR Program. This involves all thefts resulting from pocket picking, purse snatching, shoplifting, larceny from auto, larceny of auto parts and accessories, bicycle theft, larceny from buildings, and larceny from any coin operated machines. Any theft that is not a robbery or any theft that does not result from a breaking and entering shall be scored here. Excludes embezzlements, unlawful conversions, larceny by bailee, frauds or bad checks. When the true or known value of stolen property is not available, estimates based on accepted police methods of property evaluation are used.

#### 3.6.7 Motor Vehicle Theft

Motor Vehicle Theft includes the theft or attempted theft of a motor vehicle, which the UCR Program defines as a self-propelled vehicle that runs on land surface and not on rails, such as, sport utility vehicles, automobiles, trucks, buses, motorcycles, motor scooters, all-terrain vehicles, and snowmobiles. This category does not include farm equipment, bulldozers, airplanes, construction equipment, or water craft (motorboats, sailboats, houseboats, or jet skis). Excludes incidents in which the alleged offender had lawful access to the vehicle as in a family situation, or the unauthorized use by others having lawful access to the vehicle such as chauffeur, employee, etc.

#### 3.6.8 Arson

Any willful or malicious burning or attempt to burn, with or without intent to defraud, a dwelling, public building, motor vehicle or aircraft, personal property of another, etc. A death resulting from arson will be classified as murder and personal injuries resulting would be classified as assaults.

#### 3.6.9 Human Trafficking - Commercial Sex Acts

Includes all offenses where a person was induced by fraud, or coerced to participate in commercial sex acts, or in which the person induced to perform such act(s) has not attained 18 years of age.

#### 3.6.10 Human Trafficking - Involuntary Servitude

Included in this category are offenses where a person(s) is obtained through recruitment, harboring, transportation, or provision and subjected by force, fraud, or coercion into involuntary servitude, peonage, debt bondage, or slavery (not to include commercial sex acts).

#### 3.7 PART II OFFENSE DEFINITIONS (Less Serious Crime)

#### 3.7.1 Other Assaults

This classification consists of all assaults and attempted assaults which are simple or minor in nature.

#### 3.7.2 Forgery and Counterfeiting

The altering, copying, or imitating of something, without authority or right, with the intent to deceive or defraud by passing the copy or thing altered or imitated as that which is original or genuine. Also includes the selling, buying, or possession of an altered, copied, or imitated thing with the intent to deceive or defraud.

#### 3.7.3 Fraud

The intentional perversion of the truth for the purpose of inducing another person or other entity in reliance upon it to part with something of value or to surrender a legal right. Fraudulent conversion and obtaining of money or property by false pretenses.

#### 3.7.4 Embezzlement

The misappropriation or misapplication of money or property entrusted to one's care, custody, or control.

#### 3.7.5 Stolen Property - Buying, Receiving, Possessing

Includes all offenses of buying, receiving, possessing, or concealing stolen property as well as all attempts to commit any of these offenses.

#### 3.7.6 Vandalism - Destruction of Property

Includes all willful or malicious destruction, injury, disfigurement or defacement of any public or private property, real or personal, without the consent of the owner or person having custody or control by cutting, tearing, breaking, marking, painting, drawing, covering with filth or any other such means as may be specified by law.

#### 3.7.7 Weapons

The violation of laws or ordinances prohibiting the manufacture, sale, purchase, transportation, possession, concealment, or use of firearms, cutting instruments, explosives, incendiary devices, or other deadly weapons.

#### 3.7.8 Prostitution and Commercialized Vice

The unlawful promotion of or participation in sexual activities in exchange for anything of value. To solicit customers or transport persons for prostitution purposes, to own, manage, or operate a dwelling or other establishment for the purpose of providing a place where prostitution is performed, or to otherwise assist or promote prostitution.

#### 3.7.9 Sex Offenses

Includes all sex offenses other than forcible rape, prostitution, and commercialized vice. This encompasses offenses against chastity, common decency, and morals.

#### 3.7.10 Drug Abuse Violation

The violation of laws prohibiting the production, distribution, and/or use of certain controlled substances. The unlawful cultivation, manufacture, distribution, sale, purchase, use, possession, transportation, or importation of any controlled drug or narcotic substance. Arrests for violations of state and local laws, specifically those relating to the unlawful possession, sale, use, growing, manufacturing, and making of narcotic drugs.

#### 3.7.11 Gambling

Includes all charges relating to promoting, permitting, or engaging in illegal gambling.

#### 3.7.12 Offenses Against Family and Children

Unlawful <u>nonviolent</u> acts by a family member (or legal guardian) that threaten the physical, mental, or economic well-being or morals of another family member and that are not classifiable as other offenses, such as Assault or Sex Offenses. Includes all charges of non-support, neglect, or abuse of family and children by such acts as desertion, abandonment, or non-support, neglect or abuse of a child, or nonpayment of alimony.

#### 3.7.13 Driving Under the Influence

Driving or operating a motor vehicle or common carrier while mentally or physically impaired as the result of consuming an alcoholic beverage or using a drug or narcotic.

#### 3.7.14 Liquor Laws

With the exception of drunkenness and driving under the influence, all state or local liquor law violations are placed in this class. Excludes federal violations, includes manufacturing, selling, transporting and furnishing as in maintaining unlawful drinking places. Bootlegging, operating a still, furnishing liquor to a minor and using a vehicle for illegal transportation of liquor are included.

#### 3.7.15 Disorderly Conduct - Disturbing the Peace

Any behavior that tends to disturb the public peace or decorum, scandalize the community, or shock the public sense of morality. This classification includes:

- Unlawful assembly
- Disturbing the peace
- Disturbing meetings
- Disorderly conduct in state institutions, at court, at fairs, on trains or public conveyances, etc.
- Blasphemy, profanity, and obscene language
- Refusing to assist an officer
- Attempts to commit any of the above

#### 3.7.16 Vagrancy

The violation of a court order, regulation, ordinance, or law requiring the withdrawal of persons from the streets or other specified areas, prohibiting persons from remaining in an area or place in an idle or aimless manner, or prohibiting persons from going from place to place without visible means of support.

#### 3.7.17 All Other Offenses

All violations of state or local laws not specifically identified as Part I or Part II offenses, except traffic violations. This classification includes:

- Admitting minors to improper places
- Bigamy and polygamy
- Blackmail and extortion
- Contempt of court
- Kidnapping
- Possession of drug paraphernalia
- Riot and rout, etc.
- Attempts to commit any of the above

#### 3.7.18 Curfew and Loitering Law Violation (Juvenile)

Offenses relating to local curfew or loitering ordinances, where such laws exist.

#### 3.7.19 Runaways (Juvenile)

This classification is limited to juveniles taken into protective custody under provisions of state statutes.

# MINNESOTA OFFENSE INFORMATION

#### 4.1 CRIME INDEX - SERIOUS (OR PART I) CRIMES

In previous years ten major criminal offenses were referred to as the *crime index* and they were used to evaluate the changes and trends in amounts of crime over designated periods of time. Following is a summary of the crime index for 2019 utilizing the same ten major criminal offenses in order to present a historical comparison from past years.

The **crime index** in Minnesota totaled:

- 130,373 offenses during 2019, which was an increase of 4.7 percent from the 124,528 offenses occurring in 2018.
- The crime rate<sup>1</sup> represented 2,311.7 per 100,000 in population for 2019, while in 2018 the crime rate was registered at 2,216.3 per 100,000 population, an increase of 4.3 percent.
- Of the total crime index offenses reported in 2019, 27 percent were cleared by arrest or exceptionally cleared. In 2018, 28 percent of the total offenses were cleared by arrest or exceptionally cleared.
- Larceny was the largest category of serious crime reported for Minnesota in 2019 with a total of 90,257 offenses reported. Larceny was the largest category of serious crime reported for the state in 2018 with 85,394 total offenses reported.

Human Trafficking – Commercial Sex Acts and Human Trafficking – Involuntary Servitude were added to UCR crime reporting as Part I violent crimes by the FBI in 2008. Minnesota began collecting and reporting the two additional Part I offenses in 2014.

#### 4.1.1 Violent Crimes

Violent crime in Minnesota accounted for 9.6 percent of all offenses reported in 2019. There were 12,509 total violent crimes (murders, rapes, robberies, aggravated assaults and human trafficking offenses) for the year. Compared with the 12,589 total violent crimes reported for 2018, the 2019 figure represents an increase of 0.006 percent in violent crime for the state. The number of violent crimes for the state per 100,000 population for 2019 was 221.8, while in 2018 there were 224 per 100,000 population.

- Murder Offenses involving murder totaled 117 in 2019 in Minnesota compared to 104 in 2018, an increase of 12.5 percent.
- Rape There were 2,431 rapes reported in 2019 and 2,666 in 2018, a decrease of 8.8 percent.
- Robbery There were 3,081 robberies reported in 2019 and 2,943 in 2018, an increase of 4.7 percent.

 $<sup>^{1}</sup>$ Minnesota crime rates per 100,000 are based on the 5639632 state population estimate from the FBI for 2019.

- Aggravated Assault Offenses involving aggravated assault totaled 6,742 in 2019 in Minnesota compared to 6,693 in 2018, an increase of 0.7 percent.
- Human Trafficking Commercial Sex Acts There were 128 commercial sex acts reported in 2019 and 183 in 2018, an decrease of 24.5 percent.<sup>2</sup>
- Human Trafficking Involuntary Servitude There were 10 involuntary servitude incidents reported in 2019 and 0 in 2018.

#### 4.1.2 Property Crimes

Property crime in Minnesota in 2019 amounted to 90.4 percent of the crime index offenses for that year. There were a total of 117,864 property crimes (burglaries, larcenies, motor vehicle thefts, and arsons) reported in 2019. Compared with the 111,999 offenses reported in 2018, the 2019 figure represents an increase of 5.2 percent in property crime for the state. The number of property crimes for the state per 100,000 population for 2019 was 2089.9 and in 2018 it was 1992.5.

- Burglary There were 15,735 burglaries reported in 2019 and 16,097 in 2018, a decrease of 2.2 percent.
- Theft Larceny There were 90,257 larcenies reported in 2019 and 85,394 in 2018, an increase of 5.7 percent.
- Motor Vehicle Theft There were 11,410 motor vehicle thefts reported in 2019 and 10,082 in 2018, an increase of 13.2 percent.
- Arson There were 462 arsons reported in 2019 and 426 in 2018, an increase of 8.5 percent.

#### 4.1.3 Total Arrests<sup>3</sup>

Law enforcement agencies within Minnesota's 5,639,632 reporting population area reported 150,034 total arrests for UCR reported crime in 2019.

- Adult Arrests There were 130,452 arrests of adults in 2019 and 128,606 in 2018.
- Juvenile Arrests There were 19,582 arrests of juveniles in 2019 and 20,099 in 2018.

 $<sup>^{2}</sup>$ Some cases classified as Human Trafficking–Commercial Sex Acts involve a law enforcement officer posing online as a prostitute under age 18.An offender agrees to a commercial sex act with a person they believe is underage and a meeting is set up. The offender arrives at the meeting place and is arrested. In this type of case, when there isn't a real victim, the FBI has determined that law enforcement must enter **Unknown** for the victim information.

 $<sup>^{3}</sup>$ Total arrests represent all arrests for adults and juveniles in either a Part I (serious) or Part II (less serious) criminal offense.

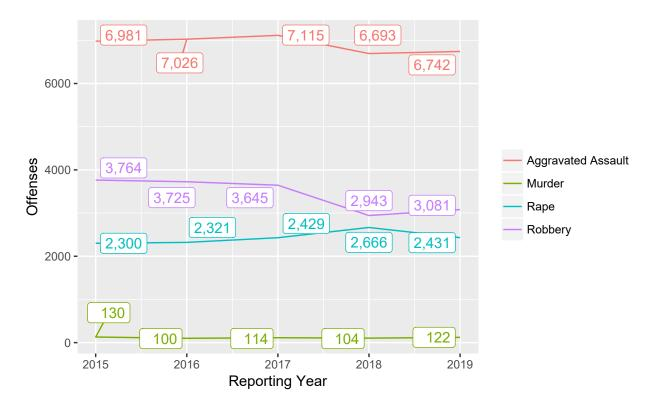


Figure 4.1: Violent Crimes Reported

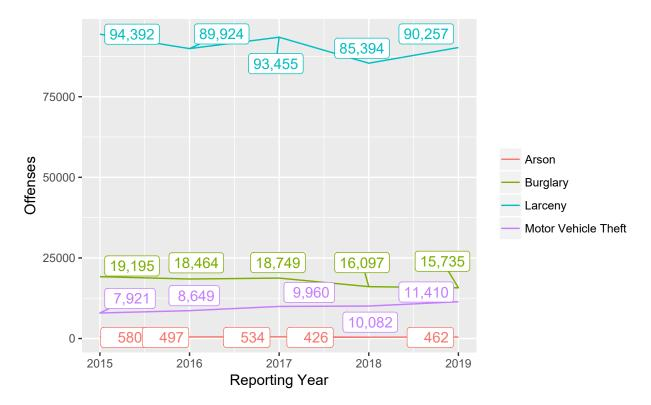


Figure 4.2: Property Crimes Reported

#### 4.2 CRIMES OF VIOLENCE

#### 4.2.1 Criminal Homicide - Murder

Criminal homicide involves those offenses of murder and non-negligent homicide that are classified as willful felonious deaths as distinguished from deaths caused by negligence. "Attempts to kill" are reported as aggravated assaults and not as murder. Justifiable or excusable homicides, suicides, accidental deaths, and deaths due to negligence are not tabulated in the state criminal homicide total.

#### 4.2.1.1 Summary Homicide Information

- In 2019 there were 153 homicides reported for the state. Of that number, 31 offenses were ruled negligent and 5 were ruled unfounded or justifiable, yielding a total of 117 criminal homicide victims.
- 78 criminal homicides were cleared in 2019.
- The crime rate for criminal homicide in 2019 was 2 per 100,000 population, in 2018 it was 1.9.

Data on Homicide of an Unborn victim is collected to meet Minnesota reporting requirements. It does not meet the FBI's Uniform Crime Reporting definition of Homicide. As a result, Homicide of an Unborn appears as a separate category in Minnesota Crime Book. There was 1 Homicide of an Unborn in 2019.

#### 4.2.1.2 Supplementary Homicide Information

Supplementary Homicide Reports are submitted to the Bureau of Criminal Apprehension by law enforcement agencies reporting homicides during the year. These reports provided additional information about the homicide offenses. The following information was compiled from reports on 110 criminal homicide incidents with 117 victims during 2019.

- 120 of the weapons used in criminal homicides were some type of firearm (69 percent).
- Of the victims killed in criminal homicides involving firearms:
  - 11 were killed by a family member
  - 19 were killed by a friend or acquaintance
  - 5 were killed by a stranger
  - 43 were killed by an offender with an unknown relationship to the victim.




Figure 4.3: Criminal Homicides by Relationship to Offender

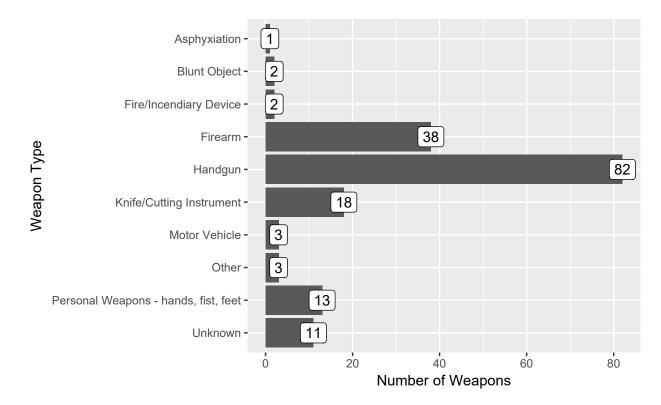


Figure 4.4: Weapons Used in Commiting Criminal Homicides

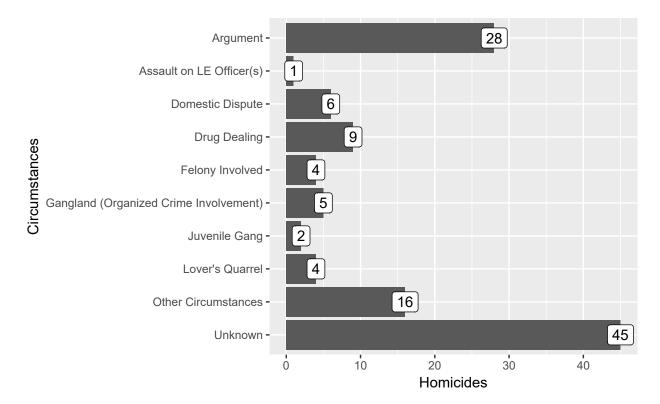


Figure 4.5: Circumstances Indicated for Criminal Homicide Incidents

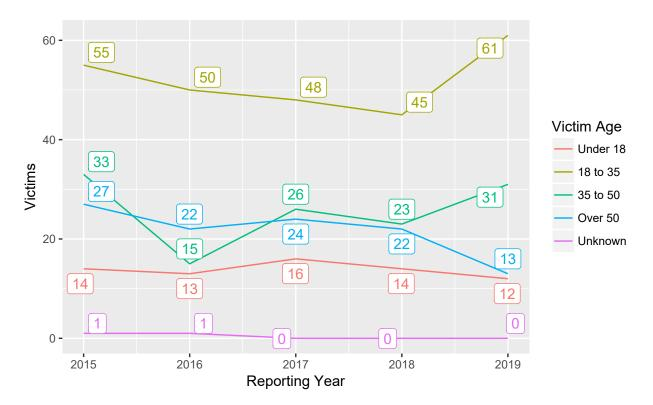


Figure 4.6: Homicide Victims by Age

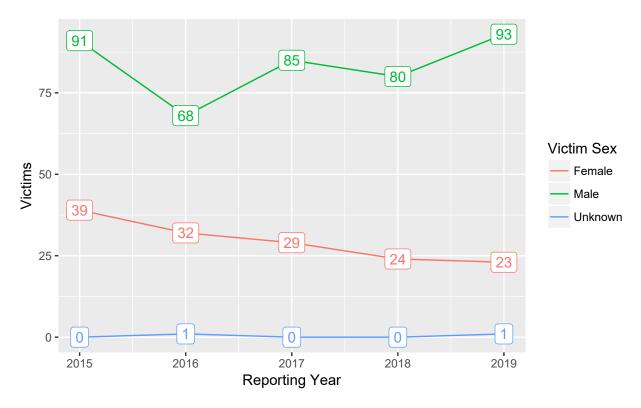
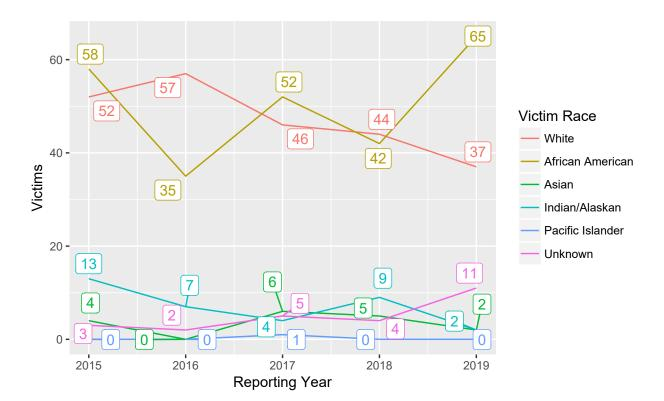
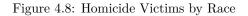
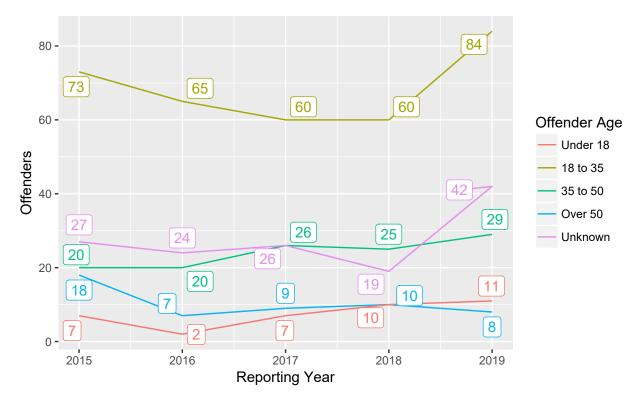
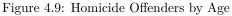


Figure 4.7: Homicide Victims by Sex









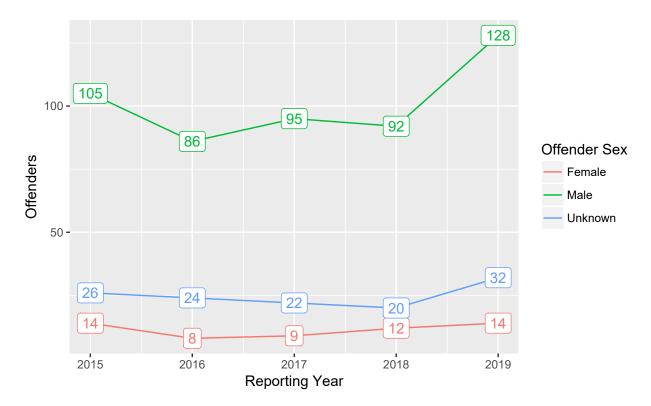
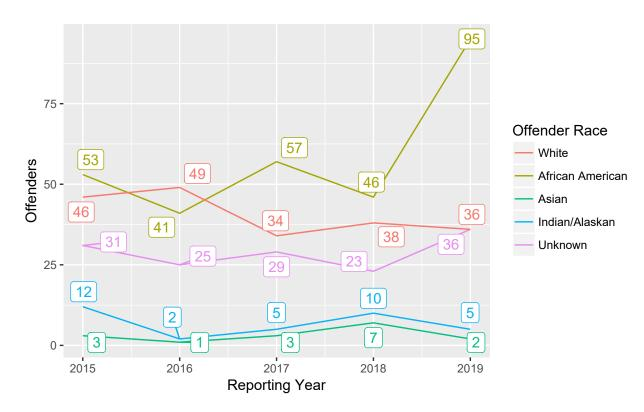
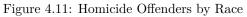


Figure 4.10: Homicide Offenders by Sex





Victim Age Group	White	African American	Asian	Indian/Alaskan	Unknown	Total
Under 10	4	2	0	0	1	7
10 to 15	1	0	0	0	0	1
15 to 18	0	4	0	0	0	4
18 to 20	1	1	0	0	1	3
20 to 25	1	16	0	0	2	19
25 to 30	2	18	0	0	2	22
30 to 35	5	10	1	1	0	17
35 to 40	5	4	1	0	2	12
40 to 45	4	4	0	0	2	10
45 to 50	5	4	0	0	0	9
60 to 65	4	0	0	0	1	5
Over 65	5	2	0	1	0	8
Total	37	65	2	2	11	117

Table 4.1: Criminal Homicide Victims by Age and Race

Table 4.2: Criminal Homicide Victims by Age and Sex

Victim Age Group	Female	Male	Unknown	Total
Under 10	1	6	0	7
10 to 15	0	1	0	1
15 to 18	0	4	0	4
18 to 20	0	3	0	3
20 to 25	1	18	0	19
25 to 30	3	19	0	22
30 to 35	3	14	0	17
35  to  40	3	9	0	12
40 to 45	4	5	1	10
45 to 50	3	6	0	9
60 to 65	2	3	0	5
Over 65	3	5	0	8
Total	23	93	1	117

Table 4.3: Criminal Homicide Offenders by Age and Race

Offender Age Group	White	African American	Asian	Indian/Alaskan	Unknown	Total
15 to 18	2	6	0	2	1	11
18 to 20	2	14	0	0	0	16
20 to 25	5	18	0	0	1	24
25 to 30	2	23	1	2	1	29
30 to 35	5	9	0	1	0	15
35 to 40	3	11	0	0	0	14
40 to 45	5	3	0	0	0	8
45 to 50	5	2	0	0	0	7
50 to 55	2	0	1	0	0	3
55 to 60	1	0	0	0	0	1
60 to 65	1	0	0	0	0	1
Over 65	2	1	0	0	0	3
Unknown	1	8	0	0	33	42
Total	36	95	2	5	33	174

Offender Age Group	Female	Male	Unknown	Total
15 to 18	1	10	0	11
18 to 20	0	16	0	16
20 to 25	2	22	0	24
25 to 30	6	23	0	29
30 to 35	2	13	0	15
35 to 40	1	13	0	14
40 to 45	0	8	0	8
45 to 50	1	6	0	7
50 to 55	0	3	0	3
55 to 60	0	1	0	1
60 to 65	0	1	0	1
Over 65	0	3	0	3
Unknown	1	9	32	42
Total	14	128	32	174

Table 4.4: Criminal Homicide Offenders by Age and Sex

Agency	AgencyORI	Criminal Homicide Victims	Criminal Homicide Incidents
Aitkin County Sheriff	MN0010000	1	1
Beltrami County Sheriff	MN0040000	2	1
Blaine Police Dept	MN0020200	1	1
Bloomington Police Dept	MN0270100	3	3
Brooklyn Center Police Dept	MN0270200	1	1
Brooklyn Park Police Dept	MN0270300	2	2
Burnsville Police Dept	MN0190100	1	1
Cass County Sheriff	MN0110000	1	1
Crystal Police Dept	MN0270400	1	1
Duluth Police Dept	MN0690600	3	3
Fridley Police Dept	MN0020600	1	1
Hibbing Police Dept	MN0691000	1	1
Hopkins Police Dept	MN0270900	1	1
Hubbard County Sheriff	MN0290000	2	1
Itasca County Sheriff	MN0310000	1	1
Maple Grove Police Dept	MN0272700	2	2
Maplewood Police Dept	MN0620400	1	1
Minneapolis Police Dept	MN0271100	41	38
New Brighton DPS	MN0620600	1	1
North St Paul Police Dept	MN0620700	1	1
Olmsted County Sheriff	MN0550000	1	1
Orono Police Dept	MN0271500	1	1
Paynesville Police Dept	MN0730300	1	1
Polk County Sheriff	MN0600000	1	1
Ramsey County Sheriff	MN0620000	1	1
Red Wing Police Dept	MN0250300	1	1
Rochester Police Dept	MN0550100	1	1
Sauk Rapids Police Dept	MN0050200	1	1
Sherburne County Sheriff	MN0710000	2	1
Spring Lake Park Police Dept	MN0020800	1	1
St Cloud Police Dept	MN0730400	2	2
St Louis County Sheriff	MN0690000	2	2
St Paul Police Dept	MN0620900	28	28
Todd County Sheriff	MN0770000	2	1
Washington County Sheriff	MN0820000	1	1
West St Paul Police Dept	MN0190700	1	1
Woodbury Dept of Public Safety	MN0821100	2	2
Total		117	110

#### Table 4.5: Homicides by Reporting Agency

#### 4.2.2 Rape

On January 1, 2013, the FBI changed the Uniform Crime Reporting national definition of rape "the carnal knowledge of a female, forcibly and against her will" to "penetration, no matter how slight, of the vagina or anus with any body part or object, or oral penetration by a sex organ of another person, without the consent of a victim." Statutory rape and other sex offenses are excluded from this category. Minnesota has always collected information on both male and female rape victims for state reporting. All figures presented will include both male and female victims.

#### 4.2.2.1 Summary Analysis

- For the 2504 rapes reported in 2019, 73 were listed as unfounded.
- There were 2431 reported rapes that occurred in Minnesota in 2019; 2300 were reported as completed while 131 were reported as attempted rapes.
- 930 rapes were cleared by arrest in 2019, 136 of these by the arrest of a juvenile.
- The crime rate for rape in 2019 represented 43.1 per 100,000 population, in 2018 it was 47.4 per 100,000 population.

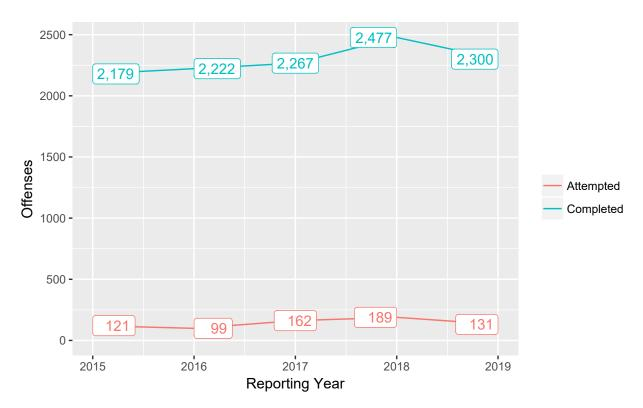


Figure 4.12: Rapes Completed and Attempted

#### 4.2.3 Robbery

Robbery involves the felonious and forcible taking of the property of another against their will, by violence or by placing the person in a state of fear. The crime of robbery necessitates that a victim be present. Robbery differs from larceny in that it is aggravated by the threat and element of force. An attempt to commit a robbery, either armed or strong-arm, is counted as if the actual offense did occur.

#### 4.2.3.1 Summary Analysis

- For the 3,097 robberies reported in 2019, 16 were listed as unfounded.
- 901 robberies were cleared by arrest in 2019, 174 of these by the arrest of a juvenile.
- The crime rate for robbery in 2019 represented 54.6 per 100,000 population, in 2018 it was 52.4 per 100,000 population.

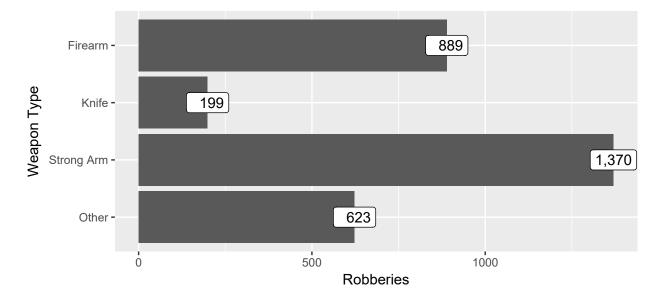


Figure 4.13: Types of Weapons Used for Robberies

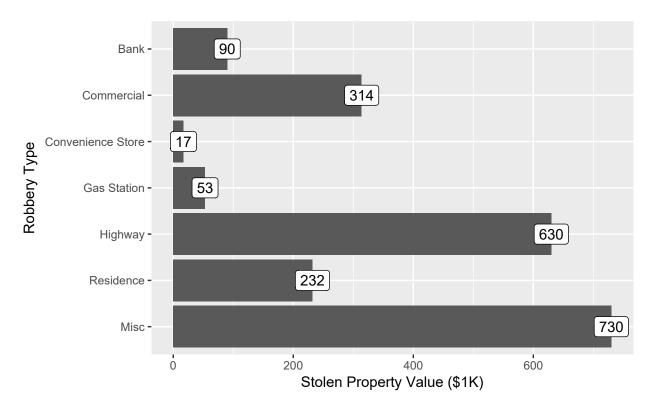


Figure 4.14: Total Stolen Property Value by Robbery Type

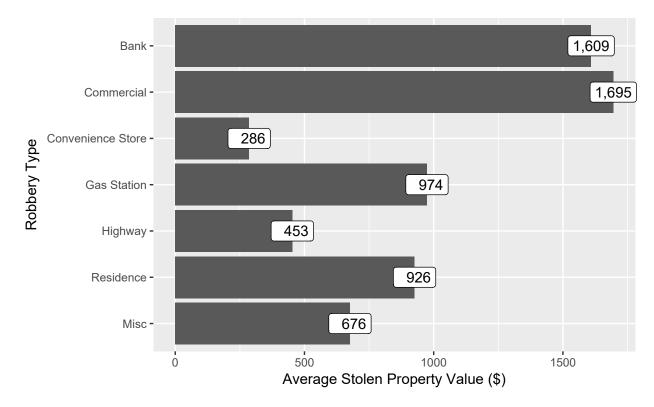


Figure 4.15: Average Stolen Property Value by Robbery Type

#### 4.2.4 Aggravated Assault

Aggravated assault is an unlawful attack by one person upon another for the purpose of inflicting severe or aggravated bodily injury. This type of assault usually is accompanied by the use of a weapon or by means likely to produce death or great bodily harm. An aggravated assault may be committed with a gun, knife or cutting instrument, other dangerous weapons such as clubs, or through the use of hands, fists or feet. Assault with intent to commit murder is also listed as aggravated assault.

All assaults where no weapon is used which result in minor injuries are classified as other assaults and are not counted in the Part I crime total.

#### 4.2.4.1 Summary Analysis

- For the 6,802 aggravated assaults reported in 2019, 60 were listed as unfounded.
- 4,085 aggravated assaults were cleared by arrest in 2019, 357 of these by the arrest of a juvenile.
- The crime rate for aggravated assault in 2019 represented 119.5 per 100,000 population, in 2018 it was 119.1 per 100,000 population

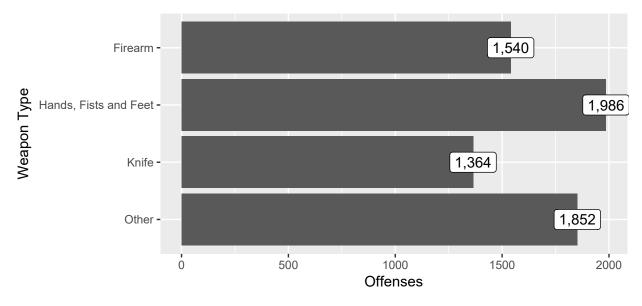


Figure 4.16: Types of Weapons Used for Aggravated Assaults

#### 4.2.5 Human Trafficking

#### 4.2.5.1 Background

The William Wilberforce Trafficking Victims Protection Reauthorization Act of 2008 requires the FBI to collect human trafficking offense data as Part I violent crimes. The act makes distinctions between assisting or promoting prostitution, purchasing prostitution, and prostitution. To comply with the Wilberforce Act, the FBI UCR Program added two Part I offenses, Human Trafficking – Commercial Sex Acts, and Human Trafficking – Involuntary Servitude. Minnesota human trafficking offense and arrest data for 2019 is included in this report.

2014 was the first full year this information was collected.

Some cases classified as Human Trafficking – Commercial Sex Acts involve a law enforcement officer posing online as a prostitute under age 18. An offender agrees to a commercial sex act with a person they believe is underage and a meeting is set up. The offender arrives at the meeting place and is arrested. In this type of case, when there isn't a real victim, the FBI has determined that law enforcement must report Unknown for the victim information.

#### 4.2.5.2 Definitions

Human Trafficking – Commercial Sex Acts – Inducing a person by force, fraud, or coercion to participate in commercial sex acts, or in which the person induced to perform such act(s) has not attained 18 years of age.

**Human Trafficking** – **Involuntary Servitude** – The obtaining of a person(s) through recruitment, harboring, transportation, or provision, and subjecting such persons by force, fraud, or coercion into involuntary servitude, peonage, debt bondage, or slavery (not to include commercial sex acts).

#### 4.2.5.3 Summary

- Agencies reported 138 incidents of Human Trafficking in 2019.
- Some agencies reported victim and offender data. Of the data reported, there were 154 Human Trafficking victims reported in 2019, of which 141 were reported under Commercial Sex Acts, and 13 were reported under involuntary servitude.
- The crime rate for human trafficking in 2019 was 2.4 per 100,000 population, for 2018 it was 3 per 100,000 population.

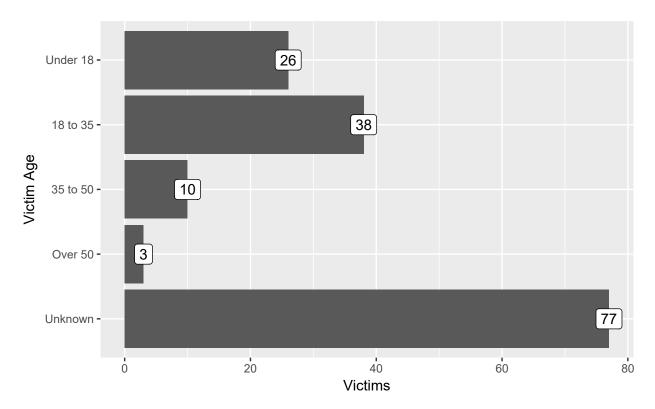
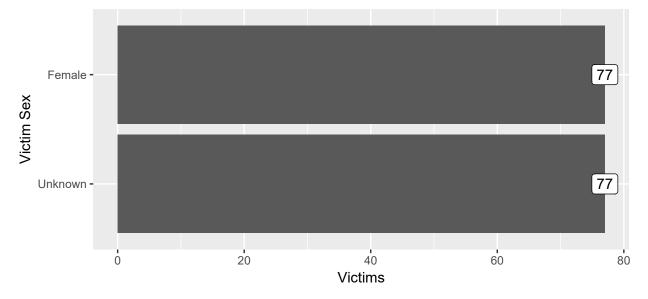
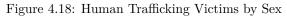
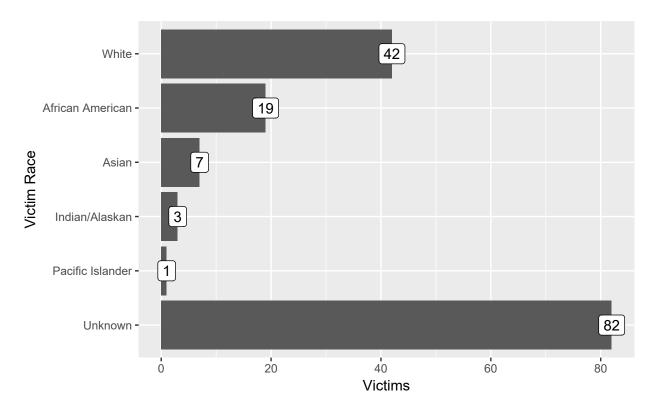
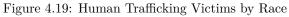


Figure 4.17: Human Trafficking Victims by Age









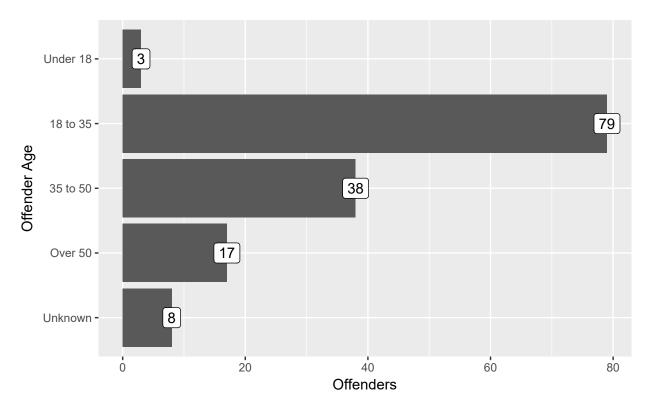


Figure 4.20: Human Trafficking Offenders by Age

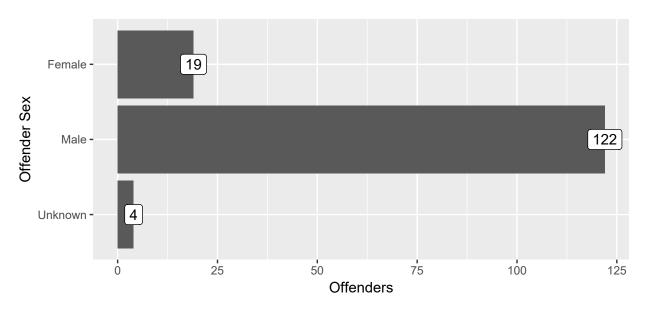


Figure 4.21: Human Trafficking Offenders by Sex

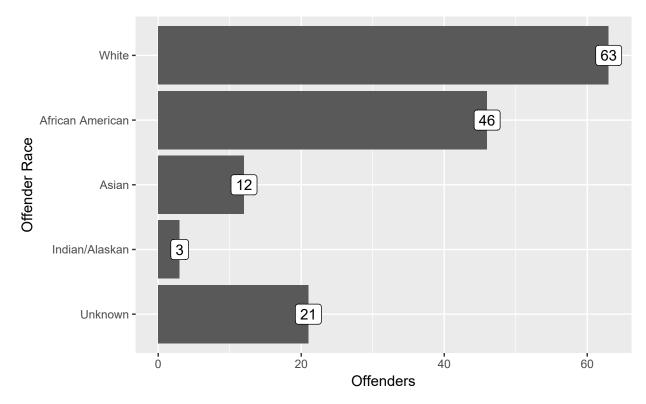


Figure 4.22: Human Trafficking Offenders by Race

#### 4.3 CRIMES AGAINST PROPERTY

#### 4.3.1 Burglary

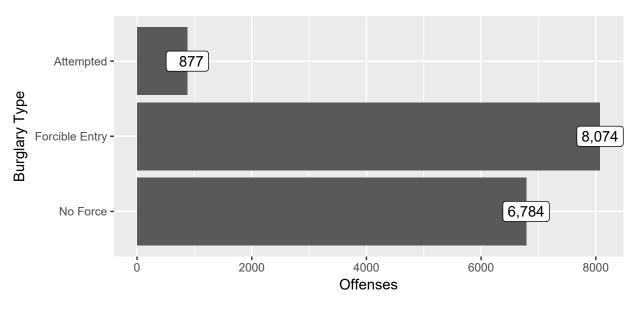
Burglary is the unlawful entry or attempted forcible entry of a structure to commit a theft or felony, even though no force may have been used to gain entry. Burglary is divided into three separate classes:

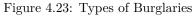
- Forcible Entry
- Unlawful Entry No Force
- Attempted Forcible Entry

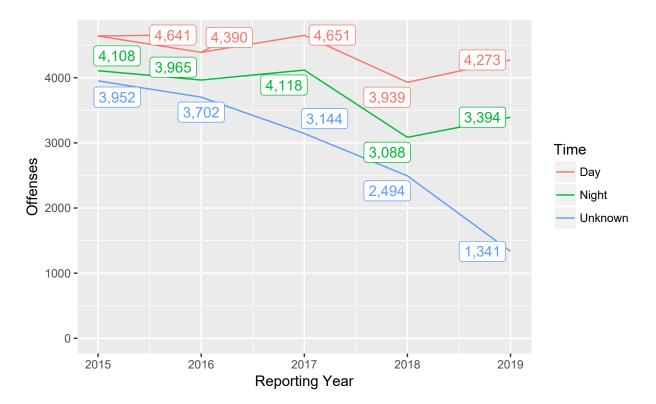
Supplementary information is collected that denotes the time and place of occurrence.

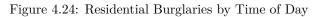
#### 4.3.1.1 Summary Analysis

- For the 15,899 burglaries reported in 2019, 164 were listed as unfounded.
- 2,308 burglaries were cleared by arrest in 2019, 181 of these by the arrest of a juvenile.
- The crime rate for burglary in 2019 represented 279 per 100,000 population, in 2018 it was 286.4 per 100,000 population.









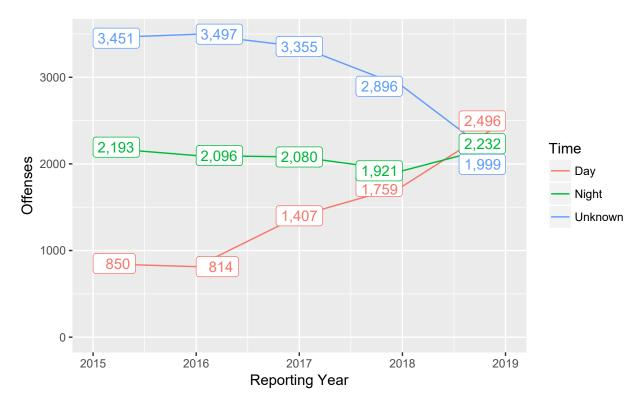
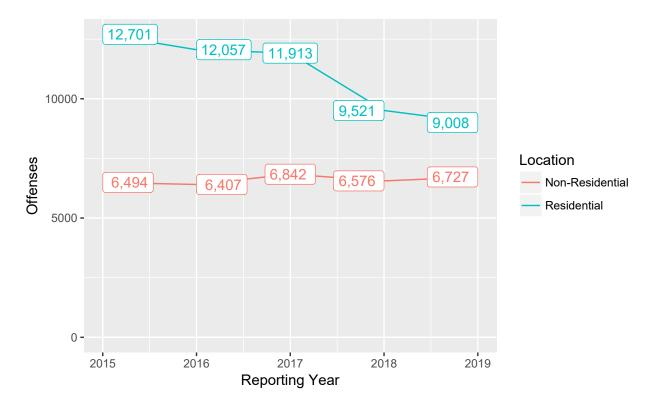
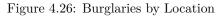


Figure 4.25: Non-Residential Burglaries by Time of Day





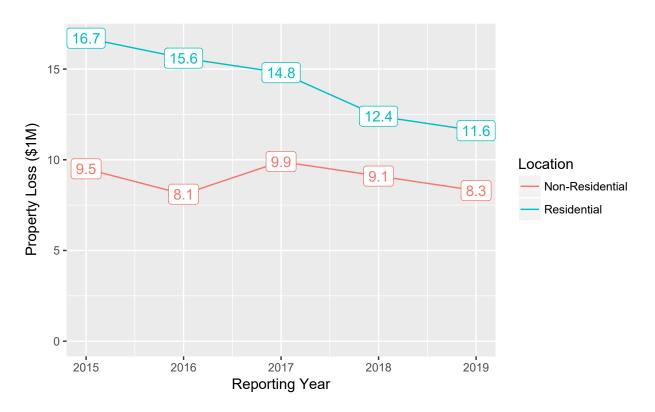


Figure 4.27: Burglary Losses by Location

#### 4.3.2 Larceny - Theft

Larceny - theft is the taking of the personal property of another with intent to permanently deprive them of ownership. Larceny data includes all offenses in which a theft or attempted theft occurred regardless of monetary loss assigned to the stolen property.

#### 4.3.2.1 Summary Analysis

- For the 91,147 larcenies reported in 2019, 890 were listed as unfounded.
- There were 90,257 actual larcenies that occurred in Minnesota in 2019.
- 24,977 larcenies were cleared by arrest in 2019, 2,288 of these by the arrest of a juvenile.
- The crime rate for larceny in 2019 represented 1,600.4 per 100,000 population, in 2018 it was 1,519.1 per 100,000 population.

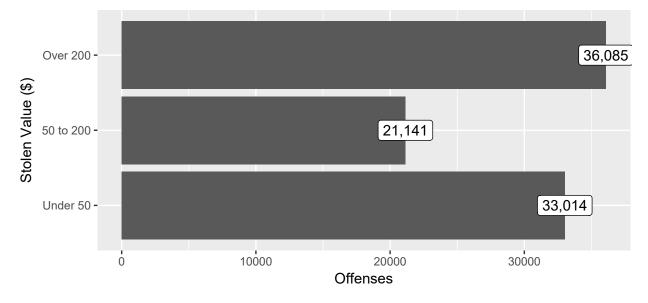
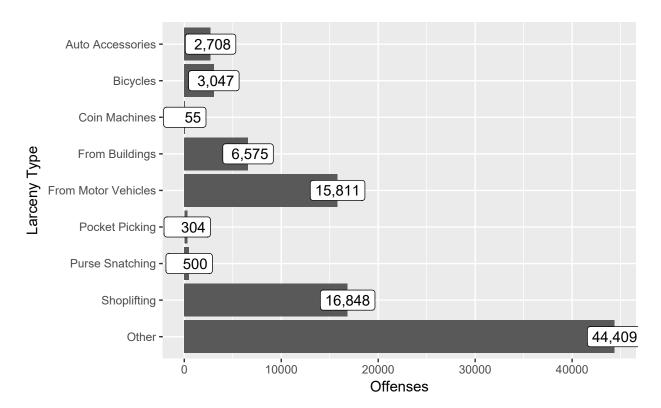
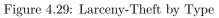


Figure 4.28: Larceny-Theft by Value





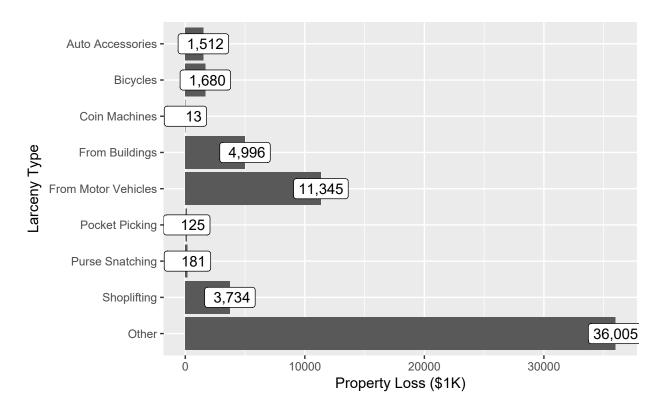


Figure 4.30: Total Larceny-Theft Property Loss by Type

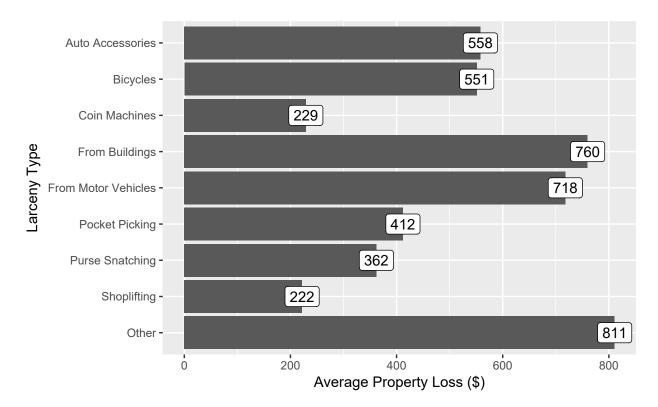


Figure 4.31: Average Larceny-Theft Property Loss by Type

#### 4.3.3 Motor Vehicle Theft

Motor Vehicle Theft is the larceny or attempted larceny of a motor vehicle, including automobiles, trucks/buses, and other vehicles such as snowmobiles, motorcycles, etc. "Joyriding" thefts are included under this category.

#### 4.3.3.1 Summary Analysis

- For the 11,796 motor vehicle thefts reported in 2019, 386 were listed as unfounded.
- There were 11,410 actual motor vehicle thefts that occurred in Minnesota in 2019.
- 1,576 motor vehicle thefts were cleared by arrest in 2019, 204 of these by the arrest of a juvenile.
- The crime rate for motor vehicle theft in 2019 represented 202.3 per 100,000 population, in 2018 it was 179.4 per 100,000 population.

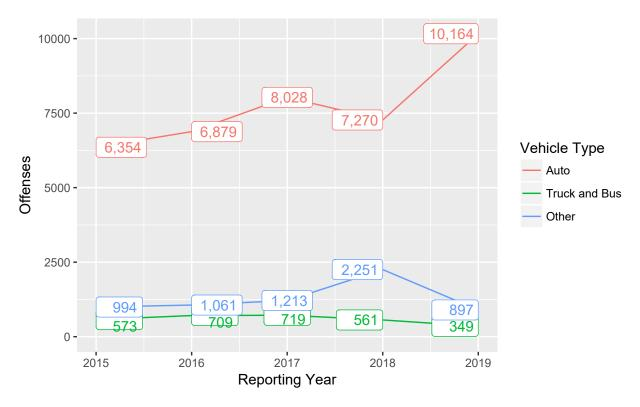


Figure 4.32: Stolen Vehicles by Type

#### 4.3.4 Arson

Arson is any willful or malicious burning or attempt to burn, with or without intent to defraud, a dwelling, public building, motor vehicle or aircraft, personal property of another, etc. Fires of suspicious or unknown origins are excluded.

This crime category is distinctive from other offenses in that all crimes of arson are to be reported, even if they occur in conjunction with another crime.

#### 4.3.4.1 Summary Analysis

- For the 464 arsons reported in 2019, 2 were listed as unfounded.
- There were 462 actual arsons that occurred in Minnesota in 2019.
- 89 arsons were cleared by arrest in 2019, 23 of these by the arrest of a juvenile.
- The crime rate for arson in 2019 represented 8.2 per 100,000 population, in 2018 it was 7.6 per 100,000 population.

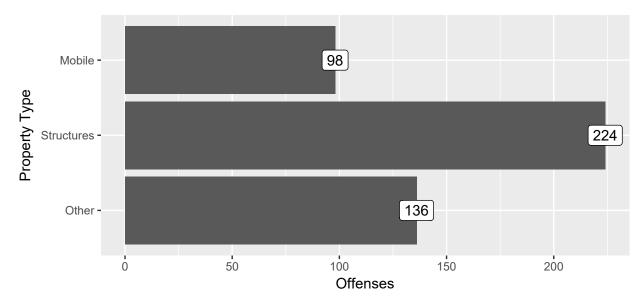


Figure 4.33: Arson by Property Type

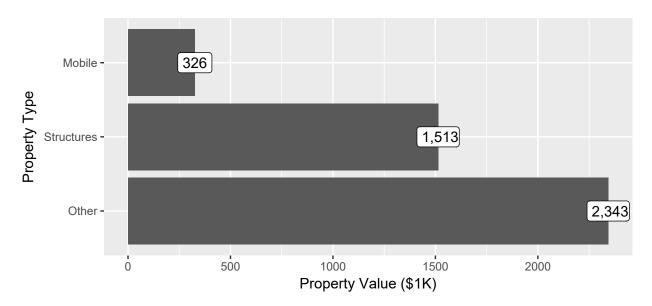


Figure 4.34: Total Estimated Property Value in Arson by Property Type

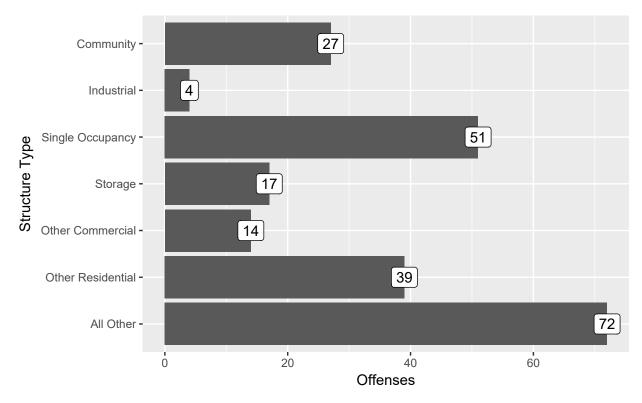


Figure 4.35: Arson by Structure Type

#### 4.3.5 Property Crime Value Information

Information on property stolen and recovered in Minnesota for the offenses of criminal homicide, rape, robbery, burglary, larceny and motor vehicle theft is reflected in the following tables and figures.

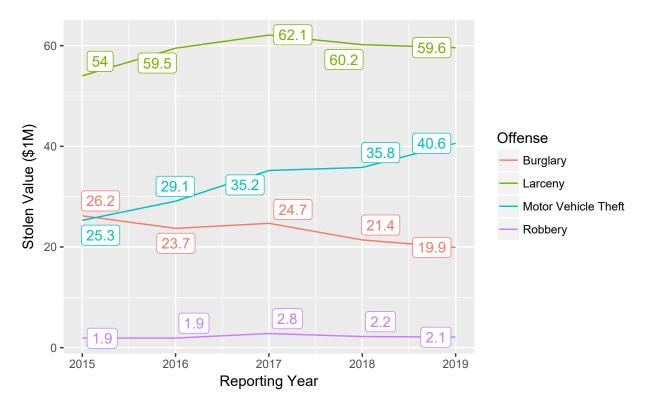


Figure 4.36: Total Estimated Stolen Value in Property Offenses

Local agencies report data on the value of items stolen during the commission of crimes. The values are reflected in the tables below.

Offense	Value
Murder	0
Rape	9
Robbery	2,066
Burglary	$19,\!944$
Larceny	$59,\!591$
Motor Vehicle Theft	$40,\!605$

Table 4.6: Value of Property	Stolen by	Offense	(\$1K)
------------------------------	-----------	---------	--------

Property Type	Stolen	Recovered
Currency	27,129	332
Jewelry	6,910	157
Clothing	$3,\!374$	586
Vehicles	$45,\!996$	22,984
Office Equipment	$5,\!157$	306
TV/Radios/Stereos	$3,\!475$	198
Firearms	803	97
Household Goods	960	48
Consumable Goods	2,328	404
Livestock	92	1
Misc	44,029	$3,\!444$
Total	$140,\!253$	$28,\!557$

Table 4.7: Total Value of Property Stolen and Recovered by Property Type (\$1K)

#### 4.4 ADDITIONAL STATEWIDE OFFENSE INFORMATION

Murder122511727864Rape2,504732,4314393038Robbery3,097163,0815590129Aggravated Assault6,802606,7421204,08561Burglary15,89916415,7352792,30815Larceny91,14789090,2571,60024,97728Motor Vehicle Theft11,79638611,4102021,57614Arson464246288919Human Trafficking1380138211072Part I131,9691,596130,3732,31235,05427Other Assaults28,74866328,08549815,72056Forgery / Counterfeiting4,868414,827861,42530Fraud23,15259422,5584005,81726Embezzlement176117533118Stolen Property2,131112,120381,76583Vandalism26,11422626,1884644,70718Weapons3,015532,962532,09071Prostitution20532,002416280Other Sex Offenses3,9751833,792671,30834Drug Abuse20,1032420,079 </th <th>Offense</th> <th>Reported</th> <th>Unfounded</th> <th>Actual Offenses</th> <th>Crime Rate</th> <th>Cleared</th> <th>Cleared (%)</th>	Offense	Reported	Unfounded	Actual Offenses	Crime Rate	Cleared	Cleared (%)
Robbery         3,097         16         3,081         55         901         29           Aggravated Assault         6,802         60         6,742         120         4,085         61           Burglary         15,899         164         15,735         279         2,308         15           Larceny         91,147         890         90,257         1,600         24,977         28           Motor Vehicle Theft         11,796         386         11,410         202         1,576         14           Arson         464         2         462         8         89         19           Human Trafficking         138         0         138         2         110         72           Other Assaults         28,748         663         28,085         498         1,572         56           Forgery / Counterfeiting         4,868         41         4,827         86         1,425         30           Fraud         23,152         594         22,558         400         5,817         26           Embezzlement         176         1         175         3         31         18           Stolen Property         2,131         11	Murder	122	5		2	78	64
Aggravated Assault6,802606,7421204,08561Burglary15,89916415,7352792,30815Larceny91,14789090,2571,60024,97728Motor Vehicle Theft11,76638611,4102021,57614Arson464246288919Human Trafficking1380138211072Part I131,9691,596130,3732,31235.05427Other Assaults28,74866328,08549815,72056Forgery / Counterfeiting4,868414,827861,42530Fraud23,15259422,5584005,81726Embezlement176117533118Stolen Property2,131112,120381,76583Vandalism26,41422626,1884644,70718Weapons3,015532,962532,09071Prostitution20532,022416280Other Sex Offenses3,9751833,792671,30834Drug Abuse20,1032420,62636618,97392Liquor Laws4,060134,047723,73692Liquor Laws4,060134,047723,73692Liquor Laws4,0	Rape	2,504	73	$2,\!431$	43	930	38
Burglary15,89916415,7352792,30815Larceny91,14789090,2571,60024,97728Motor Vehicle Theft11,79638611,4102021,57614Arson464246288919Human Trafficking1380138211072Part I131,9691,596130,3732,31235,05427Other Assaults28,74866328,08549815,72056Forgery / Counterfeiting4,868414,827861,42530Fraud23,15259422,5584005,81726Embezzlement176117533118Stolen Property2,131112,120381,76583Vandalism26,41422626,8184644,70718Weapons3,015532,962532,09071Prostitution20532,022416280Other Sex Offenses3,9751833,792671,30834Drug Abuse20,1032420,62636618,97392Liqor Laws4,060134,047723,73692Disorderly Conduct15,32232914,99326610,65671Vagrancy3420342628383Other (except Traffic) <t< td=""><td>Robbery</td><td>3,097</td><td>16</td><td>3,081</td><td>55</td><td>901</td><td>29</td></t<>	Robbery	3,097	16	3,081	55	901	29
Larceny         91,147         890         90,257         1,600         24,977         28           Motor Vehicle Theft         11,796         386         11,410         202         1,576         14           Arson         464         2         462         8         89         19           Human Trafficking         138         0         138         2         10         72           Part I         131,969         1,596         130,373         2,312         35,054         27           Other Assaults         28,748         663         28,085         498         15,720         56           Forgery / Counterfeiting         4,868         41         4,827         86         1,425         30           Fraud         23,152         594         22,558         400         5,817         26           Embezzlement         176         1         175         3         31         18           Stolen Property         2,131         11         2,120         38         1,765         83           Vandalism         26,414         226         26,188         464         4,707         18           Weapons         3,015         53	Aggravated Assault	6,802	60	6,742	120	4,085	61
Motor Vehicle Theft11,79638611,4102021,57614Arson464246288919Human Trafficking1380138211072Part I131,9691,596130,3732,31235,05427Other Assaults28,74866328,08549815,72056Forgery / Counterfeiting4,868414,827861,42530Fraud23,15259422,5584005,81726Embezzlement176117533118Stolen Property2,131112,120381,76583Vandalism26,41422626,1884644,70718Weapons3,015532,962532,90071Prostitution2053202416280Other Sex Offenses3,9751833,792671,30834Drug Abuse20,1032420,07935617,70488Gambling4104113278Family / Children6,1571356,0221071,21020DUI20,6421620,62636618,97392Liquor Laws4,060134,047723,73692Disorderly Conduct15,32232914,99326610,65671 <tr< tr="">Vagrancy342</tr<>	Burglary	$15,\!899$	164	15,735	279	2,308	15
Arson $464$ 2 $462$ 88919Human Trafficking1380138211072Part I131,9691,596130,3732,31235,05427Other Assaults28,74866328,08549815,72056Forgery / Counterfeiting4,868414,827861,42530Fraud23,15259422,5584005,81726Embezzlement176117533118Stolen Property2,131112,120381,76583Vandalism26,41422626,1884644,70718Weapons3,015532,962532,09071Prostitution2053202416280Other Sex Offenses3,9751833,792671,30834Drug Abuse20,1032420,07935617,70488Gambling4104113278Family / Children6,1571356,0221071,21020DUI20,6421620,62636618,97392Disorderly Conduct15,32232914,99326610,65671Vagrancy3420342628383Other (except Traffic)46,03968545,35480431,68070Part II205,3902,97	Larceny	$91,\!147$	890	90,257	$1,\!600$	$24,\!977$	28
Human Trafficking1380138211072Part I131,9691,596130,3732,31235,05427Other Assaults28,74866328,08549815,72056Forgery / Counterfeiting4,868414,827861,42530Fraud23,15259422,5584005,81726Embezzlement176117533118Stolen Property2,1311112,120381,76583Vandalism26,41422626,1884644,70718Weapons3,015532,962532,09071Prostitution20532022416280Other Sex Offenses3,9751833,792671,30834Drug Abuse20,1032420,07935617,70488Gambling4104113278Family / Children6,1571356,0221071,21020DUI20,6421620,62636618,97392Liquor Laws4,060134,047723,73692Disorderly Conduct15,32232914,99326610,65671Vagrancy3420342628383Other (except Traffic)46,03965545,35480431,68070Part II205,390	Motor Vehicle Theft	11,796	386	11,410	202	1,576	14
Part I131,9691,596130,3732,31235,05427Other Assaults28,74866328,08549815,72056Forgery / Counterfeiting4,868414,827861,42530Fraud23,15259422,5584005,81726Embezzlement176117533118Stolen Property2,131112,120381,76583Vandalism26,41422626,1884644,70718Weapons3,015532,962532,09071Prostitution2053202416280Other Sex Offenses3,9751833,792671,30834Drug Abuse20,1032420,07935617,70488Gambling4104113278Family / Children6,1571356,0221071,21020DUI20,6421620,62636618,97392Liquor Laws4,060134,047723,73692Disorderly Conduct15,32232914,99326610,65671Vagrancy3420342628383Other (except Traffic)46,03968545,35480431,68070Part II205,3902,977202,4133,58911,729958Rumawas (Juveni	Arson	464	2	462	8	89	19
Other Assaults28,748 $663$ $28,085$ $498$ $15,720$ $56$ Forgery / Counterfeiting $4,868$ $41$ $4,827$ $86$ $1,425$ $30$ Fraud $23,152$ $594$ $22,558$ $400$ $5,817$ $26$ Embezzlement $176$ $1$ $175$ $3$ $31$ $18$ Stolen Property $2,131$ $11$ $2,120$ $38$ $1,765$ $83$ Vandalism $26,414$ $226$ $26,188$ $464$ $4,707$ $18$ Weapons $3,015$ $53$ $2,962$ $53$ $2,090$ $71$ Prostitution $205$ $3$ $202$ $4$ $162$ $80$ Other Sex Offenses $3,975$ $183$ $3,792$ $67$ $1,308$ $34$ Drug Abuse $20,103$ $24$ $20,079$ $356$ $17,704$ $88$ Gambling $41$ $0$ $41$ $1$ $32$ $78$ Family / Children $6,157$ $135$ $6,022$ $107$ $1,210$ $20$ DUI $20,642$ $16$ $20,626$ $366$ $18,973$ $92$ Liquor Laws $4,060$ $13$ $4,047$ $72$ $3,736$ $92$ Disorderly Conduct $15,322$ $329$ $14,993$ $266$ $10,656$ $71$ Vagrancy $342$ $0$ $342$ $6$ $283$ $83$ Other (except Traffic) $46,039$ $685$ $45,354$ $804$ $31,680$ $70$ Part II $205,390$	Human Trafficking	138	0	138	2	110	72
Forgery / Counterfeiting $4,868$ $41$ $4,827$ $86$ $1,425$ $30$ Fraud $23,152$ $594$ $22,558$ $400$ $5,817$ $26$ Embezzlement $176$ $1$ $175$ $3$ $31$ $18$ Stolen Property $2,131$ $111$ $2,120$ $38$ $1,765$ $83$ Vandalism $26,414$ $226$ $26,188$ $464$ $4,707$ $18$ Weapons $3,015$ $53$ $2,962$ $53$ $2,090$ $71$ Prostitution $205$ $3$ $202$ $4$ $162$ $80$ Other Sex Offenses $3,975$ $183$ $3,792$ $67$ $1,308$ $34$ Drug Abuse $20,103$ $24$ $20,079$ $356$ $17,704$ $88$ Gambling $41$ $0$ $41$ $1$ $32$ $78$ Family / Children $6,157$ $135$ $6,022$ $107$ $1,210$ $20$ DUI $20,642$ $16$ $20,626$ $366$ $18,973$ $92$ Liquor Laws $4,060$ $13$ $4,047$ $72$ $3,736$ $92$ Disorderly Conduct $15,322$ $329$ $14,993$ $266$ $10,656$ $71$ Vagrancy $342$ $0$ $342$ $6$ $283$ $83$ Other (except Traffic) $46,039$ $685$ $45,554$ $804$ $31,680$ $70$ Part II $205,390$ $2,977$ $202,413$ $3,589$ $117,299$ $58$ Runaways (Juvenile) $2,6$	Part I	131,969	1,596	130,373	2,312	35,054	27
Fraud23,15259422,5584005,81726Embezzlement176117533118Stolen Property2,131112,120381,76583Vandalism26,41422626,1884644,70718Weapons3,015532,962532,09071Prostitution2053202416280Other Sex Offenses3,9751833,792671,30834Drug Abuse20,1032420,07935617,70488Gambling4104113278Family / Children6,1571356,0221071,21020DUI20,6421620,62636618,97392Liquor Laws4,060134,047723,73692Disorderly Conduct15,32232914,99326610,65671Vagrancy3420342628383Other (except Traffic)46,03968545,35480431,68070Part II205,3902,977202,4133,589117,29958Curfew / Loitering (Juvenile)2900290525789Runaways (Juvenile)2,638132,625471,81769Part II Juvenile Offenses2,928132,915522,07471	Other Assaults	28,748	663	28,085	498	15,720	56
Embezzlement176117533118Stolen Property $2,131$ 11 $2,120$ 38 $1,765$ 83Vandalism $26,414$ $226$ $26,188$ $464$ $4,707$ 18Weapons $3,015$ $53$ $2,962$ $53$ $2,090$ 71Prostitution $205$ $3$ $202$ $4$ $162$ 80Other Sex Offenses $3,975$ $183$ $3,792$ $67$ $1,308$ $34$ Drug Abuse $20,103$ $24$ $20,079$ $356$ $17,704$ $88$ Gambling $41$ $0$ $41$ $1$ $32$ $78$ Family / Children $6,157$ $135$ $6,022$ $107$ $1,210$ $20$ DUI $20,642$ $16$ $20,626$ $366$ $18,973$ $92$ Liquor Laws $4,060$ $13$ $4,047$ $72$ $3,736$ $92$ Disorderly Conduct $15,322$ $329$ $14,993$ $266$ $10,656$ $71$ Vagrancy $342$ $0$ $342$ $6$ $283$ $83$ Other (except Traffic) $46,039$ $685$ $45,354$ $804$ $31,680$ $70$ Part II $205,390$ $2,977$ $202,413$ $3,589$ $117,299$ $58$ Curfew / Loitering (Juvenile) $290$ $0$ $290$ $5$ $257$ $89$ Runaways (Juvenile) $2,638$ $13$ $2,625$ $47$ $1,817$ $69$ Part II Juvenile Offenses $2,928$	Forgery / Counterfeiting	4,868	41	4,827	86	1,425	30
Stolen Property $2,131$ $11$ $2,120$ $38$ $1,765$ $83$ Vandalism $26,414$ $226$ $26,188$ $464$ $4,707$ $18$ Weapons $3,015$ $53$ $2,962$ $53$ $2,090$ $71$ Prostitution $205$ $3$ $202$ $4$ $162$ $80$ Other Sex Offenses $3,975$ $183$ $3,792$ $67$ $1,308$ $34$ Drug Abuse $20,103$ $24$ $20,079$ $356$ $17,704$ $88$ Gambling $41$ $0$ $41$ $1$ $32$ $78$ Family / Children $6,157$ $135$ $6,022$ $107$ $1,210$ $20$ DUI $20,642$ $16$ $20,626$ $366$ $18,973$ $92$ Liquor Laws $4,060$ $13$ $4,047$ $72$ $3,736$ $92$ Disorderly Conduct $15,322$ $329$ $14,993$ $266$ $10,656$ $71$ Vagrancy $342$ $0$ $342$ $6$ $283$ $83$ Other (except Traffic) $46,039$ $685$ $45,354$ $804$ $31,680$ $70$ Part II $205,390$ $2,977$ $202,413$ $3,589$ $117,299$ $58$ Curfew / Loitering (Juvenile) $290$ $0$ $290$ $5$ $257$ $89$ Runaways (Juvenile) $2,638$ $13$ $2,625$ $47$ $1,817$ $69$ Part II Juvenile Offenses $2,928$ $13$ $2,915$ $52$ $2,074$ $71$ <td>Fraud</td> <td><math>23,\!152</math></td> <td>594</td> <td>22,558</td> <td>400</td> <td>5,817</td> <td>26</td>	Fraud	$23,\!152$	594	22,558	400	5,817	26
Vandalism $26,414$ $226$ $26,188$ $464$ $4,707$ $18$ Weapons $3,015$ $53$ $2,962$ $53$ $2,090$ $71$ Prostitution $205$ $3$ $202$ $4$ $162$ $80$ Other Sex Offenses $3,975$ $183$ $3,792$ $67$ $1,308$ $34$ Drug Abuse $20,103$ $24$ $20,079$ $356$ $17,704$ $88$ Gambling $41$ $0$ $41$ $1$ $32$ $78$ Family / Children $6,157$ $135$ $6,022$ $107$ $1,210$ $20$ DUI $20,642$ $16$ $20,626$ $366$ $18,973$ $92$ Liquor Laws $4,060$ $13$ $4,047$ $72$ $3,736$ $92$ Disorderly Conduct $15,322$ $329$ $14,993$ $266$ $10,656$ $71$ Vagrancy $342$ $0$ $342$ $6$ $283$ $83$ Other (except Traffic) $46,039$ $685$ $45,354$ $804$ $31,680$ $70$ Part II $205,390$ $2,977$ $202,413$ $3,589$ $117,299$ $58$ Curfew / Loitering (Juvenile) $290$ $0$ $290$ $5$ $257$ $89$ Runaways (Juvenile) $2,638$ $13$ $2,625$ $47$ $1,817$ $69$ Part II Juvenile Offenses $2,928$ $13$ $2,915$ $52$ $2,074$ $71$	Embezzlement	176	1	175	3	31	18
Weapons $3,015$ $53$ $2,962$ $53$ $2,090$ $71$ Prostitution $205$ $3$ $202$ $4$ $162$ $80$ Other Sex Offenses $3,975$ $183$ $3,792$ $67$ $1,308$ $34$ Drug Abuse $20,103$ $24$ $20,079$ $356$ $17,704$ $88$ Gambling $41$ $0$ $41$ $1$ $32$ $78$ Family / Children $6,157$ $135$ $6,022$ $107$ $1,210$ $20$ DUI $20,642$ $16$ $20,626$ $366$ $18,973$ $92$ Liquor Laws $4,060$ $13$ $4,047$ $72$ $3,736$ $92$ Disorderly Conduct $15,322$ $329$ $14,993$ $266$ $10,656$ $71$ Vagrancy $342$ $0$ $342$ $6$ $283$ $83$ Other (except Traffic) $46,039$ $685$ $45,354$ $804$ $31,680$ $70$ Part II $205,390$ $2,977$ $202,413$ $3,589$ $117,299$ $58$ Curfew / Loitering (Juvenile) $2,638$ $13$ $2,625$ $47$ $1,817$ $69$ Part II Juvenile Offenses $2,928$ $13$ $2,915$ $52$ $2,074$ $71$	Stolen Property	2,131	11	2,120	38	1,765	83
Prostitution2053202416280Other Sex Offenses3,9751833,792671,30834Drug Abuse20,1032420,07935617,70488Gambling4104113278Family / Children6,1571356,0221071,21020DUI20,6421620,62636618,97392Liquor Laws4,060134,047723,73692Disorderly Conduct15,32232914,99326610,65671Vagrancy3420342628383Other (except Traffic)46,03968545,35480431,68070Part II205,3902,977202,4133,589117,29958Curfew / Loitering (Juvenile)2900290525789Runaways (Juvenile)2,638132,625471,81769Part II Juvenile Offenses2,928132,915522,07471	Vandalism	26,414	226	26,188	464	4,707	18
Other Sex Offenses3,9751833,792671,30834Drug Abuse20,1032420,07935617,70488Gambling4104113278Family / Children6,1571356,0221071,21020DUI20,6421620,62636618,97392Liquor Laws4,060134,047723,73692Disorderly Conduct15,32232914,99326610,65671Vagrancy3420342628383Other (except Traffic)46,03968545,35480431,68070Part II205,3902,977202,4133,589117,29958Curfew / Loitering (Juvenile)2900290525789Runaways (Juvenile)2,638132,625471,81769Part II Juvenile Offenses2,928132,915522,07471	Weapons	3,015	53	2,962	53	2,090	71
Drug Abuse $20,103$ $24$ $20,079$ $356$ $17,704$ $88$ Gambling $41$ 0 $41$ 1 $32$ $78$ Family / Children $6,157$ $135$ $6,022$ $107$ $1,210$ $20$ DUI $20,642$ 16 $20,626$ $366$ $18,973$ $92$ Liquor Laws $4,060$ $13$ $4,047$ $72$ $3,736$ $92$ Disorderly Conduct $15,322$ $329$ $14,993$ $266$ $10,656$ $71$ Vagrancy $342$ 0 $342$ $6$ $283$ $83$ Other (except Traffic) $46,039$ $685$ $45,354$ $804$ $31,680$ $70$ Part II $205,390$ $2,977$ $202,413$ $3,589$ $117,299$ $58$ Curfew / Loitering (Juvenile) $290$ $0$ $290$ $5$ $257$ $89$ Runaways (Juvenile) $2,638$ $13$ $2,625$ $47$ $1,817$ $69$ Part II Juvenile Offenses $2,928$ $13$ $2,915$ $52$ $2,074$ $71$	Prostitution	205	3	202	4	162	80
Gambling4104113278Family / Children $6,157$ $135$ $6,022$ $107$ $1,210$ 20DUI $20,642$ 16 $20,626$ $366$ $18,973$ 92Liquor Laws $4,060$ 13 $4,047$ 72 $3,736$ 92Disorderly Conduct $15,322$ $329$ $14,993$ $266$ $10,656$ 71Vagrancy $342$ 0 $342$ 6 $283$ 83Other (except Traffic) $46,039$ $685$ $45,354$ $804$ $31,680$ 70Part II $205,390$ $2,977$ $202,413$ $3,589$ $117,299$ $58$ Curfew / Loitering (Juvenile) $290$ 0 $290$ $5$ $257$ $89$ Runaways (Juvenile) $2,638$ $13$ $2,625$ $47$ $1,817$ $69$ Part II Juvenile Offenses $2,928$ $13$ $2,915$ $52$ $2,074$ $71$	Other Sex Offenses	3,975	183	3,792	67	1,308	34
Family / Children $6,157$ $135$ $6,022$ $107$ $1,210$ $20$ DUI $20,642$ $16$ $20,626$ $366$ $18,973$ $92$ Liquor Laws $4,060$ $13$ $4,047$ $72$ $3,736$ $92$ Disorderly Conduct $15,322$ $329$ $14,993$ $266$ $10,656$ $71$ Vagrancy $342$ $0$ $342$ $6$ $283$ $83$ Other (except Traffic) $46,039$ $685$ $45,354$ $804$ $31,680$ $70$ Part II $205,390$ $2,977$ $202,413$ $3,589$ $117,299$ $58$ Curfew / Loitering (Juvenile) $290$ $0$ $290$ $5$ $257$ $89$ Runaways (Juvenile) $2,638$ $13$ $2,625$ $47$ $1,817$ $69$ Part II Juvenile Offenses $2,928$ $13$ $2,915$ $52$ $2,074$ $71$	Drug Abuse	20,103	24	20,079	356	17,704	88
DUI20,6421620,62636618,97392Liquor Laws4,060134,047723,73692Disorderly Conduct15,32232914,99326610,65671Vagrancy3420342628383Other (except Traffic)46,03968545,35480431,68070Part II205,3902,977202,4133,589117,29958Curfew / Loitering (Juvenile)2900290525789Runaways (Juvenile)2,638132,625471,81769Part II Juvenile Offenses2,928132,915522,07471	Gambling	41	0	41	1	32	78
DUI20,6421620,62636618,97392Liquor Laws4,060134,047723,73692Disorderly Conduct15,32232914,99326610,65671Vagrancy3420342628383Other (except Traffic)46,03968545,35480431,68070Part II205,3902,977202,4133,589117,29958Curfew / Loitering (Juvenile)2900290525789Runaways (Juvenile)2,638132,625471,81769Part II Juvenile Offenses2,928132,915522,07471	Family / Children	$6,\!157$	135	6,022	107	1,210	20
$\begin{array}{c c c c c c c c c c c c c c c c c c c $	DUI	$20,\!642$	16	$20,\!626$	366	18,973	92
Vagrancy3420342628383Other (except Traffic)46,03968545,35480431,68070Part II205,3902,977202,4133,589117,29958Curfew / Loitering (Juvenile)2900290525789Runaways (Juvenile)2,638132,625471,81769Part II Juvenile Offenses2,928132,915522,07471	Liquor Laws	4,060	13	4,047	72	3,736	92
Other (except Traffic)46,03968545,35480431,68070Part II205,3902,977202,4133,589117,29958Curfew / Loitering (Juvenile)2900290525789Runaways (Juvenile)2,638132,625471,81769Part II Juvenile Offenses2,928132,915522,07471	Disorderly Conduct	15,322	329	14,993	266	$10,\!656$	71
Part II205,3902,977202,4133,589117,29958Curfew / Loitering (Juvenile)2900290525789Runaways (Juvenile)2,638132,625471,81769Part II Juvenile Offenses2,928132,915522,07471	Vagrancy	342	0	342	6	283	83
Curfew / Loitering (Juvenile)2900290525789Runaways (Juvenile)2,638132,625471,81769Part II Juvenile Offenses2,928132,915522,07471	Other (except Traffic)	46,039	685	$45,\!354$	804	$31,\!680$	70
Runaways (Juvenile)2,638132,625471,81769Part II Juvenile Offenses2,928132,915522,07471	Part II	205,390	2,977	202,413	3,589	117,299	58
Runaways (Juvenile)2,638132,625471,81769Part II Juvenile Offenses2,928132,915522,07471	Curfew / Loitering (Juvenile)	290	0	290	5	257	89
Part II Juvenile Offenses         2,928         13         2,915         52         2,074         71		$2,\!638$	13	$2,\!625$	47	1,817	69
Grand Total 340,287 4,586 335,701 5,953 154,427 46	Part II Juvenile Offenses	2,928	13	2,915	52	2,074	71
	Grand Total	340,287	4,586	335,701	5,953	154,427	46

Table 4.8: Statewide Offense and Clearance Information

#### 4.4.1 Crime Rate per 100,000 Inhabitants and Percent Cleared by Agency

A table showing Part I, Part II and Juvenile crime rates and clearance rates broken down by Agency is available for download (xls).

#### 4.4.2 Crime Rate per 100,000 Inhabitants and Percent Cleared by Judicial District and County

A table showing Part I, Part II and Juvenile crime and clearance rates broken down by Judicial District and County is available for download (xls).

#### 4.4.3 Historical Crime Index Summary

A table showing historical Crime Index numbers dating back to 1936 is available for download (xls).

# MINNESOTA ARREST INFORMATION

Arrest information submitted by Minnesota law enforcement agencies in 2019 is compiled into state totals in the categories of age, sex, and race factors. Data has also been tabulated for the specific kinds of drug abuse violations and the individuals involved.

#### 5.1 STATEWIDE ARREST INFORMATION

There were 150,034 arrests involving criminal offenses in Minnesota in 2019, with 105,881 males and 44,153 females arrested. There are also significant factors to consider when arrest data is evaluated:

- There can be multiple persons arrested for the same offense.
- An arrest of one or more persons can be reported for an offense that occurred during a previous reporting period.

Juvenile arrests include individuals under 18 years of age at the time of arrest.

Juveniles constitute 13% (19,582) of all arrests during 2019 and account for 16% (5,042) of the Part I arrests:

- 15% of Murder arrests
- 19% of Rape arrests
- 35% of Robbery arrests
- 11% of Aggravated Assault arrests
- 15% of Burglary arrests
- 15% of Larceny arrests
- 29% of Motor Vehicle Theft arrests
- 36% of Arson arrests

Following are a series of charts illustrating trends in arrests by the age, sex and race of the arrestee, and arrests by offense category for 2019. Total arrests of adults and juveniles for Part I and Part II Offenses are available as county and agency Totals. Cross tabulations of arrests are available by age and sex and race and age. Age and sex crosstabulations are available by county.

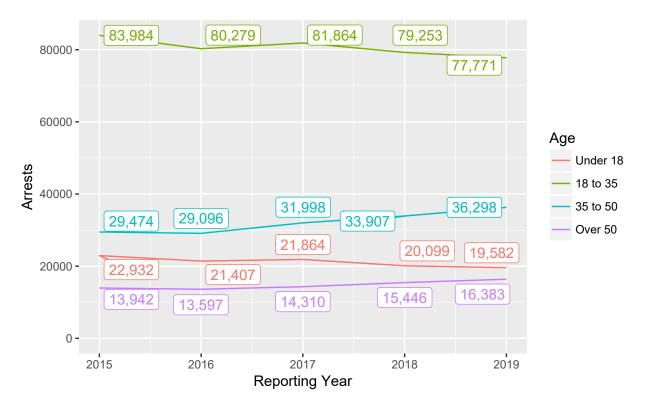


Figure 5.1: Arrests by Age

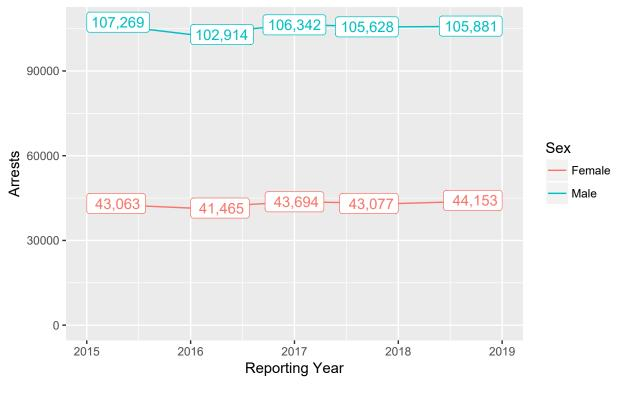


Figure 5.2: Arrests by Sex

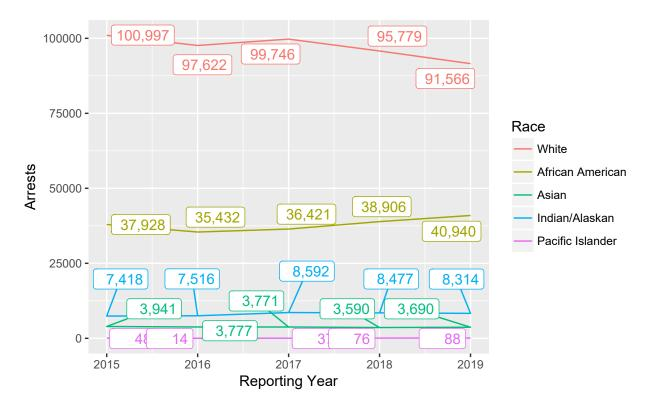


Figure 5.3: Arrests by Race

Murder88997Rape64920669Robbery1,0081521,160Aggravated Assault3,0437633,806Burglary1,7353502,085Larceny11,74810,55822,306Motor Vehicle Theft1,2523441,596Arson7528103Human Trafficking11115126Part I19,70912,23931,948Other Assaults11,5813,86515,446Forgery / Counterfeiting7263681,094Fraud3,1181,4574,575Embezzlement91322Stolen Property1,5084881,996Vandalism2,1105982,708Weapons1,9392382,177Prostitution912226Purchasing Prostitution41142Other Sex Offenses79029819Drug Abuse13,7695,37119,140Gambling28937Family / Children368217585DUI14,5055,79920,304Liquor Laws4,3372,3536,690Disorderly Conduct6,1092,6418,750Vagrancy16624190Other (except Traffic)24,2618,01432,275Part II85,45731,511116,968Curfew / Loitering (Juvenile)44	Offense	Male	Female	Total
Robbery1,0081521,160Aggravated Assault3,0437633,806Burglary1,7353502,085Larceny11,74810,55822,306Motor Vehicle Theft1,2523441,596Arson7528103Human Trafficking11115126Part I19,70912,23931,948Other Assaults11,5813,86515,446Forgery / Counterfeiting7263681,094Fraud3,1181,4574,575Embezzlement91322Stolen Property1,5084881,996Vandalism2,1105982,708Weapons1,9392382,177Prostitution9226118Purchasing Prostitution41142Other Sex Offenses79029819Drug Abuse13,7695,37119,140Gambling28937Family / Children368217585DUI14,5055,79920,304Liquor Laws4,3372,3536,690Disorderly Conduct6,1092,6418,750Vagrancy16624190Other (except Traffic)24,2618,01432,275Part II85,45731,511116,968Curfew / Loitering (Juvenile)449182631Runaways (Juvenile)221211432 <tr<< td=""><td>Murder</td><td>88</td><td>9</td><td>97</td></tr<<>	Murder	88	9	97
Aggravated Assault $3,043$ $763$ $3,806$ Burglary $1,735$ $350$ $2,085$ Larceny $11,748$ $10,558$ $22,306$ Motor Vehicle Theft $1,252$ $344$ $1,596$ Arson $75$ $28$ $103$ Human Trafficking $111$ $15$ $126$ Part I $19,709$ $12,239$ $31,948$ Other Assaults $11,581$ $3,865$ $15,446$ Forgery / Counterfeiting $726$ $368$ $1,094$ Fraud $3,118$ $1,457$ $4,575$ Embezzlement $9$ $13$ $22$ Stolen Property $1,508$ $488$ $1,996$ Vandalism $2,110$ $598$ $2,708$ Weapons $1,939$ $238$ $2,177$ Prostitution $92$ $26$ $118$ Purchasing Prostitution $41$ $1$ $42$ Other Sex Offenses $790$ $29$ $819$ Drug Abuse $13,769$ $5,371$ $19,140$ Gambling $28$ $9$ $37$ Family / Children $368$ $217$ $585$ DUI $14,505$ $5,799$ $20,304$ Liquor Laws $4,337$ $2,353$ $6,690$ Disorderly Conduct $6,109$ $2,641$ $8,750$ Vagrancy $166$ $24$ $190$ Other (except Traffic) $24,261$ $8,014$ $32,275$ Part II $85,457$ $31,511$ $116,968$ Curfew / Loitering (Juvenile) $449$ $182$ <td>Rape</td> <td>649</td> <td>20</td> <td>669</td>	Rape	649	20	669
Burglary $1,735$ $350$ $2,085$ Larceny $11,748$ $10,558$ $22,306$ Motor Vehicle Theft $1,252$ $344$ $1,596$ Arson $75$ $28$ $103$ Human Trafficking $111$ $15$ $126$ Part I $19,709$ $12,239$ $31,948$ Other Assaults $11,581$ $3,865$ $15,446$ Forgery / Counterfeiting $726$ $368$ $1,094$ Fraud $3,118$ $1,457$ $4,575$ Embezzlement $9$ $13$ $22$ Stolen Property $1,508$ $488$ $1,996$ Vandalism $2,110$ $598$ $2,708$ Weapons $1,939$ $238$ $2,177$ Prostitution $92$ $26$ $118$ Purchasing Prostitution $41$ $1$ $42$ Other Sex Offenses $790$ $29$ $819$ Drug Abuse $13,769$ $5,371$ $19,140$ Gambling $28$ $9$ $37$ Family / Children $368$ $217$ $585$ DUI $14,505$ $5,799$ $20,304$ Liquor Laws $4,337$ $2,353$ $6,690$ Disorderly Conduct $6,109$ $2,641$ $8,750$ Vagrancy $166$ $24$ $190$ Other (except Traffic) $24,261$ $8,014$ $32,275$ Part II $85,457$ $31,511$ $116,968$ Curfew / Loitering (Juvenile) $449$ $182$ $631$ Runaways (Juvenile) $221$ $211$ <t< td=""><td>Robbery</td><td>1,008</td><td>152</td><td>1,160</td></t<>	Robbery	1,008	152	1,160
$\begin{array}{c c c c c c c c c c c c c c c c c c c $	Aggravated Assault	3,043	763	$3,\!806$
$\begin{array}{c c c c c c c c c c c c c c c c c c c $	Burglary	1,735	350	2,085
Arson7528103Human Trafficking11115126Part I19,70912,23931,948Other Assaults11,5813,86515,446Forgery / Counterfeiting7263681,094Fraud3,1181,4574,575Embezzlement91322Stolen Property1,5084881,996Vandalism2,1105982,708Weapons1,9392382,177Prostitution9226118Purchasing Prostitution41142Other Sex Offenses79029819Drug Abuse13,7695,37119,140Gambling28937Family / Children368217585DUI14,5055,79920,304Liquor Laws4,3372,3536,690Disorderly Conduct6,1092,6418,750Vagrancy16624190Other (except Traffic)24,2618,01432,275Part II85,45731,511116,968Curfew / Loitering (Juvenile)449182631Runaways (Juvenile)221211432Part II Juvenile Offenses6703931,063	Larceny	11,748	10,558	22,306
$\begin{array}{c c c c c c c c c c c c c c c c c c c $	Motor Vehicle Theft	1,252	344	$1,\!596$
Part I         19,709         12,239         31,948           Other Assaults         11,581         3,865         15,446           Forgery / Counterfeiting         726         368         1,094           Fraud         3,118         1,457         4,575           Embezzlement         9         13         22           Stolen Property         1,508         488         1,996           Vandalism         2,110         598         2,708           Weapons         1,939         238         2,177           Prostitution         92         26         118           Purchasing Prostitution         41         1         42           Other Sex Offenses         790         29         819           Drug Abuse         13,769         5,371         19,140           Gambling         28         9         37           Family / Children         368         217         585           DUI         14,505         5,799         20,304           Liquor Laws         4,337         2,353         6,690           Disorderly Conduct         6,109         2,641         8,750           Vagrancy         166         24	Arson	75	28	103
$\begin{array}{ c c c c c c c c c c c c c c c c c c c$	Human Trafficking	111	15	126
$\begin{array}{c ccccc} Forgery \ / \ Counterfeiting & 726 & 368 & 1,094 \\ Fraud & 3,118 & 1,457 & 4,575 \\ Embezzlement & 9 & 13 & 22 \\ Stolen Property & 1,508 & 488 & 1,996 \\ Vandalism & 2,110 & 598 & 2,708 \\ Weapons & 1,939 & 238 & 2,177 \\ Prostitution & 92 & 26 & 118 \\ Purchasing Prostitution & 41 & 1 & 42 \\ Other Sex Offenses & 790 & 29 & 819 \\ Drug Abuse & 13,769 & 5,371 & 19,140 \\ Gambling & 28 & 9 & 37 \\ Family \ / \ Children & 368 & 217 & 585 \\ DUI & 14,505 & 5,799 & 20,304 \\ Liquor Laws & 4,337 & 2,353 & 6,690 \\ Disorderly \ Conduct & 6,109 & 2,641 & 8,750 \\ Vagrancy & 166 & 24 & 190 \\ Other \ (except \ Traffic) & 24,261 & 8,014 & 32,275 \\ \hline Part \ II & 85,457 & 31,511 & 116,968 \\ \hline Curfew \ / \ Loitering \ (Juvenile) & 449 & 182 & 631 \\ Runaways \ (Juvenile) & 221 & 211 & 432 \\ \hline Part \ II \ Juvenile \ Offenses & 670 & 393 & 1,063 \\ \hline \end{array}$	Part I	19,709	12,239	31,948
Fraud       3,118       1,457       4,575         Embezzlement       9       13       22         Stolen Property       1,508       488       1,996         Vandalism       2,110       598       2,708         Weapons       1,939       238       2,177         Prostitution       92       26       118         Purchasing Prostitution       41       1       42         Other Sex Offenses       790       29       819         Drug Abuse       13,769       5,371       19,140         Gambling       28       9       37         Family / Children       368       217       585         DUI       14,505       5,799       20,304         Liquor Laws       4,337       2,353       6,690         Disorderly Conduct       6,109       2,641       8,750         Vagrancy       166       24       190         Other (except Traffic)       24,261       8,014       32,275         Part II       85,457       31,511       116,968         Curfew / Loitering (Juvenile)       449       182       631         Runaways (Juvenile)       221       211       432<	Other Assaults	11,581	3,865	15,446
$\begin{array}{c ccccccccccccccccccccccccccccccccccc$	Forgery / Counterfeiting	726	368	1,094
$\begin{array}{c cccccc} {\rm Stolen \ Property} & 1,508 & 488 & 1,996 \\ {\rm Vandalism} & 2,110 & 598 & 2,708 \\ {\rm Weapons} & 1,939 & 238 & 2,177 \\ {\rm Prostitution} & 92 & 26 & 118 \\ {\rm Purchasing \ Prostitution} & 41 & 1 & 42 \\ {\rm Other \ Sex \ Offenses} & 790 & 29 & 819 \\ {\rm Drug \ Abuse} & 13,769 & 5,371 & 19,140 \\ {\rm Gambling} & 28 & 9 & 37 \\ {\rm Family \ / \ Children} & 368 & 217 & 585 \\ {\rm DUI} & 14,505 & 5,799 & 20,304 \\ {\rm Liquor \ Laws} & 4,337 & 2,353 & 6,690 \\ {\rm Disorderly \ Conduct} & 6,109 & 2,641 & 8,750 \\ {\rm Vagrancy} & 166 & 24 & 190 \\ {\rm Other \ (except \ Traffic)} & 24,261 & 8,014 & 32,275 \\ \hline {\rm Part \ II} & 85,457 & 31,511 & 116,968 \\ \hline {\rm Curfew \ / \ Loitering \ (Juvenile)} & 449 & 182 & 631 \\ {\rm Runaways \ (Juvenile)} & 221 & 211 & 432 \\ \hline {\rm Part \ II \ Juvenile \ Offenses} & 670 & 393 & 1,063 \\ \end{array}$	Fraud	$3,\!118$	$1,\!457$	4,575
$\begin{array}{c ccccc} Vandalism & 2,110 & 598 & 2,708 \\ Weapons & 1,939 & 238 & 2,177 \\ Prostitution & 92 & 26 & 118 \\ Purchasing Prostitution & 41 & 1 & 42 \\ Other Sex Offenses & 790 & 29 & 819 \\ Drug Abuse & 13,769 & 5,371 & 19,140 \\ Gambling & 28 & 9 & 37 \\ Family / Children & 368 & 217 & 585 \\ DUI & 14,505 & 5,799 & 20,304 \\ Liquor Laws & 4,337 & 2,353 & 6,690 \\ Disorderly Conduct & 6,109 & 2,641 & 8,750 \\ Vagrancy & 166 & 24 & 190 \\ Other (except Traffic) & 24,261 & 8,014 & 32,275 \\ \hline Part II & 85,457 & 31,511 & 116,968 \\ \hline Curfew / Loitering (Juvenile) & 449 & 182 & 631 \\ \hline Runaways (Juvenile) & 221 & 211 & 432 \\ \hline Part II Juvenile Offenses & 670 & 393 & 1,063 \\ \hline \end{array}$	Embezzlement	9	13	22
$\begin{array}{c ccccc} Weapons & 1,939 & 238 & 2,177 \\ Prostitution & 92 & 26 & 118 \\ Purchasing Prostitution & 41 & 1 & 42 \\ Other Sex Offenses & 790 & 29 & 819 \\ Drug Abuse & 13,769 & 5,371 & 19,140 \\ Gambling & 28 & 9 & 37 \\ Family / Children & 368 & 217 & 585 \\ DUI & 14,505 & 5,799 & 20,304 \\ Liquor Laws & 4,337 & 2,353 & 6,690 \\ Disorderly Conduct & 6,109 & 2,641 & 8,750 \\ Vagrancy & 166 & 24 & 190 \\ Other (except Traffic) & 24,261 & 8,014 & 32,275 \\ \hline Part II & 85,457 & 31,511 & 116,968 \\ \hline Curfew / Loitering (Juvenile) & 449 & 182 & 631 \\ \hline Runaways (Juvenile) & 221 & 211 & 432 \\ \hline Part II Juvenile Offenses & 670 & 393 & 1,063 \\ \hline \end{array}$	Stolen Property	1,508	488	1,996
$\begin{array}{c ccccc} Prostitution & 92 & 26 & 118 \\ Purchasing Prostitution & 41 & 1 & 42 \\ Other Sex Offenses & 790 & 29 & 819 \\ Drug Abuse & 13,769 & 5,371 & 19,140 \\ Gambling & 28 & 9 & 37 \\ Family / Children & 368 & 217 & 585 \\ DUI & 14,505 & 5,799 & 20,304 \\ Liquor Laws & 4,337 & 2,353 & 6,690 \\ Disorderly Conduct & 6,109 & 2,641 & 8,750 \\ Vagrancy & 166 & 24 & 190 \\ Other (except Traffic) & 24,261 & 8,014 & 32,275 \\ \hline Part II & 85,457 & 31,511 & 116,968 \\ \hline Curfew / Loitering (Juvenile) & 449 & 182 & 631 \\ \hline Runaways (Juvenile) & 221 & 211 & 432 \\ \hline Part II Juvenile Offenses & 670 & 393 & 1,063 \\ \end{array}$	Vandalism	2,110	598	2,708
$\begin{array}{c ccccc} Purchasing Prostitution & 41 & 1 & 42 \\ Other Sex Offenses & 790 & 29 & 819 \\ Drug Abuse & 13,769 & 5,371 & 19,140 \\ Gambling & 28 & 9 & 37 \\ Family / Children & 368 & 217 & 585 \\ DUI & 14,505 & 5,799 & 20,304 \\ Liquor Laws & 4,337 & 2,353 & 6,690 \\ Disorderly Conduct & 6,109 & 2,641 & 8,750 \\ Vagrancy & 166 & 24 & 190 \\ Other (except Traffic) & 24,261 & 8,014 & 32,275 \\ \hline Part II & 85,457 & 31,511 & 116,968 \\ \hline Curfew / Loitering (Juvenile) & 449 & 182 & 631 \\ \hline Runaways (Juvenile) & 221 & 211 & 432 \\ \hline Part II Juvenile Offenses & 670 & 393 & 1,063 \\ \hline \end{array}$	Weapons	1,939	238	$2,\!177$
Other Sex Offenses         790         29         819           Drug Abuse         13,769         5,371         19,140           Gambling         28         9         37           Family / Children         368         217         585           DUI         14,505         5,799         20,304           Liquor Laws         4,337         2,353         6,690           Disorderly Conduct         6,109         2,641         8,750           Vagrancy         166         24         190           Other (except Traffic)         24,261         8,014         32,275           Part II         85,457         31,511         116,968           Curfew / Loitering (Juvenile)         449         182         631           Runaways (Juvenile)         221         211         432           Part II Juvenile Offenses         670         393         1,063	Prostitution	92	26	118
$\begin{array}{c ccccccccccccccccccccccccccccccccccc$	Purchasing Prostitution	41	1	42
$\begin{array}{c cccccc} Gambling & 28 & 9 & 37 \\ Family / Children & 368 & 217 & 585 \\ DUI & 14,505 & 5,799 & 20,304 \\ Liquor Laws & 4,337 & 2,353 & 6,690 \\ Disorderly Conduct & 6,109 & 2,641 & 8,750 \\ Vagrancy & 166 & 24 & 190 \\ Other (except Traffic) & 24,261 & 8,014 & 32,275 \\ \hline Part II & 85,457 & 31,511 & 116,968 \\ \hline Curfew / Loitering (Juvenile) & 449 & 182 & 631 \\ \hline Runaways (Juvenile) & 221 & 211 & 432 \\ \hline Part II Juvenile Offenses & 670 & 393 & 1,063 \\ \hline \end{array}$	Other Sex Offenses	790	29	819
$\begin{array}{c ccccc} Family / Children & 368 & 217 & 585 \\ \hline DUI & 14,505 & 5,799 & 20,304 \\ Liquor Laws & 4,337 & 2,353 & 6,690 \\ \hline Disorderly Conduct & 6,109 & 2,641 & 8,750 \\ \hline Vagrancy & 166 & 24 & 190 \\ \hline Other (except Traffic) & 24,261 & 8,014 & 32,275 \\ \hline Part II & 85,457 & 31,511 & 116,968 \\ \hline Curfew / Loitering (Juvenile) & 449 & 182 & 631 \\ \hline Runaways (Juvenile) & 221 & 211 & 432 \\ \hline Part II Juvenile Offenses & 670 & 393 & 1,063 \\ \hline \end{array}$	Drug Abuse	13,769	$5,\!371$	$19,\!140$
DUI14,5055,79920,304Liquor Laws4,3372,3536,690Disorderly Conduct6,1092,6418,750Vagrancy16624190Other (except Traffic)24,2618,01432,275Part II85,45731,511116,968Curfew / Loitering (Juvenile)449182631Runaways (Juvenile)221211432Part II Juvenile Offenses6703931,063	Gambling	28	9	37
$\begin{array}{ccccccc} \mbox{Liquor Laws} & 4,337 & 2,353 & 6,690 \\ \mbox{Disorderly Conduct} & 6,109 & 2,641 & 8,750 \\ \mbox{Vagrancy} & 166 & 24 & 190 \\ \mbox{Other (except Traffic)} & 24,261 & 8,014 & 32,275 \\ \hline \mbox{Part II} & 85,457 & 31,511 & 116,968 \\ \hline \mbox{Curfew / Loitering (Juvenile)} & 449 & 182 & 631 \\ \hline \mbox{Runaways (Juvenile)} & 221 & 211 & 432 \\ \hline \mbox{Part II Juvenile Offenses} & 670 & 393 & 1,063 \\ \hline \end{array}$	Family / Children	368	217	585
$\begin{array}{ccccc} \mbox{Disorderly Conduct} & 6,109 & 2,641 & 8,750 \\ \mbox{Vagrancy} & 166 & 24 & 190 \\ \mbox{Other (except Traffic)} & 24,261 & 8,014 & 32,275 \\ \hline \mbox{Part II} & 85,457 & 31,511 & 116,968 \\ \hline \mbox{Curfew / Loitering (Juvenile)} & 449 & 182 & 631 \\ \hline \mbox{Runaways (Juvenile)} & 221 & 211 & 432 \\ \hline \mbox{Part II Juvenile Offenses} & 670 & 393 & 1,063 \\ \hline \end{array}$	DUI	14,505	5,799	20,304
$\begin{array}{c cccc} Vagrancy & 166 & 24 & 190 \\ \hline Other (except Traffic) & 24,261 & 8,014 & 32,275 \\ \hline Part II & 85,457 & 31,511 & 116,968 \\ \hline Curfew / Loitering (Juvenile) & 449 & 182 & 631 \\ \hline Runaways (Juvenile) & 221 & 211 & 432 \\ \hline Part II Juvenile Offenses & 670 & 393 & 1,063 \\ \hline \end{array}$	Liquor Laws	4,337	$2,\!353$	$6,\!690$
$\begin{array}{c c c c c c c c c c c c c c c c c c c $	Disorderly Conduct	$6,\!109$	$2,\!641$	8,750
$\begin{tabular}{ c c c c c c c c c c c c c c c c c c c$	Vagrancy	166	24	190
Curfew / Loitering (Juvenile)         449         182         631           Runaways (Juvenile)         221         211         432           Part II Juvenile Offenses         670         393         1,063	Other (except Traffic)	$24,\!261$	8,014	$32,\!275$
Runaways (Juvenile)221211432Part II Juvenile Offenses6703931,063	Part II	$85,\!457$	31,511	116,968
Part II Juvenile Offenses 670 393 1,063	Curfew / Loitering (Juvenile)	449	182	631
	Runaways (Juvenile)	221	211	432
Grand Total 105,836 44,143 149,979	Part II Juvenile Offenses	670	393	1,063
	Grand Total	105,836	44,143	149,979

Table 5.1: Arrests by Sex and Offense

Offense	Under 18	18 to 35	35 to 50	Over 50
Murder	15	54	23	5
Rape	129	336	136	68
Robbery	403	596	124	37
Aggravated Assault	416	2,003	977	410
Burglary	323	$1,\!170$	461	131
Larceny	3,250	$11,\!649$	5,213	$2,\!194$
Motor Vehicle Theft	465	828	254	49
Arson	37	33	25	8
Human Trafficking	1	75	36	14
Part I	5,039	16,744	7,249	2,916
Other Assaults	$2,\!457$	7,336	4,026	1,627
Forgery / Counterfeiting	30	652	321	91
Fraud	224	$2,\!493$	1,298	560
Embezzlement	5	10	7	0
Stolen Property	264	$1,\!199$	439	94
Vandalism	731	1,333	474	170
Weapons	315	1,339	396	127
Prostitution	0	54	41	23
Purchasing Prostitution	0	15	15	12
Other Sex Offenses	141	308	227	143
Drug Abuse	$1,\!448$	$11,\!685$	$4,\!584$	1,423
Gambling	5	23	5	4
Family / Children	11	335	184	55
DUI	148	$10,\!465$	$5,\!917$	3,774
Liquor Laws	1,556	4,204	462	468
Disorderly Conduct	2,020	$3,\!573$	1,923	$1,\!234$
Vagrancy	0	104	50	36
Other (except Traffic)	4,122	$15,\!869$	$^{8,663}$	$3,\!621$
Part II	$13,\!477$	60,997	29,032	13,462
Curfew / Loitering (Juvenile)	631	0	0	0
Runaways (Juvenile)	432	0	0	0
Part II Juvenile Offenses	1,063	0	0	0
Grand Total	$19,\!579$	77,741	36,281	16,378

Table 5.2: Arrests by Age and Offense

Offense	White	African American	Asian	Indian/Alaskan	Pacific Islander	Total
Murder	26	55	1	13	0	95
Rape	418	198	10	21	0	647
Robbery	210	865	9	60	0	$1,\!144$
Aggravated Assault	1,802	1,510	119	268	1	3,700
Burglary	$1,\!272$	609	46	113	0	2,040
Larceny	$12,\!455$	$7,\!691$	395	1,336	12	$21,\!889$
Motor Vehicle Theft	674	621	135	124	0	$1,\!554$
Arson	70	23	6	3	0	102
Human Trafficking	69	42	12	3	0	126
Part I	16,996	11,614	733	1,941	13	$31,\!297$
Other Assaults	8,996	4,792	347	826	12	14,973
Forgery / Counterfeiting	716	292	34	37	0	1,079
Fraud	$2,\!167$	2,017	101	205	8	4,498
Embezzlement	15	5	1	0	0	21
Stolen Property	938	714	59	216	1	1,928
Vandalism	$1,\!662$	755	65	174	1	$2,\!657$
Weapons	811	1,181	68	72	0	$2,\!132$
Prostitution	63	26	26	2	0	117
Purchasing Prostitution	29	6	3	0	0	38
Other Sex Offenses	537	199	42	24	0	802
Drug Abuse	$13,\!005$	$3,\!843$	491	$1,\!134$	12	$18,\!485$
Gambling	22	12	3	0	0	37
Family / Children	295	197	68	18	0	578
DUI	$15,\!493$	2,111	634	481	10	18,729
Liquor Laws	$5,\!071$	850	93	244	3	6,261
Disorderly Conduct	$5,\!520$	2,525	111	405	3	8,564
Vagrancy	11	92	0	0	0	103
Other (except Traffic)	$18,\!671$	9,235	797	2,499	25	31,227
Part II	74,022	28,852	2,943	6,337	75	112,229
Curfew / Loitering (Juvenile)	295	267	6	26	0	594
Runaways (Juvenile)	225	191	7	9	0	432
Part II Juvenile Offenses	520	458	13	35	0	1,026
Grand Total	91,538	40,924	$3,\!689$	8,313	88	144,552

Table 5.3: Arrests by Race and Offense

#### 5.2 DRUG ABUSE ARREST INFORMATION

Drug Abuse violations for the state in 2019 involved 19,140 arrests, with 13,769 males and 5,371 females arrested.

Drug Abuse arrests are further categorized by the type of drug involved:

- Opium or cocaine and their derivatives (morphine, heroin, codeine etc.)
- Marijuana
- Synthetic narcotics manufactured narcotics that can cause true addiction (demerol, methadone, fentanyl, etc.)
- Other includes dangerous nonnarcotic drugs (barbiturates, benzedrine, etc.) and methamphetamine.

Summaries of Drug Abuse Arrests by agency and region for 2019 are available by county and agency.

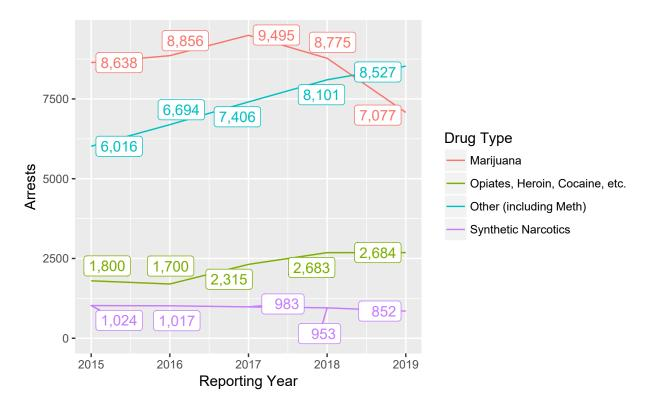


Figure 5.4: Drug Abuse Arrests by Drug Type

Drug Type	Male	Female	Total
Marijuana	5,394	$1,\!683$	7,077
Opiates, Heroin, Cocaine, etc.	1,940	744	$2,\!684$
Other (including Meth)	$5,\!811$	2,716	8,527
Synthetic Narcotics	624	228	852
Total	13,769	$5,\!371$	19,140

Table 5.4: Drug Abuse Arrests by Sex and Drug Type

Drug Type	Under 18	18 to 35	35 to 50	Over 50
Marijuana	1,097	4,778	926	276
Opiates, Heroin, Cocaine, etc.	104	$1,\!629$	690	261
Other (including Meth)	219	4,751	2,719	838
Synthetic Narcotics	28	527	249	48
Total	1,448	$11,\!685$	4,584	1,423

Table 5.5: Drug Abuse Arrests b	by Age	and Drug Ty	ype
---------------------------------	--------	-------------	-----

Drug Type	White	African American	Asian	Indian/Alaskan	Pacific Islander	Total
Marijuana	$4,\!656$	1,783	148	196	3	6,786
Opiates, Heroin, Cocaine, etc.	$1,\!628$	790	49	156	2	$2,\!625$
Other (including Meth)	6,216	1,071	181	754	7	$^{8,229}$
Synthetic Narcotics	505	199	113	28	0	845
Total	$13,\!005$	3,843	491	1,134	12	$18,\!485$

Table 5.6: Drug Abuse Arrests by Race and Drug Type

#### Table 5.7: Arrests for Drug Abuse Sale

Reporting Year	Marijuana	Opiates, Heroin, Cocaine, etc.	Other (including Meth)	Synthetic Narcotics
2,015	1,809	201	1,711	97
2,016	2,330	226	1,997	98
2,017	1,932	199	1,900	59
2,018	1,704	192	2,399	83
2,019	1,387	243	2,364	76

#### Table 5.8: Arrests for Drug Abuse Possession

Reporting Year	Marijuana	Opiates, Heroin, Cocaine, etc.	Other (including Meth)	Synthetic Narcotics
2,015	6,829	1,599	4,305	927
2,016	6,526	1,474	4,697	919
2,017	7,563	2,116	5,506	924
2,018	7,071	2,491	5,702	870
2,019	5,690	2,441	6,163	776

# COMPARISON OF METRO-NONMETRO OFFENSES AND ARRESTS

Metro-nonmetro crime comparisons were new to the Minnesota Uniform Crime Report in 2015 and replaced urban-rural comparisons.

Urban was defined as any area served by a police department, while rural was any area served by a sheriff's office. As a result, when using urban–rural designations, towns with small populations were classified as urban and large sheriff's offices such as the Hennepin County Sheriff's Office were considered rural. The FBI uses metro and nonmetro designations because they are more accurate than urban and rural designations.

For the purposes of the Minnesota Uniform Crime Report, metro areas contain a principal city or urban area with a population of at least 50,000 people. The reporting area includes the principal city; the county in which the city is located; and other adjacent counties with a high degree of economic and social integration with the principal city and county. (FBI Crime in the United States).

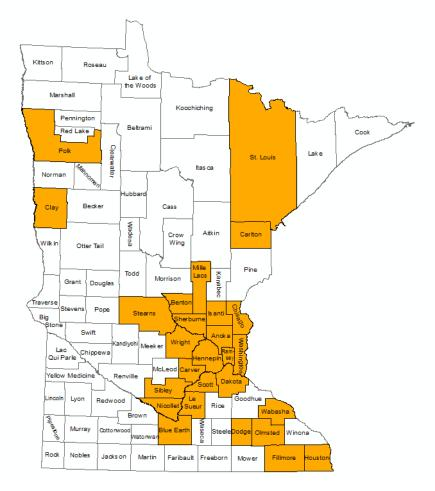
A nonmetro designation includes county law enforcement agencies that are not associated with a metro area.

Metro and nonmetro information is used to analyze and present statistical data about areas with major population centers compared with less populated areas.

The metro and nonmetro information gives a general indication of crime based on population density but does not represent data that can be applied to any one specific agency. Variations in crime are caused by a multitude of crime factors. The information presented in this section lists the numbers of specific criminal offenses reported to metro and nonmetro law enforcement agencies. For jurisdictional reasons, Capitol Security and State Patrol figures are excluded from this section of the report.

Of additional value is the ratio of metro to nonmetro crime offenses. The ratio is the number of one particular criminal offense in metro areas compared with the number of the same offense for nonmetro areas. For example, a ratio of 4:1 aggravated assaults indicates that for every 4 offenses of aggravated assault in a metro area, nonmetro areas experienced one aggravated assault.

Minnesota Uniform Crime Report-2019



Metropolitan Area Center	Counties Included
Duluth	Carlton, St. Louis
Fargo	Clay
Grand Forks	Polk
La Crosse-Onalaska	Houston
Mankato-North Mankato	Blue Earth, Nicollet
Minneapolis-St. Paul-Bloomington	Anoka, Carver, Chisago, Dakota, Hennepin, Isanti, Le Sueur, Mille Lacs,
	Ramsey, Scott, Sherburne, Sibley, Washington, Wright
Rochester	Dodge, Fillmore, Olmsted, Wabasha
St. Cloud	Benton, Stearns

 Table 6.1: Metropolitan Counties

Metro					Non-Metro			
Offense	Offenses	Cleared	Cleared $(\%)$	Offenses	Cleared	Cleared $(\%)$		
Murder	117	67	60	10	11	110		
Rape	1,974	678	34	457	252	55		
Robbery	2,776	767	28	305	134	44		
Aggravated Assault	5,440	3,086	57	1,302	999	77		
Burglary	13,044	1,776	14	2,691	532	20		
Larceny	77,354	20,916	27	12,903	4,061	31		
Motor Vehicle Theft	10,163	1,208	12	1,247	368	30		
Arson	388	62	16	74	27	36		
Human Trafficking	113	72	64	70	64	91		
Part I	111,364	28,632	26	19,059	6,448	34		
Other Assaults	22,052	11,849	54	6,033	3,871	64		
Forgery / Counterfeiting	3,885	1,071	28	942	354	38		
Fraud	18,248	3,419	19	4,310	2,398	56		
Embezzlement	161	24	15	14	7	50		
Stolen Property	1,809	1,526	84	311	239	77		
Vandalism	20,331	3,179	16	5,857	1,528	26		
Weapons	2,439	1,686	69	523	404	77		
Prostitution	162	131	81	40	31	78		
Other Sex Offenses	3,023	973	32	769	335	44		
Drug Abuse	14,728	12,931	88	5,351	4,773	89		
Gambling	33	26	79	8	6	75		
Family / Children	5,581	926	17	441	284	64		
DUI	15,636	14,199	91	4,990	4,774	96		
Liquor Laws	2,646	2,428	92	1,401	1,308	93		
Disorderly Conduct	11,352	7,864	69	3,641	2,792	77		
Vagrancy	317	265	84	25	18	72		
Other (except Traffic)	34,303	22,574	66	11,051	9,106	82		
Part II	156,706	85,071	54	45,707	32,228	71		
Curfew / Loitering (Juvenile)	251	219	87	39	38	97		
Runaways (Juvenile)	2,061	1,347	65	564	470	83		
Part II Juvenile Offenses	2,312	1,566	68	603	508	84		
Grand Total	270,382	115,269	43	65,369	39,184	60		

Table 6.2: Metro and Nonmetro Offenses and Clearances

Offense	Metro Crime Rate	Nonmetro Crime Rate	Ratio Metro:Nonmetro Offenses
Murder	3	1	11:1
Rape	45	37	4:1
Robbery	63	25	9:1
Aggravated Assault	123	106	4:1
Burglary	296	219	5:1
Larceny	1,755	1,048	6:1
Motor Vehicle Theft	231	101	8:1
Arson	9	6	5:1
Human Trafficking	3	6	2:1
Part I	2,526	1,548	6:1
Other Assaults	500	490	4:1
Forgery / Counterfeiting	88	77	4:1
Fraud	414	350	4:1
Embezzlement	4	1	12:1
Stolen Property	41	25	6:1
Vandalism	461	476	3:1
Weapons	55	42	5:1
Prostitution	4	3	4:1
Other Sex Offenses	69	62	4:1
Drug Abuse	334	435	3:1
Gambling	1	1	4:1
Family / Children	127	36	13:1
DUI	355	405	3:1
Liquor Laws	60	114	2:1
Disorderly Conduct	257	296	3:1
Vagrancy	7	2	13:1
Other (except Traffic)	778	898	3:1
Part II	$3,\!554$	3,713	3:1
Curfew / Loitering (Juvenile)	6	3	6:1
Runaways (Juvenile)	47	46	4:1
Part II Juvenile Offenses	52	49	4:1
Grand Total	6,133	5,311	4:1

Table 6.3: Metro and Nonmetro Crime Rate per 100,000 and Offense Ratio\*

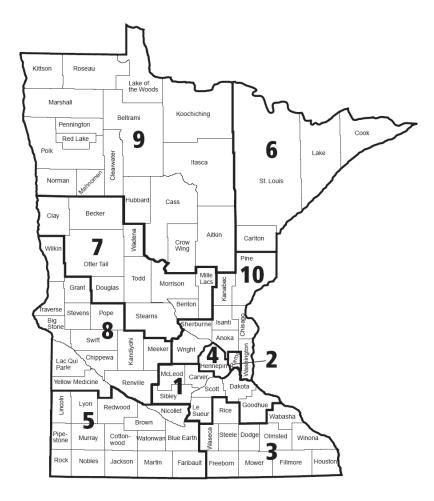
\* Ratio is determined by dividing the number of metro offenses by the number of nonmetro offenses from table 6.2.

Metro and Nonmetro stolen and recovered value is available by property type.

Metro and Nonmetro offenses are available by population group.

# CRIME OFFENSES AND ARRESTS FOR STATE JUDICIAL DISTRICTS

The judicial district breakdown of crimes and arrests within Minnesota provides another measurement of the volume of crime based on specific areas. The judicial districts evaluated are based upon the ten judicial districts in the state.



Judicial District	Violent Crime Rate	Violent Crimes	Property Crime Rate	Property Crimes
1	112	905	1,501	12,099
2	402	2,213	3,378	18,620
3	126	612	1,337	6,476
4	373	4,755	2,996	38,185
5	131	375	1,213	3,481
6	205	514	2,541	6,382
7	159	798	1,754	8,787
8	131	209	995	1,588
9	153	518	1,536	5,206
10	117	1,158	1,609	15,868

Table 7.1: Violent and Property Crimes by Judicial District

Judicial District	Part I Arrests	Part II Arrests
1	3,974	13,917
2	3,873	9,697
3	2,249	9,651
4	9,024	25,103
5	1,349	6,813
6	2,057	5,253
7	2,856	12,168
8	452	2,740
9	1,513	7,968
10	4,226	15,189
Total	31,573	108,620

Table 7.2: Arrests by Judicial District

# LAW ENFORCEMENT EMPLOYEE INFORMATION

Minnesota State Law Enforcement agencies reported a total of 15,892 sworn and civilian employees for 2019. Of that amount, 10,133 were sworn personnel and 5,759 were civilian employees.<sup>1</sup>

The average number of full time law enforcement personnel in 2019 (including sworn and civilian) amounted to 2.8 employees for each 1,000 residents of the state. The average number of sworn personnel (excluding civilian) amounted to 1.8 full-time sworn personnel per 1,000 residents. These figures represent the averages as derived from the submitted data and are not the recommended ratios for Minnesota law enforcement agencies. The average ratio of law enforcement personnel for any given community may, and does, vary according to a number of community and policing factors.

The number of Law Enforcement agencies that fail to report their Law Enforcement employee information varies from year to year. In 2015, 38 LE agencies didn't report their employee information. In 2016, 1 LE agency didn't report their employee information.

Staffing levels in 2019 and changes from the previous year were as follows:

- Sheriff's departments reported a total of 6,743 employees in 2019, which was an increase of 2 percent from the previous year 2018 with a total of 6,610.
- Police departments reported a total of 7,253 employees in 2019, which was an increase of 2.2 percent from the previous year 2018 with a total of 7,100.
- The State Patrol reported a total of 766 employees in 2019, which was a decrease of 13.5 percent from the previous year 2018 with a total of 886.
- Other zero population agencies reported a total of 1,130 employees in 2019, which was an increase of 35 percent from the previous year 2018 with a total of 837.

Of the total number of sworn personnel in 2019 (10,133), there were 8,918 males and 1,215 females. Considering the total number of civilian personnel for the same year (5,759), there were 2,582 males and 3,177 females.

Data on the number of employees by gender and agency is available for Police Department, Sheriffs, Minnesota State Patrol, and for Zero Population Agencies.

 $<sup>^{1}</sup>$ Employee counts include the number of full-time law enforcement and civilian personnel on October 31 of the reporting year.

Population Group	Population	Civilian	Sworn	Sworn per 1,000	Total	Total per 1,000
City 250,000 - 499,999	741,279	363	1,510	2.0	1,873	2.5
City 100,000 - 249,999	118,267	65	138	1.2	203	1.7
City 50,000 - 99,999	1,098,960	293	1,277	1.2	1,570	1.4
City 25,000 - 49,999	721,352	159	878	1.2	1,037	1.4
City 10,000 - 24,999	795,131	210	1,126	1.4	1,336	1.7
City 2,500 - 9,999	435,636	94	778	1.8	872	2.0
City under 2,500	148,977	9	306	2.1	315	2.1
NA	NA	34	13	NA	47	NA

Table 8.1: Police Department Employee Data

Table 8.2: Sheriff Department Employee Data

Population Group	Population	Civilian	Sworn	Sworn per 1,000	Total	Total per 1,000
Non-metro County 25,000 - 99,999	154,742	275	173	1.1	448	2.9
Non-metro County 10,000 - 24,999	303,365	667	442	1.5	1,109	3.7
Non-metro County under 10,000	$218,\!559$	418	407	1.9	825	3.8
Metro County 100,000 or over	$115,\!559$	118	146	1.3	264	2.3
Metro County 25,000 - 99,999	$539,\!424$	1,216	944	1.8	2,160	4.0
Metro County 10,000 - 24,999	216,083	584	420	1.9	1,004	4.6
Metro County under 10,000	25,094	561	372	14.8	933	37.2

 Table 8.3: Zero Population Employee Data

Agency Type	Number Civilian	Number Sworn	Total
Patrol	196	570	766
ZeroPop	497	633	1,130

# LAW ENFORCEMENT OFFICERS KILLED OR ASSAULTED

Vital information other than Uniform Crime Reporting is also collected that evaluates the number of law enforcement personnel who have been assaulted and/or killed. The data from those county (sheriff) and municipal (police) agencies reporting is collected and tabulated annually.

There were a total of 413 law enforcement officer assault incidents reported in Minnesota for 2019 with 467 officers assaulted. 379 of the assault incidents were cleared, with a clearance rate of 92%.

There were no law enforcement fatalities in 2019.

Data on officers killed or assaulted is available by incident.

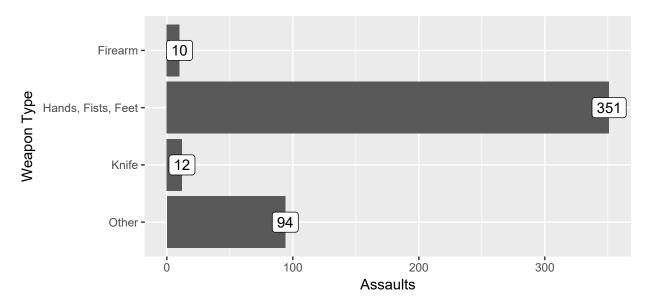


Figure 9.1: Law Enforcement Officers Killed or Assaulted By Type of Weapon

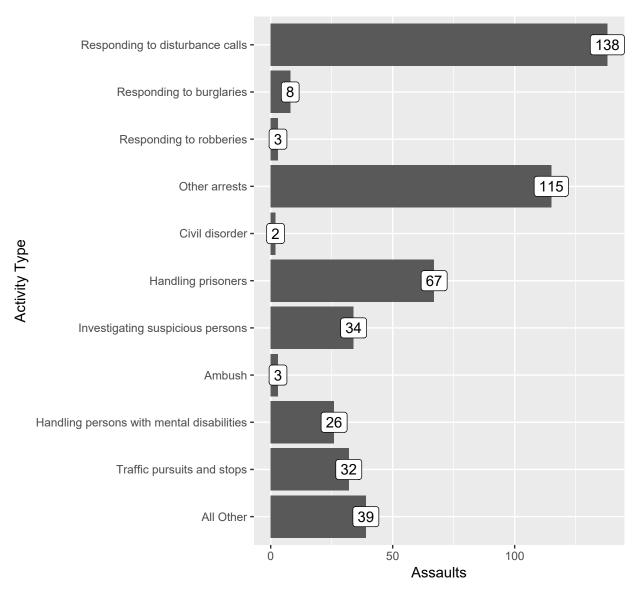


Figure 9.2: Law Enforcement Officers Killed or Assaulted By Type of Activity

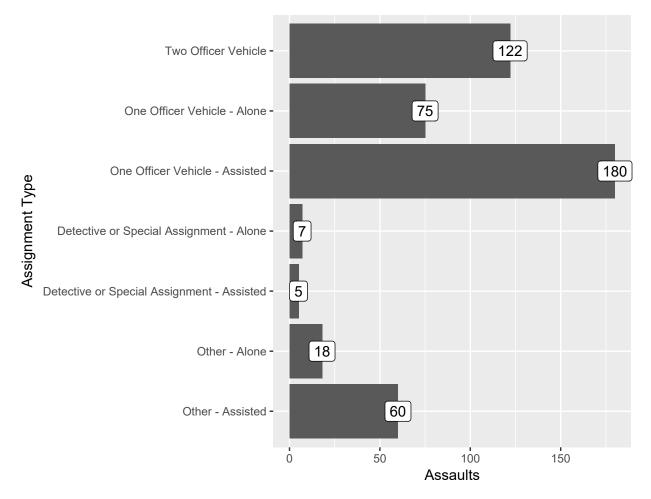


Figure 9.3: Law Enforcement Officers Killed or Assaulted By Type of Assignment

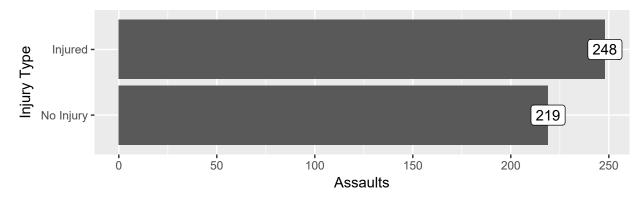


Figure 9.4: Law Enforcement Officers Killed or Assaulted By Type of Injury

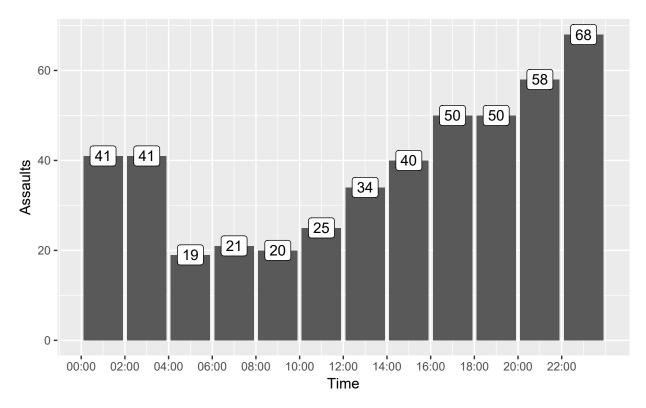


Figure 9.5: Law Enforcement Officers Killed or Assaulted By Time of Incident

# LAW ENFORCEMENT OFFICERS FIREARMS DISCHARGES, OFFICER-INVOLVED SHOOTINGS, AND USE OF FORCE

Pursuant to Minnesota State Statute 626.553, Subdivision 2, information is collected concerning firearm discharges by law enforcement officers in Mi nnesota. 1978 was the first full year that this information was available.

#### 10.1 SUMMARY

There were 41 firearms discharge incidents in 2019, with 99 shots fired. Of these, 29 incidents were in the course of duty or employment, and 12 incidents were accidental discharge.

There were 30 individuals fired at in firearms discharge in cidents. Of these:

- 11 were killed
- 8 were wounded
- 7 had a resulting injury level of "Other", meaning they were not injured as a result of the firearms discharge.

Data on firearms discharges is available by incident.

Number of Agencies Reporting Population Group Shots Fired City 250,000 - 499,999 14 2City 50,000 - 99,999 6 12City 25,000 - 49,999 526 City 10,000 - 24,999 3 6 City 2,500 - 9,999 4 4 City under 2,500 2 1 Non-metro County 25,000 - 99,999 1 1 Non-metro County 10,000 - 24,999 6 28 Metro County 25,000 - 99,999  $\mathbf{2}$ 3 2 Metro County 10,000 - 24,999 2 NA 1 1

Table 10.1: Firearms Shots Fired by Agency Population Group

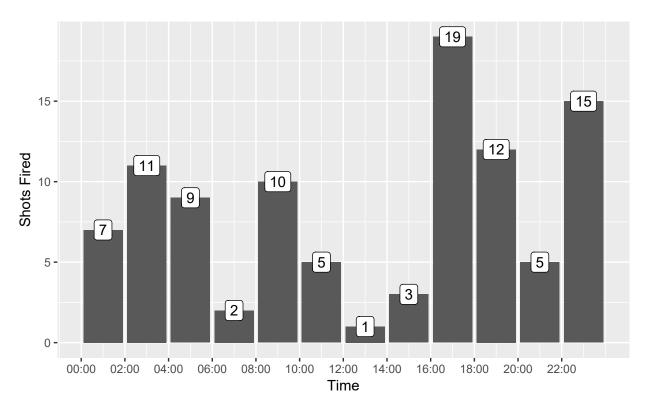


Figure 10.1: Firearms Shots Fired By Time of Day

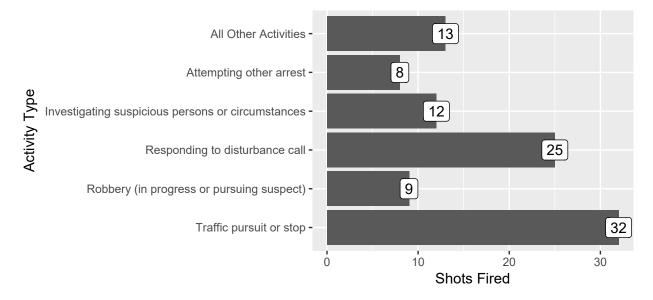


Figure 10.2: Firearms Shots Fired By Activity Type

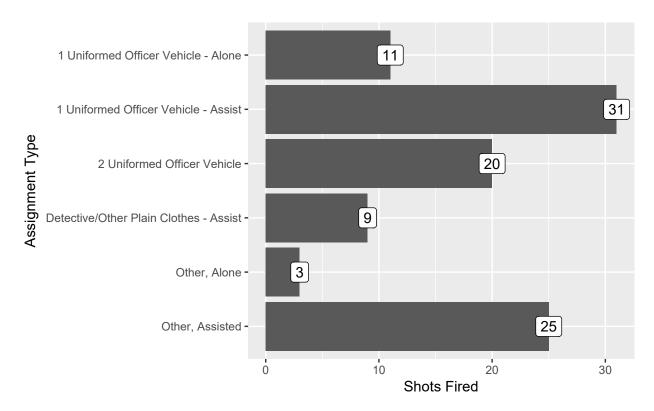
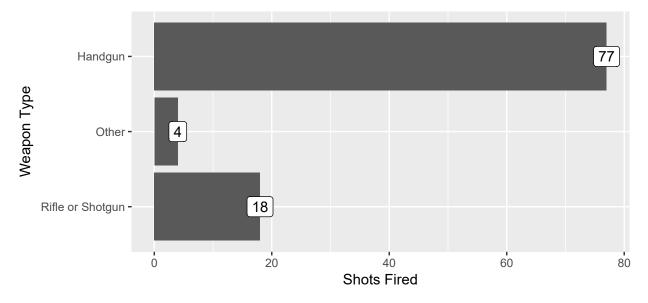
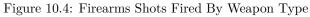


Figure 10.3: Firearms Shots Fired By Assignment Type





Minnesota Uniform Crime Report-2019

74

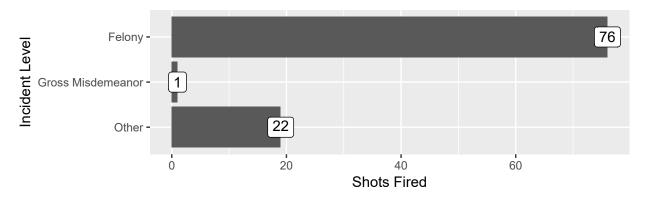


Figure 10.5: Firearms Shots Fired By Incident Level

\*Other includes accidental discharge, traffic stops, welfare checks, investigating suspicious circumstances

### 10.2 MINNESOTA USE-OF-FORCE DATA INCLUDED IN THE FBI'S NATIONAL USE-OF-FORCE DATA COLLECTION

The FBI in 2018 created a collection of data on law enforcement use-of-force incidents. Local law enforcement agencies were asked to voluntarily provide specific information about their incidents for inclusion in the national collection. 2019 was the first full year of data collection for this purpose.

The FBI created this data collection to inform the national conversation about officer use-of-force and provide an aggregate view of reported incidents and their circumstances, subjects and officers involved for better statistical analysis.

The Bureau of Criminal Apprehension supports the FBI's efforts to compile this information and encourages local agency participation in this effort. To facilitate the reporting, the BCA developed a centralized process for agencies to provide data to the BCA where it is compiled and submitted to the FBI.

The data received for 2019 represents 76.3% of Minnesota law enforcement officers, which is significantly higher than the 40.4% national total for the year.

The FBI identified three types of use-of-force incidents about which agencies are asked to report.

- When a fatality occurs to a person in connection to use-of-force by a law enforcement officer.
- When there is serious bodily injury<sup>1</sup> to a person in connection with use-of-force by a law enforcement officer.
- In the absence of either death or serious bodily injury, when a firearm is discharged by a law enforcement officer at or in a direction of a person.

The FBI requirements allow agencies to choose Pending or Unknown values for data elements when data is not known or cannot be released due to an outside agency's active investigation. Agencies are expected to amend the reports once the data becomes available.

In the figures below, Subject indicates the individual that the force was applied to.

 $<sup>^{1}</sup>$ The definition of serious bodily injury is based, in part, on 18 United States Code 2246 (4). The term "serious bodily injury' means bodily injury that involves a substantial risk of death, unconsciousness, protracted and obvious disfigurement, or protracted loss or impairment of the function of a bodily member, organ, or mental faculty."

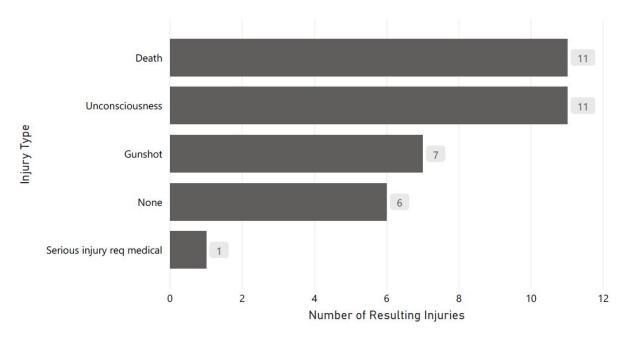


Figure 10.6: Use of Force Subject Injury

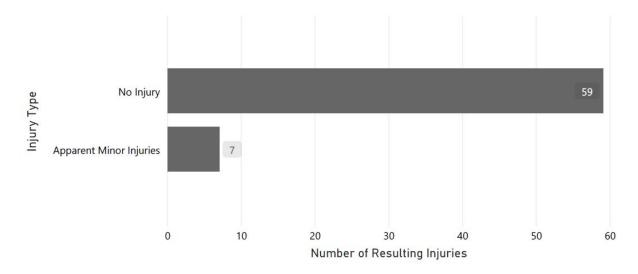


Figure 10.7: Use of Force Officer Injury

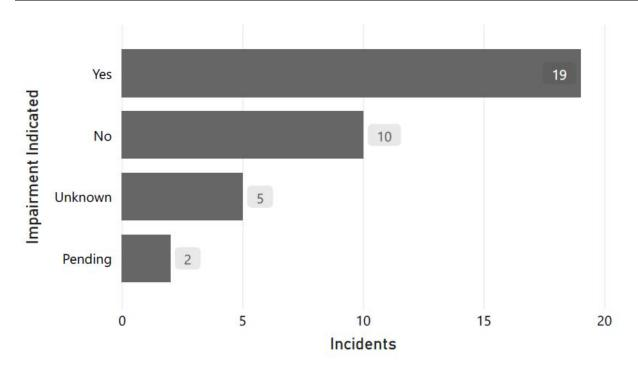


Figure 10.8: Use of Force Subject Impairment Indicated

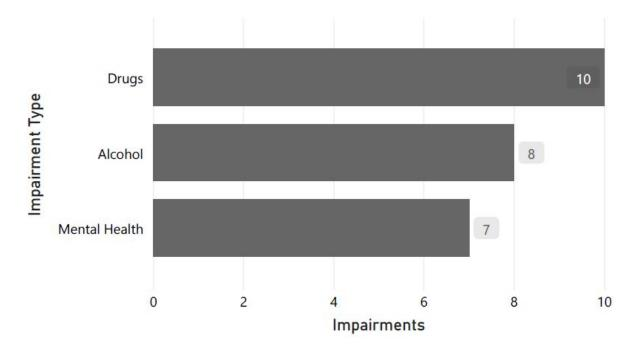


Figure 10.9: Use of Force Subject Impairment Type

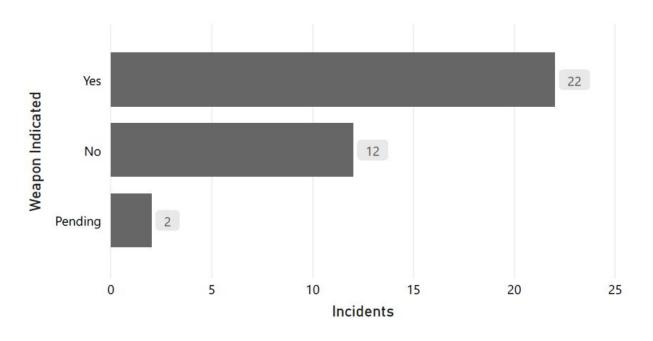
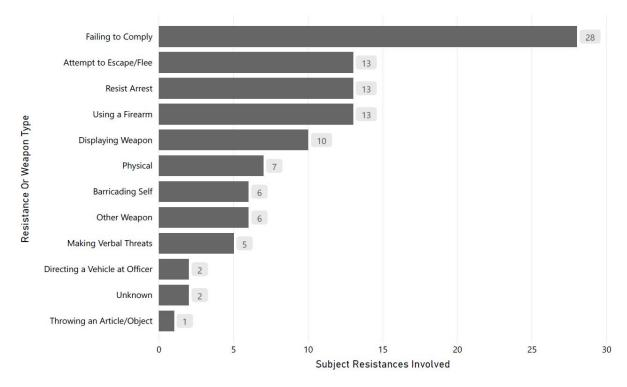
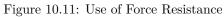


Figure 10.10: Use of Force Subject Armed





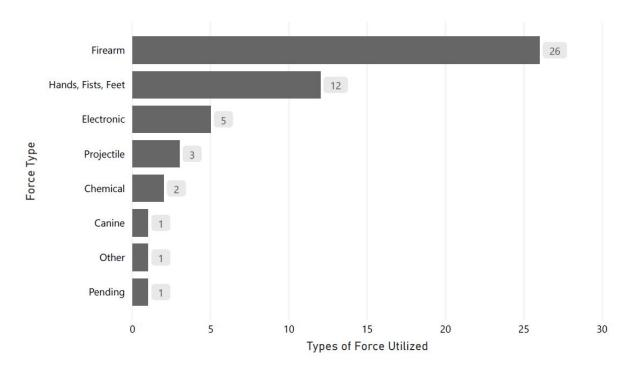


Figure 10.12: Use of Force Utilized

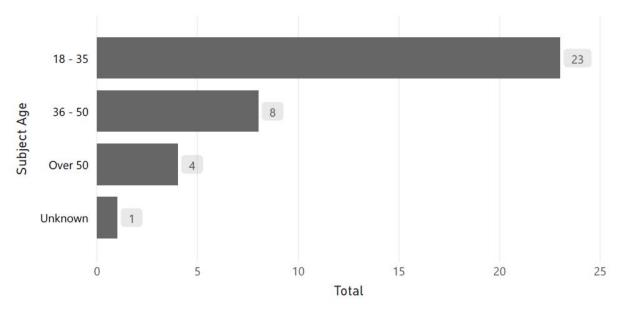


Figure 10.13: Subject Age

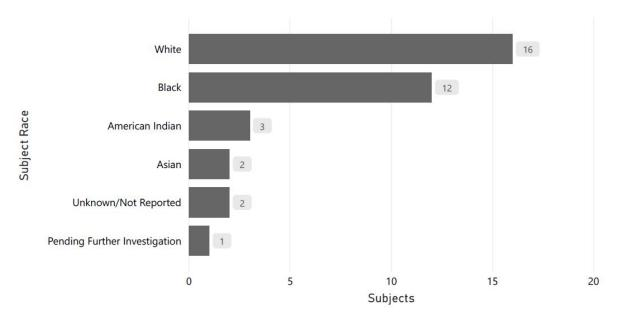


Figure 10.14: Subject Race

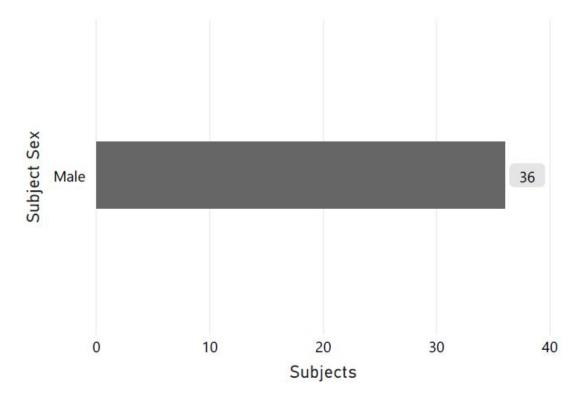


Figure 10.15: Subject Sex

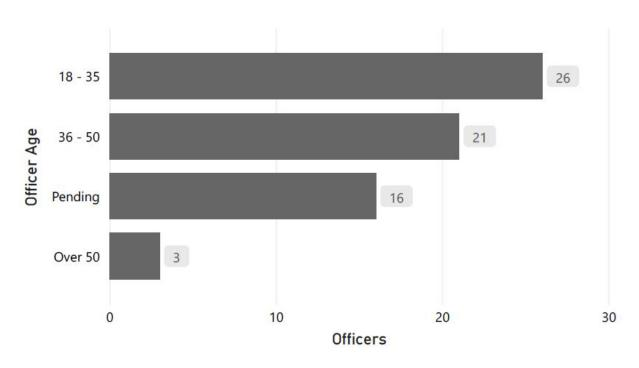


Figure 10.16: Officer Age

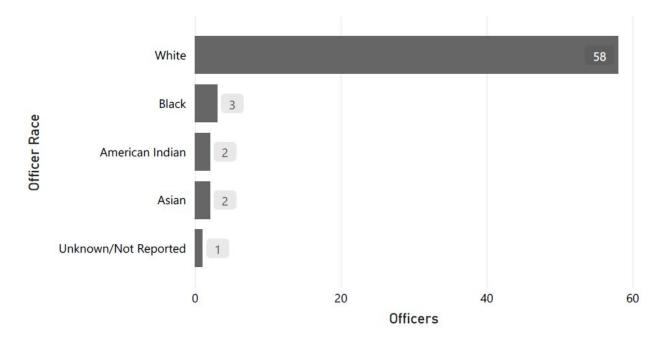


Figure 10.17: Officer Race

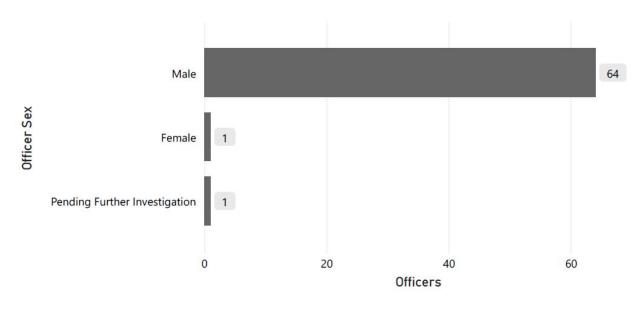


Figure 10.18: Officer Sex

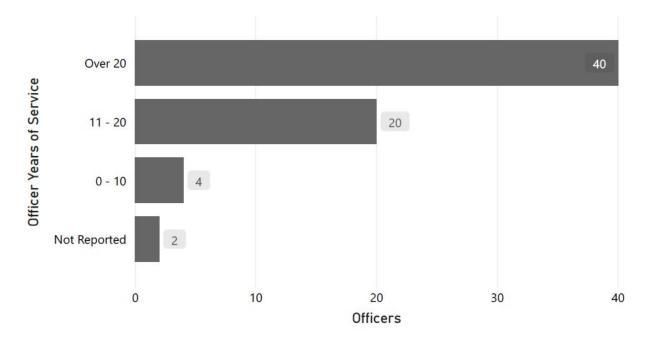


Figure 10.19: Officer Years of Service

## Chapter 11

# POLICE PURSUITS

In 1988, the Legislature passed a law that required all pursuits by peace officers to be reported to the Department of Public Safety.

#### 626.5532 PURSUIT OF FLEEING SUSPECTS BY PEACE OFFICERS.

#### Subdivision 1. Reports.

If a peace officer pursues a fleeing suspect, the officer's department head must file a notice of the incident with the commissioner of public safety within 30 days following the pursuit. A pursuit must be reported under this section if it is a pursuit by a peace officer of a motor vehicle being operated in violation of section 609.487. The notice must contain information concerning the reason for and circumstances surrounding the pursuit, including the alleged offense, the length of the pursuit in distance and time, the outcome of the pursuit, any charges filed against the suspect as a result of the pursuit, injuries and property damage resulting from the pursuit, and other information deemed relevant by the commissioner.

### 11.1 SUMMARY

There were 2,252 reported pursuit incidents in 2019. Of these, 857 resulted in some property damage, while 1,395 had no property damage reported.

For pursuits in which property damage was reported:

- 763 resulted in damage to the violator's vehicle
- 306 resulted in damage to squad cars
- 311 resulted in damage to property or other vehicles.

In 1,526 pursuits the violator driver was charged, in 468 the charge was unknown, and in 452 the driver was not charged.

Data on pursuits is available by agency.

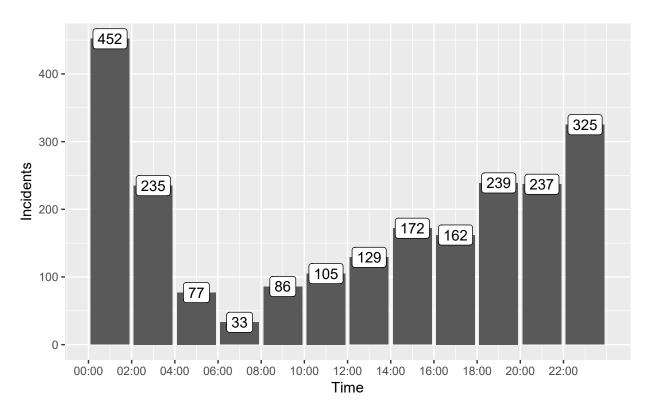
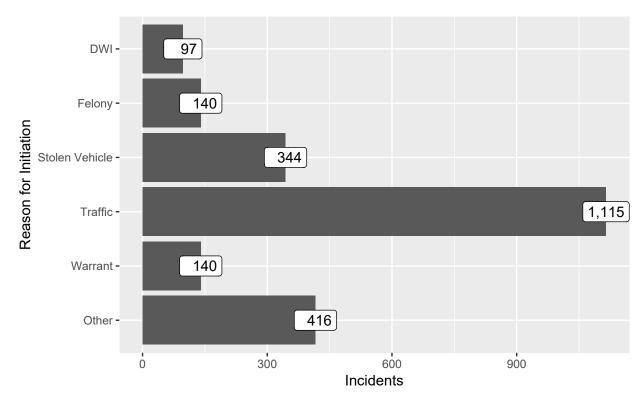
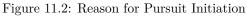


Figure 11.1: Pursuits By Time of Incident





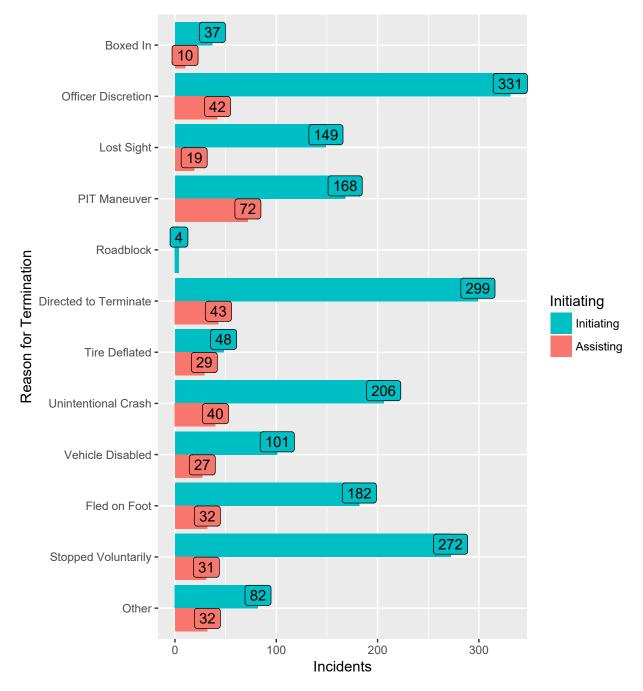


Figure 11.3: Reason for Pursuit Termination

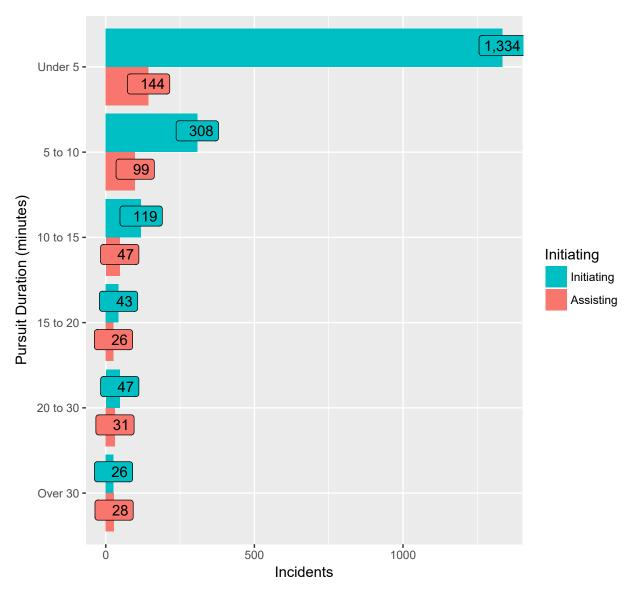


Figure 11.4: Pursuit Duration

Type of Person Involved	None	Possible	Minor	Serious	Fatal	Unknown
Driver	1,446	72	64	9	2	297
Passenger	599	34	19	5	1	71
Unrelated	31	15	5	1	0	1
4 - Unrelated Pedestrian	7	0	0	0	0	0
Total	2,083	121	88	15	3	369

Table 11.1: Injury Type for Persons Involved in or Affected by Pursuit

Table 11.2: Injury Type for Officers Involved in Pursuit

None	Possible	Minor	Serious	Fatal	Unknown
4,024	16	14	4	1	17

### Chapter 12

# BIAS MOTIVATED CRIMES

In 1988, the Legislature passed a law requiring peace officers to report any incidents which were motivated by bias. 1989 was the first full year this information was collected.

#### 626.5531 REPORTING OF CRIMES MOTIVATED BY BIAS

**Subdivision 1. Reports required.** A peace officer must report to the head of the officer's department every violation of chapter 609 or a local criminal ordinance if the officer has reason to believe, or if the victim alleges, that the offender was motivated to commit the act by the victim's race, religion, national origin, sex, age, disability, or characteristics identified as sexual orientation. The superintendent of the Bureau of Criminal Apprehension shall adopt a reporting form to be used by law enforcement agencies in making the reports required under this section. The reports must include for each incident all of the following:

- 1. the date of the offense;
- 2. the location of the offense;
- 3. whether the target of the incident is a person, private property, or public property;
- 4. the crime committed;
- 5. the type of bias and information about the offender and victim that is relevant to that bias;
- 6. any organized group involved in the incident;
- 7. the disposition of the case;
- 8. whether the determination that the offense was motivated by bias was based on the officer's reasonable belief or on the victim's allegation; and
- 9. any additional information the super- intendent deems necessary for the acquisition of accurate and relevant data.

**Subd. 2.** Use of information collected. The head of a local law enforcement agency or state law enforcement department that employs peace officers licensed under section 626.843 must file a monthly report describing crimes reported under this section with the Department of Public Safety, Bureau of Criminal Apprehension. The commissioner of public safety must summarize and analyze the information received and file an annual report with the Department of Human Rights and the legislature. The commissioner may include information in the annual report concerning any additional criminal activity motivated by bias that is not covered by this section.

### 12.1 SUMMARY

There were 146 bias incidents reported in 2019, with 161 victims and 128 offenders.

Data on bias incidents for 2019 are available by Agency.



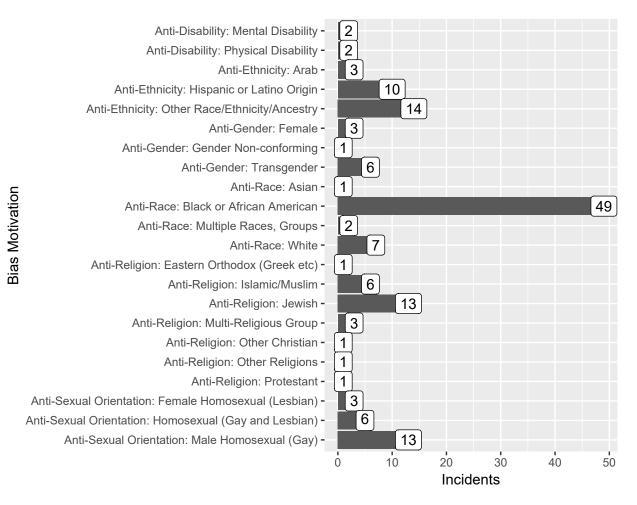


Figure 12.1: Bias Incidents by Bias Motivation Type

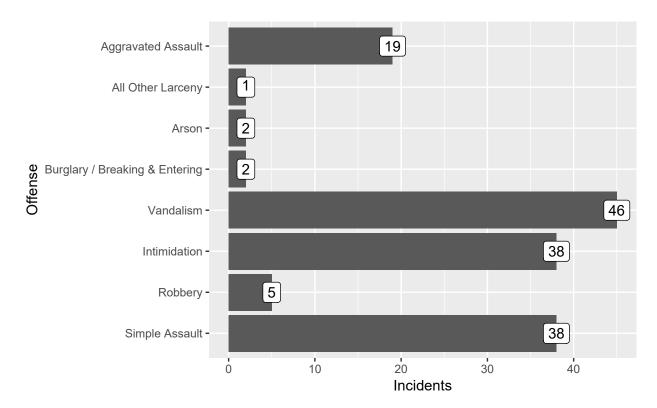


Figure 12.2: Bias Incidents by Offense Committed

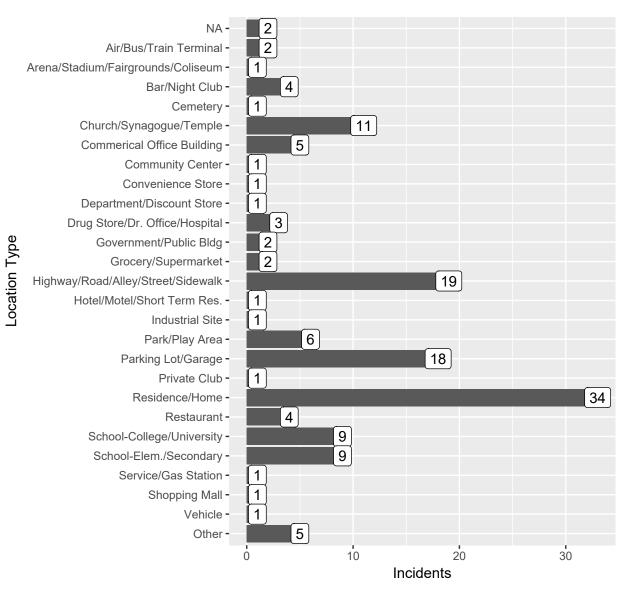


Figure 12.3: Bias Incidents by Bias Location Type

91

#### CHAPTER 12. BIAS MOTIVATED CRIMES

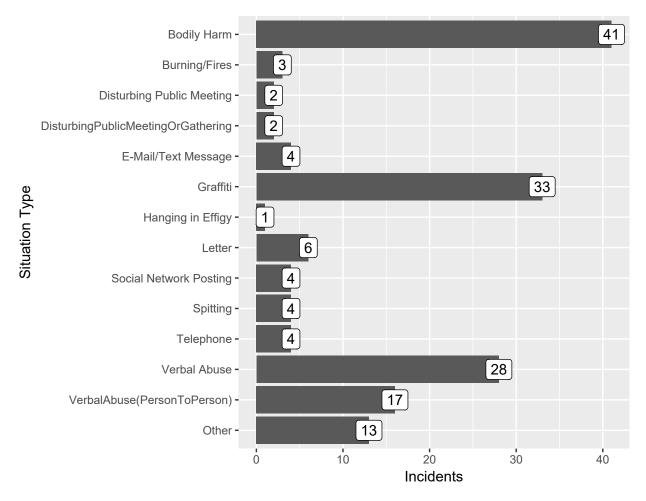


Figure 12.4: Bias Incidents by Bias Situation Type

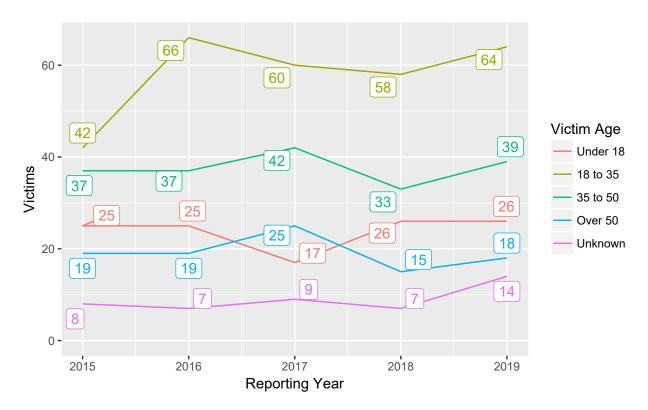


Figure 12.5: Bias Victims by Age

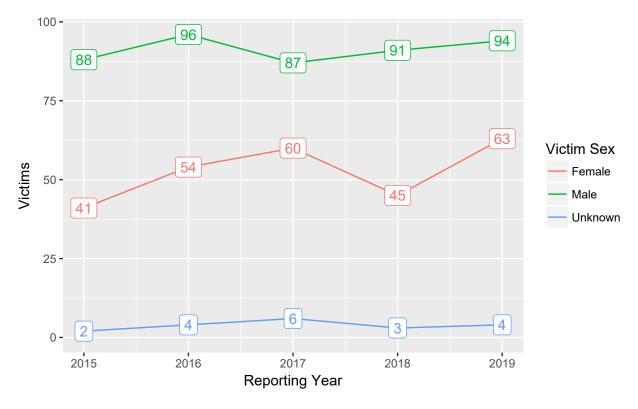


Figure 12.6: Bias Victims by Sex

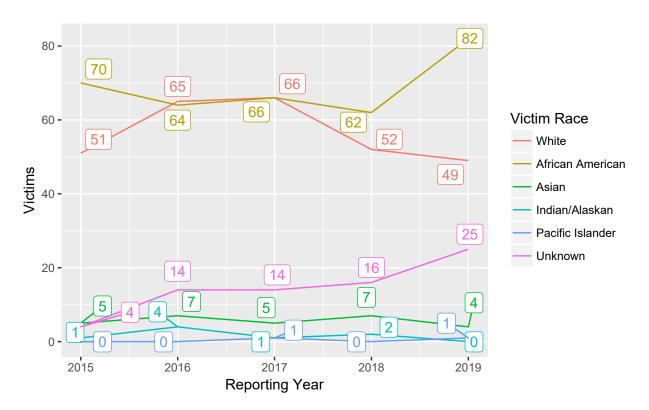


Figure 12.7: Bias Victims by Race

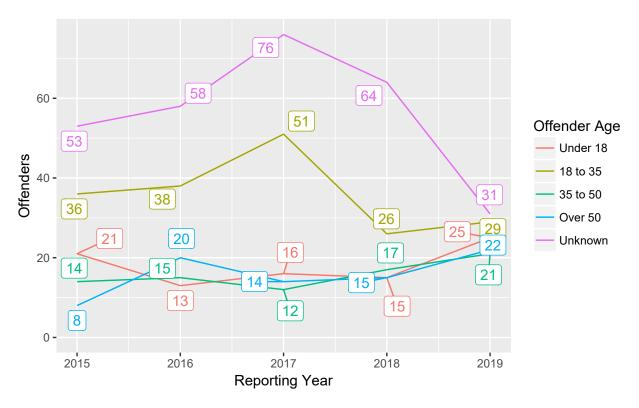


Figure 12.8: Bias Offenders by Age

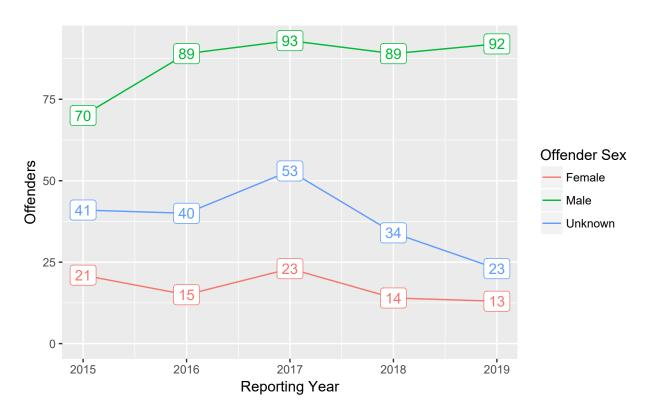


Figure 12.9: Bias Offenders by Sex

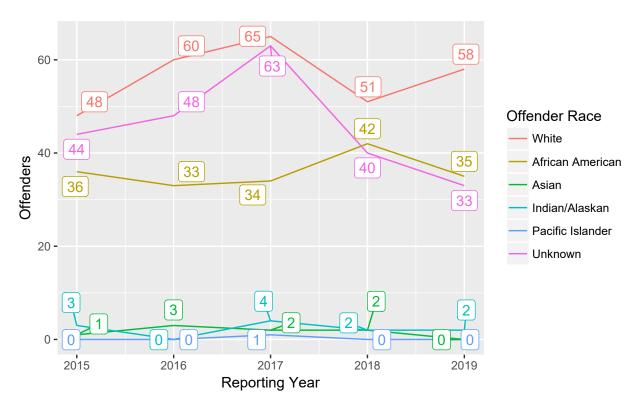


Figure 12.10: Bias Offenders by Race

### Chapter 13

# CARGO THEFT

#### Information obtained from the FBI Summary Reporting Manual

Due to the significant economic impact that cargo theft has on the United States economy and the potential for use by terrorist organizations, H.R. 3199, the "USA Patriot Improvement and Reauthorization Act of 2005," was mandated by Congress on March 9, 2006. The Act requires the Attorney General to "take the steps necessary to ensure that reports of cargo theft collected by federal, state, and local officials are reflected as a separate category in the FBI Uniform Crime Reporting system."

Cargo theft is the criminal taking of any cargo including, but not limited to, goods, chattels, money, or baggage that constitutes, in whole or in part, a commercial shipment of freight moving in commerce, from any pipeline system, railroad car, motor truck, or other vehicle, or from any tank or storage facility, station house, platform, or depot, or from any vessel or wharf, or from any aircraft, air terminal, airport, aircraft terminal or air navigation facility, or from any intermodal container, intermodal chassis, trailer, container freight station, warehouse, freight distribution facility, or freight consolidation facility. For purposes of this definition, cargo shall be deemed as moving in commerce at all points between the point of origin and the final destination, regardless of any temporary stop while awaiting transshipment or otherwise.

### 13.1 SUMMARY

Minnesota agencies reported 1 incident of Cargo Theft for 2019.

### Chapter 14

# MINNESOTA MISSING PERSONS REPORT

### 14.1 BACKGROUND

In 1984, the Minnesota Legislature enacted the "Minnesota Missing Persons' Act". This Act provides for the commissioner of Public Safety to maintain a missing children and endangered person program. This program requires the commissioner to: provide the necessary computer systems to allow for the maintaining of data on missing children and endangered persons in the Federal Bureau of Investigation's National Crime Information Center; provide a system for broadcasting information on missing children and endangered persons regionally, statewide, multistate and nationwide; and to annually compile statistical information related to missing children and endangered persons. The statute is as follows:

## Section 299C.52 MINNESOTA MISSING CHILDREN AND ENDANGERED PERSONS PROGRAM.

Subdivision 1. **Definitions.** As used in sections 299C.52 to 299C.565, the following terms have the meanings given them:

- a. "Child" means any person under the age of 18 years or any person certified or known to be mentally incompetent.
- b. "DNA" means deoxyribonucleic acid from a human biological specimen.
- c. "Endangered" means that a law enforcement official has received sufficient evidence that the missing person is at risk of physical injury or death. The following circumstances indicate that a missing person is at risk of physical injury or death:
  - 1. the person is missing as a result of a confirmed abduction or under circumstances that indicate that the person's disappearance was not voluntary;
  - 2. the person is missing under known dangerous circumstances
  - 3. the person is missing more than 30 days
  - 4. the person is under the age of 21 and at least one other factor in this paragraph is applicable
  - 5. there is evidence the person is in need of medical attention or prescription medication such that it will have a serious adverse effect on the person's health if the person does not receive the needed care or medication
  - 6. the person does not have a pattern of running away or disappearing
  - 7. the person is mentally impaired
  - 8. there is evidence that the person may have been abducted by a noncustodial parent
  - 9. the person has been the subject of past threats or acts of violence
  - 10. there is evidence the person is lost in the wilderness, backcountry, or outdoors where survival is precarious and immediate and effective investigation and search and rescue efforts are critical; or

- 11. any other factor that the law enforcement agency deems to indicate that the person may be at risk of physical injury or death, including a determination by another law enforcement agency that the person is missing and endangered.
- d. "**Missing**" means the status of a person after a law enforcement agency that has received a report of a missing person has conducted a preliminary investigation and determined that the person cannot be located.
- e. "<br/>  $\mathbf{NCIC}$  "means National Crime Information Center.

Subdivision 2. Establishment. The commissioner of public safety shall maintain a Minnesota missing children and endangered persons program within the department to enable documented information about missing Minnesota children and endangered persons to be entered into the NCIC computer.

Subdivision 3. **Computer equipment and programs.** a. The commissioner shall provide the necessary computer hardware and computer programs to enter, modify, and cancel information on missing children and endangered persons in the NCIC computer. These programs must provide for search and retrieval of information using the following identifiers: physical description, name and date of birth, name and Social Security number, name and driver's license number, vehicle license number, and vehicle identification number. The commissioner shall also provide a system for regional, statewide, multi-state, and nationwide broadcasts of information on missing children and endangered persons. These broadcasts shall be made by local law enforcement agencies where possible or, in the case of statewide or nationwide broadcasts, by the Bureau of Criminal Apprehension upon request of the local law enforcement agency.

Subdivision 4. Authority to enter or retrieve information. Only law enforcement agencies may enter missing children and endangered persons information into the NCIC computer or retrieve information from the NCIC computer.

Subdivision 5. **Statistical data.** The commissioner shall annually compile and make available statistical information on the number of missing children and endangered persons entered into the NCIC computer and, if available, information on the number located.

Subdivision 6. **Rules.** The commissioner may adopt rules in conformance with sections 299C.52 to 299C.565 to provide for the orderly collection and entry of missing children and endangered persons information and requests for retrieval of missing children and endangered persons information.

Subdivision 7. Cooperation with other agencies. The commissioner shall cooperate with other states and the NCIC in the exchange of information on missing persons.

## Section 299C.53 MISSING PERSONS REPORT; DUTIES OF COMMISSIONER AND LAW ENFORCEMENT AGENCIES.

Subdivision 1. Investigation and entry of information.

- a. A law enforcement agency shall accept without delay any report of a missing person. The law enforcement agency shall not refuse to accept a missing person report on the basis that:
  - 1. the missing person is an adult;
  - 2. the circumstances do not indicate foul play;
  - 3. the person has been missing for a short amount of time;
  - 4. the person has been missing for a long amount of time;
  - 5. there is no indication that the missing person was in the jurisdiction served by the law enforcement agency at the time of the disappearance;
  - 6. the circumstances suggest that the disappearance may be voluntary;
  - 7. the reporting person does not have personal knowledge of the facts;
  - 8. the reporting person cannot provide all of the information requested by the law enforcement agency;
  - $9. \ the reporting person lacks a familial or other relationship with the missing person; or$
  - 10. for any other reason, except in cases where the law enforcement agency has direct knowledge that the person is, in fact, not missing and the whereabouts and welfare of the person are known at the time the report is being made.

A law enforcement agency shall accept missing person reports in person. An agency may also accept reports by telephone or other electronic means to the extent the reporting is consistent with the agency's policies or practices.

b. Upon receiving a report of a person believed to be missing, a law enforcement agency shall conduct a preliminary investigation to determine whether the person is missing, and if missing, whether the person is endangered. If the person is initially determined to be missing and endangered, the agency shall immediately consult the Bureau of Criminal Apprehension during the preliminary investigation, in recognition of the fact that the first two hours are critical. If the person is determined to be missing and endangered, the agency shall immediately enter identifying and descriptive information about the person into the NCIC computer. Law enforcement agencies having direct access to the NCIC computer shall enter and retrieve the data directly and shall cooperate in the entry and retrieval of data on behalf of law enforcement agencies which do not have direct access to the systems.

Subdivision 2. Location of missing person. As soon as is practically possible after a missing person is located, the law enforcement agency which located or returned the missing person shall notify the law enforcement agency having jurisdiction over the investigation, and that agency shall cancel the entry from the NCIC computer.

Subdivision 3. **Missing and endangered persons.** If the Bureau of Criminal Apprehension receives a report from a law enforcement agency indicating that a person is missing and endangered, the superintendent may assist the law enforcement agency in conducting the preliminary investigation, offer resources, and assist the agency in helping implement the investigation policy with particular attention to the need for immediate action. The law enforcement agency shall promptly notify all appropriate law enforcement agencies in the state and, if deemed appropriate, law enforcement agencies in adjacent states or jurisdictions of any information that may aid in the prompt location and safe return of a missing or endangered person.

Subdivision 4. Federal requirements. In addition to the provisions of sections 299C.51 to 299C.565, the law enforcement agency and the Bureau of Criminal Apprehension shall comply with requirements provided in federal law on reporting and investigating missing children cases. For purposes of this subdivision, the definition of "child," "children," or "minor" shall be determined in accordance with the applicable federal law.

### 14.2 GOALS AND OBJECTIVES

The primary goal of the "Minnesota Missing Children and Endangered Persons Program" is to assist in locating children and endangered persons reported missing in the shortest possible time thus ensuring their safe return by: requiring investigative action by law enforcement agencies; by requiring the entry of data on the missing child or endangered person; and by requiring an annual compilation of statistical information for evaluation of the missing children and endangered person problem in Minnesota.

The following table reflects the information directly from the Federal Bureau of Investigation's, National Crime Information Center'sfile for Minnesota.

As of December 31, 2019 there were 627 active missing person records in the FBI/NCIC system in Minnesota.

There were 10,521 missing person records entered and 10,445 cancelled in 2019, with an average of 589 records active.

Month	Active	Entered	Cancelled
January	529	790	812
February	533	581	577
March	537	782	778
April	553	869	853
May	578	1,044	1,019
June	637	1,031	972
July	583	926	980
August	631	920	872
September	613	1,005	1,023
October	615	923	921
November	628	852	839
December	627	798	799
Total		10,521	10,445

Table 14.1: Missing Person Totals by Month

Table 14.2: Totals for Juveniles and Adults by Record Type <sup>1</sup>

	17 and	d Under	18 an	d Over	Т	otal
Record Type	Entered	Cancelled	Entered	Cancelled	Entered	Cancelled
Juvenile	7615	7489	26	96	7641	7585
Endangered	33	38	285	281	318	319
Involuntary	5	5	27	34	32	39
Disability	9	9	557	556	566	565
Catastrophe	0	0	1	1	1	1
Other	163	160	1800	1776	1963	1936
Total	7825	7701	2696	2744	10521	10445

Race	Female	Male	Total
Asian	189	156	345
African American	1,979	2,095	4,074
Indian/Alaskan	614	404	1,018
White	2,183	2,364	4,547
Unknown	265	272	537
Total	5,230	5,291	10,521

Table 14.3: Missing Persons Entered by Sex and Race

Endangered - Used to enter a person who is missing under circumstances indicating that his/her physical safety is in danger.

Involuntary - Used to enter a person who is missing under circumstances indicating that hte disappearance was not voluntary. Disability - Used to enter a person of proven physical or mental disability, thereby subjecting himself/herself or others to personal and immediate danger.

 $<sup>^{1}</sup>$ Juvenile - Used to enter a person who is missing and un-emancipated as defined by the laws of his/her own state and does not meet any of the entry criteria in the other record types listed.

Catastrope victim - Used to enter a person who is missing after a catastrophe or natural disaster, such as tornado or plane crash.

### Chapter 15

# COUNTY AND MUNICIPAL OFFENSE INFORMATION

County and municipal law enforcement offenses, clearances, percent cleared and crime rate for 2019 is available by county totals xls, pdf and individual agencies xls, pdf. Data on offense trends is available by agency xls. For statewide offenses, clearances, percent cleared and crime rate, see table 4.8.

## Appendix A

# **GLOSSARY OF TERMS**

ADULT - For Minnesota Uniform Crime Report purposes, a person 18 years of age or older.

**ARREST RATE** - The number of arrests reported for Part I and Part II offenses for each unit of population, generally per 100,000 persons. Arrest rates are computed in the same manner as crime rates.

**CLEARANCE RATE** - The clearances reported for the year divided by the offenses reported for the year. Clearances that an agency reports in the calendar year may pertain to offenses that occurred in previous years. Therefore an agency could have more clearances than offenses for the year.

**CLEARED BY ARREST** - An offense is cleared by arrest, or solved for crime reporting purposes, when at least one person is (1) arrested, or (2) charged with the commission of the offense, and (3) turned over to the court for prosecution (whether following arrest, court summons, or police notice). Although it makes no physical arrest, an agency can claim an offense is cleared by arrest when the offender is a person under 18 years of age and is cited to appear in juvenile court or before other juvenile authorities.

COUNTY - Subdivisions of state, each with its own government which includes a sheriff's department.

**CRIME FACTORS** - Conditions which affect the amount and type of crime that occurs in a geographical area.

**CRIME INDEX** - The total number of ten major offenses used to measure the extent, fluctuation and distribution of a crime in a given geographical area. Crime classifications used in the index are: Murder, Forcible Rape, Robbery, Aggravated Assault, Human Trafficking – Commercial Sex Acts, Human Trafficking – Involuntary Servitude, Burglary, Larceny, Motor Vehicle Theft, and Arson. Each of these offenses is referred to as an "Index Offense".

**CRIME RATE** - The number of index offenses reported for each unit of population, generally per 100,000 persons. Crime rates are computed for communities with varying populations by dividing the number of Index Crimes by the population and multiplying the answer by 100,000. (Example: 500 Index Offenses divided by 10,000 population times 100,000 = 5,000 Crime Rate).

**EXCEPTIONAL CLEARANCE** - In certain situations, law enforcement is not able to follow the three steps outlined under "Cleared by Arrest" to clear offenses known to them. Often they have exhausted all leads to clear a case. If agencies can answer all of the following questions in the affirmative, they can clear the offense exceptionally for the purpose of reporting to UCR.

- 1. Has the investigation definitely established the identity of the offender?
- 2. Is there enough information to support an arrest, charge, and turning over to the court for prosecution?
- 3. Is the exact location of the offender known so that the subject could be taken into custody now?
- 4. Is there some reason outside law enforcement control that precludes arresting, charging, and prosecuting the offender?

JUVENILE - For Minnesota Uniform Crime Report purposes, a person under the age of 18.

**PART I OFFENSES** - One of two main categories of crime used for crime reporting purposes. Part I offenses are by their nature more serious and/or occur frequently. The monthly tabulation of Part I offenses provides a count of "offenses known".

**PART II OFFENSES** – One of two main categories of crime classes used for crime reporting purposes. Part II offenses are generally less serious in nature. Monthly tabulations of Part II offenses are included in Minnesota's crime book.

**POPULATION FIGURES** - To compile the population estimates, the FBI UCR Program obtained city/town and county decennial population counts for the past five years population estimates from the U.S. Census Bureau. The UCR staff computed individual rates of growth from one year to the next for every city/town and county. Each agency's rates of growth were averaged; that average was then applied and added to last year's census population figure to derive the current population estimates.

**PROPERTY CRIME** - Consists of Burglary, Larceny, Motor Vehicle Theft, and Arson.

**VIOLENT CRIME** - Consists of Murder, Rape, Robbery, Aggravated Assault, Human Trafficking – Commercial Sex Acts and Human Trafficking – Involuntary Servitude.