This document is made available electronically by the Minnesota Legislative Reference Library as part of an ongoing digital archiving project. http://www.leg.state.mn.us/lrl/lrl.asp

## MINNESOTA

### **BOARD OF ACCOUNTANCY**









# 2018 BIENNIAL 2020 REPORT

## CONTENTS

SECTION	PAGE
Executive Summary	3-5
Board Members	6-7
Meetings & Hours	6-7
Board Staff	8
Budget	9
Adopted and Proposed Board Rules	10
License and Permit Summary	11
Examination Statistics	12-13
Licensure Statistics	14-15
Certification by Examination	14
Licensure by Reciprocity	15
Certification by Grade Transfer	15
Enforcement	16-18
Allegations	16
Remedies	16
Public Orders Issued	17-18
Appendix:	
Detail of Examination and Licensure Statistics	40.00
by State and by Each Year of the Biennium	19-23



## **EXECUTIVE SUMMARY**



### ABOUT THE BOARD

The Board was created April 22, 1909, to regulate the practice of public accounting. The Board is responsible for protecting Minnesota citizens and ensuring that persons engaged in the practice of public accounting meet and maintain the qualifications and standards necessary to competently practice the profession.

### MISSION

The Board serves the public through the regulation, licensure, and enforcement of Minnesota laws, statutes, rules, and standards related to the practice of public accounting.

### **BOARD MEMBERSHIP**

The full Board consists of 9 members appointed by the Governor to four-year terms.

- 7 Certified Public Accountants
- 2 Public Members

### COMMITTEES

Committees facilitate the timely and efficient completion of the work before the Board. The following are standing committees:

- Executive Committee
- Exam and Credential
- Firm Credential and Peer Review
- Complaint Committee

Committees make recommendations to the full Board. All Board and Committee meetings, except Complaint Committee, are open to the

public. The meeting schedule is posted on the Board's website or can be obtained by contacting the Board office.

### BUDGET

The Board collects application and licensure fees, which are deposited in the state's General Fund. Fees are set in statute to cover the Board's direct and indirect costs. The budget is comprised of appropriations from the General Fund.

### **ENFORCEMENT**

The Board investigated and closed 1,057 cases alleging violations of the Board's statutes and rules and revoked 770 certificates (767 for failure to renew). A total of 1,044 new complaint cases were opened.

### CPA CERTIFICATES

The Board evaluates the credentials of individuals for CPA cerification to determine whether they meet the education, examination and experience requirements set forth in statute and rule. During the 2018-2020 biennium, the Board evaluated 1,050 applications for certification.

Board staff received and processed 250 verification requests from examinees and certificate holders. These Minnesota CPAs are typically applying for licensure or certification in another state. Their exam and license credentials must be verified and any disciplinary history reviewed. In addition, the

### **EXECUTIVE SUMMARY, CONTINUED**



Board provided 55 letters of good standing to licensees. Prospective employers, professional societies, and other entities sometimes require such letters from licensees before making job offers or approving membership.

### CPA FIRM PERMITS

The Board also evaluates applications for CPA firm permits.

Firm permits are issued to sole proprietors, partnerships, corporations, limited liability companies (LLCs) and limited liability partnerships (LLPs) who meet the statute and rule requirements. The Board evaluated 155 applications for firm permits during the biennium.

### RENEWALS

All CPA certificates, Registered Accounting Practitioner (RAP), and firm permits expire annually on December 31.

In the current biennium, staff processed a total of 33,511 individual and 3,135 firm renewals.

	NUMBER RENEWED			
YEAR	Individuals	Firms		
	(CPA and RAP)	(CPA and RAP)		
FY 2019	16,961	1,589		
FY 2020	16,550	1,546		

## CONTINUING EDUCATION AUDITS

Each year, the Board audits a percentage of its licensees to determine if they are in compliance with the continuing education requirements. These individuals must submit supporting documentation for each of the courses and activities they reported.

Individuals not adhering to the continuing education requirements are subject to non-compliance fees for each month they are out of compliance and may be subject to disciplinary action.

### **OUTREACH**

The Board's outreach program provides information to Minnesota citizens, legislators, other state agencies, schools, professional societies and the national council. The Board uses its website, email newsletter, and social media as further outreach channels.

## RULE AND STATUTE CHANGES

In 2018, the Legislature passed changes to Minnesota Statute 326A that

- Allow enforcement against individuals within two years of their license expiration for rule/statute violations while licensed.
- Allow a CPA 55 years of age or older holding an Active or Inactive status license in good standing or who was granted exempt status by the Board would be allowed to request "retired" status if they declare they are retired in all jurisdictions from the practice of public accounting.

- Eliminate the Board portion (\$40) of Uniform CPA Examination fee for exam applicants, reducing a barrier to entry into the profession.
- Clarify the definition of "attest"

In January 2020, the Board adopted rule changes that better aligned Board requirements and procedures to those of licensure test administrators and removed various obsolete or unnecessary reporting requirements. These changes further reduced barriers to entry into the profession and licensure renewal without impacting public safety.

### STRATEGIC PLANNING

The Board's strategic plan addressed technological changes, changes in education and examination of licensee candidates, the changing needs of the public, enhanced enforcement/public protection, changes in the education and business environment impacting licensees and potential licensees, and issues of diversity and public accountability.

### NATIONAL ORGANIZATIONS

The National Association of State Boards of Accountancy (NASBA) is dedicated to the advancement of public accounting and enhances the effectiveness of the state boards of accountancy. NASBA participates in the development of the

professional examination used for licensure. Each examination ques-



tion is developed and tested over several exam administrations in order to create valid and reliable, psychometrically defensible examinations should the states be challenged. NASBA also facilitates professional mobility and promotes uniformity of the U.S. licensure processes and helps protect the public health, safety and welfare by leading the regulation of the profession. Minnesota is a voting

member and active participant of NASBA which is made up of 55 licensing jurisdictions.

During the Biennium, Sharon Jensen, CPA, current Board Chair, was elected to serve as a Director-at-Large on the NASBA Board.

The American Institute of Certified Public



Accountants (AICPA) is the national professional organization for CPAs. The AICPA participates in the development of the professional examinations used for licensure. The AICPA Code of Professional Conduct is incorporated by reference in the Board Statutes and Rules.

## OPERATIONS UNDER COVID-19

During the period from February 2020 to the end of the biennium, the COVID-19 outbreak had numerous impacts on Board operations, including most significantly the cancellation by NASBA of all CPA examinations during that time frame.

The Board continued to meet, primarily remotely, and in accordance with pandemic requirements under Open Meeting Law (Chapter 13D) and Emergency Executive Orders. Board staff also continued to fulfill their duties, working in a hybrid remote/in-office model, in accordance with Emergency Executive Orders and the framework of the Preparedness Plan the Board submitted to Minnesota Management and Budget (MMB).

## **BOARD MEMBERS**



In performing their duties, Board members spent a total of 2,031 hours. That total includes attendance at Board meetings, review of applicant credentials, enforcement, education, legislation, and representation of Minnesota on national committees.

### NUMBER OF MEETINGS

Full Board: 16 Executive: 17

Complaint: 16 Exam and Credentialing: 13

Firm Credential and Peer Review: 13




SHARON JENSEN, CPA BOARD CHAIR SAVAGE, MN

**Appointed:** 1/19/2010 **Reappointed:** 7/1/2018 **Term Ends:** 1/3/2022

### **CURRENT COMMITTEES:**

Executive (Chair)Firm Credential and Peer Review

**Total Hours:** 671.25



CHARLES SELCER, CPA BOARD VICE CHAIR MINNEAPOLIS, MN

**Appointed:** 3/17/2015 **Reappointed:** 7/2/2019 **Term Ends:** 1/2/2023

### **CURRENT COMMITTEES:**

ExecutiveComplaint

Examination and Credentialing

**Total Hours: 130** 



CHAS MCELROY, CPA

BOARD SECRETARY/ TREASURER

ST. LOUIS PARK, MN Appointed: 7/1/2018 Term Ends: 1/4/2021

### **CURRENT COMMITTEES:**

Executive

Complaint

Firm Credential and Peer Review

Total Hours: 275.5



AMANDA GUANZINI, CPA LINO LAKES, MN

**Appointed:** 6/24/2020 **Term Ends**: 1/1/2024

### **CURRENT COMMITTEES:**

Firm Credential and Peer Review

**Total Hours:** 2.75 **Replaced:** Chris Omdahl, CPA

74.25 hours)



GREGORY STEINER, CPA
WHITE BEAR LAKE, MN

**Appointed:** 6/1/2011 **Reappointed:** 7/2/2019 **Term Ends:** 1/2/2023

### **CURRENT COMMITTEES:**

Complaint (Chair)

Examination and Credentialing

Total Hours: 323.5



LANCE RADZIEJ, CPA CHASKA, MN

**Appointed:** 6/29/2016 **Reappointed:** 7/6/2020 **Term Ends:** 1/1/2024

### **CURRENT COMMITTEES:**

Examination and Credentialing

**Total Hours: 165.25** 



GODSON SOWAH, CPA ST. LOUIS PARK, MN

**Appointed:** 6/18/2017 **Reappointed:** 7/6/2020 **Term Ends:** 1/1/2024

### **CURRENT COMMITTEES:**

Examination and Credentialing (Chair)

**Total Hours: 185** 



SCOTT VAN BINSBERGEN, PUBLIC MEMBER MONTEVIDEO, MN

**Appointed:** 10/11/2010 **Reappointed:** 1/2/2019 **Term Ends:** 1/2/2023

### **CURRENT COMMITTEES:**

Firm Credential and Peer Review (Chair)

**Total Hours:** 54.5



ALAN WILENSKY, PUBLIC MEMBER MINNEAPOLIS, MN

**Appointed:** 3/17/2015 **Reappointed:** 7/1/2019 **Term Ends:** 1/2/2023

### **CURRENT COMMITTEES:**

Examination and Credentialing

**Total Hours: 149** 

## **BOARD STAFF**



When fully staffed, the Board's Executive Director leads five full-time employees, who handle applications for individual licensure and firm permits, issue initial licenses and permits, investigate complaints, and interface daily with the public.

In addition to this work, staff also process individual license and firm renewals. In this biennium, staff renewed an average of 16,807 individual licenses and 1,633 firm permits each year.

### INDIVIDUALS EMPLOYED IN THE BIENNIUM

NAME	JOB CLASSIFICATION	STATUS	START DATE	END DATE
Eschbach, Jamie	State Program Administrator - Intermediate	FT	5/18/2020	
Johnson, Doreen	Executive Director	PT	4/1/2004	
Nordin, J'Nell	Office and Administrative Specialist - Intermediate	FT	12/1/2017	
Oehrlein, Vicky	Office and Administrative Specialist - Intermediate	FT	8/22/2003	
Salmela, Holly	State Program Administrator	FT	8/10/2012	
VACANT	Information Officer 3	FT		
	FORMER STAFF			
Datko, Sara	State Program Administrator - Intermediate	FT	3/16/2015	11/1/2019
Moua, Crystal	Student Worker	Temp	3/11/2020	3/27/2020
Weiss, Kay	Information Officer 3	FT	2/4/2015	9/9/2019

## BUDGET

Other costs



The Board generates non-dedicated revenue from application fees, license fees and fines for the state's General Fund. The fees are set by statute to cover all direct and indirect costs for the Board. In order to conduct business, the Board receives appropriations from the state's General Fund.

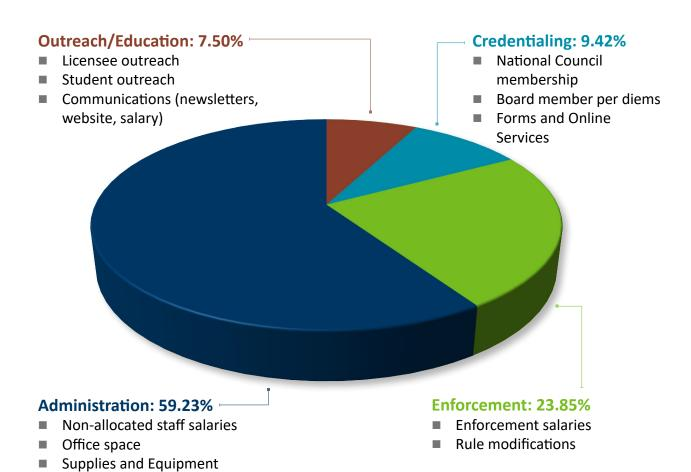
### FISCAL YEAR 2019

Appropriations: \$649,000 Revenue: \$1,834,874

### FISCAL YEAR 2020

Appropriations: \$694,000 Revenue: \$1,719,772

### EXPENDITURES BY BUDGET TYPE



# ADOPTED AND PROPOSED BOARD RULES



The Board adopted one rule package during the biennium: R-4582 Examination and Housekeeping. The Notice of Adoption was published in the State Register (44 SR 763), and the rules were effective January 6, 2020.

https://mn.gov/admin/assets/SR44\_27%20-%20Accessible\_tcm36-414541.pdf

### **EXAMINATION REQUIREMENTS**

The National Association of State Boards of Accountancy has updated its examination policies to eliminate examination windows and allow applicants who fail an examination section to retake the examination whenever they choose. The rule changes allow for maximum flexibility to the regulated parties and to the Board by allowing exam candidates to take advantage of changes to examination policies.

Additionally, the American Institute of Certified Public Accountants ("AICPA") owns the examination on professional ethics required by the Board for licensure. The Board's rules previously stated that a grade of 75% correct is required to successfully complete the exam. However, the passing score required by the AICPA is 90%. The rule changes correctly identify the passing score and eliminate confusion for applicants.

### CHANGES OF ADDRESS

The first modification to this rule eliminated the requirement for licensees and registrants to provide the Board with a facsimile number, an outdated technology that the Board does use to communicate with its licensees or registrants. Therefore, it was unnecessary for the Board to collect this information.

The second modification clarified that licensees or registrants must provide a physical, not merely a post office box address, so that various documents, including but not limited to final orders, may be served. Participants in the address confidentiality program established under Minnesota Statutes, chapter 5B are exempt.

Third, the requirement that individuals granted exempt status (they no longer hold their Minnesota license) notify the Board of address changes has been removed. As the Board has no need to contact individuals once they are in exempt status, the requirement was unnecessary.

### NON-CPA FIRM OWNERS

The revised rule eliminated the requirement that individual non-CPA owners state their percent ownership in the firm each year. As the firm itself must already affirm at the time of permit renewal that they are majority CPA owned, requiring individual CPA owners to state their specific ownership percentage was both redundant and unnecessary.

Finally, the rule changes eliminated obsolete, unnecessary, or duplicative rule language.

# LICENSE AND PERMIT SUMMARY



### INITIAL APPLICATIONS

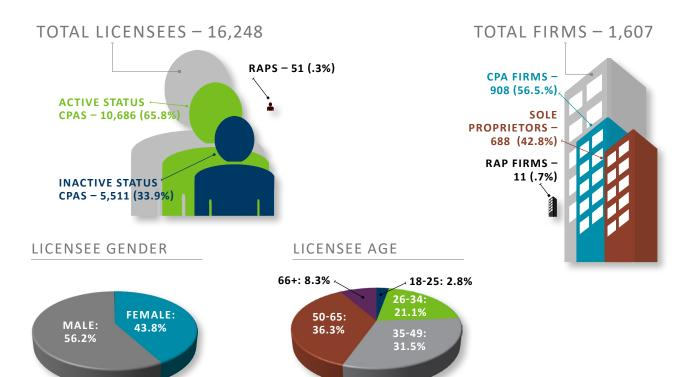
During the biennium, the Board issued 1,050 new individual licenses and 155 new firm permits. Business days from "Completed Application Received" to "License Issued": **12.1**Business days from "Completed Application Received" to "Permit Issued": **16.0** 

### RENEWALS

Additionally, the Board renewed an average of 1,568 firm permits and 16,756 individual licenses and registrations each year of the biennium.

Business days from "Online Renewal Received\*\*" to "License/Permit Renewed": **1.2**\*\*Active, Inactive, and Sole Proprietors who elect/are eligible to renew online. 89.1% of all renewals are processed online.

As of the end of the biennium, June 30, 2020, a total of 16,807 individuals held CPA certificates or RAP registrations and 1,633 CPA and RAP firms held firm permits. The figures below graphically represent the comparable size of the licensee/registrant categories and the firm categories. Gender and age breakdowns of licensees are also provided.



## **EXAMINATION STATISTICS**



Those seeking CPA licensure apply to the Board following successful completion of all four sections of the Uniform Certified Public Accountant Examination (the "CPA exam").

Summary statistics regarding the performance of examinees based on residency, age, and gender are provided below. Detailed statistics by state and by year are provided in the appendix. In March 2020 until the end of the biennium, examinations were canceled by NASBA due to COVID-19.



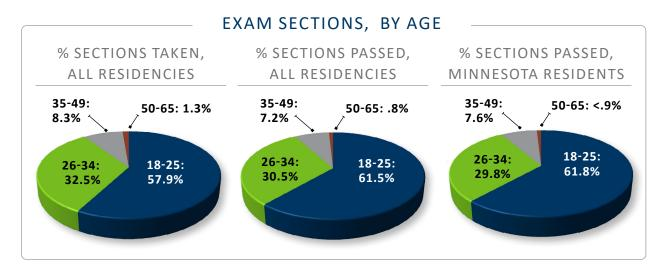
### SUMMARY STATISTICS

CPA examinees must retake any section of the Exam for which they do not receive a passing grade. During the biennium, a total of 6,152 sections of the CPA exam were taken by those who sat for the exam as a "Minnesota candidate." Of these, 5,605 were taken by Minnesota residents and 547 were taken by non-Minnesota residents (526 from other U.S. states; 21 from foreign countries).

### PASS RATES

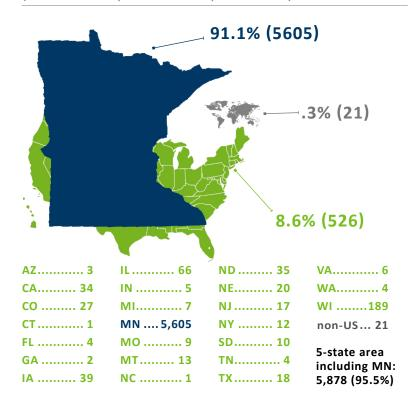
- All residencies: 56.9% (3,501/6,152)Minnesota only: 57.2% (3,206/5,605)
- Females: 61.5% (1,356/2,206)Male: 54.4% (2,145/3,946)
- Non-Minnesota: **53.9**% (295/547)

See Gender and Age graphs for more breakdowns.



### **EXAM SECTIONS TAKEN, BY RESIDENCY**

(MINNESOTA, OTHER U.S., FOREIGN)



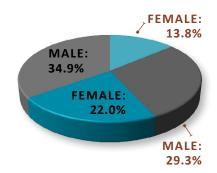
### **EXAMINATION STATISTIC DETAILS**

RESIDENCY AND GENDER		EXAM		A	BIENNIUM			
		RESULT	18-25	26-34	35-49	5065		L (%) IONS
	Female	Pass	804	322	112	12	1250	20%
z Z	remale	Fail	346	303	89	16	754	12%
≥	Mala	Pass	1177	633	130	16	1956	32%
	Male	Fail	927	529	159	30	1645	27%
z	Female	Pass	69	36		1	106	2%
Σ̈́	remale	Fail	51	41	1	3	96	<2%
NM-NON	Male	Pass	102	76	11		189	3%
Z		Fail	85	63	7	1	156	3%
AGE TOTAL		3561	2003	509	79	6152		
		AS %	58%	33%	8%	1%		

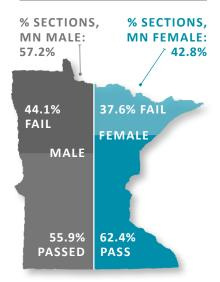
### **GENDER PASS RATES**

% ALL RESIDENCIES

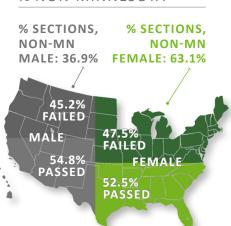
ALL GENDERS, ALL GENDERS, PASSED: 56.9% FAILED: 43.1%



### % MINNESOTA



### % NON-MINNESOTA



## **CERTIFICATION STATISTICS**



Individuals may become licensed in Minnesota as an Examination Applicant, a Reciprocal Applicant, or a Grade Transfer Applicant. 1,050 applicants, 951 of whom provided Minnesota addresses at the time of application, were licensed by one of these means during the biennium. Summary statistics for each application type are provided below. Detailed statistics by state and by year are provided in the appendix.

### **EXAMINATION LICENSURE APPLICANTS SUMMARY**

During the biennium 800 individuals were issued a CPA license in Minnesota by sitting for and successfully completing the Uniform CPA Examination as a Minnesota candidate and meeting the remaining education, experience, and ethics training requirements for licensure in Minnesota.

Applications Received: **800** (744 MN)

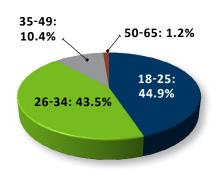
Applications Approved:

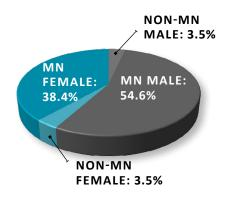
**800** 

RESIDENCY		AGE					BIENNIUM	
& (	GENDER	18-25	26-34	35-49	50-65	66+	TOTAL	
Z	Female	168	96	39	4		307	
Σ	Male	171	219	42	5		437	
NON- NON-	Female	13	14		1		28	
2 2	Male	7	19	2			28	
AGE	TOTAL	359	348	83	10		800	

% BY AGE

% BY GENDER & RESIDENCY







### RECIPROCAL LICENSURE APPLICANTS SUMMARY

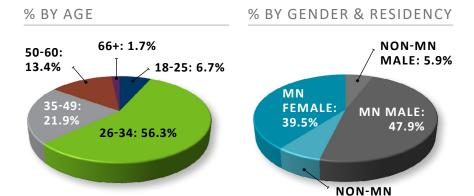
Individuals applying for a CPA certificate in Minnesota through reciprocity hold a valid CPA certificate in another jurisdiction. Applicants must show completion of the education, examination and experience requirements before a certificate is issued.

Applications F	Received:
----------------	-----------

■ **119** (94 MN) Applications Approved:

**119** 

RESIDENCY & GENDER		AGE					BIENNIUM	
		18-25	26-34	35-49	50-65	66+	TOTAL	
MN	Female	6	28	8	4	1	47	
Σ	Male	2	35	12	7	1	57	
NON- MN	Female		2	3	3		8	
S	Male		2	3	2		7	
AGE	TOTAL	8	67	26	16	2	119	



### GRADE TRANSFER APPLICANTS SUMMARY

Individuals applying for a CPA certificate in Minnesota through grade transfer have completed their examinations in another jurisdiction, but have not yet been certified in that state. Applicants must show completion of the education, examination and experience requirements before a certificate is issued.

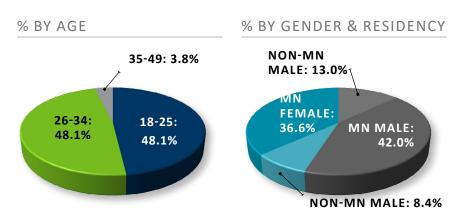
Applications Received:

**131** (103 MN)

Applications Approved:

**131** 

RESIDENCY			AGE				
& 0	SENDER	18-25	26-34	35-49	50-65	66+	TOTAL
Z Z	Female	26	20	2			48
Σ	Male	25	29	1			55
NON- NON- NON-	Female	6	4	1			11
2 2	Male	6	10	1			17
AGE	TOTAL	63	63	5			131



**FEMALE: 6.7%** 

## **ENFORCEMENT**



The Board enforces its statutes and rules through its investigation process. Upon receipt of a complaint, the Board begins its investigation. If the Complaint Committee finds that a violation has occurred, it makes a recommendation to the Board for disciplinary action.

Complaint cases opened:<sup>1</sup> 1,044 Complaint cases resolved:<sup>1</sup> 1,057

<sup>1</sup> A single complaint case may have multiple allegations and/ or resolutions, and a case may be opened in one biennium and closed in another. The allegations below are for all cases **opened** during the biennium. The resolutions below (at right) are for all cases **closed** during the biennium.

Automatic Revocations:<sup>2</sup> 767 Revocation Resolved:<sup>2</sup> 90

<sup>2</sup> Automatic revocation is required by statute when an individual fails to renew for two years. An automatic revocation is said to be resolved if the individual seeks reinstatement and agrees to remedies put forth by the Board, which may include reprimand and a civil penalty. These resolutions (and the original allegation) are not included below.

### ALLEGATIONS

#### NUMBER RECEIVED

### RESOLUTIONS

#### NUMBER RECEIVED

Conduct Reflecting Adversely	18
Criminal Charges: Fraud, Bribery,	
Theft, Swindle	2
Failure to Comply with CPE Requirement	31
Failure to File Individual Taxes	1
Failure to Renew Individual Certificate	927
Failure to Reply to Board Communications	9
Firm Name Issue	
Holding Client Records	
Holding Out as Licensed	
Negligent Conduct Relating to Services	
No Firm Permit	
Non-Compliance with Peer Review Requiren	
Outstanding Tax Liability - MNDOR	
Practice Monitoring Problem	
Practicing without a Firm Permit	
Practicing without a License	
Right to Practice Denied or Revoked	
Short CPE	
Substandard Tax Work	
Substandard Work	
Unprofessional Conduct	
onprofessional conduct	23

	TTE CET VED
Additional CPE	32
Back Fees Paid	
Cease & Desist Order	
Certificate Censured & Reprimanded	130
Certificate Expired	1
Certificate Revoked	767
Certificate Suspended	5
Civil Penalty	
Complaint Withdrawn	1
Corrective Action Taken	25
CPE Requirement Met	25
Firm Permit Censured and Reprimanded	
No Authorization to Release Complaint	5
No Jurisdiction	14
No Response - File Closed	30
No Violation	17
Other Legal Remedies Available	2
Peer Review Requirement Met	1
Permit Censured & Reprimanded	2
Private Warning Letter	1
Reinstated	92
Require Practice Monitoring	8
SCO Signed	110
Settlement Agreement C&D Order Signe	d1
Unable to Substantiate	9

### PUBLIC ORDERS ISSUED

During the biennium, the Board issued<sup>3</sup> 123 public orders against individuals and firms. This total does not include the automatic revocation orders issued during that period for failure to renew.

The Board has statutory authority to assess a civil penalty of up to \$5,000 per violation. Civil penalties assessed (by issuance of a signed public order) totaled \$116,095 in the 2018-2020 biennium.

<sup>&</sup>lt;sup>3</sup> Note that cases are not closed until penalties are received and any other required actions by the respondent are completed. Also, multiple cases may be covered in a single order. Therefore, orders issued during the biennium do not necessarily equal orders or cases closed.



### **KEY TO ABBREVIATIONS**

SCO = Stipulation and Consent Order | CDO = Cease and Desist Order | SA = Settlement Agreement

LICENSE TYPE	ACTION	REASON	STATUS CHANGE	CIVIL PENALTY
СРА	SCO	Conduct Reflecting Adversely   Right to Practice Denied or Revoked   Substandard Tax Work   Unprofessional Conduct	Suspension	\$5,000
СРА	SCO	Conduct Reflecting Adversely   Unprofessional Conduct	Censure and Reprimand	\$1,000
СРА	SCO	Failure to Comply with CPE Requirement	Censure and Reprimand	\$500
СРА	SCO	Failure to Comply with CPE Requirement	Censure and Reprimand	\$500
СРА	SCO	Failure to Comply with CPE Requirement	Censure and Reprimand	\$750
СРА	SCO	Failure to Comply with CPE Requirement	Censure and Reprimand	\$1,000
СРА	SCO	Failure to Comply with CPE Requirement   Failure to Reply to Board Communications	Censure and Reprimand	\$250
СРА	SCO	Failure to Comply with CPE Requirement   Failure to Reply to Board Communications	Censure and Reprimand	\$1,000
СРА	SCO	Failure to Comply with CPE Requirement   Failure to Reply to Board Communications	Censure and Reprimand	\$1,500
СРА	SCO	Failure to Comply with CPE Requirement   Short CPE	Censure and Reprimand	\$250
СРА	SCO	Failure to Comply with CPE Requirement   Short CPE	Censure and Reprimand	\$250
СРА	SCO	Failure to Comply with CPE Requirement   Short CPE	Censure and Reprimand	\$250
СРА	SCO	Failure to Comply with CPE Requirement   Short CPE	Censure and Reprimand	\$250
СРА	SCO	Failure to Comply with CPE Requirement   Short CPE	Censure and Reprimand	\$350
СРА	SCO	Failure to Comply with CPE Requirement   Short CPE	Censure and Reprimand	\$500
СРА	SCO	Failure to Comply with CPE Requirement   Short CPE	Censure and Reprimand	\$500
СРА	SCO	Failure to Comply with CPE Requirement   Short CPE	Censure and Reprimand	\$500
СРА	SCO	Failure to Comply with CPE Requirement   Short CPE	Censure and Reprimand	\$500

### PUBLIC ORDERS ISSUED, continued

LICENSE TYPE	ACTION	REASON	STATUS CHANGE	CIVIL PENALTY
СРА	SCO	Failure to Comply with CPE Requirement   Short CPE	Censure and Reprimand	\$500
СРА	SCO	Failure to Comply with CPE Requirement   Short CPE	Censure and Reprimand	\$500
СРА	SCO	Failure to Comply with CPE Requirement   Short CPE	Censure and Reprimand	\$500
СРА	SCO	Failure to Comply with CPE Requirement   Short CPE	Censure and Reprimand	\$500
СРА	SCO	Failure to Comply with CPE Requirement   Short CPE	Censure and Reprimand	\$500
СРА	SCO	Failure to Comply with CPE Requirement   Short CPE	Censure and Reprimand	\$500
СРА	SCO	Failure to Comply with CPE Requirement   Short CPE	Censure and Reprimand	\$500
СРА	SCO	Failure to Comply with CPE Requirement   Short CPE	Censure and Reprimand	\$750
СРА	SCO	Failure to Comply with CPE Requirement   Short CPE	Censure and Reprimand	\$750
СРА	SCO	Failure to Comply with CPE Requirement   Short CPE	Censure and Reprimand	\$750
CPA, Firm	Order Granting Summary Disposition	Holding Client Records	Suspension	\$4,000
Firm	SCO	Holding Out as Licensed   Practicing without a Firm Permit	Censure and Reprimand	\$500
Firm	SCO	Negligent Conduct Relating to Services   Right to Practice Denied or Revoked	Censure and Reprimand	\$5,000
СРА	SCO	Negligent Conduct Relating to Services   Right to Practice Denied or Revoked	Censure and Reprimand	\$5,000
СРА	SCO	Negligent Conduct Relating to Services   Right to Practice Denied or Revoked	Censure and Reprimand	\$5,000
Firm	SCO	Non-Compliance with Peer Review Requirement	Censure and Reprimand	
Firm	SCO	Non-Compliance with Peer Review Requirement	Censure and Reprimand	\$1,000
Firm	SCO	Non-Compliance with Peer Review Requirement	Censure and Reprimand	\$5,000
Firm	SCO	Non-Compliance with Peer Review Requirement   Substandard Work	Censure and Reprimand	\$1,000
Firm	SCO	Practice Monitoring Problem	Censure and Reprimand	\$1,000
Firm	SCO	Practice Monitoring Problem	Censure and Reprimand	\$500
Unlicensed	SA & CDO	Practicing without a Firm Permit	N/A	\$2,000
NonCPA Firm Owner	SA & CDO	Practicing without a License	N/A	\$10,000
СРА	SCO	Right to Practice Denied or Revoked   Substandard Work	Censure and Reprimand	\$5,000
Firm	SCO	Substandard Work	Censure and Reprimand	\$16,000
СРА	Order	Terms of Prior Order Met: Outstanding Tax Liability- MNDOR	Reinstatement	
СРА	Order	Terms of Prior Order Met: Right to Practice Denied or Revoked	Reinstatement	
CPA (78 orders)	Order	Terms of Prior Order Met: Failure to Renew	Reinstatement	\$34,495

## **APPENDIX**

The following is additional detail of statistics presented in summary elsewhere in this report.



### CPA EXAMINATION SECTIONS TAKEN

### FISCAL YEAR 2019

NCE		A	G E		GEN	DER		am sult	DTAL
RESIDENCE	18-25	26-34	35-49	29-05	Female	Male	Failed	Passed	STATE TOTAL
AZ	3				3			3	3
	1	11			12		12		
CA	2					2	2		25
	3	8			11			11	
	4	3			7		7		
со	1	1				2	2		19
CO	1				1			1	15
	6	3				9		9	
СТ				1		1	1		1
FL		3				3		3	3
GA		2				2		2	2
		1			1		1		
IA	3	6				9	9		15
	3	2				5		5	
	1				1		1		
IL.	6	3				9	9		32
"	3				3			3	32
	8	11				19		19	
МІ		3				3	3		4
1411		1				1		1	
	203	184	52	9	448		448		
MN	431	300	90	17		838	838		2985
	432	188	66	5	691			691	2303
	536	385	82	5		1008		1008	
		3				3	3		8
мо	2				2			2	0
		3				3		3	LJ,

VCE		AC	GE		GEN	DER		am sult	TAL
RESIDENCE	18-25	26-34	35-49	59-05	Female	Male	Failed	Passed	STATE TOTAL
MT	1	2				3		3	3
NC	1				1			1	1
		4			4		4		
		5	2			7	7		
ND		1			1			1	20
	1	5	2			8		8	
NE	9					9	9		9
		9			9		9		
NJ		7				7	7		16
		1	2			3	3		10
NY		4			4			4	
		2	1			3		3	
SD	3					3		3	3
	1				1		1		
		2				2	2		
TX	4				4			4	10
		3				3		3	
VA		2			2		2		4
VA		2			2			2	
WA		2			2			2	2
	25	4-		2	27	2.	27		
WI	17	17				34	34	42	90
	11	10	1	1	12	17		12	
	6	10 6	1		6	17	6	17	-
non-US	2	11			13		0	13	19
Total		1216	298	40	İ	2016	1447		3284

### CPA EXAMINATION SECTIONS TAKEN

### FISCAL YEAR 2020

VCE		A	GE		GEN	DER		am sult	TAL
RESIDENCE	18-25	26-34	35-49	29-05	Female	Male	Failed	Passed	STATE TOTAL
		2			2		2		2
CA	1	2			3			3	3
	4					4		4	4
	2	1			3		3		3
СО	2				2			2	2
	2	1				3		3	3
FL				1	1		1		1
	2				2		2		2
IA	1	2			3			3	3
IA	5	2				7	7		7
	6	6				12		12	12
	5				5			5	5
IL	6	2				8	8		8
	17	4				21		21	21
IN	3					3	3		3
IIN	2					2		2	2
MI		1				1	1		1
IVII		2				2		2	2
	143	119	37	7	306		306		
MN	372	134	46	7	559			559	2620
IVIIV	496	229	69	13		807	807		2020
	641	248	48	11		948		948	

V C E		A	G E		GEN	DER		am sult	TAL
RESIDENCE	18-25	26-34	35-49	59-05	Female	Male	Failed	Passed	STATE TOTAL
МО	1				1		1		1
Ват	2	1				3	3		3
MT	7					7		7	7
		2			2		2		2
ND	4	3	1			8	8		8
		3	2			5		5	5
NE	8	1				9	9		9
	2					2		2	2
NJ		1				1	1		1
NY			1			1	1		1
			1		<del></del>	1		7	7
SD	7				7	4		/	1
TN	3					3	1	2	
	1				1	3	1	3	3
TX	2				2			2	2
17	4	1				5		5	1 2 5
VA		2			2			2	2
VA WA		2			2			2	2
	13		1		14		14		14
VAZI	21				21			21	21
WI	17	4	1			22	22		22
	26	12	4			42		42	42 1
non-US	1					1	1		1
11011-03	1					1		1	1
Total	1831	787	211	39	938	1930	1204	1664	2868

### CERTIFICATES ISSUED BY EXAMINATION

### FISCAL YEAR 2019

### FISCAL YEAR 2020

CE		A	ŝΕ		GEN	DER	TAL	
RESIDENCE	18-25	26-34	35-49	29-05	Female	Male	STATE TOTAL	
AZ	2				2		2	
СО		1				1	1	
DC	1					1	1	
GA		2				2	2	
GA IA	2				2		2	
ID		1			1			
יוו		1				1	2	
		1			1			
IL		2				2	3	
MA		1			1		1	
		1			1		2	
MI		1				1	2	
DANI	53	60	27	4	144		276	
MN	65	139	25	3		232	376	
MT		1				1	1	
NE	1					1	1	
NY	1					1	1	
SC	1				1		1	
SD		1				1	1	
VA WA	1				1		1	
WA		1				1	1	
WI	1	1		1	3			
VVI		2				2	5	
non-US	1	2			3		3	
Total	129	218	52	8	160	247	407	

CE		A	3 E		GEN	DER	<b>LAL</b>
RESIDENCE	18-25	26-34	35-49	20-65	Female	Male	STATE TOTAL
CA		3			3		3
СО	1					1	1
FL		1				1	1
IA		1				1	1
IL	2	1				3	3
MA		1			1		1
MN	115	36	12		163		368
IVIIN	106	80	17	2		205	308
MO	1				1		1
ND			1			1	1
NM		1			1		1
NY		1			1		1
SD	1					1	1
TN		1				1	1
ТХ	1				1		2
17		1				1	
VA		1			1		1
WI	2				2		5
•		2	1			3	
non-US	1				1		1
Total	230	130	31	2	175	218	393

## CERTIFICATES ISSUED BY EXAMINATION COMPARATIVE, FY 2019 AND FY 2020

						A	GE				TOTA	AL BY		
RE		ENCY &		-25	26-	-34	35-	-49	50	-65	FIS	CAL	BIENNIUM	AS %
	(	GENDER			ı	FISCAI	LYEAF	₹			YE	AR	TOTAL	A3 /0
			FY19	FY20	FY19	FY20	FY19	FY20	FY19	FY20	FY19	FY20		
	z E	Female	53	115	60	36	27	12	4		144	163	307	38.4%
	Σ	Male	65	106	139	80	25	17	3	2	232	205	437	54.6%
ż	N	Female	8	5	7	7			1		16	12	28	3.5%
Z	2	Male	3	4	12	7		2			15	13	28	3.5%
		OTAL AGE	129	230	218	130	52	31	8	2	407	393	800	
L	Α	S %	16.1%	28.8%	27.3%	16.3%	6.50%	3.9%	1.0%	<1%	50.9%	49.1%		

### CERTIFICATES ISSUED BY CERTIFICATES ISSUED BY RECIPROCITY

### BIENNIUM

CE			AGE			GEN	DER	tal
RESIDENCE	18-25	26-34	35-49	50-65	66+	Female	Male	State Total
GA				1			1	1
IA		1	1	1		3		3
IL			1			1		2
IL.			1				1	
MI		1				1		1
MN	6	28	8	4	1	47		104
IVIIN	2	35	12	7	1		57	104
NC			1	1		2		2
ND				1		1		1
NY				1			1	1
PA			1				1	1
TX		1					1	1
WA		1					1	1
WI			1				1	1
Total	8	67	26	16	2	55	64	119

## **GRADE TRANSFER**

### BIENNIUM

ICE			AGE			GEN	DER	tal
RESIDENCE	18-25	26-34	35-49	29-02	+99	Female	Male	State Total
CA DC	1						1	1
DC	1					1		1
FL		2				2		2
IA	1					1		2
IA	1						1	
IL.	2					2		4
		2					2	
IN LA	1						1	1
LA		1					1	1
MI		3					3	3
MN	26	20	2			48		103
IVIIN	25	29	1				55	103
МО	1					1	F	1
ND	1	1					2	2
NY	1						1	1
тх		1				1		2
IX			1				1	
UT	1						1	1
wı	1	1	1			3		6
701		3					3	
Total	63	63	5			59	72	131



**BIENNIAL** 2020 **REPORT**