This document is made available electronically by the Minnesota Legislative Reference Library as part of an ongoing digital archiving project. http://www.leg.state.mn.us/lrl/lrl.asp



Sexually Transmitted Disease (STD) Surveillance Report, 2017

STD Surveillance System

Introduction 1/2

• Under Minnesota law, physicians and laboratories must report all laboratory-confirmed cases of chlamydia, gonorrhea, syphilis, and chancroid to the Minnesota Department of Health (MDH) within one working day.

 MDH does not maintain statistics for other, non-reportable STDs (ex: herpes, HPV/genital warts).

• This slide set describes trends in reportable STDs in Minnesota by person, place, and time.

Analyses exclude cases reported from federal and private prisons.

Introduction 2/2

•STD surveillance is the systematic collection of data from cases for the purpose of monitoring the frequency and distribution of STDs in a given population.

•STD surveillance data are used to detect problems, prioritize resources, develop and target interventions, and evaluate the effectiveness of interventions.

Interpreting STD Surveillance Data 1/2

- Factors that impact the completeness and accuracy of STD data include:
 - Level of STD screening by healthcare providers
 - Individual test-seeking behavior
 - Sensitivity of diagnostic tests
 - Compliance with case reporting
 - Completeness of case reporting
 - Timeliness of case reporting
- Increases and decreases in STD rates can be due to actual changes in disease occurrence and/or changes in one or more of the above factors

Interpreting STD Surveillance Data 2/2

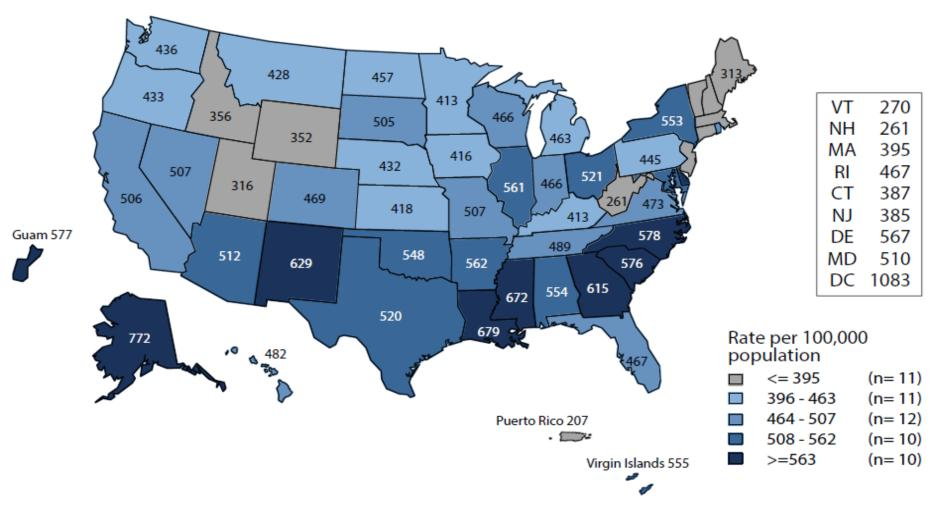
- The surveillance system only includes cases with a positive laboratory test. Cases diagnosed solely on symptoms are not counted.
- Since 2012 we have included cases that had only a lab report and no corresponding case report form. This has increased the number of unknowns in some variables.
- In 2016, in order to be consistent with CDC, we categorized all White, Hispanic and Black, Hispanic cases as Hispanic. That means the race categories now reflect only White, Non-Hispanic and Black, Non-Hispanic cases
- Surveillance data represent cases of infection, not individuals. A person with multiple infections in a given year will be counted more than once.
- Caution is warranted when interpreting changes in STD numbers that can seem disproportionately large when the number of cases is small.



National Context

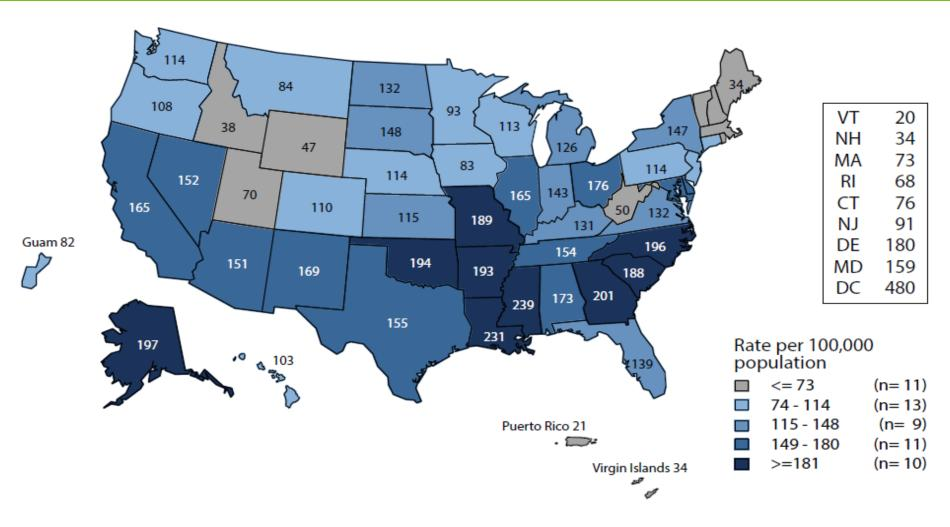


Chlamydia — Rates of Reported Cases by State United States and Outlying Areas, 2016



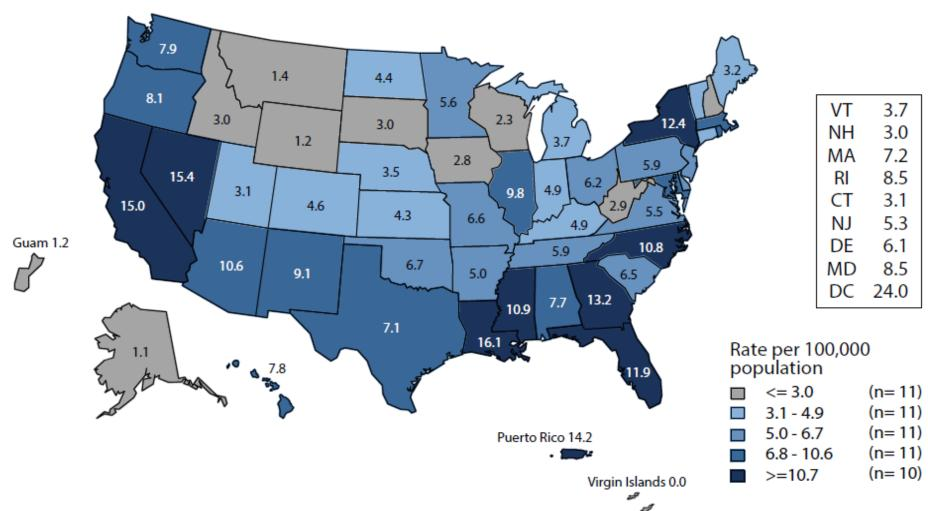


Gonorrhea — Rates of Reported Cases by State United States and Outlying Areas, 2016





Primary & Secondary Syphilis — Rates of Reported Cases by State United States and Outlying Areas, 2016



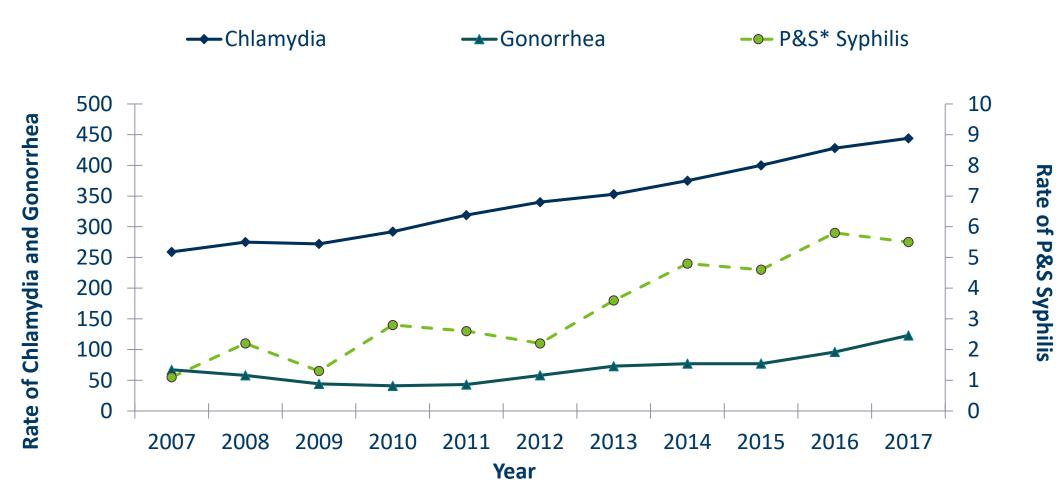
NOTE: The total rate of primary and secondary syphilis for the United States and outlying areas (Guam, Puerto Rico, and Virgin Islands) was 8.7 cases per 100,000 population.



Overview of STDs in Minnesota



STDs in Minnesota Rate per 100,000 by Year of Diagnosis, 2007-2017



^{*} P&S = Primary and Secondary

STDs in Minnesota Number of Cases Reported in 2017

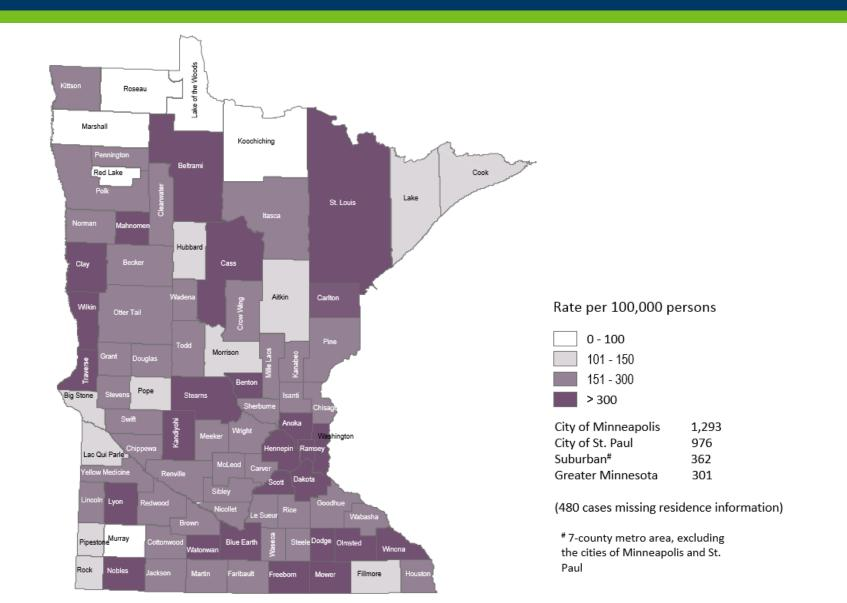
- Total of 30,981 STD cases reported to MDH in 2017:
 - 23,528 Chlamydia cases
 - 6,519 Gonorrhea cases
 - 934 Syphilis cases (all stages)
 - 0 Chancroid cases



Chlamydia



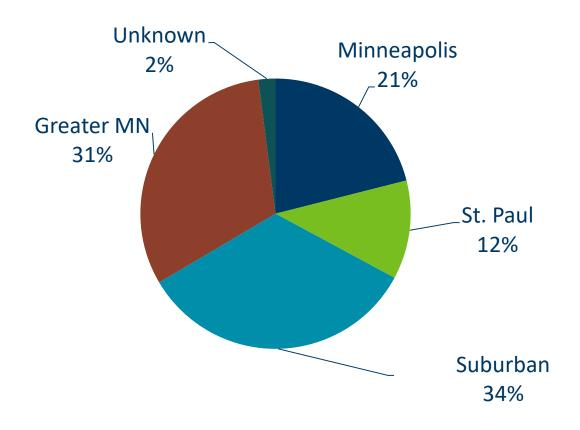
2017 Minnesota Chlamydia Rates by County





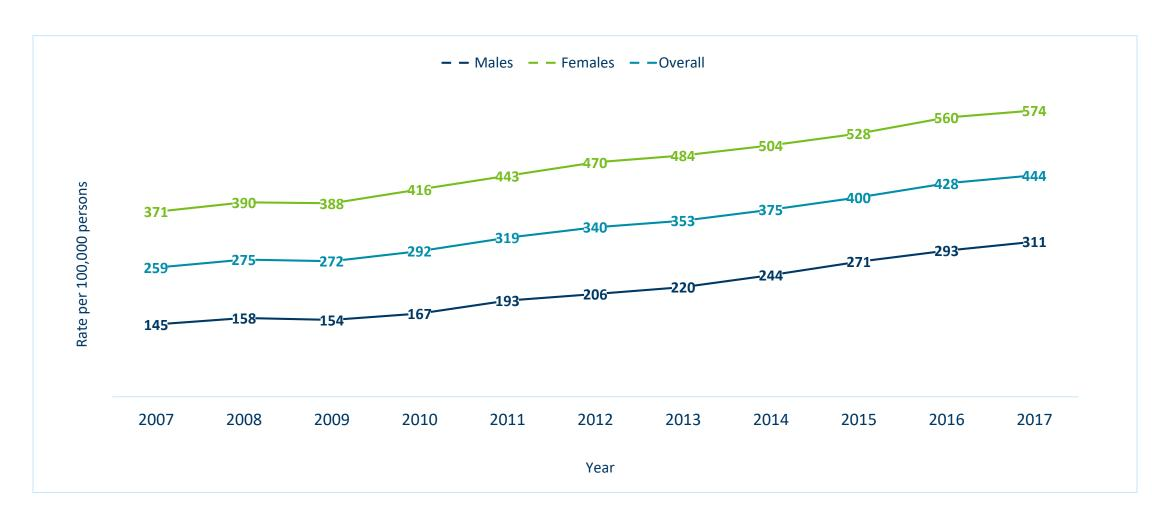
Chlamydia Infections by Residence at Diagnosis Minnesota, 2017

Total Number of Cases = 23,528





Chlamydia Rates by Gender Minnesota, 2007-2017

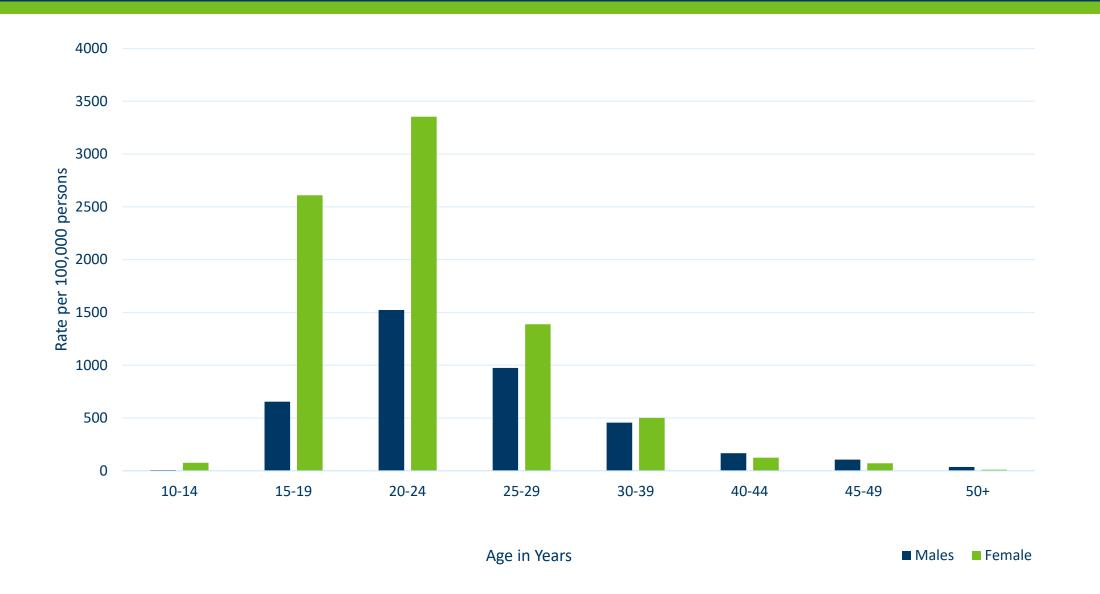


Chlamydia Rates by Age, Minnesota, 2007-2017





Age-Specific Chlamydia Rates by Gender Minnesota, 2017



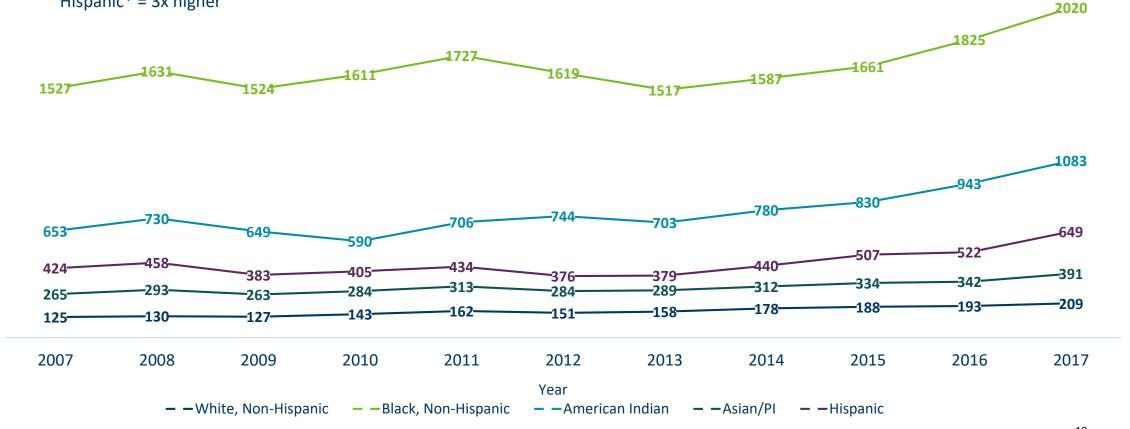


Rate per 100,000 persons

Chlamydia Rates by Race/Ethnicity Minnesota, 2007-2017 (1/2)

2017 rates compared with Whites:

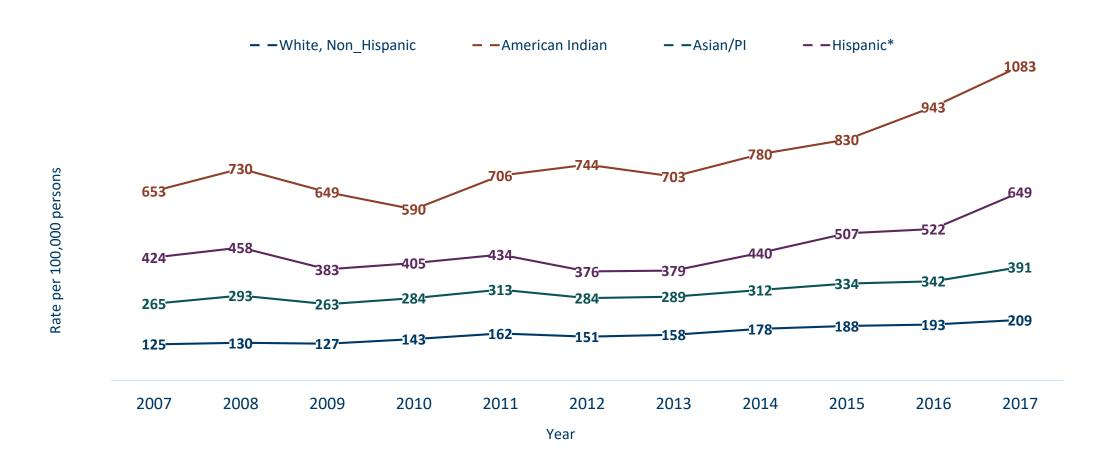
Black, Non-Hispanic = 9.7x higher American Indian = 5x higher Asian/PI = 2x higher Hispanic* = 3x higher



^{*} Persons of Hispanic ethnicity can be of any race



Chlamydia Rates by Race/Ethnicity Minnesota, 2007-2017 (2/2)

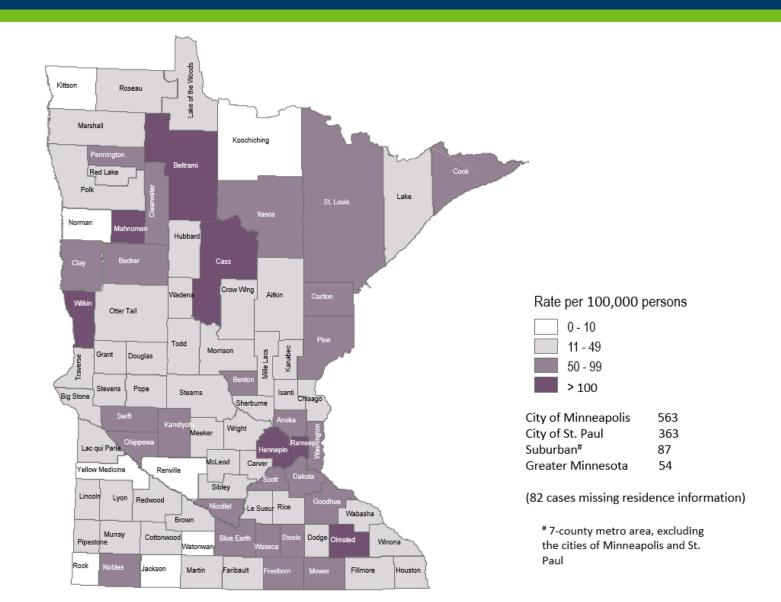




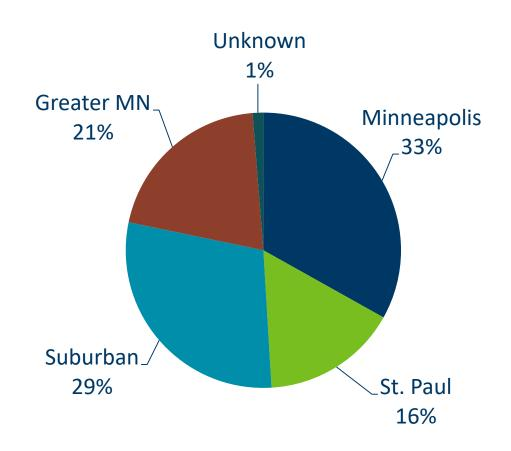
Gonorrhea



2017 Minnesota Gonorrhea Rates by County



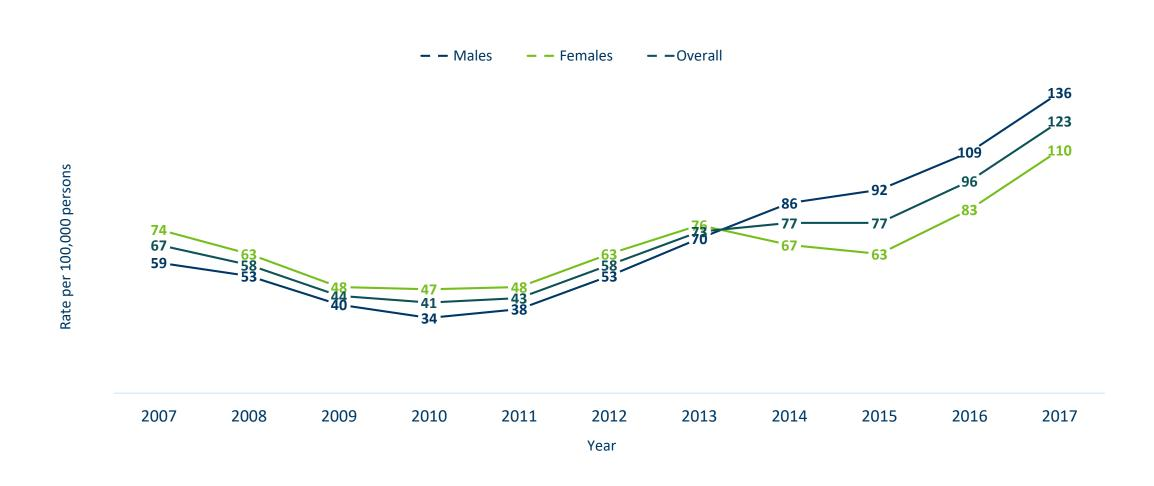
Gonorrhea Infections in Minnesota by Residence at Diagnosis, 2017



Suburban = Seven-county metro area including Anoka, Carver, Dakota, Hennepin (excluding Minneapolis), Ramsey (excluding St. Paul), Scott, and Washington counties. Greater MN = All other Minnesota counties outside the seven-county metro area.



Gonorrhea Rates by Gender Minnesota, 2007-2017



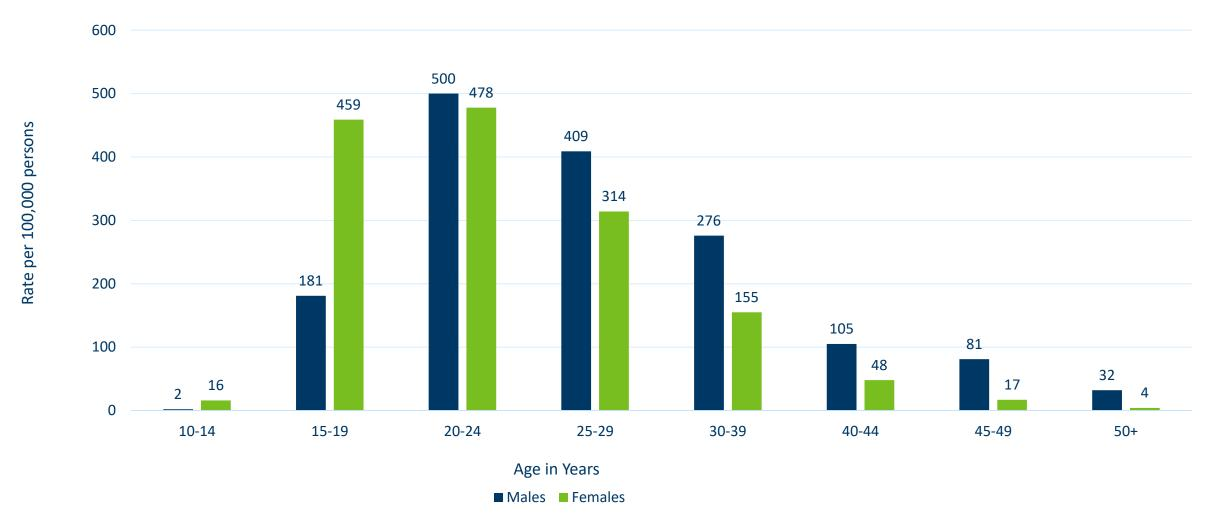


Gonorrhea Rates by Age Minnesota, 2007-2017



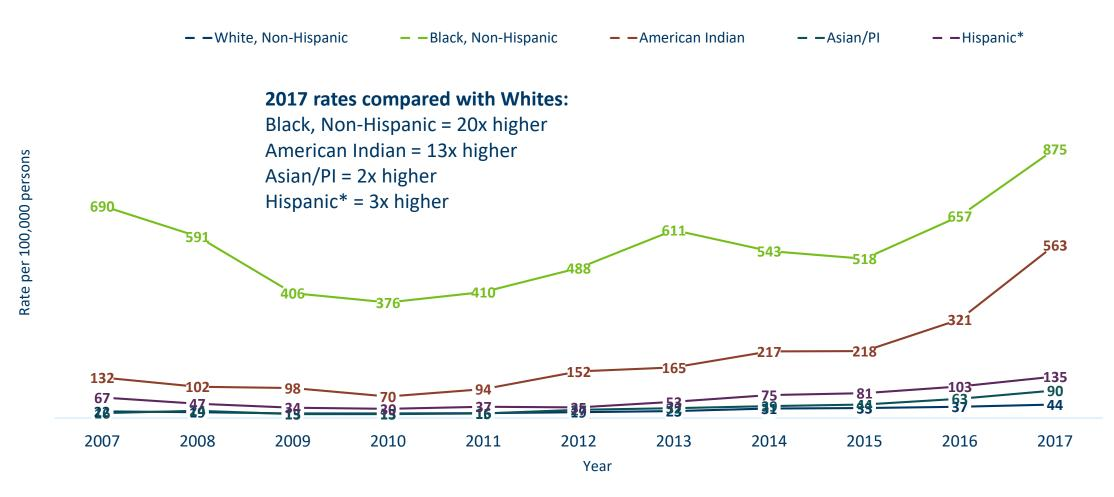


Age-Specific Gonorrhea Rates by Gender Minnesota, 2017





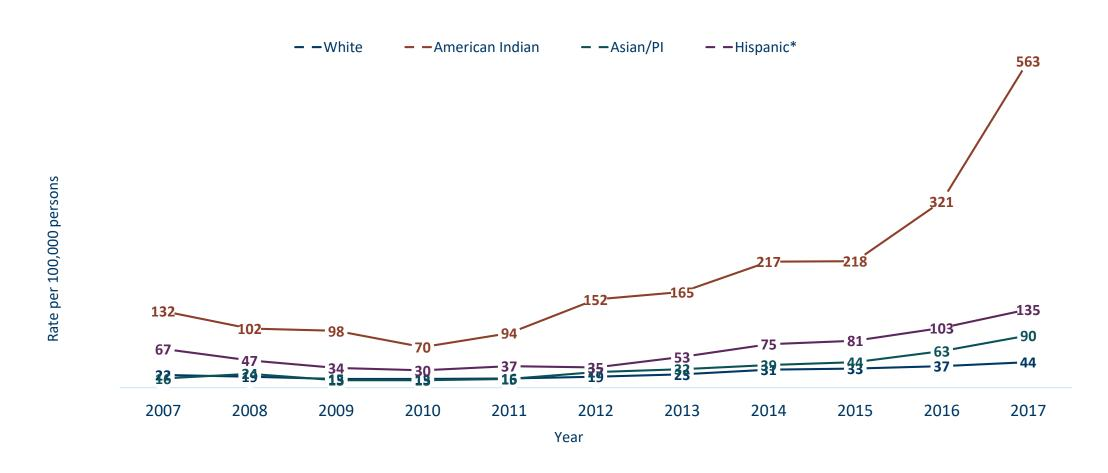
Gonorrhea Rates by Race/Ethnicity Minnesota, 2007-2017 (1/2)



^{*} Persons of Hispanic ethnicity can be of any race



Gonorrhea Rates by Race/Ethnicity Minnesota, 2007-2017 (2/2)



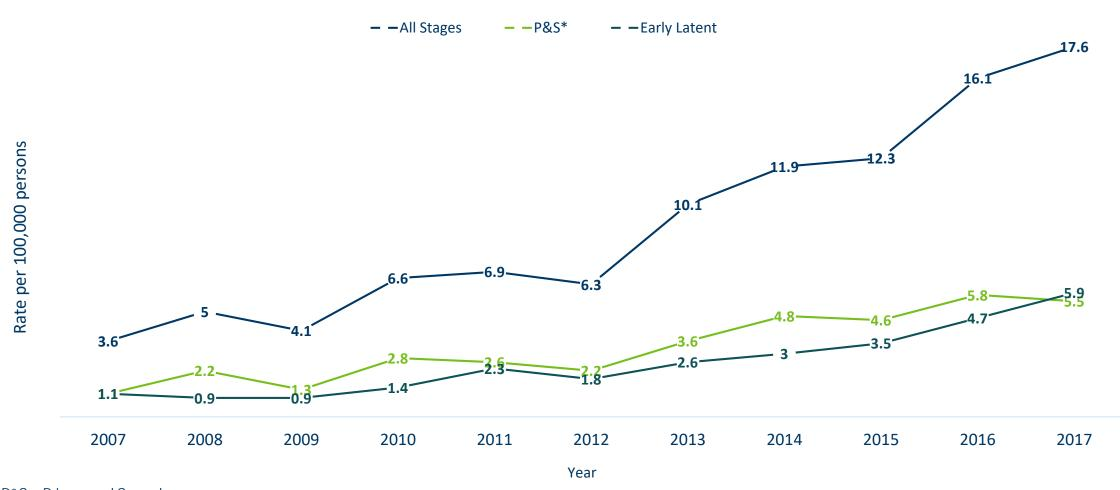
^{*} Persons of Hispanic ethnicity can be of any race.



Syphilis



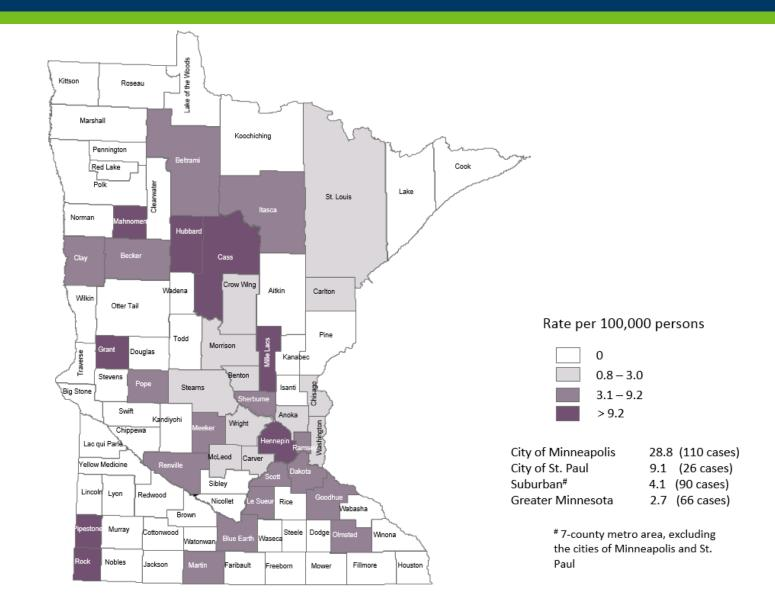
Syphilis Rates by Stage of Diagnosis Minnesota, 2007-2017



^{*} P&S = Primary and Secondary



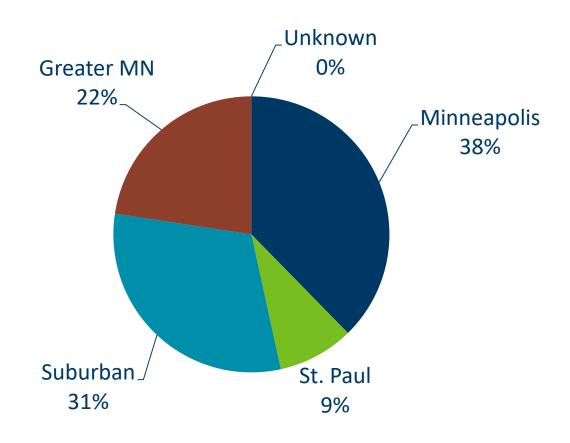
2017 Minnesota Primary & Secondary Syphilis Rates by County





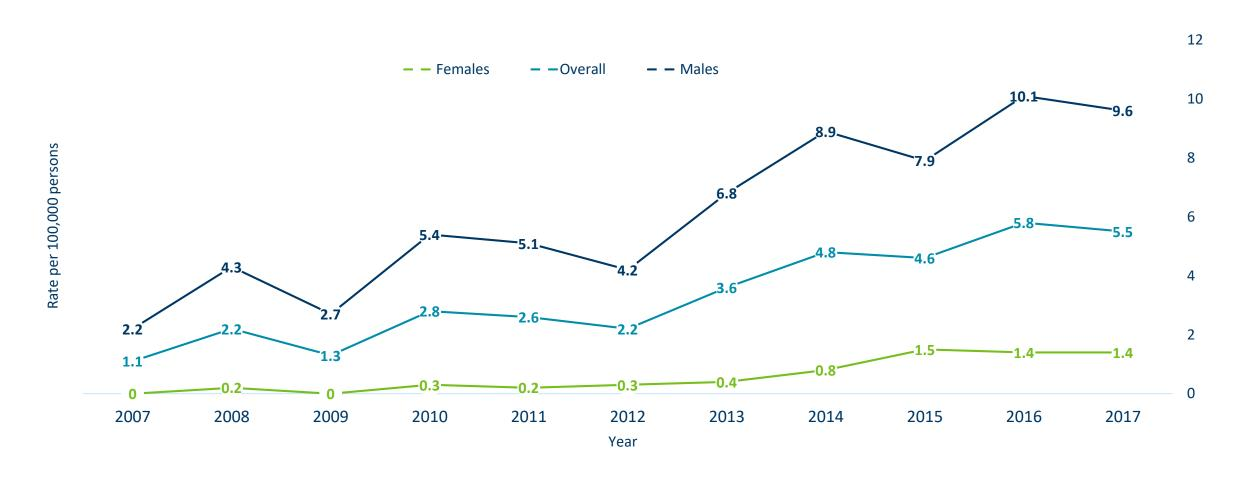
Primary & Secondary Syphilis Infections in Minnesota by Residence at Diagnosis, 2017

Total Number of Cases = 292



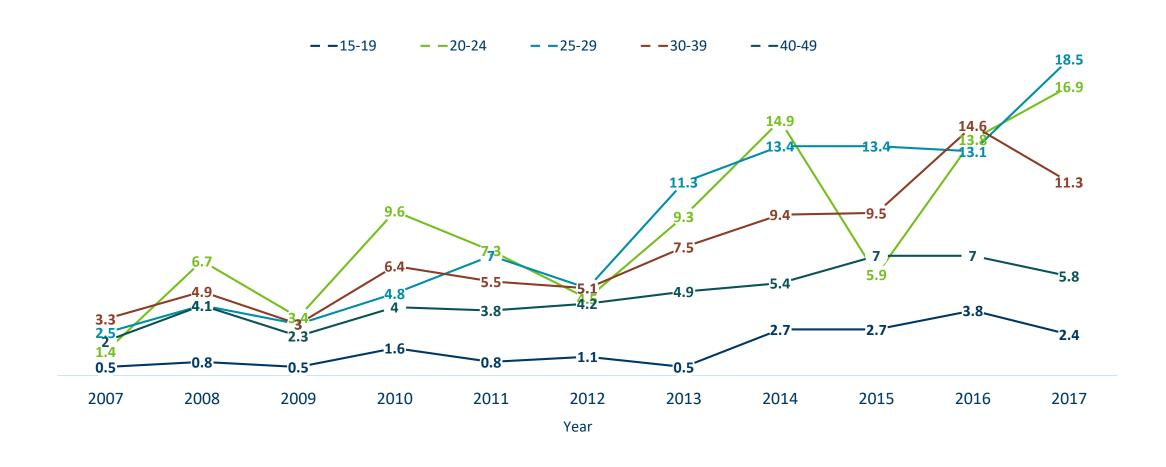


Primary & Secondary Syphilis Rates by Gender Minnesota, 2007-2017



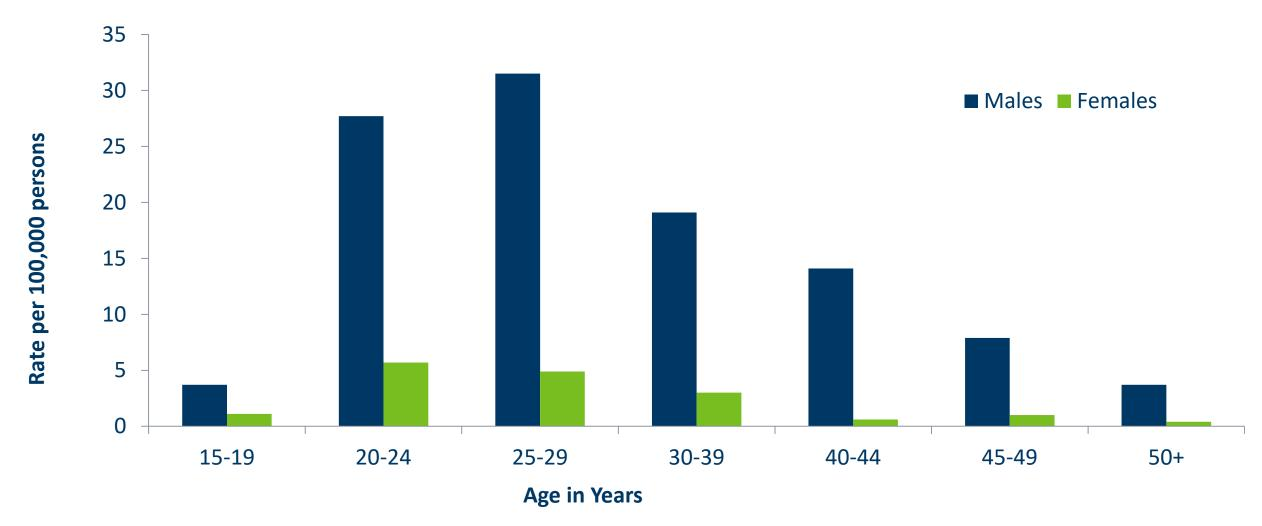


Primary & Secondary Syphilis Rates by Age Minnesota, 2007-2017





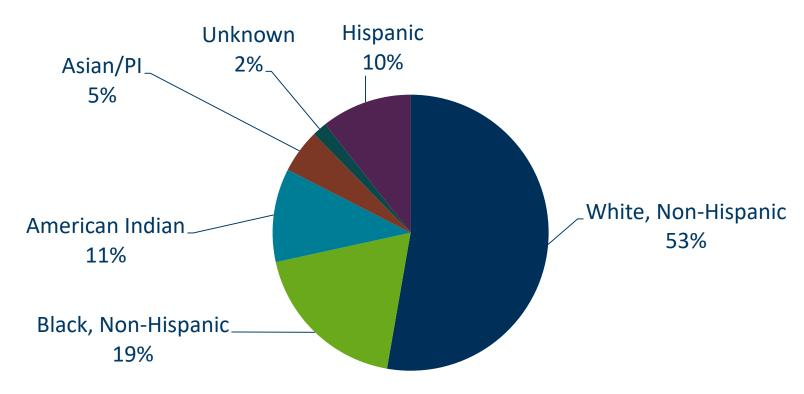
Age-Specific Primary & Secondary Syphilis Rates by Gender Minnesota, 2017





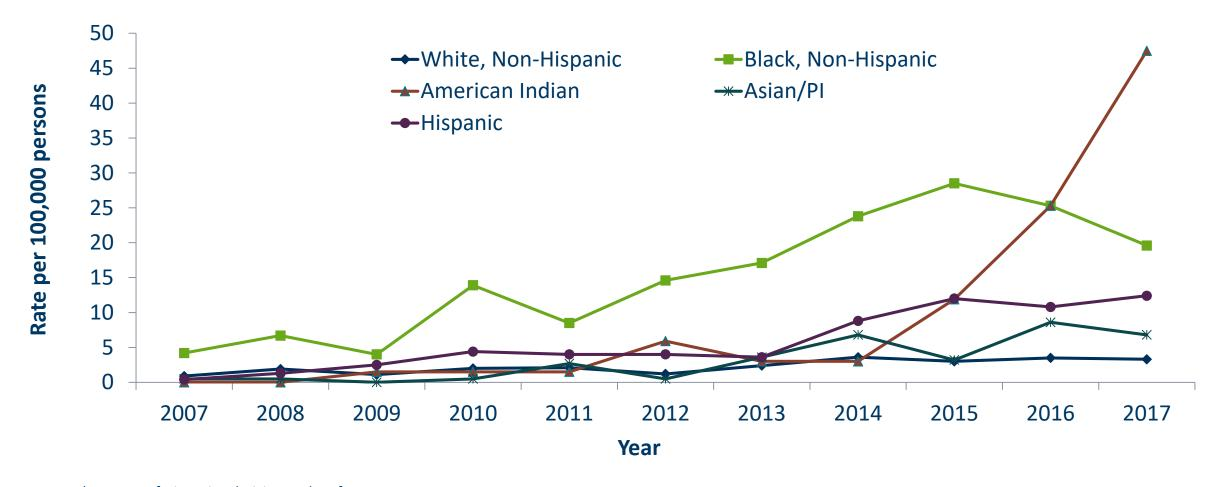
Primary & Secondary Syphilis Cases by Race Minnesota, 2017

Total Number of Cases = 292





Primary & Secondary Syphilis Rates by Race/Ethnicity Minnesota, 2007-2017



^{*} Persons of Hispanic ethnicity can be of any race.

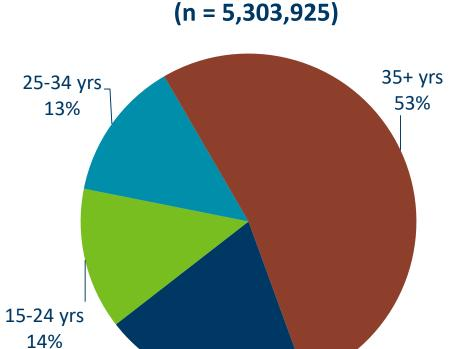


Chlamydia and Gonorrhea among Adolescents & Young Adults



Chlamydia Disproportionately Impacts Youth

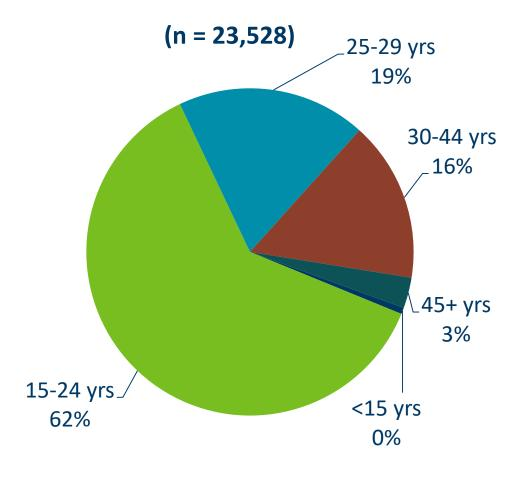
MN Population in 2010



<15 yrs-

20%

Chlamydia Cases in 2017

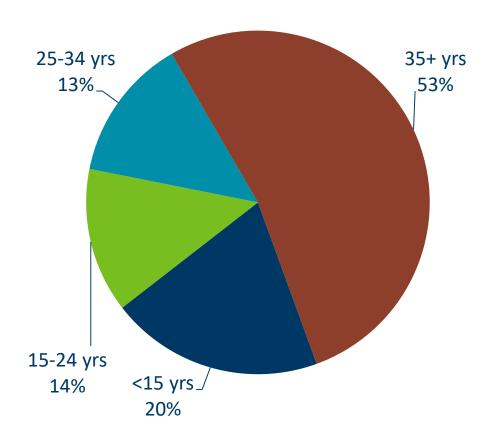




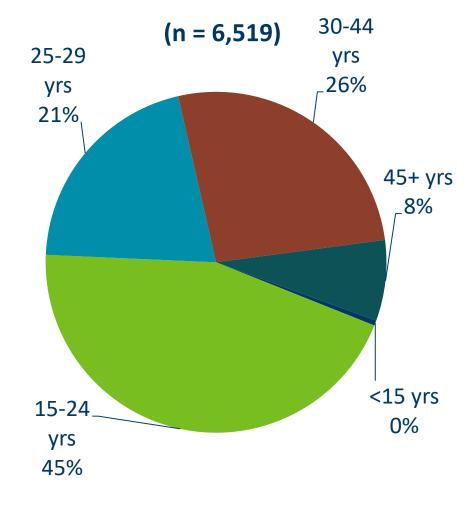
Gonorrhea Disproportionately Impacts Youth

MN Population in 2010

(n = 5,303,925)



Gonorrhea Cases in 2017



Characteristics of Adolescents & Young Adults[†] Diagnosed With Chlamydia or Gonorrhea in 2017

	Cases	% of Total
Male	5,231	29%
Female	12,199	70%
Transgender	12	
White, Non-Hispanic	6,600	38%
Black, Non-Hispanic	5,029	29%
Am Indian	555	3%
Asian/PI	545	3%
Hispanic	1,152	6%
Other/Unknown	3,564	20%
TOTAL	17,445	

[†] Adolescents defined as 15-19 year-olds; Young Adults defined as 20-24 year-olds.

Characteristics of Adolescents & Young Adults[†] Diagnosed With Chlamydia or Gonorrhea in 2017

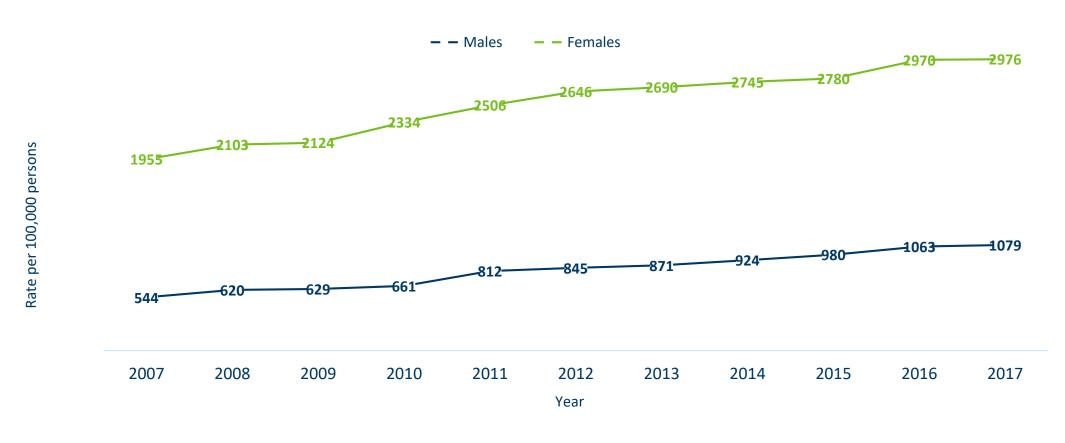
	Cases	% of Total
Minneapolis	3,509	20%
St. Paul	2,161	12%
Suburban MN	5,807	33%
Greater MN	5,619	32%
Unknown	349	2%
TOTAL	17,445	

Suburban = Seven-county metro area including Anoka, Carver, Dakota, Hennepin (excluding Minneapolis), Ramsey (excluding St. Paul), Scott, and Washington counties. Greater MN = All other Minnesota counties outside the seven-county metro area.

[†] Adolescents defined as 15-19 year-olds; Young Adults defined as 20-24 year-olds



Chlamydia Rates Among Adolescents & Young Adults[†] by Gender in Minnesota, 2007-2017

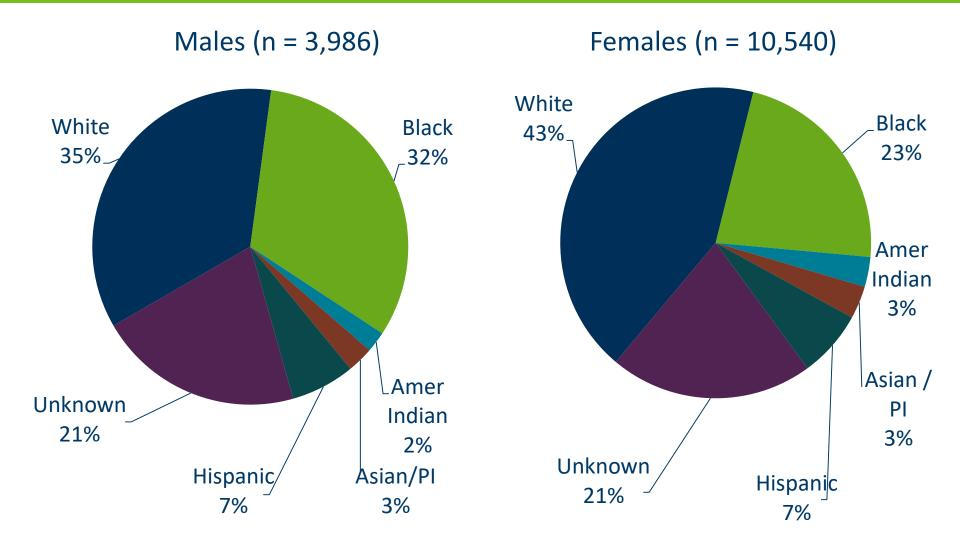


Rate= Cases per 100,000 persons based on 2010 U.S. Census counts.

[†] Adolescents defined as 15-19 year-olds; Young Adults defined as 20-24 year-olds.



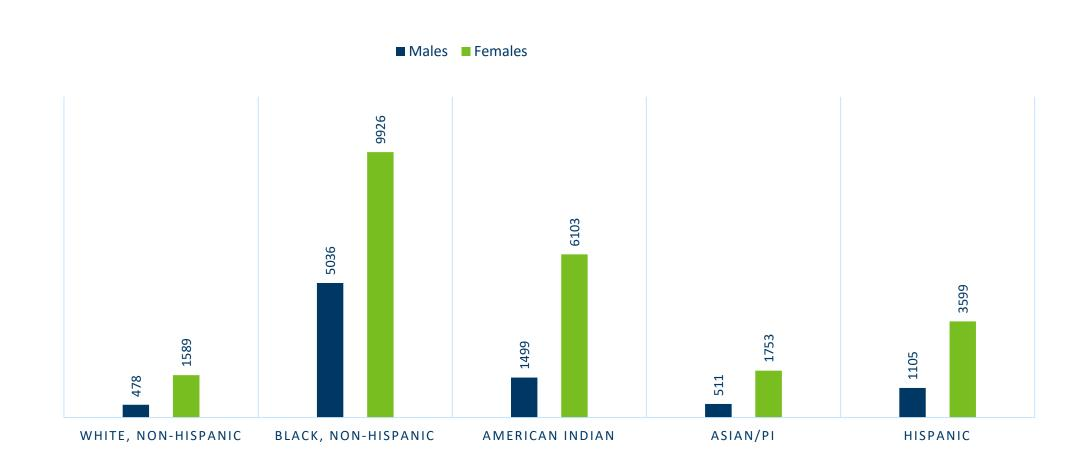
Chlamydia Cases Among Adolescents and Young Adults by Gender and Race, Minnesota, 2017



[†] Adolescents defined as 15-19 year-olds; Young Adults defined as 20-24 year-olds.

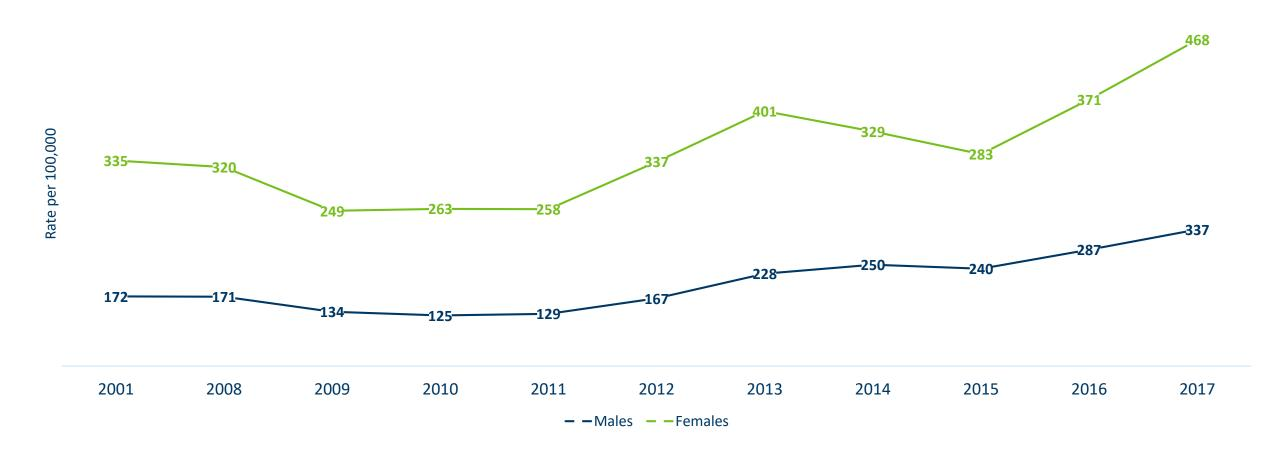


Chlamydia Rate Among Adolescents and Young Adults[†] by Race, Minnesota, 2017





Gonorrhea Rates Among Adolescents & Young Adults† by Gender in Minnesota, 2007-2017

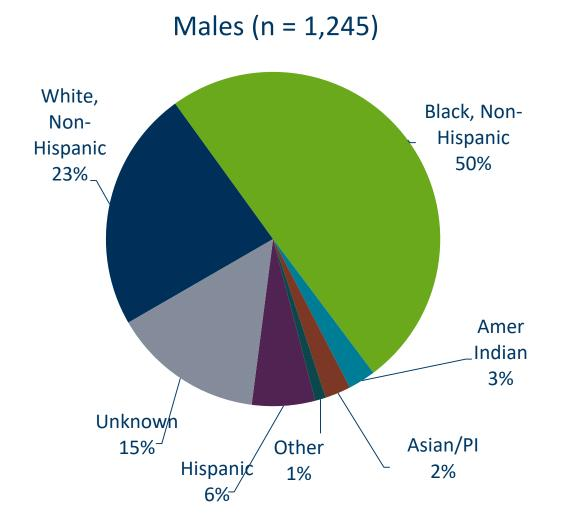


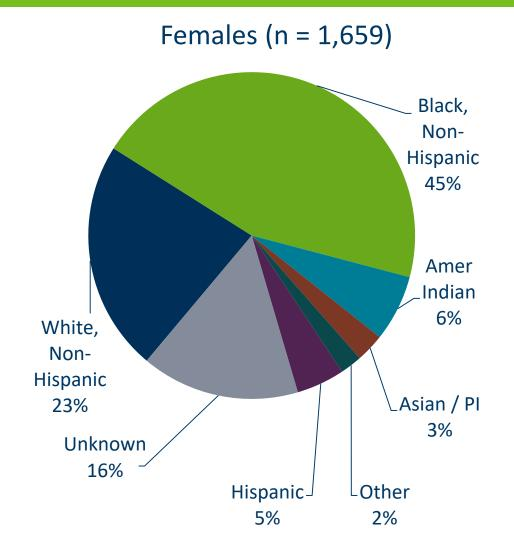
Rate=Cases per 100,000 persons based on 2010 U.S. Census counts.

[†] Adolescents defined as 15-19 year-olds; Young Adults defined as 20-24 year-olds.



Gonorrhea Cases Among Adolescents and Young Adults[†] by Gender and Race, 2017



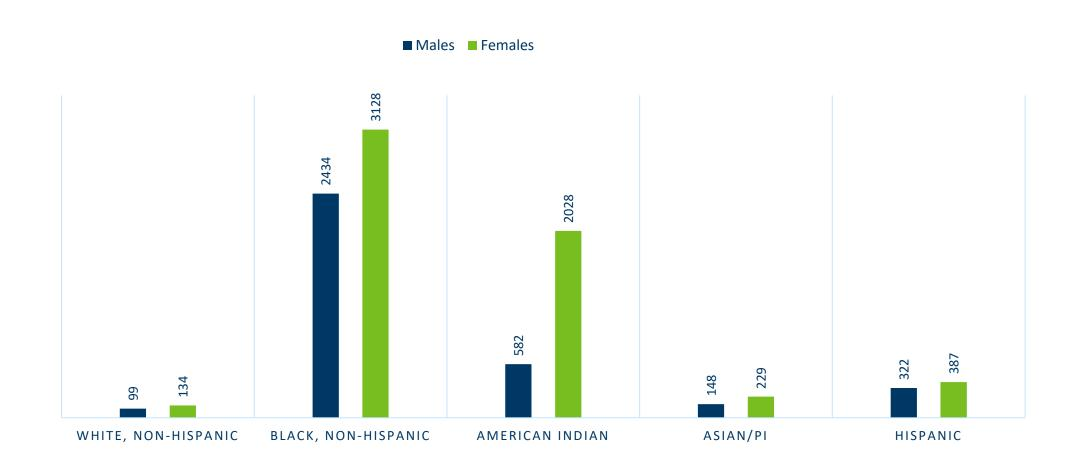


[†] Adolescents defined as 15-19 year-olds; Young Adults defined as 20-24 year-olds.



Gonorrhea Rate Among Adolescents and Young Adults[†] by Race, Minnesota, 2017





Rate= Cases per 100,000 persons based on 2010 U.S. Census counts.

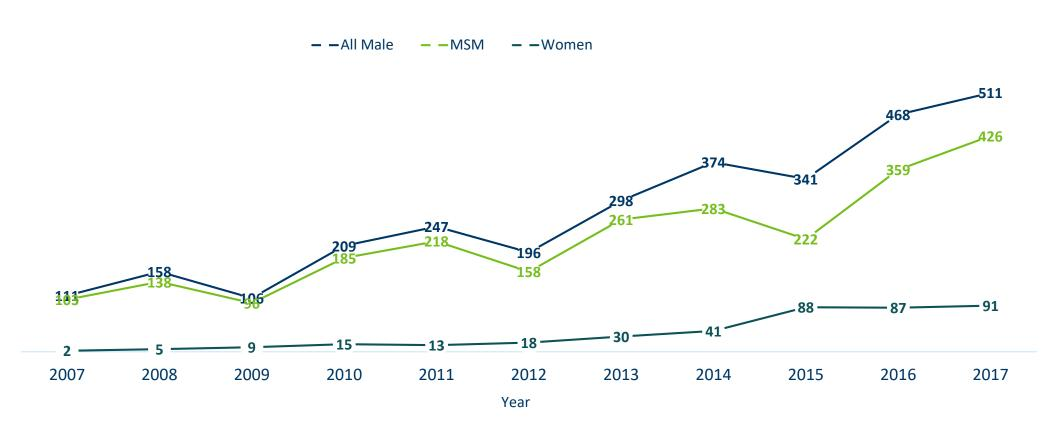
Summary of Chlamydia and Gonorrhea Among Adolescents and Young Adults[†], Minnesota, 2017

- Adolescents and young adults accounted for 62% of chlamydia and 45% of gonorrhea cases diagnosed in Minnesota.
- 70% of chlamydia or gonorrhea cases diagnosed among adolescents and young adults were females.
- 19% of chlamydia and gonorrhea cases diagnosed among adolescents and young adults are missing race/ethnicity
- 33% of gonorrhea or chlamydia cases were in the Cities of Minneapolis and Saint Paul.



Topic of Interest: Early Syphilis Among Men Who Have Sex With Men in Minnesota

Number of Early Syphilis[†] Cases by Gender Minnesota, 2007-2017



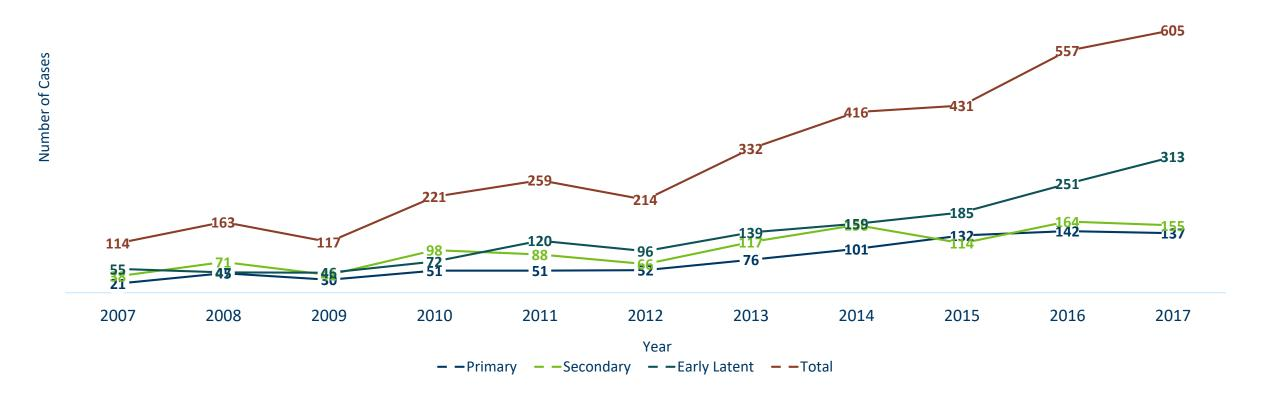
MSM=Men who have sex with men.

Figure does not include cases diagnosed in transgender persons (1 each in 2005, 2007, 2009, 4 in 2013, 1 in 2014, 2 in 2015, 3 in 2017).

[†] Early Syphilis includes primary, secondary, and early latent stages of syphilis.



Early Syphilis[†] Cases by Stage at Diagnosis Minnesota, 2007-2017



[†] Early Syphilis includes primary, secondary, and early latent stages of syphilis.

Early Syphilis[†] by Gender and Sexual Behavior Minnesota 2007-2017

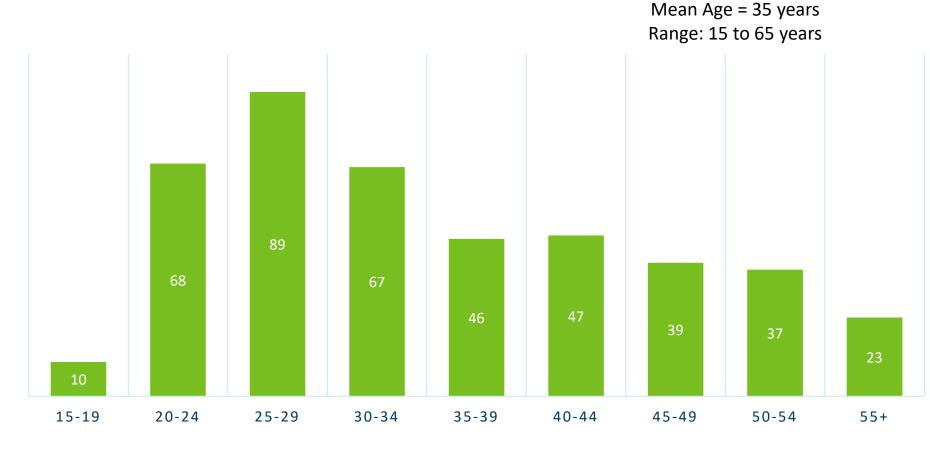
Year	Early Syphilis Cases	Male Cases (%)	MSM Cases
			(% of males)
2007	114	111 (97)	103 (93)
2008	163	158 (97)	140 (89)
2009	117	106 (91)	96 (91)
2010	221	207 (94)	185 (89)
2011	260	246 (95)	218 (89)
2012	214	196 (92)	158 (81)
2013	332	298 (90)	261 (88)
2014	416	374 (90)	283 (76)
2015	431	341 (79)	222 (65)
2016	557	468 (84)	359 (77)
2017	605	511 (84)	426 (83)

MSM=Men who have sex with men



Early Syphilis[†] Cases Among MSM by Age Minnesota, 2017 (n=426)

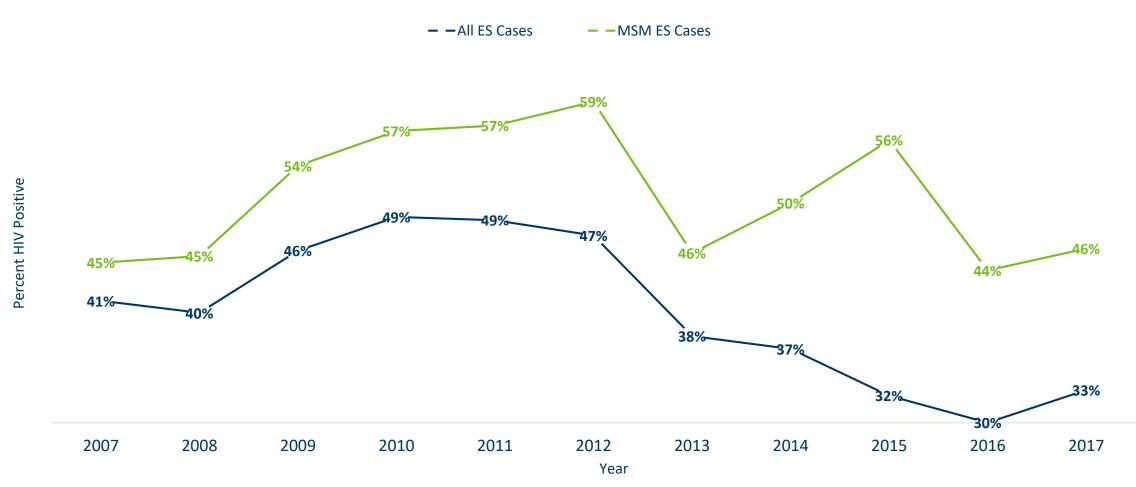




AGE IN YEARS



Early Syphilis[†] (ES) Cases Co-infected with HIV 2007-2017



MSM=Men who have sex with men

[†] Early Syphilis includes primary, secondary, and early latent stages of syphilis.

Characteristics of Early Syphilis[†] Cases Among MSM, Minnesota, 2016

Gay and bisexual men account for 77% of cases among men.

•62% of cases among MSM are White, but a disproportionate number of cases (17%) are African American.

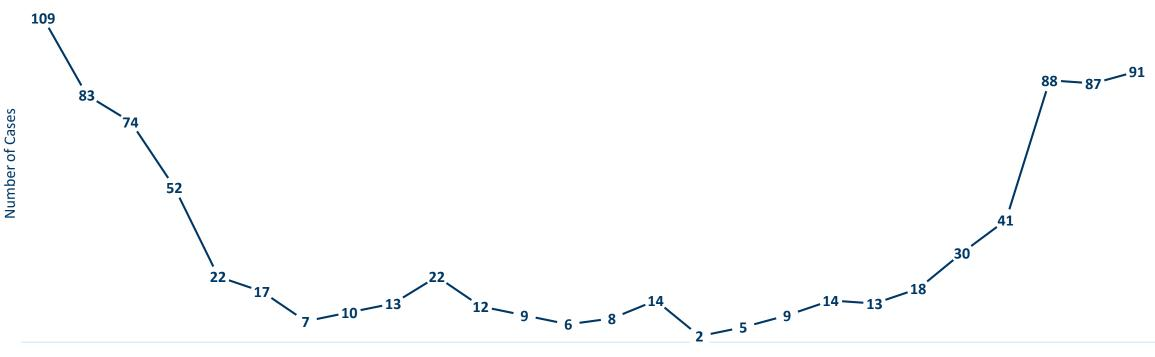
•44% of cases are also infected with HIV.



Topic of Interest: Syphilis Among Females and Congenital Syphilis in Minnesota

Female Early Syphilis Cases

NUMBER OF FEMALE EARLY SYPHILIS CASES

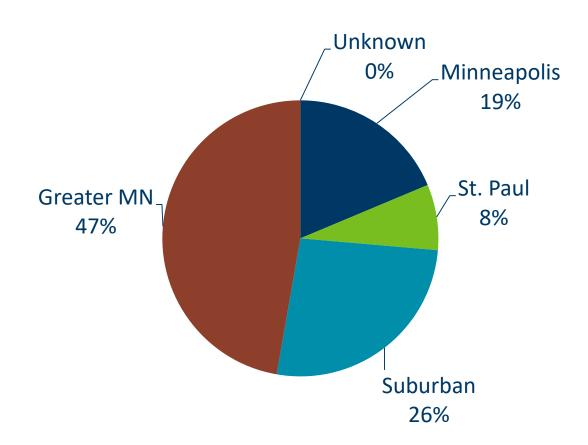


1992 1993 1994 1995 1996 1997 1998 1999 2000 2001 2002 2003 2004 2005 2006 2007 2008 2009 2010 2011 2012 2013 2014 2015 2016 2017



Early Syphilis Infections in Women in Minnesota by Residence at Diagnosis, 2017

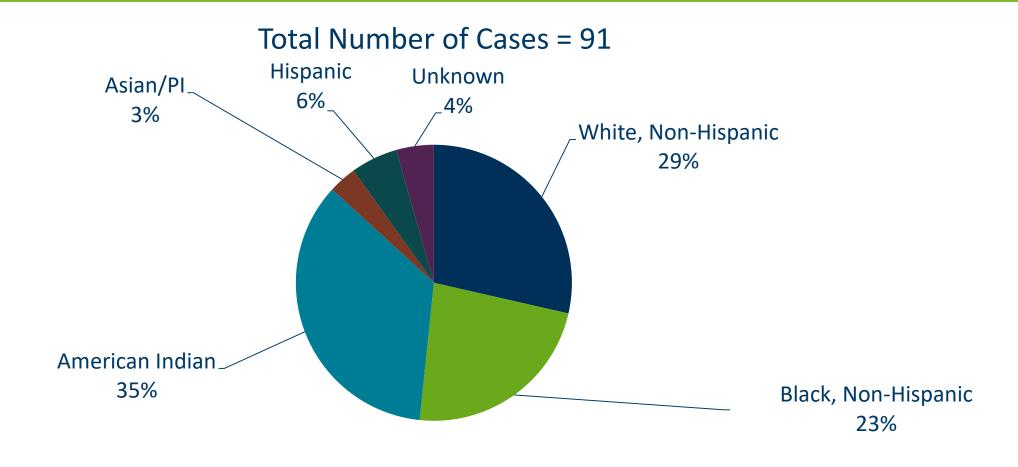
Total Number of Cases = 91



Suburban = Seven-county metro area including Anoka, Carver, Dakota, Hennepin (excluding Minneapolis), Ramsey (excluding St. Paul), Scott, and Washington counties. Greater MN = All other Minnesota counties outside the seven-county metro area.



Early Syphilis Cases in Females by Race Minnesota, 2017



^{*}Includes persons reported with more than one race

What's Being Done in Minnesota?

- The MDH Partner Services Program continues to follow up on early syphilis cases and their sex partners and all pregnant syphilis cases.
- All HIV/Syphilis co-infected cases are assigned to Partner Services for follow-up.
- Physicians are encouraged to screen men who have sex with men at least annually and to ask about sex partners.
- All pregnant females should be screened for syphilis at first prenatal visit, 28 weeks' gestation (at minimum 28-36 weeks), and at delivery.

Summary of STD Trends in Minnesota

- From 2007-2017, the chlamydia rate increased by 71%. The rate of gonorrhea increased by 84%. Rates of reported syphilis increased in 2017 compared to 2016 by 10%.
- Minnesota has seen a resurgence of syphilis over the past decade, with men who have sex with men and those co-infected with HIV being especially impacted. However, the number of females is near the record high for the last decade.
- Persons of color continue to be disproportionately affected by STDs.
- STD rates are highest in the cities of Minneapolis and Saint Paul. However, chlamydia and gonorrhea cases in the Twin Cities suburbs and Greater Minnesota account for 62% of the reported cases in 2017.
- Between 2016 and 2017, early syphilis cases increased by 9%. Men who have sex with men comprised 83% of all male cases in 2017; cases among women are continuing to rise.

Future Updates to STD Reporting and Current Follow-Up

- New case report form to accommodate changes in treatment guidelines, requesting HIV testing status, and PrEP (Pre-Exposure Prophylaxis) usage.
- Case report form is be able to be filled out on a computer and printed to be mailed or faxed in
- All cases co-infected with HIV (diagnosed in the last year)/Gonorrhea, HIV/Syphilis, and Early Syphilis will be continue to be assigned to MDH Partner Services for follow-up
- All Gonorrhea cases continue to have the potential for being contacted by MDH for additional follow-up