This document is made available electronically by the Minnesota Legislative Reference Library as part of an ongoing digital archiving project. http://www.leg.state.mn.us/lrl/lrl.asp 17 - 0904



400 Wabasha Street North, Suite 400 St. Paul, MN 55102 P: 800.657.3769 F: 651.296.8139 | TTY: 651.297.2361 www.mnhousing.gov

September 8, 2017

Mr. Chris Stellar Legislative Reference Library 645 State Office Bldg. 100 Rev. Dr. MLK Jr. Blvd. St. Paul, MN 55155

RE: Minnesota Families Affordable Rental Investment Fund Report 2016

Dear Mr. Stellar,

Since 2000, the Minnesota Legislature has appropriated \$54 million to Minnesota Housing for the Minnesota Families Affordable Rental Investment Fund (MARIF). MARIF has assisted housing sponsors to construct or rehabilitate more than 400 units of housing affordable to tenants with incomes as levels that qualify them for public assistance through the Minnesota Family Investment Program (MFIP).

This report summarizes MARIF activities as of 2016. The Commissioners of Minnesota Housing and the Minnesota Department of Human Services submit this report in fulfillment of the Laws of Minnesota as provided by Laws 2000, Chapter 488, Article 8, Section 2, Subdivision 6.

If you have any questions concerning the content of this report, please contact Kirby Pitman in the Research Division at Minnesota Housing at (651) 296-9843 for more information.



Planning, Research & Evaluation

Minnesota Families Affordable Rental Investment Fund

9/8/2017



Contents

Introduction	. 1
Background	. 1
Affordable Housing Development	. 1
Basic Characteristics of Tenants in MARIF Units	.2
Conclusion	
Data Description	. 6
Appendix A: Description of Data	. 6

Introduction

This report is submitted to the Minnesota Legislature by Minnesota Housing as provided by Laws 2000, chapter 488, article 8, section 2.

Background

Following the Minnesota Legislature's authorization of the program and with an initial appropriation of \$30 million, Minnesota Housing created the Minnesota Families Affordable Rental Investment Fund (MARIF). Minnesota Housing began accepting funding proposals from housing sponsors in late 2000, and finalized the last MARIF loan in June 2007. Under MARIF, Minnesota Housing made deferred loans to housing sponsors for the construction, acquisition, or rehabilitation of permanent rental or permanent supportive housing that includes units affordable to tenants meeting eligibility criteria for Minnesota's Minnesota Family Investment Program (MFIP), the state's welfare reform program for low income families with children.

In 2001, Minnesota Housing received additional appropriations for MARIF from the Minnesota Legislature. Over the life of the program, appropriations totaled \$54 million.

Affordable Housing Development

Using MARIF appropriations and other resources, Minnesota Housing has funded 443 units reserved for tenants with MFIP eligible incomes across 54 developments.¹ The MARIF funds for these units also allowed developments to leverage resources to provide a total of 2,093 new or substantially rehabilitated affordable rental units (see Table 1).

Twenty-five percent of the MARIF-assisted units are located in Greater Minnesota communities and 75% are located in the seven-county Twin Cities metropolitan area. Within the Twin Cities area, MARIF-assisted units are located primarily in the inner cities (65% of the units in the metro area are located within the cities of Minneapolis and Saint Paul).

¹ All MARIF units must be marketed to current and recent MFIP participants. If the owner is unable to find enough qualified current and recent MFIP participants to rent all the MARIF units, at least 60 percent of the MARIF units must be occupied by family households who at the time of application are current MFIP participants or recent MFIP participants. "Recent MFIP participants" means a family who left MFIP for reasons other than disqualification from MFIP due to fraud no more than 24 months prior to the family's application for tenancy in a MARIF unit, and whose income at the time of application is equal to or less than 160 percent of the federal poverty level for the family's size. The remaining MARIF units must be occupied by family households whose income at the time of initial occupancy does not exceed 30 percent of metro median income (adjusted for families of five or more).

Property location	Number of Develop- ments	Percentage of Total Developments	MARIF Loan Amount	Total Units	MARIF- Assisted Units	Percentage of Total MARIF Units
Metro	34	63%	\$43,833,996	1,541	332	75%
Core cities	24		\$27,229,496	935	215	
Suburbs	10		\$16,604,500	606	117	
Greater MN	20	37%	\$11,682,205	552	111	25%
Total closed	54	100%	\$55,516,201	2,093	443	100%

Table 1 Distribution of MARIF Assistance

Eighty-two percent of the MARIF-funded units were new construction/adaptive reuse at the time of funding and 18% were rehabilitation. A total of 33% of the units were supportive housing.

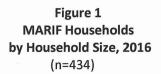
Nearly 60% of the developments with MARIF loans also received funds through another Minnesota Housing deferred loan or first mortgage program. The Economic Development and Housing/ Challenge Fund and the Low and Moderate Income Rental Program with flexible financing were the two programs most frequently used in conjunction with MARIF. Owners of 43% of the developments also received federal housing tax credits allocated by Minnesota Housing in addition to project financing.

Basic Characteristics of Tenants in MARIF Units

Most tenants are small single-parent families.

Historically, demographic information reported to Minnesota Housing by property owners shows that most tenants are families with minor children. In 2016, 91.5% of households assisted were families with one or more minor children; 77.8% of all MARIF households reporting were single-parent families (one adult living with one or more minor children).

A distribution of households by household size is shown in Figure 1, with a median of three people per household. Of those assisted in 2016, 34.5% were one or two person households, 26.3% were three person households and 39.2% were four persons or more.

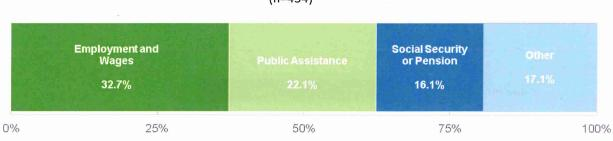


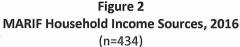
se 1 member	2 members 30.6%	3 members 26.3%	4 members 39.2%	
0%	25%	50%	75%	100%

The median income of tenants in MARIF units is extremely low.

The median 2016 income of households assisted in 2016 was \$12,094 (\$10,138 for 2016 move-ins and \$13,000 for move-ins prior to 2016). The median income for 2016 move-ins was higher than the median for 2015 move-ins (\$8,760).

Among MARIF households assisted during 2016, the greatest proportion (32.7%) reported salary/wages as the **primary** source of household income, which is a decrease from 37.5% of households in 2015. In 2016, 16.1% of households reported Social Security or pension as the primary sources of income, nearly the same as in 2015 (16.0%). Note that Social Security payments may be made either to an older or a disabled household member.





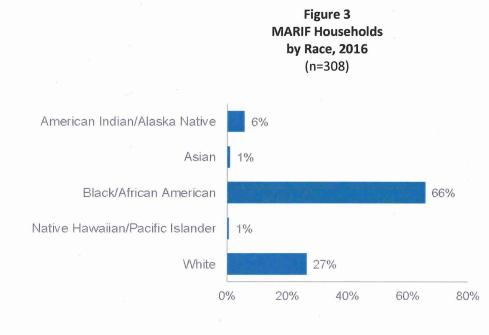
Data from the Minnesota Department of Human Services (DHS) indicate that 57.1% of MARIF households assisted during 2016 were in their system as being enrolled for one or more months of public assistance through MFIP; however, only 22.1% of households reported public assistance as the **primary** source of income, down slightly from 23.1% in 2015. While developments are required to give priority to households enrolled in MFIP, if not enough MFIP households apply to fill all of a development's MARIF units then the development may open the units to other low income households.

DHS data indicate that of the MARIF households reporting in 2016, (i.e., MFIP recipients for whom we have data), nearly 27.4% worked for six months or more during the year, down from 30.9% in 2015.

Approximately three-fourths of MARIF tenants are households of color.

Historically, households of color have occupied at least 50% of the MARIF units available. Of householders assisted in 2016, 73.4% were of a race other than White.

Data reported by property owners also show that 4.8% of MARIF households assisted in 2016 were of Hispanic or Latino ethnicity.



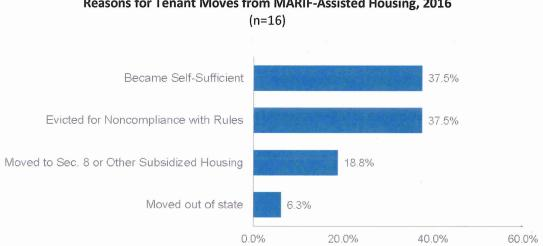
MARIF-assisted tenants move less frequently than low-income renters in general.

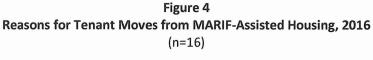
Moves are not necessarily an indicator of household distress; however, studies show that low-income families move more frequently than does the general population and are more likely to make involuntary moves, e.g., caused by eviction or housing affordability problems. Involuntary or unplanned moves can adversely affect families, especially children. Research indicates that children in frequent mover families lag in academic performance compared with their peers, and evidence also suggests a connection between frequent moves and behavior problems in the children of frequent movers.² According to the most recent estimates reported by the Census Bureau, 46% of low-income renter households in the U. S. (households below poverty) had moved to their current housing within the last 2 years and an estimated 27% had lived in the same unit for more than five years.³ Among current tenants of MARIF-assisted housing, 25% had occupied a MARIF unit for one year or less and 41% had occupied a MARIF unit for two years or less. Twenty-nine percent of tenants had occupied a MARIF unit for more than five years.

² Rebecca Cohen and Keith Wardrip, *Should I Stay or Should I Go*? (Center for Housing Policy, February 2011).

³ U.S. Department of Commerce, Bureau of the Census, American Housing Survey, 2015.

Information on reasons for MARIF tenant move-outs is brief. There were only 38 move-outs in 2016 and more than half did not provide a reason for their move. As shown in Figure 4, the most common reasons given for a household move is that the household was either evicted or became self-sufficient (purchased a home or moved to market-rate rental housing). Of households moving out in 2016, 18.8% secured permanent subsidized housing.





Conclusion

MARIF-assisted units provide affordable housing to renters with incomes that qualify them for MFIP assistance. Current information shows that in MARIF-assisted housing:

- Ninety-one percent of households are families with minor children and more than two-thirds of the households are single-parent families.
- Nearly 40% of households include four members or more.
- Household incomes are extremely low.
- Nearly three-fourths are households of color.
- Few households moved out of MARIF-assisted housing in 2016 and their reasons for doing so were largely unstated.

Comments or questions concerning this report should be directed to:

Minnesota Housing 400 Wabasha Street North, Suite 400 Saint Paul, MN 55102 (651) 296-6708 (800) 657-3769 TTY (651) 297-2361 E-mail: <u>mn.housing@state.mn.us</u>

A copy of the report will be available at: <u>www.mnhousing.gov/</u>

Appendix A: Description of Data

Demographic and income data are summarized from reports submitted to Minnesota Housing by property owners during the process of monitoring units for compliance with program rules. Selected characteristics are based on MARIF households reported as of December 31, 2016, that occupied a MARIF unit for one or more months during the year.

The Minnesota Department of Human Services (DHS) provided data on Minnesota Family Investment Program (MFIP) participation; additional data on employment and earnings from the Minnesota Department of Employment and Economic Development are no longer available for this study.