Gambling Control Board

Report to the Governor and Legislature

FY2012 Financial Summary of Licensed Lawful (Charitable) Gambling Organizations

(MS 349.151, Subd. 4(a)(9) requires the Gambling Control Board to report annually to the governor and legislature a financial summary for each licensed organization)

GROSS RECEIPTS, PRIZES PAID, OPERATING EXPENSE, NET PROFITS

\$1,044,917,000	100.0%	Gross Receipts (all money received from the five forms of lawful gambling)
<u>\$855,136,000</u>	81.8%	Less Prizes Paid
<u>\$189,781,000</u>	18.2%	Gross Profit
\$189,781,000	100.0%	Gross Profit
<u>\$105,868,000</u>	55.8%	Less Allowable Expenses (operating expenses directly related to conduct of gambling such as salaries, rent, product, supplies)
\$83,913,000	44.2%	Net Profit

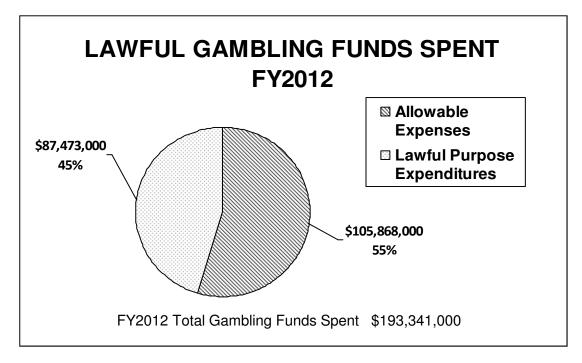
LAWFUL PURPOSE EXPENDITURES (LPE)

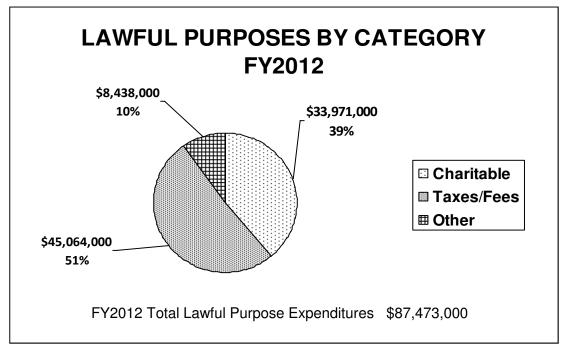
\$87,473,000	46.1%	Total Lawful Purpose Expenditures
<u>\$8,438,000</u>	4.4%	Other LPE (miscellaneous allowed items such as real estate taxes and utilities paid by veteran and fraternal organizations that own their own buildings)
\$33,971,000	17.9%	Charitable Donations (See chart FY2011 Charitable Contributions by Category)
\$45,064,000	23.7%	Taxes and Fees (federal and state taxes related to gambling, the .1% Board fee, and licensing fees paid to Gambling Control Board)

Organization Type:			
Veterans	336	29%	Legions, VFWs, Auxiliaries, etc.
Youth Programs	176	15%	Athletic, musical, etc.
Fire Departments	171	15%	Fire Relief Associations
Lions Clubs	159	14%	Lions
Fraternal / Civic Clubs	150	13%	Eagles, Elks, Moose, Jaycees, etc.
Outdoor	92	8%	ATV, conservation, fishing, hunting, lakes, snowmobile, trails, etc.
Miscellaneous	55	5%	Animal shelters, arts, library, medical, etc.
Religious	34	3%	Churches, schools, Knights of Columbus
*Total	1,173	100%	

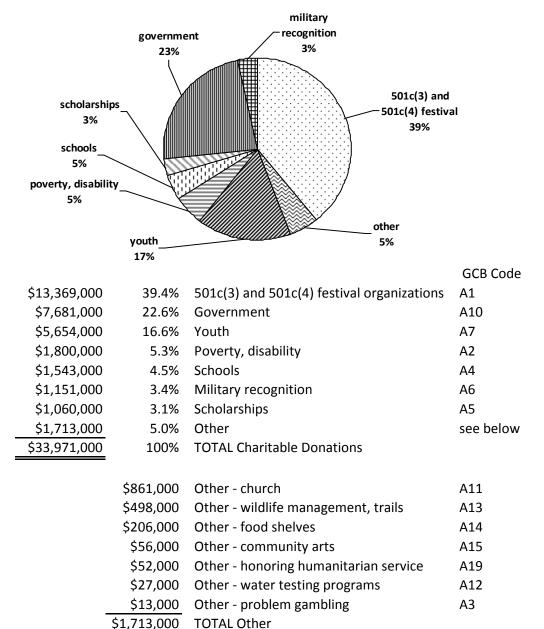
^{*} Report does not include organizations that either did not actively conduct gambling for the entire fiscal year, or organizations which did not submit an Organization Annual Report in time to be included in this summary.

Gambling Control Board





FY2012 CHARITABLE CONTRIBUTIONS BY CATEGORY



		License	Gross		Net	ALLOWABLE E	XPENSES		LAWFUL PURPOSE EXPENDITURES							
Organization Name	City	Number	Receipts	Prizes	Receipts	TOTAL	%	Charitable	%	Other	%	Taxes/Fees	%	TOTAL	%	
Abate of Minn	Marshall	03470	\$103,065	\$67,017	\$36,048	\$8,170	22.7%	\$13,887	38.5%	\$0	0.0%	\$3,767	10.4%	\$17,654	49.0%	
Air Force Assoc General EW Rawlings Chapt	te Minneapolis	02905	\$1,604,982	\$1,239,604	\$365,378	\$232,129	63.5%	\$54,894	15.0%	\$2,799	0.8%	\$79,790	21.8%	\$137,483	37.6%	
Airport Foundation MSP	St. Paul	02752	\$388,644	\$298,310	\$90,334	\$40,637	45.0%	\$32,000	35.4%	\$0	0.0%	\$7,920	8.8%	\$39,920	44.2%	
Aitkin Fire Relief Association	Aitkin	03027	\$424,811	\$353,414	\$71,397	\$46,423	65.0%	\$15,077	21.1%	\$0	0.0%	\$8,306	11.6%	\$23,383	32.8%	
Aitkin Lions Club	Aitkin	01694	\$954,819	\$814,657	\$140,162	\$92,358	65.9%	\$21,018	15.0%	\$0	0.0%	\$30,805	22.0%	\$51,823	37.0%	
Aitkin Quarterbacks Club	Aitkin	02032	\$357,044	\$284,573	\$72,471	\$38,397	53.0%	\$45,972	63.4%	\$0	0.0%	\$7,606	10.5%	\$53,578	73.9%	
Akeley Lions Club	Akeley	02904	\$112,549	\$85,314	\$27,235	\$14,502	53.2%	\$12,250	45.0%	\$0	0.0%	\$3,005	11.0%	\$15,255	56.0%	
Albany Fire Dept Inc	Albany	02784	\$678,328	\$561,224	\$117,104	\$50,182	42.9%	\$41,105	35.1%	\$1,603	1.4%	\$17,515	15.0%	\$60,223	51.4%	
Albany Jaycees	Albany	02474	\$745,207	\$605,190	\$140,017	\$61,496	43.9%	\$52,437	37.5%	\$0	0.0%	\$21,174	15.1%	\$73,611	52.6%	
Albany Lions Club	Albany	02337	\$127,473	\$95,320	\$32,153	\$19,665	61.2%	\$7,630	23.7%	\$0	0.0%	\$3,629	11.3%	\$11,259	35.0%	
Albert Lea Amateur Hockey Association	Albert Lea	01250	\$860,242	\$664,499	\$195,743	\$103,891	53.1%	\$66,023	33.7%	\$0	0.0%	\$23,265	11.9%	\$89,288	45.6%	
Albert Lea Wrestling Boosters	Clarks Grove	35014	\$248,042	\$199,975	\$48,067	\$30,001	62.4%	\$12,000	25.0%	\$0	0.0%	\$5,104	10.6%	\$17,104	35.6%	
Albertville Lions Club	Albertville	01535	\$2,952,134	\$2,523,552	\$428,582	\$218,801	51.1%	\$35,730	8.3%	\$0	0.0%	\$164,030	38.3%	\$199,760	46.6%	
Alborn Sno Devils	Alborn Twp	02479	\$962,581	\$825,616	\$136,965	\$71,314	52.1%	\$11,256	8.2%	\$0	0.0%	\$45,012	32.9%	\$56,268	41.1%	
Aldrich Lions Club	Aldrich	04000	\$111,770	\$90,922	\$20,848	\$12,036	57.7%	\$6,569	31.5%	\$0	0.0%	\$544	2.6%	\$7,113	34.1%	
Alexandria Area Hockey Association	Alexandria	01739	\$174,411	\$89,643	\$84,768	\$25,834	30.5%	\$53,915	63.6%	\$0	0.0%	\$6,753	8.0%	\$60,668	71.6%	
Aliveness Project Minneapolis	Minneapolis	04988	\$886,694	\$685,924	\$200,770	\$106,480	53.0%	\$64,886	32.3%	\$0	0.0%	\$31,174	15.5%	\$96,060	47.8%	
Aliveo Learning Center	Red Wing	36138	\$810,935	\$678,305	\$132,630	\$106,249	80.1%	\$19,650	14.8%	\$100	0.1%	\$20,405	15.4%	\$40,155	30.3%	
Altura Lions Club	Altura	06398	\$77,979	\$57,673	\$20,306	\$6,922	34.1%	\$15,150	74.6%	\$0	0.0%	\$1,826	9.0%	\$16,976	83.6%	
Altura Volunteer Fire Relief Association	Altura	04240	\$391,860	\$303,732	\$88,128	\$61,928	70.3%	\$25,334	28.7%	\$0	0.0%	\$7,417	8.4%	\$32,751	37.2%	
Alvarado Lions Club	Alvarado	03154	\$569,458	\$497,138	\$72,320	\$40,791	56.4%	\$25,819	35.7%	\$0	0.0%	\$10,658	14.7%	\$36,477	50.4%	
Amboy Firemen's Relief Association	Amboy	02035	\$161,140	\$133,705	\$27,435	\$20,502	74.7%	\$6,679	24.3%	\$0	0.0%	\$3,245	11.8%	\$9,924	36.2%	
American Business Womens Chapt Lady Slip	p Oakdale	03162	\$4,345,698	\$3,521,817	\$823,881	\$442,627	53.7%	\$58,482	7.1%	\$916	0.1%	\$269,942	32.8%	\$329,340	40.0%	
American Legion Post 10 Lake Benton	Lake Benton	01069	\$158,414	\$109,230	\$49,184	\$12,657	25.7%	\$21,960	44.6%	\$7,533	15.3%	\$4,789	9.7%	\$34,282	69.7%	
American Legion Post 101 Melrose	Melrose	01053	\$743,834	\$608,107	\$135,727	\$57,080	42.1%	\$33,304	24.5%	\$30,944	22.8%	\$20,820	15.3%	\$85,068	62.7%	
American Legion Post 102 Anoka	Anoka	00010	\$1,487,352	\$1,175,772	\$311,580	\$159,532	51.2%	\$29,053	9.3%	\$50,015	16.1%	\$61,908	19.9%	\$140,976	45.2%	
American Legion Post 104 Litchfield	Litchfield	00518	\$363,593	\$284,404	\$79,189	\$37,217	47.0%	\$17,115	21.6%	\$18,720	23.6%	\$7,895	10.0%	\$43,730	55.2%	
American Legion Post 105 Lyle	Lyle	00247	\$550,045	\$457,321	\$92,724	\$53,701	57.9%	\$15,795	17.0%	\$8,690	9.4%	\$12,785	13.8%	\$37,270	40.2%	
American Legion Post 108 Le Center	Le Center	00587	\$192,696	\$153,348	\$39,348	\$14,208	36.1%	\$6,150	15.6%	\$15,393	39.1%	\$4,377	11.1%	\$25,920	65.9%	
American Legion Post 109 Two Harbors	Two Harbors	00368	\$397,885	\$311,428	\$86,457	\$51,593	59.7%	\$2,803	3.2%	\$15,486	17.9%	\$8,080	9.3%	\$26,369	30.5%	
American Legion Post 11 Mankato	Mankato	00524	\$201,225	\$154,603	\$46,622	\$22,885	49.1%	\$250	0.5%	\$16,237	34.8%	\$5,964	12.8%	\$22,451	48.2%	
American Legion Post 113 Marshall	Marshall	00746	\$387,983	\$301,551	\$86,432	\$25,258	29.2%	\$11,239	13.0%	\$38,642	44.7%	\$8,572	9.9%	\$58,453	67.6%	
American Legion Post 117 Thief River Falls	Thief River Falls	00794	\$1,036,289	\$868,732	\$167,557	\$101,289	60.5%	\$33,561	20.0%	\$12,522	7.5%	\$35,250	21.0%	\$81,333	48.5%	

		License	Gross		Net	ALLOWABLE E	XPENSES								
Organization Name	City	Number	Receipts	Prizes	Receipts	TOTAL	%	Charitable	%	Other	%	Taxes/Fees	%	TOTAL	%
American Legion Post 118 Wayzata	Wayzata	01006	\$229,527	\$169,346	\$60,181	\$11,573	19.2%	\$36,421	60.5%	\$5,000	8.3%	\$4,705	7.8%	\$46,126	76.6%
American Legion Post 119 Byron	Byron	01156	\$240,025	\$175,796	\$64,229	\$27,753	43.2%	\$26,575	41.4%	\$1,000	1.6%	\$5,711	8.9%	\$33,286	51.8%
American Legion Post 12 Long Prairie	Long Prairie	00739	\$300,637	\$235,893	\$64,744	\$29,357	45.3%	\$9,314	14.4%	\$22,892	35.4%	\$7,800	12.0%	\$40,006	61.8%
American Legion Post 121 Watertown	Watertown	02418	\$241,573	\$175,968	\$65,605	\$34,959	53.3%	\$19,999	30.5%	\$903	1.4%	\$6,227	9.5%	\$27,129	41.4%
American Legion Post 122 Deer River	Deer River	00510	\$432,700	\$317,840	\$114,860	\$69,505	60.5%	\$17,096	14.9%	\$18,370	16.0%	\$10,782	9.4%	\$46,248	40.3%
American Legion Post 123 Luverne	Luverne	00498	\$80,034	\$60,891	\$19,143	\$3,891	20.3%	\$4,163	21.7%	\$4,954	25.9%	\$2,101	11.0%	\$11,218	58.6%
American Legion Post 126 Cosmos	Cosmos	00833	\$248,025	\$204,150	\$43,875	\$16,269	37.1%	\$2,772	6.3%	\$17,734	40.4%	\$5,978	13.6%	\$26,484	60.4%
American Legion Post 130 Jackson	Jackson	00251	\$170,544	\$131,200	\$39,344	\$24,157	61.4%	\$4,797	12.2%	\$11,250	28.6%	\$4,933	12.5%	\$20,980	53.3%
American Legion Post 131 Maple Lake	Maple Lake	00623	\$870,981	\$713,797	\$157,184	\$62,910	40.0%	\$25,790	16.4%	\$31,305	19.9%	\$26,411	16.8%	\$83,506	53.1%
American Legion Post 132 New Ulm	New Ulm	00417	\$604,374	\$449,898	\$154,476	\$115,131	74.5%	\$30,068	19.5%	\$31,101	20.1%	\$15,216	9.9%	\$76,385	49.4%
American Legion Post 134 Aux Walker	Walker	00105	\$72,972	\$51,962	\$21,010	\$12,652	60.2%	\$4,300	20.5%	\$300	1.4%	\$2,149	10.2%	\$6,749	32.1%
American Legion Post 134 Walker	Walker	00115	\$1,086,804	\$881,191	\$205,613	\$111,124	54.0%	\$25,757	12.5%	\$38,431	18.7%	\$41,304	20.1%	\$105,492	51.3%
American Legion Post 135	Hector	01273	\$68,209	\$54,872	\$13,337	\$5,544	41.6%	\$3,932	29.5%	\$2,241	16.8%	\$1,711	12.8%	\$7,884	59.1%
American Legion Post 136 Flensburg	Flensburg	02663	\$242,128	\$202,939	\$39,189	\$20,362	52.0%	\$8,262	21.1%	\$810	2.1%	\$5,085	13.0%	\$14,157	36.1%
American Legion Post 137 Royalton	Royalton	00785	\$126,586	\$94,946	\$31,640	\$7,286	23.0%	\$11,722	37.0%	\$7,804	24.7%	\$3,565	11.3%	\$23,091	73.0%
American Legion Post 141 Silver Lake	Silver Lake	00123	\$187,059	\$143,918	\$43,141	\$17,966	41.6%	\$9,454	21.9%	\$6,642	15.4%	\$3,371	7.8%	\$19,467	45.1%
American Legion Post 145 Howard Lake	Howard Lake	01342	\$467,736	\$375,141	\$92,595	\$28,692	31.0%	\$10,253	11.1%	\$32,522	35.1%	\$11,105	12.0%	\$53,880	58.2%
American Legion Post 146 Adams	Adams	00352	\$166,395	\$135,343	\$31,052	\$18,816	60.6%	\$9,923	32.0%	-\$4,753	-15.3%	\$4,256	13.7%	\$9,426	30.4%
American Legion Post 147 Big Lake	Big Lake	01195	\$1,968,341	\$1,640,236	\$328,106	\$198,372	60.5%	\$2,532	0.8%	\$0	0.0%	\$111,231	33.9%	\$113,763	34.7%
American Legion Post 149 Morristown	Morristown	00660	\$230,909	\$162,746	\$68,163	\$30,544	44.8%	\$16,013	23.5%	\$15,492	22.7%	\$7,871	11.5%	\$39,376	57.8%
American Legion Post 150 Waconia	Waconia	01659	\$50,736	\$41,347	\$9,389	\$5,928	63.1%	\$915	9.7%	\$0	0.0%	\$1,128	12.0%	\$2,043	21.8%
American Legion Post 157 East Grand Forks	East Grand Forks	00456	\$2,746,796	\$2,334,724	\$412,072	\$151,667	36.8%	\$65,928	16.0%	\$23,497	5.7%	\$152,606	37.0%	\$242,031	58.7%
American Legion Post 16 Bagley	Bagley	00977	\$665,364	\$553,680	\$111,684	\$61,189	54.8%	\$11,406	10.2%	\$24,010	21.5%	\$17,737	15.9%	\$53,153	47.6%
American Legion Post 164 Stewartville	Stewartville	01093	\$498,258	\$399,282	\$98,977	\$49,119	49.6%	\$13,131	13.3%	\$27,752	28.0%	\$11,104	11.2%	\$51,987	52.5%
American Legion Post 165 Bricelyn	Bricelyn	01183	\$75,072	\$62,734	\$12,338	\$4,670	37.8%	\$820	6.6%	\$4,668	37.8%	\$1,933	15.7%	\$7,421	60.1%
American Legion Post 167 Willmar	Willmar	00586	\$1,196,293	\$985,683	\$210,610	\$114,550	54.4%	\$43,835	20.8%	\$13,805	6.6%	\$46,853	22.2%	\$104,493	49.6%
American Legion Post 168 White Bear Lake	White Bear Lake	00539	\$1,020,475	\$845,109	\$175,366	\$171,197	97.6%	\$8,573	4.9%	\$38,072	21.7%	\$40,415	23.0%	\$87,060	49.6%
American Legion Post 172 Osseo	Osseo	00104	\$3,351,564	\$2,878,131	\$473,433	\$189,837	40.1%	\$17,156	3.6%	\$77,278	16.3%	\$171,598	36.2%	\$266,032	56.2%
American Legion Post 173 Tracy	Tracy	00327	\$253,514	\$201,851	\$51,663	\$36,115	69.9%	\$5,288	10.2%	\$70	0.1%	\$6,091	11.8%	\$11,449	22.2%
American Legion Post 1776 Apple Valley	Apple Valley	00694	\$5,322,234	\$4,524,651	\$797,583	\$265,481	33.3%	\$118,946	14.9%	\$84,794	10.6%	\$337,653	42.3%	\$541,393	67.9%
American Legion Post 178 Milaca	Milaca	00530	\$449,185	\$369,749	\$79,436	\$45,123	56.8%	\$5,052	6.4%	\$19,965	25.1%	\$12,258	15.4%	\$37,275	46.9%
American Legion Post 179 Plainview	Plainview	00090	\$308,143	\$243,950	\$64,193	\$34,079	53.1%	\$13,815	21.5%	\$8,455	13.2%	\$5,414	8.4%	\$27,684	43.1%
American Legion Post 181 Lake Park	Lake Park	00577	\$111,341	\$82,173	\$29,168	\$16,182	55.5%	\$1,623	5.6%	\$6,724	23.1%	\$3,139	10.8%	\$11,486	39.4%

		License	Gross		Net	ALLOWABLE E	XPENSES								
Organization Name	City	Number	Receipts	Prizes	Receipts	TOTAL	%	Charitable	%	Other	%	Taxes/Fees	%	TOTAL	%
American Legion Post 184 Pine Island	Pine Island	00308	\$507,140	\$405,074	\$102,066	\$58,667	57.5%	\$1,600	1.6%	\$28,141	27.6%	\$2,847	2.8%	\$32,588	31.9%
American Legion Post 187 Glenwood	Glenwood	00509	\$316,565	\$254,947	\$61,618	\$42,367	68.8%	\$4,819	7.8%	\$5,348	8.7%	\$8,016	13.0%	\$18,183	29.5%
American Legion Post 189 Farmington	Farmington	00147	\$1,027,526	\$824,523	\$203,003	\$109,984	54.2%	\$5,532	2.7%	\$39,850	19.6%	\$35,246	17.4%	\$80,628	39.7%
American Legion Post 19 Madelia	Madelia	02091	\$479,210	\$408,793	\$70,417	\$35,439	50.3%	\$8,805	12.5%	\$20,105	28.6%	\$12,600	17.9%	\$41,510	58.9%
American Legion Post 190 St. Charles	St. Charles	00093	\$104,721	\$83,750	\$20,971	\$15,541	74.1%	\$6,310	30.1%	\$100	0.5%	\$2,819	13.4%	\$9,229	44.0%
American Legion Post 191 Caledonia	Caledonia	00773	\$262,208	\$215,575	\$46,633	\$19,602	42.0%	\$15,334	32.9%	\$9,377	20.1%	\$7,591	16.3%	\$32,302	69.3%
American Legion Post 192 Elmore	Elmore	01699	\$361,383	\$284,834	\$76,549	\$87,174	113.9%	\$11,323	14.8%	\$4,362	5.7%	\$10,370	13.5%	\$26,055	34.0%
American Legion Post 2 Shakopee	Shakopee	00466	\$342,406	\$273,570	\$68,836	\$27,456	39.9%	\$3,086	4.5%	\$39,132	56.8%	\$5,758	8.4%	\$47,976	69.7%
American Legion Post 20 Crookston	Crookston	00471	\$1,138,932	\$937,226	\$201,706	\$113,460	56.3%	\$20,697	10.3%	\$19,121	9.5%	\$41,042	20.3%	\$80,860	40.1%
American Legion Post 202 Hackensack	Hackensack	00972	\$668,764	\$572,218	\$96,546	\$61,459	63.7%	\$10,796	11.2%	\$3,437	3.6%	\$15,756	16.3%	\$29,989	31.1%
American Legion Post 207 Cleveland	Cleveland	01227	\$226,013	\$171,729	\$54,284	\$11,056	20.4%	\$36,213	66.7%	\$7,138	13.1%	\$3,826	7.0%	\$47,177	86.9%
American Legion Post 21 Moorhead	Moorhead	00507	\$1,638,044	\$1,300,737	\$337,307	\$198,559	58.9%	\$35,171	10.4%	\$57,149	16.9%	\$55,712	16.5%	\$148,032	43.9%
American Legion Post 210 Wells	Wells	00360	\$110,807	\$84,947	\$25,860	\$15,122	58.5%	\$2,212	8.6%	\$6,943	26.8%	\$2,412	9.3%	\$11,567	44.7%
American Legion Post 211 Holdingford	Holdingford	01416	\$248,172	\$195,443	\$52,729	\$23,425	44.4%	\$19,083	36.2%	\$6,275	11.9%	\$6,250	11.9%	\$31,608	59.9%
American Legion Post 212 Park Rapids	Park Rapids	00220	\$2,767,037	\$2,397,905	\$369,132	\$147,089	39.8%	\$11,917	3.2%	\$46,059	12.5%	\$150,945	40.9%	\$208,921	56.6%
American Legion Post 214 Lancaster	Lancaster	01075	\$118,648	\$100,716	\$17,932	\$8,632	48.1%	\$3,941	22.0%	\$0	0.0%	\$2,924	16.3%	\$6,865	38.3%
American Legion Post 216 Princeton	Princeton	00241	\$240,897	\$198,779	\$42,118	\$33,460	79.4%	\$1,775	4.2%	\$0	0.0%	\$6,056	14.4%	\$7,831	18.6%
American Legion Post 217 Baudette	Baudette	88000	\$1,060,896	\$914,609	\$146,287	\$58,680	40.1%	\$19,017	13.0%	\$58,020	39.7%	\$41,747	28.5%	\$118,784	81.2%
American Legion Post 22 Red Lake Falls	Red Lake Falls	01101	\$193,361	\$152,276	\$41,084	\$16,289	39.6%	\$4,337	10.6%	\$18,865	45.9%	\$4,057	9.9%	\$27,259	66.3%
American Legion Post 220 Mountain Iron	Mountain Iron	00751	\$28,567	\$22,159	\$6,408	\$3,224	50.3%	\$1,807	28.2%	\$1,245	19.4%	\$852	13.3%	\$3,904	60.9%
American Legion Post 225 Forest Lake	Forest Lake	00131	\$731,734	\$519,175	\$212,559	\$130,110	61.2%	\$19,768	9.3%	\$63,374	29.8%	\$17,882	8.4%	\$101,024	47.5%
American Legion Post 228 Waseca	Waseca	00135	\$269,697	\$208,579	\$61,118	\$33,809	55.3%	\$8,016	13.1%	\$19,632	32.1%	\$5,499	9.0%	\$33,147	54.2%
American Legion Post 234 Minneapolis	Minneapolis	00733	\$304,794	\$256,954	\$47,840	\$22,473	47.0%	\$2,714	5.7%	\$1,261	2.6%	\$11,405	23.8%	\$15,380	32.1%
American Legion Post 237 Balaton	Balaton	00747	\$65,614	\$49,163	\$16,451	\$9,253	56.2%	\$1,501	9.1%	\$0	0.0%	\$1,767	10.7%	\$3,268	19.9%
American Legion Post 239 Virginia	Virginia	00948	\$504,015	\$420,554	\$83,461	\$49,545	59.4%	\$4,640	5.6%	\$16,019	19.2%	\$11,500	13.8%	\$32,159	38.5%
American Legion Post 24 Roseau	Roseau	00118	\$1,034,324	\$844,377	\$189,947	\$122,495	64.5%	\$6,435	3.4%	\$22,907	12.1%	\$41,434	21.8%	\$70,776	37.3%
American Legion Post 241 Aurora	Aurora	00130	\$606,253	\$535,300	\$70,953	\$35,123	49.5%	\$3,911	5.5%	\$12,243	17.3%	\$17,203	24.2%	\$33,357	47.0%
American Legion Post 242 Fisher	Fisher	00865	\$364,857	\$302,171	\$62,686	\$22,170	35.4%	\$7,478	11.9%	\$3,911	6.2%	\$9,545	15.2%	\$20,934	33.4%
American Legion Post 243 Askov	Askov	02392	\$317,902	\$257,577	\$60,325	\$41,549	68.9%	\$19,139	31.7%	\$0	0.0%	\$6,713	11.1%	\$25,852	42.9%
American Legion Post 249 Spring Grove	Spring Grove	01443	\$349,811	\$280,790	\$69,021	\$30,062	43.6%	\$14,203	20.6%	\$18,337	26.6%	\$6,390	9.3%	\$38,930	56.4%
American Legion Post 25 Warroad	Warroad	01593	\$747,012	\$646,304	\$100,708	\$45,652	45.3%	\$4,977	4.9%	\$20,878	20.7%	\$21,074	20.9%	\$46,929	46.6%
American Legion Post 251 Robbinsdale	Robbinsdale	01173	\$1,366,771	\$1,166,614	\$200,157	\$129,993	64.9%	\$9,170	4.6%	\$0	0.0%	\$56,866	28.4%	\$66,036	33.0%
American Legion Post 253 Lowry	Lowry	02319	\$795,716	\$685,224	\$110,492	\$51,058	46.2%	\$14,640	13.2%	\$9,039	8.2%	\$22,128	20.0%	\$45,807	41.5%

		License	Gross		Net	ALLOWABLE E	XPENSES	 							
Organization Name	City	Number	Receipts	Prizes	Receipts	TOTAL	%	Charitable	%	Other	%	Taxes/Fees	%	TOTAL	%
American Legion Post 254 Sauk Rapids	Sauk Rapids	00944	\$478,686	\$368,234	\$110,452	\$50,939	46.1%	\$5,031	4.6%	\$39,080	35.4%	\$11,911	10.8%	\$56,022	50.7%
American Legion Post 255 Brainerd	Brainerd	00529	\$957,881	\$791,312	\$166,569	\$100,160	60.1%	\$13,583	8.2%	\$32,480	19.5%	\$25,453	15.3%	\$71,516	42.9%
American Legion Post 257 Springfield	Springfield	00106	\$207,323	\$165,810	\$41,513	\$19,208	46.3%	\$11,842	28.5%	\$5,275	12.7%	\$5,013	12.1%	\$22,130	53.3%
American Legion Post 259 Excelsior	Shorewood	00229	\$565,078	\$444,704	\$120,374	\$74,015	61.5%	\$12,033	10.0%	\$21,616	18.0%	\$13,722	11.4%	\$47,371	39.4%
American Legion Post 260 Monticello	Monticello	00672	\$1,945,801	\$1,643,019	\$302,782	\$141,787	46.8%	\$12,214	4.0%	\$46,176	15.3%	\$95,363	31.5%	\$153,753	50.8%
American Legion Post 261 Kimball	Kimball	00575	\$435,797	\$347,098	\$88,699	\$44,731	50.4%	\$14,774	16.7%	\$17,747	20.0%	\$9,351	10.5%	\$41,872	47.2%
American Legion Post 262 Cloquet	Cloquet	00355	\$249,948	\$218,648	\$31,300	\$14,649	46.8%	\$3,013	9.6%	\$7,775	24.8%	\$6,231	19.9%	\$17,019	54.4%
American Legion Post 264 Glenville	Glenville	01304	\$226,916	\$183,680	\$43,236	\$23,038	53.3%	\$7,706	17.8%	\$5,095	11.8%	\$5,457	12.6%	\$18,258	42.2%
American Legion Post 267 Walnut Grove	Walnut Grove	05547	\$27,033	\$21,135	\$5,898	\$4,168	70.7%	\$755	12.8%	\$1,963	33.3%	\$1,267	21.5%	\$3,985	67.6%
American Legion Post 269 Madison Lake	Madison Lake	01248	\$364,052	\$287,763	\$76,289	\$42,856	56.2%	\$24,702	32.4%	\$7,000	9.2%	\$6,908	9.1%	\$38,610	50.6%
American Legion Post 27 Warren	Warren	00325	\$481,045	\$403,670	\$77,375	\$32,988	42.6%	\$3,539	4.6%	\$20,962	27.1%	\$11,963	15.5%	\$36,464	47.1%
American Legion Post 270 Buffalo	Buffalo	00917	\$4,802,094	\$4,203,664	\$598,431	\$294,834	49.3%	\$21,073	3.5%	\$45,119	7.5%	\$296,052	49.5%	\$362,244	60.5%
American Legion Post 271 Paynesville	Paynesville	00296	\$353,516	\$266,903	\$86,613	\$57,066	65.9%	\$2,337	2.7%	\$17,279	19.9%	\$8,221	9.5%	\$27,837	32.1%
American Legion Post 284 Cass Lake	Cass Lake	01082	\$216,916	\$174,443	\$42,474	\$23,886	56.2%	\$1,685	4.0%	\$11,829	27.9%	\$5,538	13.0%	\$19,052	44.9%
American Legion Post 29 Morris	Morris	00324	\$553,548	\$442,804	\$110,744	\$76,309	68.9%	\$10,015	9.0%	\$6,248	5.6%	\$11,849	10.7%	\$28,112	25.4%
American Legion Post 290 Aux Cambridge	Cambridge	01000	\$728,168	\$602,808	\$125,360	\$73,868	58.9%	\$8,910	7.1%	\$11,734	9.4%	\$25,266	20.2%	\$45,910	36.6%
American Legion Post 290 Cambridge	Cambridge	00034	\$696,901	\$585,266	\$111,636	\$43,969	39.4%	\$8,293	7.4%	\$11,748	10.5%	\$19,991	17.9%	\$40,032	35.9%
American Legion Post 294 Lake Crystal	Lake Crystal	00343	\$371,011	\$291,279	\$79,732	\$47,985	60.2%	\$1,888	2.4%	\$25,906	32.5%	\$7,755	9.7%	\$35,549	44.6%
American Legion Post 298 Foley	Foley	00138	\$289,522	\$243,658	\$45,864	\$27,160	59.2%	\$7,216	15.7%	\$7,939	17.3%	\$4,713	10.3%	\$19,868	43.3%
American Legion Post 299 Mabel	Mabel	00208	\$404,655	\$325,853	\$78,802	\$27,862	35.4%	\$24,715	31.4%	\$14,724	18.7%	\$8,742	11.1%	\$48,181	61.1%
American Legion Post 30 Fergus Falls	Fergus Falls	00095	\$856,838	\$688,612	\$168,227	\$87,150	51.8%	\$19,408	11.5%	\$34,935	20.8%	\$20,735	12.3%	\$75,078	44.6%
American Legion Post 303 Fridley	Fridley	00001	\$2,589,853	\$2,158,196	\$431,657	\$195,699	45.3%	\$20,210	4.7%	\$33,448	7.7%	\$142,019	32.9%	\$195,677	45.3%
American Legion Post 304 Gonvick	Gonvick	01162	\$66,320	\$53,210	\$13,110	\$7,981	60.9%	\$725	5.5%	\$2,560	19.5%	\$1,758	13.4%	\$5,043	38.5%
American Legion Post 309 Belview	Belview	01260	\$64,476	\$50,284	\$14,192	\$5,535	39.0%	\$3,628	25.6%	\$612	4.3%	\$1,849	13.0%	\$6,089	42.9%
American Legion Post 311 Elysian	Elysian	01027	\$449,234	\$356,919	\$92,315	\$43,372	47.0%	\$24,006	26.0%	\$11,217	12.2%	\$10,531	11.4%	\$45,754	49.6%
American Legion Post 315 Lake Bronson	Lake Bronson	00462	\$236,690	\$195,189	\$41,501	\$25,189	60.7%	\$4,750	11.4%	\$9,953	24.0%	\$6,909	16.6%	\$21,612	52.1%
American Legion Post 317 Emmons	Emmons	00300	\$119,797	\$93,889	\$25,908	\$6,566	25.3%	\$1,680	6.5%	\$9,187	35.5%	\$2,877	11.1%	\$13,744	53.0%
American Legion Post 318 Fulda	Fulda	00755	\$313,902	\$252,410	\$61,492	\$26,355	42.9%	\$22,120	36.0%	\$0	0.0%	\$7,404	12.0%	\$29,524	48.0%
American Legion Post 320 Hopkins	Hopkins	00225	\$1,540,063	\$1,336,971	\$203,092	\$106,614	52.5%	\$7,810	3.8%	\$16,821	8.3%	\$73,599	36.2%	\$98,230	48.4%
American Legion Post 322 Currie	Currie	01014	\$67,577	\$57,889	\$9,688	\$8,163	84.3%	\$2,554	26.4%	\$1,161	12.0%	\$2,035	21.0%	\$5,750	59.3%
American Legion Post 323 Clearwater	Clearwater	00399	\$1,074,596	\$806,101	\$268,495	\$136,025	50.7%	\$45,287	16.9%	\$48,263	18.0%	\$34,465	12.8%	\$128,015	47.7%
American Legion Post 328 St. Joseph	St. Joseph	01373	\$586,525	\$490,364	\$96,161	\$28,734	29.9%	\$18,204	18.9%	\$28,428	29.6%	\$12,388	12.9%	\$59,020	61.4%
American Legion Post 33 St. James	St. James	00190	\$314,492	\$235,629	\$78,863	\$34,381	43.6%	\$13,679	17.3%	\$20,771	26.3%	\$7,885	10.0%	\$42,335	53.7%

		License	Gross		Net	ALLOWABLE E	XPENSES								
Organization Name	City	Number	Receipts	Prizes	Receipts	TOTAL	%	Charitable	%	Other	%	Taxes/Fees	%	TOTAL	%
American Legion Post 330 Hayfield	Hayfield	01404	\$188,339	\$143,189	\$45,150	\$18,263	40.4%	\$6,812	15.1%	\$13,225	29.3%	\$6,101	13.5%	\$26,138	57.9%
American Legion Post 331 Oslo	Oslo	00786	\$81,445	\$68,530	\$12,915	\$8,117	62.8%	\$700	5.4%	\$2,701	20.9%	\$1,883	14.6%	\$5,284	40.9%
American Legion Post 333 Kasson	Kasson	00363	\$707,473	\$587,605	\$119,868	\$68,703	57.3%	\$16,828	14.0%	\$14,158	11.8%	\$17,313	14.4%	\$48,299	40.3%
American Legion Post 334 Coon Rapids	Coon Rapids	00127	\$1,909,798	\$1,558,975	\$350,823	\$183,914	52.4%	\$18,858	5.4%	\$68,818	19.6%	\$86,354	24.6%	\$174,030	49.6%
American Legion Post 343 Norwood	Norwood Young An	01863	\$143,136	\$115,524	\$27,612	\$21,206	76.8%	\$8,150	29.5%	\$0	0.0%	\$2,807	10.2%	\$10,957	39.7%
American Legion Post 353 Argyle	Argyle	00302	\$227,937	\$192,076	\$35,861	\$16,808	46.9%	\$2,885	8.0%	\$9,319	26.0%	\$5,626	15.7%	\$17,830	49.7%
American Legion Post 357 Ashby	Ashby	01367	\$1,479,692	\$1,269,853	\$209,839	\$99,922	47.6%	\$17,994	8.6%	\$18,857	9.0%	\$65,858	31.4%	\$102,709	48.9%
American Legion Post 359 Milan	Milan	02534	\$37,801	\$31,213	\$6,588	\$3,902	59.2%	\$2,850	43.3%	\$0	0.0%	\$930	14.1%	\$3,780	57.4%
American Legion Post 36 Fairmont	Fairmont	00351	\$601,826	\$505,836	\$95,990	\$46,616	48.6%	\$27,509	28.7%	\$0	0.0%	\$13,930	14.5%	\$41,439	43.2%
American Legion Post 361 Denham	Willow River	02277	\$509,385	\$420,375	\$89,010	\$51,131	57.4%	\$18,947	21.3%	\$2,900	3.3%	\$11,067	12.4%	\$32,914	37.0%
American Legion Post 368 Backus	Backus	02865	\$811,250	\$678,978	\$132,273	\$74,147	56.1%	\$15,571	11.8%	\$11,453	8.7%	\$24,631	18.6%	\$51,655	39.1%
American Legion Post 37 St. Peter	St. Peter	00307	\$437,593	\$335,812	\$101,781	\$60,569	59.5%	\$10,508	10.3%	\$24,092	23.7%	\$10,901	10.7%	\$45,501	44.7%
American Legion Post 38 Redwood Falls	Redwood Falls	01339	\$149,433	\$119,736	\$29,697	\$12,115	40.8%	\$5,950	20.0%	\$7,509	25.3%	\$3,073	10.3%	\$16,532	55.7%
American Legion Post 381 Eden Valley	Eden Valley	00133	\$216,547	\$179,333	\$37,214	\$20,821	55.9%	\$12,541	33.7%	\$3,665	9.8%	\$8,391	22.5%	\$24,597	66.1%
American Legion Post 39 North St. Paul	North St. Paul	01196	\$1,849,148	\$1,517,431	\$331,717	\$162,229	48.9%	\$17,629	5.3%	\$44,159	13.3%	\$91,828	27.7%	\$153,616	46.3%
American Legion Post 390 Stephen	Stephen	02765	\$422,504	\$365,829	\$56,675	\$22,358	39.4%	\$9,600	16.9%	\$13,366	23.6%	\$8,528	15.0%	\$31,494	55.6%
American Legion Post 391 Storden	Storden	00143	\$219,672	\$183,195	\$36,477	\$10,133	27.8%	\$7,234	19.8%	\$10,203	28.0%	\$4,611	12.6%	\$22,048	60.4%
American Legion Post 398 Mound	Mound	00137	\$936,789	\$752,246	\$184,543	\$105,880	57.4%	\$36,060	19.5%	\$13,124	7.1%	\$27,356	14.8%	\$76,540	41.5%
American Legion Post 40 Lanesboro	Lanesboro	03053	\$260,717	\$207,223	\$53,494	\$28,892	54.0%	\$7,020	13.1%	\$12,640	23.6%	\$4,834	9.0%	\$24,494	45.8%
American Legion Post 400 Canton	Canton	02367	\$212,103	\$164,501	\$47,602	\$20,721	43.5%	\$20,015	42.0%	\$312	0.7%	\$4,111	8.6%	\$24,438	51.3%
American Legion Post 404 Alden	Alden	00983	\$86,518	\$67,323	\$19,195	\$5,234	27.3%	\$1,182	6.2%	\$3,814	19.9%	\$4,223	22.0%	\$9,219	48.0%
American Legion Post 408 Green Isle	Green Isle	02255	\$151,063	\$109,867	\$41,196	\$21,440	52.0%	\$15,922	38.6%	\$600	1.5%	\$2,615	6.3%	\$19,137	46.5%
American Legion Post 41 Lamberton	Lamberton	00659	\$95,895	\$78,593	\$17,302	\$10,300	59.5%	\$1,195	6.9%	\$1,863	10.8%	\$2,726	15.8%	\$5,784	33.4%
American Legion Post 417 Long Prairie	Long Prairie	92229	\$164,346	\$135,978	\$28,368	\$5,371	18.9%	\$10,706	37.7%	\$10,536	37.1%	\$3,481	12.3%	\$24,723	87.2%
American Legion Post 423 Houston	Houston	02203	\$153,795	\$124,865	\$28,930	\$12,018	41.5%	\$3,514	12.1%	\$9,556	33.0%	\$6,490	22.4%	\$19,560	67.6%
American Legion Post 428 Waite Park	Waite Park	00164	\$1,626,026	\$1,311,298	\$314,728	\$169,753	53.9%	\$18,270	5.8%	\$43,152	13.7%	\$73,521	23.4%	\$134,943	42.9%
American Legion Post 43 Faribault	Faribault	00275	\$582,217	\$467,717	\$114,500	\$59,839	52.3%	\$17,087	14.9%	\$11,900	10.4%	\$16,045	14.0%	\$45,032	39.3%
American Legion Post 431 Twin Valley	Twin Valley	00074	\$301,000	\$257,083	\$43,917	\$22,667	51.6%	\$14,280	32.5%	\$2,521	5.7%	\$8,100	18.4%	\$24,901	56.7%
American Legion Post 433 Gaylord	Gaylord	01239	\$90,174	\$65,437	\$24,737	\$13,029	52.7%	\$3,274	13.2%	\$4,515	18.3%	\$2,480	10.0%	\$10,269	41.5%
American Legion Post 435 Aux Richfield	Richfield	02574	\$37,295	\$18,585	\$18,710	\$6,279	33.6%	\$13,480	72.0%	\$350	1.9%	\$2,227	11.9%	\$16,057	85.8%
American Legion Post 435 Richfield	Richfield	00227	\$1,566,780	\$1,250,333	\$316,447	\$211,690	66.9%	\$11,175	3.5%	\$302	0.1%	\$81,454	25.7%	\$92,931	29.4%
American Legion Post 444 Middle River	Middle River	01567	\$316,307	\$259,432	\$56,875	\$34,872	61.3%	\$4,218	7.4%	\$9,445	16.6%	\$6,913	12.2%	\$20,576	36.2%
American Legion Post 445 Karlstad	Karlstad	02820	\$171,497	\$145,048	\$26,449	\$11,631	44.0%	\$6,083	23.0%	\$5,489	20.8%	\$4,146	15.7%	\$15,718	59.4%

		License	Gross		Net	ALLOWABLE E	XPENSES	_								
Organization Name	City	Number	Receipts	Prizes	Receipts	TOTAL	%	Charitable	%	Other	%	Taxes/Fees	%	TOTAL	%	
American Legion Post 452 Keewatin	Keewatin	00551	\$311,514	\$272,903	\$38,611	\$30,427	78.8%	\$484	1.3%	\$6,263	16.2%	\$5,770	14.9%	\$12,517	32.4%	
American Legion Post 454 Kiester	Kiester	00790	\$151,787	\$120,316	\$31,471	\$9,339	29.7%	\$3,815	12.1%	\$13,541	43.0%	\$3,436	10.9%	\$20,792	66.1%	
American Legion Post 455 Cold Spring	Cold Spring	01579	\$294,059	\$252,953	\$41,106	\$20,310	49.4%	\$5,144	12.5%	\$10,047	24.4%	\$6,824	16.6%	\$22,015	53.6%	
American Legion Post 456 Sebeka	Sebeka	01550	\$279,530	\$216,136	\$63,394	\$45,373	71.6%	\$8,758	13.8%	\$5,200	8.2%	\$7,655	12.1%	\$21,613	34.1%	
American Legion Post 46 Little Falls	Little Falls	00838	\$721,069	\$593,329	\$127,739	\$65,003	50.9%	\$27,124	21.2%	\$22,567	17.7%	\$20,183	15.8%	\$69,874	54.7%	
American Legion Post 464 Brewster	Brewster	00648	\$78,494	\$62,183	\$16,311	\$6,442	39.5%	\$5,230	32.1%	\$2,246	13.8%	\$2,061	12.6%	\$9,537	58.5%	
American Legion Post 47 Hastings	Hastings	00054	\$342,129	\$264,870	\$77,260	\$32,917	42.6%	\$3,994	5.2%	\$24,147	31.3%	\$8,201	10.6%	\$36,342	47.0%	
American Legion Post 473 Rice	Rice	02521	\$227,068	\$189,335	\$37,733	\$22,068	58.5%	\$7,495	19.9%	\$7,126	18.9%	\$5,769	15.3%	\$20,390	54.0%	
American Legion Post 475 St. Clair	St. Clair	00478	\$84,358	\$63,973	\$20,385	\$4,060	19.9%	\$3,151	15.5%	\$3,875	19.0%	\$2,531	12.4%	\$9,557	46.9%	
American Legion Post 478 Hardwick	Hardwick	00661	\$212,602	\$168,095	\$44,507	\$22,102	49.7%	\$17,513	39.3%	\$558	1.3%	\$5,169	11.6%	\$23,240	52.2%	
American Legion Post 48 Stillwater	Stillwater	00903	\$661,009	\$543,655	\$117,354	\$72,065	61.4%	\$10,400	8.9%	\$11,773	10.0%	\$8,084	6.9%	\$30,257	25.8%	
American Legion Post 480 Orr	Orr	01596	\$68,200	\$52,597	\$15,603	\$6,553	42.0%	\$1,897	12.2%	\$6,379	40.9%	\$2,019	12.9%	\$10,295	66.0%	
American Legion Post 482 Albany	Albany	01170	\$42,227	\$28,538	\$13,689	\$6,951	50.8%	\$2,497	18.2%	\$534	3.9%	\$2,134	15.6%	\$5,165	37.7%	
American Legion Post 49 Aux Pequot Lakes	Pequot Lakes	02957	\$266,918	\$213,584	\$53,334	\$40,882	76.7%	\$4,185	7.8%	\$1,900	3.6%	\$6,097	11.4%	\$12,182	22.8%	
American Legion Post 49 Pequot Lakes	Pequot Lakes	01103	\$448,764	\$336,822	\$111,942	\$58,358	52.1%	\$18,846	16.8%	\$23,535	21.0%	\$10,005	8.9%	\$52,386	46.8%	
American Legion Post 491 Bayport	Bayport	00467	\$2,196,201	\$1,743,322	\$452,879	\$246,388	54.4%	\$29,952	6.6%	\$30,697	6.8%	\$129,409	28.6%	\$190,058	42.0%	
American Legion Post 50 Wabasha	Wabasha	00089	\$547,519	\$427,452	\$120,067	\$74,034	61.7%	\$26,098	21.7%	\$18,660	15.5%	\$10,431	8.7%	\$55,189	46.0%	
American Legion Post 500 Crosslake	Crosslake	00997	\$201,409	\$152,762	\$48,647	\$24,060	49.5%	\$300	0.6%	\$15,258	31.4%	\$3,865	7.9%	\$19,423	39.9%	
American Legion Post 505 Gary	Gary	00677	\$169,651	\$142,181	\$27,470	\$16,108	58.6%	\$2,064	7.5%	\$2,765	10.1%	\$5,191	18.9%	\$10,020	36.5%	
American Legion Post 507 Willernie	Willernie	02208	\$2,707,142	\$2,215,758	\$491,384	\$214,296	43.6%	\$124,818	25.4%	\$0	0.0%	\$148,459	30.2%	\$273,277	55.6%	
American Legion Post 51 Pine City	Pine City	00097	\$458,813	\$348,779	\$110,034	\$67,681	61.5%	\$563	0.5%	\$26,162	23.8%	\$10,555	9.6%	\$37,280	33.9%	
American Legion Post 523 Golden Valley	Golden Valley	00991	\$1,941,898	\$1,614,879	\$327,019	\$153,707	47.0%	\$12,273	3.8%	\$61,817	18.9%	\$80,218	24.5%	\$154,308	47.2%	
American Legion Post 526 Peterson	Peterson	00209	\$134,495	\$106,826	\$27,669	\$15,414	55.7%	\$1,509	5.5%	\$6,665	24.1%	\$3,096	11.2%	\$11,270	40.7%	
American Legion Post 537 New London	New London	00824	\$1,687,997	\$1,403,515	\$284,482	\$160,841	56.5%	\$22,193	7.8%	\$13,626	4.8%	\$80,669	28.4%	\$116,488	40.9%	
American Legion Post 54 Red Wing	Red Wing	00236	\$198,263	\$156,656	\$41,607	\$13,652	32.8%	\$4,232	10.2%	\$13,167	31.6%	\$4,381	10.5%	\$21,780	52.3%	
American Legion Post 542 Roseville	Roseville	00113	\$1,271,822	\$1,039,563	\$232,259	\$123,849	53.3%	\$21,753	9.4%	\$41,233	17.8%	\$53,272	22.9%	\$116,258	50.1%	
American Legion Post 545 Spicer	Spicer	00430	\$1,266,560	\$1,047,126	\$219,434	\$103,474	47.2%	\$18,537	8.4%	\$43,453	19.8%	\$51,071	23.3%	\$113,061	51.5%	
American Legion Post 550 Bloomington	Bloomington	00234	\$2,836,964	\$2,441,288	\$395,676	\$137,393	34.7%	\$84,298	21.3%	\$750	0.2%	\$166,058	42.0%	\$251,106	63.5%	
American Legion Post 551 Eyota	Eyota	00574	\$202,306	\$156,598	\$45,708	\$11,511	25.2%	\$7,562	16.5%	\$18,182	39.8%	\$4,217	9.2%	\$29,961	65.5%	
American Legion Post 552 Freeborn	Wells	33189	\$247,875	\$197,582	\$50,293	\$24,536	48.8%	\$16,269	32.3%	\$2,664	5.3%	\$5,323	10.6%	\$24,256	48.2%	
American Legion Post 553 Welcome	Welcome	00743	\$375,282	\$301,158	\$74,124	\$30,186	40.7%	\$17,508	23.6%	\$11,053	14.9%	\$9,367	12.6%	\$37,928	51.2%	
American Legion Post 56 Albert Lea	Albert Lea	00213	\$568,575	\$438,661	\$129,914	\$74,080	57.0%	\$13,231	10.2%	\$25,568	19.7%	\$13,003	10.0%	\$51,802	39.9%	
American Legion Post 560 Zimmerman	Zimmerman	01190	\$1,157,703	\$985,926	\$171,777	\$89,228	51.9%	\$21,373	12.4%	\$25,394	14.8%	\$50,932	29.7%	\$97,699	56.9%	

		License	Gross		Net	ALLOWABLE E	XPENSES								
Organization Name	City	Number	Receipts	Prizes	Receipts	TOTAL	%	Charitable	%	Other	%	Taxes/Fees	%	TOTAL	%
American Legion Post 561 Lewisville	Lewisville	00916	\$317,881	\$261,878	\$56,003	\$32,744	58.5%	\$8,760	15.6%	\$7,232	12.9%	\$7,774	13.9%	\$23,766	42.4%
American Legion Post 567 St. Michael	St. Michael	00332	\$2,100,913	\$1,759,171	\$341,742	\$158,412	46.4%	\$24,459	7.2%	\$34,281	10.0%	\$124,865	36.5%	\$183,605	53.7%
American Legion Post 57 Chaska	Chaska	00114	\$647,829	\$514,781	\$133,048	\$58,547	44.0%	\$41,422	31.1%	\$6,100	4.6%	\$18,658	14.0%	\$66,180	49.7%
American Legion Post 577 St. Paul	St. Paul	00935	\$373,274	\$295,037	\$78,237	\$37,424	47.8%	\$7,070	9.0%	\$11,729	15.0%	\$9,744	12.5%	\$28,543	36.5%
American Legion Post 579 Millville	Millville	00292	\$327,111	\$268,662	\$58,449	\$30,811	52.7%	\$9,003	15.4%	\$6,176	10.6%	\$6,998	12.0%	\$22,177	37.9%
American Legion Post 580 Chanhassen	Chanhassen	00765	\$5,349,587	\$4,479,538	\$870,049	\$232,291	26.7%	\$52,556	6.0%	\$173,224	19.9%	\$366,224	42.1%	\$592,004	68.0%
American Legion Post 586 Lonsdale	Lonsdale	02150	\$82,502	\$64,166	\$18,336	\$9,046	49.3%	\$2,255	12.3%	\$4,794	26.1%	\$1,960	10.7%	\$9,009	49.1%
American Legion Post 59 Montevideo	Montevideo	00139	\$723,385	\$600,735	\$122,650	\$76,476	62.4%	\$23,525	19.2%	\$13,312	10.9%	\$18,584	15.2%	\$55,421	45.2%
American Legion Post 596 Erskine	Erskine	01902	\$977,290	\$827,950	\$149,340	\$74,848	50.1%	\$33,890	22.7%	\$1,947	1.3%	\$33,514	22.4%	\$69,351	46.4%
American Legion Post 6 Pipestone	Pipestone	00425	\$190,717	\$149,372	\$41,345	\$23,197	56.1%	\$1,620	3.9%	\$15,867	38.4%	\$4,310	10.4%	\$21,797	52.7%
American Legion Post 60 Grand Rapids	Grand Rapids	00287	\$341,865	\$263,641	\$78,224	\$46,163	59.0%	\$7,510	9.6%	\$11,848	15.1%	\$10,153	13.0%	\$29,511	37.7%
American Legion Post 602 Hillman	Hillman	01023	\$257,894	\$211,628	\$46,265	\$29,175	63.1%	\$2,897	6.3%	\$4,387	9.5%	\$6,854	14.8%	\$14,138	30.6%
American Legion Post 608 Okabena	Okabena	00822	\$125,778	\$101,081	\$24,697	\$10,706	43.4%	\$5,870	23.8%	\$8,627	34.9%	\$3,531	14.3%	\$18,028	73.0%
American Legion Post 613 Pine River	Pine River	00492	\$322,292	\$224,845	\$97,448	\$54,278	55.7%	\$6,885	7.1%	\$16,288	16.7%	\$8,911	9.1%	\$32,084	32.9%
American Legion Post 617 Eagle Lake	Eagle Lake	00041	\$138,330	\$107,426	\$30,904	\$14,900	48.2%	\$901	2.9%	\$16,895	54.7%	\$3,254	10.5%	\$21,050	68.1%
American Legion Post 620 Hugo	Hugo	00905	\$1,114,062	\$928,180	\$185,882	\$98,715	53.1%	\$5,150	2.8%	\$27,258	14.7%	\$54,740	29.4%	\$87,148	46.9%
American Legion Post 621 St. Cloud	St. Cloud	00298	\$443,093	\$357,571	\$85,522	\$35,111	41.1%	\$17,604	20.6%	\$19,076	22.3%	\$10,782	12.6%	\$47,462	55.5%
American Legion Post 622 St. Francis	St. Francis	01520	\$798,591	\$652,583	\$146,008	\$110,028	75.4%	\$11,655	8.0%	\$9,497	6.5%	\$20,754	14.2%	\$41,906	28.7%
American Legion Post 623 Plummer	Plummer	02312	\$288,934	\$242,171	\$46,763	\$28,877	61.8%	\$2,705	5.8%	\$15,185	32.5%	\$6,947	14.9%	\$24,837	53.1%
American Legion Post 627 Nisswa	Nisswa	01124	\$1,251,695	\$993,961	\$257,734	\$125,922	48.9%	\$34,223	13.3%	\$44,478	17.3%	\$46,451	18.0%	\$125,152	48.6%
American Legion Post 630 Brooklyn Center	Brooklyn Center	00233	\$1,749,575	\$1,498,756	\$250,819	\$106,390	42.4%	\$11,132	4.4%	\$33,654	13.4%	\$86,797	34.6%	\$131,583	52.5%
American Legion Post 641 Plato	Plato	02498	\$281,191	\$215,507	\$65,684	\$36,700	55.9%	\$23,819	36.3%	\$1,999	3.0%	\$11,590	17.6%	\$37,408	57.0%
American Legion Post 642 Bowlus	Bowlus	01774	\$54,497	\$45,818	\$8,679	\$3,354	38.6%	\$3,690	42.5%	\$904	10.4%	\$2,443	28.1%	\$7,037	81.1%
American Legion Post 643 Savage	Savage	00321	\$1,077,606	\$831,513	\$246,093	\$121,899	49.5%	\$420	0.2%	\$69,323	28.2%	\$41,219	16.7%	\$110,962	45.1%
American Legion Post 65 Rosemount	Rosemount	01253	\$823,183	\$622,193	\$200,990	\$123,704	61.5%	\$13,044	6.5%	\$33,738	16.8%	\$19,944	9.9%	\$66,726	33.2%
American Legion Post 67 Sauk Centre	Sauk Centre	01780	\$355,267	\$300,628	\$54,639	\$29,452	53.9%	\$2,977	5.4%	\$9,227	16.9%	\$9,276	17.0%	\$21,480	39.3%
American Legion Post 69 Granite Falls	Granite Falls	00082	\$199,929	\$169,288	\$30,641	\$19,865	64.8%	\$6,515	21.3%	\$250	0.8%	\$4,576	14.9%	\$11,341	37.0%
American Legion Post 71 Duluth	Duluth	00966	\$772,674	\$643,558	\$129,116	\$66,323	51.4%	\$3,844	3.0%	\$17,514	13.6%	\$21,960	17.0%	\$43,318	33.5%
American Legion Post 77 Owatonna	Owatonna	00337	\$1,238,732	\$1,019,243	\$219,489	\$135,242	61.6%	\$38,246	17.4%	\$17,423	7.9%	\$51,919	23.7%	\$107,588	49.0%
American Legion Post 79 Montgomery	Montgomery	00448	\$66,114	\$49,355	\$16,759	\$11,115	66.3%	\$5,839	34.8%	\$6,144	36.7%	\$491	2.9%	\$12,474	74.4%
American Legion Post 80 Wheaton	Wheaton	00301	\$117,948	\$93,502	\$24,446	\$3,010	12.3%	\$9,333	38.2%	\$10,157	41.5%	\$2,938	12.0%	\$22,428	91.7%
American Legion Post 82 Winnebago	Winnebago	00569	\$1,060,218	\$873,893	\$186,325	\$95,136	51.1%	\$35,250	18.9%	\$488	0.3%	\$38,626	20.7%	\$74,364	39.9%
American Legion Post 84 Northfield	Northfield	00685	\$57,057	\$46,038	\$11,019	\$5,068	46.0%	\$2,073	18.8%	\$0	0.0%	\$1,686	15.3%	\$3,759	34.1%

		License	Gross		Net	ALLOWABLE E	XPENSES								
Organization Name	City	Number	Receipts	Prizes	Receipts	TOTAL	%	Charitable	%	Other	%	Taxes/Fees	%	TOTAL	%
American Legion Post 85 North Branch	North Branch	00140	\$1,114,993	\$896,750	\$218,243	\$112,640	51.6%	\$31,945	14.6%	\$30,180	13.8%	\$39,360	18.0%	\$101,485	46.5%
American Legion Post 86 Aitkin	Aitkin	00581	\$689,203	\$571,592	\$117,611	\$73,185	62.2%	\$12,316	10.5%	\$15,843	13.5%	\$16,213	13.8%	\$44,372	37.7%
American Legion Post 88 Greenbush	Greenbush	00800	\$280,486	\$228,801	\$51,685	\$21,671	41.9%	\$5,840	11.3%	\$10,152	19.6%	\$5,720	11.1%	\$21,712	42.0%
American Legion Post 89 Blue Earth	Blue Earth	00437	\$490,860	\$397,759	\$93,101	\$53,164	57.1%	\$24,600	26.4%	\$8,105	8.7%	\$11,245	12.1%	\$43,950	47.2%
American Legion Post 9 Winona	Winona	00075	\$457,355	\$323,625	\$133,730	\$59,666	44.6%	\$9,920	7.4%	\$44,480	33.3%	\$10,959	8.2%	\$65,359	48.9%
American Legion Post 91 Austin	Austin	00087	\$582,747	\$470,758	\$111,989	\$66,050	59.0%	\$19,844	17.7%	\$12,184	10.9%	\$14,519	13.0%	\$46,547	41.6%
American Legion Post 92 Rochester	Rochester	00254	\$1,287,400	\$1,028,315	\$259,085	\$108,286	41.8%	\$55,693	21.5%	\$55,281	21.3%	\$28,785	11.1%	\$139,759	53.9%
American Legion Post 94 Rushford	Rushford	00067	\$232,071	\$186,432	\$45,639	\$111,470	244.2%	\$4,153	9.1%	\$15,946	34.9%	\$5,441	11.9%	\$25,540	56.0%
American Legion Post 96 Hutchinson	Hutchinson	08000	\$947,016	\$748,024	\$198,992	\$108,271	54.4%	\$22,959	11.5%	\$32,161	16.2%	\$30,296	15.2%	\$85,416	42.9%
American Legion Post 98 St. Paul Park	St. Paul Park	00136	\$1,345,465	\$1,149,596	\$195,869	\$90,525	46.2%	\$18,977	9.7%	\$31,975	16.3%	\$57,363	29.3%	\$108,315	55.3%
American Legion Post 99 Minneapolis	Minneapolis	00226	\$95,833	\$77,385	\$18,448	\$5,274	28.6%	\$850	4.6%	\$4,074	22.1%	\$4,929	26.7%	\$9,853	53.4%
American Legion St. Stephen	St. Stephen	03156	\$108,197	\$70,218	\$37,979	\$10,326	27.2%	\$8,893	23.4%	\$1,283	3.4%	\$3,210	8.5%	\$13,386	35.2%
Amvets Post 1 Mendota	Mendota	19091	\$3,212,222	\$2,619,171	\$593,051	\$396,973	66.9%	\$18,060	3.0%	\$1,245	0.2%	\$182,450	30.8%	\$201,755	34.0%
Amvets Post 12 Hibbing	Hibbing	32537	\$1,950,940	\$1,585,008	\$365,932	\$219,832	60.1%	\$15,659	4.3%	\$0	0.0%	\$103,534	28.3%	\$119,193	32.6%
Andover Football Association	Andover	36655	\$1,228,122	\$978,930	\$249,192	\$154,808	62.1%	\$35,229	14.1%	\$0	0.0%	\$48,202	19.3%	\$83,431	33.5%
Andover Huskies Youth Hockey Assoc	Andover	35843	\$3,247,434	\$2,792,653	\$454,781	\$231,736	51.0%	\$31,052	6.8%	\$0	0.0%	\$183,903	40.4%	\$214,955	47.3%
Annandale Firefighters Relief Assoc	Annandale	02746	\$885,008	\$770,530	\$114,478	\$72,440	63.3%	\$19,050	16.6%	\$0	0.0%	\$28,671	25.0%	\$47,721	41.7%
Annandale Lions Club	Annandale	02921	\$2,223,431	\$1,855,956	\$367,475	\$204,276	55.6%	\$41,460	11.3%	\$258	0.1%	\$111,743	30.4%	\$153,461	41.8%
Anoka Area Hockey Assoc	Anoka	03035	\$4,817,773	\$4,113,037	\$704,736	\$308,248	43.7%	\$763	0.1%	\$99,865	14.2%	\$286,062	40.6%	\$386,690	54.9%
Anoka Ice Arena Assoc	Anoka	02926	\$3,364,151	\$2,827,745	\$536,406	\$327,521	61.1%	\$1,500	0.3%	\$53,458	10.0%	\$169,999	31.7%	\$224,957	41.9%
Apple Valley Hockey Association	Apple Valley	01711	\$5,965,431	\$5,021,294	\$944,137	\$341,638	36.2%	\$245,000	25.9%	\$0	0.0%	\$371,959	39.4%	\$616,959	65.3%
Arlington Baseball Assoc	Arlington	02634	\$21,111	\$16,236	\$4,875	\$2,919	59.9%	\$3,315	68.0%	\$0	0.0%	-\$77	-1.6%	\$3,238	66.4%
Armstrong Cooper Youth Hockey Association	n New Hope	05723	\$3,112,895	\$2,546,703	\$566,192	\$299,511	52.9%	\$100,833	17.8%	\$0	0.0%	\$181,111	32.0%	\$281,944	49.8%
Audubon Vol Fire Dept	Audubon	00613	\$268,690	\$217,434	\$51,256	\$40,803	79.6%	\$14,877	29.0%	\$0	0.0%	\$5,521	10.8%	\$20,398	39.8%
Austin Area Commission for the Arts	Austin	04427	\$219,337	\$172,673	\$46,664	\$31,128	66.7%	\$6,762	14.5%	\$0	0.0%	\$7,428	15.9%	\$14,190	30.4%
Avon Lions Club	Avon	02668	\$1,010,362	\$863,645	\$146,717	\$72,180	49.2%	\$53,791	36.7%	\$0	0.0%	\$29,837	20.3%	\$83,628	57.0%
Babe Ruth League	Brooklyn Park	03273	\$4,593,166	\$3,381,920	\$1,211,246	\$800,879	66.1%	\$190,422	15.7%	\$0	0.0%	\$202,418	16.7%	\$392,840	32.4%
Badger Jaycees	Badger	02315	\$571,325	\$473,450	\$97,875	\$70,151	71.7%	\$25,036	25.6%	\$0	0.0%	\$12,852	13.1%	\$37,888	38.7%
Barrett Fire Dept Relief Assoc	Elbow Lake	03553	\$440,383	\$383,007	\$57,376	\$27,488	47.9%	\$14,585	25.4%	\$0	0.0%	\$8,230	14.3%	\$22,815	39.8%
Baseball Association 191	Burnsville	05455	\$906,064	\$717,923	\$188,141	\$145,838	77.5%	\$1,181	0.6%	\$0	0.0%	\$25,718	13.7%	\$26,899	14.3%
Baudette Arena Assoc	Baudette	03248	\$781,327	\$626,285	\$155,042	\$75,865	48.9%	\$50,000	32.2%	\$0	0.0%	\$17,951	11.6%	\$67,951	43.8%
Baudette Fire Dept Relief Assoc	Baudette	02839	\$320,715	\$262,655	\$58,060	\$27,521	47.4%	\$25,000	43.1%	\$0	0.0%	\$6,879	11.8%	\$31,879	54.9%
Baxter Lions Club	Baxter	00501	\$792,222	\$628,806	\$163,416	\$137,735	84.3%	\$40,886	25.0%	\$150	0.1%	\$20,435	12.5%	\$61,471	37.6%

		License	Gross		Net	ALLOWABLE E	XPENSES	-							
Organization Name	City	Number	Receipts	Prizes	Receipts	TOTAL	%	Charitable	%	Other	%	Taxes/Fees	%	TOTAL	%
Baxter Snowmobile Club	Baxter	34879	\$604,738	\$502,948	\$101,790	\$55,231	54.3%	\$21,314	20.9%	\$0	0.0%	\$14,462	14.2%	\$35,776	35.1%
B-Dale Club	Roseville	00330	\$153,645	\$116,102	\$37,543	\$17,830	47.5%	\$3,323	8.9%	\$7,519	20.0%	\$4,987	13.3%	\$15,829	42.2%
Becker Youth Sports Assoc	Becker	31939	\$376,434	\$294,231	\$82,203	\$55,853	67.9%	\$21,308	25.9%	\$0	0.0%	\$7,326	8.9%	\$28,634	34.8%
Belgrade Lions Club	Belgrade	01784	\$519,618	\$429,256	\$90,362	\$39,274	43.5%	\$27,101	30.0%	\$0	0.0%	\$10,548	11.7%	\$37,649	41.7%
Belle Plaine Chamber of Commerce	Belle Plaine	03153	\$1,190,634	\$977,369	\$213,265	\$114,915	53.9%	\$56,659	26.6%	\$0	0.0%	\$42,801	20.1%	\$99,460	46.6%
Bellingham Firemen's Relief Assoc	Bellingham	01862	\$67,962	\$59,073	\$8,889	\$7,353	82.7%	\$750	8.4%	\$0	0.0%	\$2,296	25.8%	\$3,046	34.3%
Belview Firemen Relief Assoc	Belview	05297	\$170,326	\$136,612	\$33,714	\$15,147	44.9%	\$10,000	29.7%	\$0	0.0%	\$4,758	14.1%	\$14,758	43.8%
Bemidji Baseball	Bemidji	03134	\$237,405	\$192,185	\$45,220	\$20,213	44.7%	\$22,184	49.1%	\$0	0.0%	\$4,776	10.6%	\$26,960	59.6%
Benson Hockey Assoc	Benson	01823	\$3,572,243	\$3,015,347	\$556,896	\$212,462	38.2%	\$149,007	26.8%	\$0	0.0%	\$214,964	38.6%	\$363,971	65.4%
Bethlehem Academy	Faribault	01795	\$427,012	\$319,246	\$107,766	\$64,646	60.0%	\$34,167	31.7%	\$0	0.0%	\$7,941	7.4%	\$42,108	39.1%
Big Falls Lions Club	Big Falls	02989	\$210,026	\$173,258	\$36,768	\$15,972	43.4%	\$16,222	44.1%	\$0	0.0%	\$5,399	14.7%	\$21,621	58.8%
Big Swan Lake Improvement Assoc of Todd	C Grey Eagle	36013	\$451,905	\$376,200	\$75,705	\$39,905	52.7%	\$32,626	43.1%	\$0	0.0%	\$7,061	9.3%	\$39,687	52.4%
Bird Island Lions	Bird Island	04616	\$364,780	\$301,370	\$63,410	\$36,411	57.4%	\$15,847	25.0%	\$0	0.0%	\$7,560	11.9%	\$23,407	36.9%
Blackduck Fire Relief Assoc	Blackduck	01944	\$409,036	\$335,886	\$73,150	\$36,533	49.9%	\$24,107	33.0%	\$0	0.0%	\$8,773	12.0%	\$32,880	44.9%
Blaine Youth Hockey Dist 11	Blaine	00776	\$13,330,949	\$11,025,772	\$2,305,177	\$679,527	29.5%	\$753,394	32.7%	\$0	0.0%	\$879,327	38.1%	\$1,632,721	70.8%
Blooming Prairie Area Chamber of Commerc	e Blooming Prairie	92149	\$113,183	\$89,742	\$23,441	\$11,562	49.3%	\$3,000	12.8%	\$0	0.0%	\$4,380	18.7%	\$7,380	31.5%
Bloomington Lions Club	Bloomington	01670	\$1,157,894	\$937,382	\$220,512	\$130,030	59.0%	\$46,097	20.9%	\$0	0.0%	\$43,500	19.7%	\$89,597	40.6%
Bluffton Baseball Assoc	Bluffton	02267	\$661,124	\$564,333	\$96,791	\$43,438	44.9%	\$34,400	35.5%	\$0	0.0%	\$16,549	17.1%	\$50,949	52.6%
Borup Community Club	Borup	01894	\$418,521	\$343,751	\$74,770	\$37,928	50.7%	\$16,375	21.9%	\$0	0.0%	\$9,978	13.3%	\$26,353	35.2%
Bowlus Firemens Relief Assoc	Bowlus	02719	\$321,706	\$263,819	\$57,887	\$32,737	56.6%	\$24,229	41.9%	\$0	0.0%	\$7,198	12.4%	\$31,427	54.3%
Boxers Workout Gym	St. Cloud	05223	\$132,544	\$99,259	\$33,285	\$21,629	65.0%	\$9,344	28.1%	\$0	0.0%	\$3,504	10.5%	\$12,848	38.6%
Boyd Firemens Relief Assoc	Boyd	02747	\$215,095	\$176,037	\$39,058	\$21,960	56.2%	\$10,009	25.6%	\$0	0.0%	\$5,373	13.8%	\$15,382	39.4%
Brainerd Amateur Hockey Assoc	Brainerd	01047	\$312,093	\$215,359	\$96,734	\$38,642	39.9%	\$56,638	58.6%	\$0	0.0%	\$8,709	9.0%	\$65,347	67.6%
Brainerd Lions Club	Brainerd	02761	\$1,869,321	\$1,612,444	\$256,877	\$145,647	56.7%	\$25,784	10.0%	\$0	0.0%	\$96,872	37.7%	\$122,656	47.7%
Brainerd Snodeos	Brainerd	05604	\$271,591	\$227,406	\$44,185	\$22,134	50.1%	\$19,039	43.1%	\$0	0.0%	\$4,534	10.3%	\$23,573	53.4%
Brainerd Sports Boosters	Brainerd	00805	\$326,167	\$272,796	\$53,371	\$40,333	75.6%	\$7,480	14.0%	\$0	0.0%	\$8,721	16.3%	\$16,201	30.4%
Brandon Firemen's Relief Assoc	Brandon	02289	\$1,650,757	\$1,403,244	\$247,513	\$73,904	29.9%	\$75,985	30.7%	\$0	0.0%	\$75,198	30.4%	\$151,183	61.1%
Breckenridge Fire Relief Assoc	Breckenridge	01117	\$458,088	\$387,359	\$70,729	\$63,944	90.4%	\$2,500	3.5%	\$0	0.0%	\$24,521	34.7%	\$27,021	38.2%
Breckenridge Hockey Youth Assoc	Breckenridge	01426	\$147,140	\$113,573	\$33,567	\$17,462	52.0%	\$8,582	25.6%	\$0	0.0%	\$4,034	12.0%	\$12,616	37.6%
Brooklyn Center Lions Club	Brooklyn Center	01834	\$916,410	\$781,082	\$135,328	\$79,216	58.5%	\$24,371	18.0%	\$0	0.0%	\$28,456	21.0%	\$52,827	39.0%
Brooklyn Park Youth Hockey Assoc	Brooklyn Park	02922	\$2,114,388	\$1,768,375	\$346,013	\$177,093	51.2%	\$54,528	15.8%	\$0	0.0%	\$106,756	30.9%	\$161,284	46.6%
Brooten Commercial Club	Brooten	03575	\$671,690	\$520,753	\$150,937	\$70,048	46.4%	\$54,756	36.3%	\$0	0.0%	\$16,451	10.9%	\$71,207	47.2%
Browerville Lions Club	Browerville	03194	\$431,220	\$348,503	\$82,717	\$37,214	45.0%	\$38,402	46.4%	\$0	0.0%	\$8,546	10.3%	\$46,948	56.8%

		License	Gross		Net	ALLOWABLE E	XPENSES			LAWFU	JL PURPC	SE EXPENDITU	RES		
Organization Name	City	Number	Receipts	Prizes	Receipts	TOTAL	%	Charitable	%	Other	%	Taxes/Fees	%	TOTAL	%
Brownsdale Firemen's Relief Association	Brownsdale	02810	\$236,281	\$183,387	\$52,894	\$23,978	45.3%	\$15,369	29.1%	\$0	0.0%	\$4,834	9.1%	\$20,203	38.2%
Brownton Lions Club	Brownton	02430	\$412,472	\$329,677	\$82,795	\$40,479	48.9%	\$33,856	40.9%	\$0	0.0%	\$9,316	11.3%	\$43,172	52.1%
Buckman Trailblazers Snowmobile Club	Buckman	03186	\$299,395	\$248,269	\$51,126	\$31,510	61.6%	\$9,850	19.3%	\$0	0.0%	\$6,591	12.9%	\$16,441	32.2%
Buffalo Lake Lions Club	Buffalo Lake	02798	\$309,361	\$252,574	\$56,787	\$29,020	51.1%	\$22,598	39.8%	\$0	0.0%	\$5,964	10.5%	\$28,562	50.3%
Buffalo Lions Club	Buffalo	01865	\$946,170	\$802,696	\$143,474	\$82,683	57.6%	\$23,691	16.5%	\$0	0.0%	\$30,758	21.4%	\$54,449	38.0%
Buffalo Youth Hockey Association	Buffalo	02299	\$2,572,783	\$2,129,725	\$443,058	\$175,000	39.5%	\$125,465	28.3%	\$0	0.0%	\$160,378	36.2%	\$285,843	64.5%
Buhl Fire Relief Assoc	Buhl	03601	\$200,097	\$167,057	\$33,040	\$20,233	61.2%	\$7,450	22.5%	\$0	0.0%	\$3,197	9.7%	\$10,647	32.2%
Burnsville Hockey Club	Burnsville	04433	\$3,240,190	\$2,693,344	\$546,846	\$323,641	59.2%	\$36,761	6.7%	\$250	0.0%	\$189,374	34.6%	\$226,385	41.4%
Burnsville Lions Club	Burnsville	03336	\$7,178,878	\$6,204,986	\$973,892	\$456,300	46.9%	\$40,070	4.1%	\$0	0.0%	\$449,529	46.2%	\$489,599	50.3%
Caledonia Sno-Gophers Snowmobile Club	Brownsville	04864	\$604,222	\$502,595	\$101,627	\$49,564	48.8%	\$4,140	4.1%	\$37,010	36.4%	\$13,089	12.9%	\$54,239	53.4%
Caledonia Volunteer Fire Department Relief	A: Caledonia	34760	\$91,759	\$76,076	\$15,683	\$4,717	30.1%	\$12,900	82.3%	\$0	0.0%	\$905	5.8%	\$13,805	88.0%
Cambridge Drift Dusters	Cambridge	92521	\$281,567	\$214,501	\$67,066	\$27,634	41.2%	\$13,894	20.7%	\$0	0.0%	\$6,300	9.4%	\$20,194	30.1%
Cambridge Isanti Hockey Association	Isanti	03817	\$1,044,329	\$836,158	\$208,171	\$102,652	49.3%	\$61,100	29.4%	\$150	0.1%	\$29,329	14.1%	\$90,579	43.5%
Cambridge Isanti Redbirds Inc.	Isanti	03510	\$245,138	\$198,378	\$46,760	\$17,098	36.6%	\$10,250	21.9%	\$0	0.0%	\$8,471	18.1%	\$18,721	40.0%
Canadian Days Little Canada	Little Canada	04219	\$549,190	\$431,282	\$117,908	\$72,356	61.4%	\$34,836	29.5%	\$0	0.0%	\$12,924	11.0%	\$47,760	40.5%
Canby Fire Dept Relief Assoc	Canby	02587	\$157,712	\$113,778	\$43,934	\$19,552	44.5%	\$25,550	58.2%	\$0	0.0%	\$4,320	9.8%	\$29,870	68.0%
Cannon Falls Fire Dept Relief Assoc	Cannon Falls	03129	\$402,607	\$330,655	\$71,952	\$61,686	85.7%	\$6,640	9.2%	\$0	0.0%	\$6,549	9.1%	\$13,189	18.3%
Carlos Lions Club	Carlos	05899	\$1,461,375	\$1,286,745	\$174,630	\$80,289	46.0%	\$19,081	10.9%	\$0	0.0%	\$67,737	38.8%	\$86,818	49.7%
Carver Lions Club	Carver	01745	\$407,831	\$339,907	\$67,924	\$41,570	61.2%	\$16,042	23.6%	\$0	0.0%	\$8,254	12.2%	\$24,296	35.8%
Cathedral High School/John XXIII School St.	CSt. Cloud	00894	\$1,224,698	\$879,400	\$345,298	\$254,945	73.8%	\$60,000	17.4%	\$0	0.0%	\$29,468	8.5%	\$89,468	25.9%
Catholic Eldercare Community Foundation	Minneapolis	30684	\$1,505,827	\$1,240,976	\$264,851	\$142,833	53.9%	\$31,100	11.7%	\$0	0.0%	\$76,152	28.8%	\$107,252	40.5%
CC Riders Snowmobile Club	Canyon	05531	\$1,310,031	\$1,061,365	\$248,666	\$158,905	63.9%	\$38,256	15.4%	\$0	0.0%	\$49,788	20.0%	\$88,044	35.4%
Centennial Youth Hockey Assoc	Circle Pines	03934	\$7,753,550	\$6,558,106	\$1,195,444	\$581,335	48.6%	\$65,850	5.5%	\$0	0.0%	\$482,380	40.4%	\$548,230	45.9%
Center City Fire Relief Assoc	Center City	02236	\$851,899	\$715,747	\$136,152	\$66,814	49.1%	\$43,250	31.8%	\$0	0.0%	\$23,900	17.6%	\$67,150	49.3%
Central Minn Sexual Assault Ctr	St. Cloud	02169	\$1,490,981	\$1,235,359	\$255,622	\$149,412	58.5%	\$40,500	15.8%	\$0	0.0%	\$63,375	24.8%	\$103,875	40.6%
Central Minnesota Noon Optimist Club Inc	St. Cloud	32368	\$554,672	\$421,636	\$133,036	\$77,884	58.5%	\$40,316	30.3%	\$0	0.0%	\$11,797	8.9%	\$52,113	39.2%
Central Minnesota Task Force For Battered \	N⊦St. Cloud	01481	\$1,310,063	\$932,976	\$377,087	\$260,170	69.0%	\$80,863	21.4%	\$0	0.0%	\$33,818	9.0%	\$114,681	30.4%
Champlin Dayton Athletic Association	Champlin	31980	\$4,255,709	\$3,668,090	\$587,619	\$209,106	35.6%	\$87,977	15.0%	\$0	0.0%	\$266,050	45.3%	\$354,027	60.2%
Champlin Park Youth Hockey Assoc	Champlin	04865	\$2,708,956	\$2,282,648	\$426,308	\$198,115	46.5%	\$100,000	23.5%	\$0	0.0%	\$150,854	35.4%	\$250,854	58.8%
Chaska Lions Club	Chaska	01070	\$1,806,379	\$1,433,509	\$372,870	\$191,169	51.3%	\$108,280	29.0%	\$0	0.0%	\$103,625	27.8%	\$211,905	56.8%
Chatfield Athletic Club	Chatfield	03071	\$216,662	\$175,179	\$41,483	\$23,949	57.7%	\$19,098	46.0%	\$0	0.0%	\$4,010	9.7%	\$23,108	55.7%
Chatfield Firefighters Activities Assoc Inc	Chatfield	03377	\$862,815	\$717,988	\$144,827	\$70,564	48.7%	\$46,000	31.8%	\$0	0.0%	\$24,138	16.7%	\$70,138	48.4%
Chicagami	Eveleth	01483	\$1,621,384	\$1,338,751	\$282,633	\$132,921	47.0%	\$68,779	24.3%	\$0	0.0%	\$86,982	30.8%	\$155,761	55.1%

		License	Gross		Net	ALLOWABLE E	XPENSES			LAWFU	L PURPC	SE EXPENDITU	IRES		
Organization Name	City	Number	Receipts	Prizes	Receipts	TOTAL	%	Charitable	%	Other	%	Taxes/Fees	%	TOTAL	%
Chisago City Fire Relief Assoc	Chisago City	02391	\$2,109,156	\$1,775,458	\$333,698	\$267,134	80.1%	\$45,805	13.7%	\$0	0.0%	\$105,470	31.6%	\$151,275	45.3%
Chisago Lakes Area Recreation Assoc	Lindstrom	02577	\$435,012	\$347,588	\$87,425	\$55,917	64.0%	\$23,538	26.9%	\$0	0.0%	\$11,231	12.8%	\$34,769	39.8%
Chops Inc	Hopkins	31322	\$3,864,573	\$3,260,624	\$603,949	\$295,004	48.8%	\$43,610	7.2%	\$0	0.0%	\$235,636	39.0%	\$279,246	46.2%
Church of St. Thomas Aquinas International	FaInternational Falls	01336	\$80,454	\$51,166	\$29,288	\$1,055	3.6%	\$24,000	81.9%	\$0	0.0%	\$2,794	9.5%	\$26,794	91.5%
C-I Quarterback Club	Ironton	02536	\$1,331,985	\$1,162,228	\$169,757	\$96,530	56.9%	\$19,136	11.3%	\$0	0.0%	\$56,985	33.6%	\$76,121	44.8%
Claremont Area Chamber of Commerce	Claremont	05159	\$545,129	\$435,889	\$109,240	\$59,996	54.9%	\$28,572	26.2%	\$0	0.0%	\$11,387	10.4%	\$39,959	36.6%
Clarissa Lions Club	Clarissa	02048	\$173,986	\$140,220	\$33,766	\$22,178	65.7%	\$7,847	23.2%	\$0	0.0%	\$3,441	10.2%	\$11,288	33.4%
Clarkfield Lions Club	Clarkfield	33272	\$247,870	\$200,063	\$47,807	\$20,950	43.8%	\$15,850	33.2%	\$0	0.0%	\$4,158	8.7%	\$20,008	41.9%
Clear Lake Lions Club	Clear Lake	01790	\$2,028,067	\$1,602,695	\$425,372	\$181,065	42.6%	\$116,996	27.5%	\$0	0.0%	\$98,400	23.1%	\$215,396	50.6%
Clearbrook Community Club	Clearbrook	00778	\$409,421	\$345,566	\$63,855	\$39,241	61.5%	\$18,508	29.0%	\$0	0.0%	\$6,454	10.1%	\$24,962	39.1%
Clearwater Lions Club	Clearwater	02167	\$745,882	\$609,543	\$136,339	\$90,302	66.2%	\$35,815	26.3%	\$0	0.0%	\$16,354	12.0%	\$52,169	38.3%
Clearwater Trail Blazers Snowmobile Club In	nc Gonvick	32290	\$522,700	\$414,036	\$108,664	\$51,901	47.8%	\$27,008	24.9%	\$15,000	13.8%	\$10,683	9.8%	\$52,691	48.5%
Clements Fire Dept Relief Assoc	Clements	31542	\$159,678	\$126,193	\$33,485	\$15,225	45.5%	\$14,321	42.8%	\$0	0.0%	\$2,606	7.8%	\$16,927	50.6%
Cleveland Firemen's Relief Association	Cleveland	02951	\$577,622	\$466,377	\$111,245	\$48,133	43.3%	\$44,285	39.8%	\$0	0.0%	\$11,624	10.4%	\$55,909	50.3%
Climax Community Club	Climax	01246	\$687,837	\$603,663	\$84,174	\$49,383	58.7%	\$24,007	28.5%	\$0	0.0%	\$15,861	18.8%	\$39,868	47.4%
Climb Inc	Inver Grove Heights	02002	\$7,167,782	\$5,754,823	\$1,412,959	\$685,237	48.5%	\$189,506	13.4%	\$0	0.0%	\$492,562	34.9%	\$682,068	48.3%
Cloquet Amateur Hockey Womens Aux	Cloquet	04882	\$1,014,123	\$857,908	\$156,215	\$96,937	62.1%	\$200	0.1%	\$11,100	7.1%	\$42,819	27.4%	\$54,119	34.6%
Club Almar Sports Inc	St. Cloud	01557	\$241,474	\$189,580	\$51,894	\$13,463	25.9%	\$29,700	57.2%	\$500	1.0%	\$6,287	12.1%	\$36,487	70.3%
Cokato Firefighters Relief Assoc	Cokato	33641	\$82,951	\$58,880	\$24,071	\$10,643	44.2%	\$3,172	13.2%	\$0	0.0%	\$2,023	8.4%	\$5,195	21.6%
Cold Spring Fire Dept Relief Assoc	Cold Spring	05054	\$228,143	\$172,121	\$56,022	\$28,533	50.9%	\$20,210	36.1%	\$0	0.0%	\$8,162	14.6%	\$28,372	50.6%
Cold Spring Lions Club	Cold Spring	02364	\$377,519	\$315,926	\$61,593	\$43,589	70.8%	\$11,081	18.0%	\$0	0.0%	\$7,934	12.9%	\$19,015	30.9%
Cologne Firemans Relief Assoc	Cologne	00709	\$315,033	\$261,594	\$53,439	\$35,889	67.2%	\$9,980	18.7%	\$0	0.0%	\$7,296	13.7%	\$17,276	32.3%
Columbia Heights Athletic Boosters Club	Columbia Heights	02072	\$914,950	\$680,785	\$234,166	\$158,155	67.5%	\$49,679	21.2%	\$0	0.0%	\$25,133	10.7%	\$74,812	31.9%
Community Charities of Minnesota	Mankato	02650	\$6,703,350	\$5,374,025	\$1,329,326	\$696,153	52.4%	\$155,763	11.7%	\$0	0.0%	\$444,221	33.4%	\$599,984	45.1%
Community Connection of Sauk Centre	Sauk Centre	34704	\$806,150	\$679,670	\$126,480	\$66,892	52.9%	\$52,537	41.5%	\$500	0.4%	\$19,896	15.7%	\$72,933	#########
Confidence Learning Center	East Gull Lake	00691	\$8,925,252	\$7,207,072	\$1,718,180	\$1,353,954	78.8%	\$247,304	14.4%	\$200	0.0%	\$592,735	34.5%	\$840,239	48.9%
Cook Firemens Relief Association	Cook	03754	\$259,710	\$209,144	\$50,566	\$27,142	53.7%	\$15,790	31.2%	\$0	0.0%	\$6,001	11.9%	\$21,791	43.1%
Cook Timberwolves Snowmobile Club	Cook	05108	\$541,357	\$435,926	\$105,431	\$54,952	52.1%	\$23,293	22.1%	\$0	0.0%	\$14,827	14.1%	\$38,120	36.2%
Coon Lake Community & Senior Ctr	Wyoming	03403	\$284,140	\$228,574	\$55,566	\$29,264	52.7%	\$9,725	17.5%	\$0	0.0%	\$8,843	15.9%	\$18,568	33.4%
Coon Rapids Lions Club	Coon Rapids	00013	\$1,942,500	\$1,563,843	\$378,657	\$235,484	62.2%	\$29,682	7.8%	\$0	0.0%	\$96,930	25.6%	\$126,612	33.4%
Coon Rapids Mat Bandits Wrestling Club	Coon Rapids	05645	\$4,922,541	\$4,013,852	\$908,689	\$461,713	50.8%	\$149,955	16.5%	\$0	0.0%	\$272,586	30.0%	\$422,541	46.5%
Coon Rapids National Little League	Anoka	04404	\$3,403,514	\$2,805,438	\$598,076	\$315,645	52.8%	\$82,387	13.8%	\$0	0.0%	\$193,000	32.3%	\$275,387	46.0%
Coon Rapids Youth Hockey Assoc	Coon Rapids	35285	\$2,337,559	\$1,898,251	\$439,308	\$267,063	60.8%	\$63,104	14.4%	\$0	0.0%	\$109,825	25.0%	\$172,929	39.4%

		License	Gross		Net	ALLOWABLE E	XPENSES			LAWFU	JL PURPO	SE EXPENDITU	RES		
Organization Name	City	Number	Receipts	Prizes	Receipts	TOTAL	%	Charitable	%	Other	%	Taxes/Fees	%	TOTAL	%
Cormorant Lakes Sportsman Club	Audubon	00594	\$1,577,324	\$1,251,325	\$325,999	\$174,404	53.5%	\$69,774	21.4%	\$12,137	3.7%	\$69,102	21.2%	\$151,013	46.3%
Cosmos Lions Club	Cosmos	02401	\$96,746	\$82,870	\$13,876	\$8,209	59.2%	\$2,815	20.3%	\$0	0.0%	\$1,994	14.4%	\$4,809	34.7%
Cottage Grove Athletic Assoc	Cottage Grove	01612	\$1,160,276	\$955,227	\$205,049	\$141,000	68.8%	\$19,448	9.5%	\$0	0.0%	\$45,356	22.1%	\$64,804	31.6%
Cotter High School Winona	Winona	00450	\$1,672,003	\$1,352,313	\$319,690	\$153,551	48.0%	\$84,445	26.4%	\$0	0.0%	\$80,828	25.3%	\$165,273	51.7%
Cottonwood Co Game & Fish Protective League	gı Windom	02553	\$243,323	\$198,844	\$44,479	\$19,853	44.6%	\$13,500	30.4%	\$0	0.0%	\$4,847	10.9%	\$18,347	41.2%
Courtland Lions Club	Courtland	01524	\$211,518	\$164,010	\$47,508	\$24,416	51.4%	\$16,870	35.5%	\$0	0.0%	\$6,195	13.0%	\$23,065	48.5%
Crookston Firefighters Association	Crookston	34918	\$664,079	\$541,956	\$122,123	\$54,774	44.9%	\$22,670	18.6%	\$26,854	22.0%	\$17,238	14.1%	\$66,762	54.7%
Crosby Fire Relief Assoc	Crosby	02476	\$1,581,750	\$1,365,761	\$215,989	\$118,077	54.7%	\$20,265	9.4%	\$250	0.1%	\$77,922	36.1%	\$98,437	45.6%
Crosslake Ideal Lions Club	Crosslake	01487	\$742,865	\$598,869	\$143,996	\$71,788	49.9%	\$38,962	27.1%	\$0	0.0%	\$18,032	12.5%	\$56,994	39.6%
Crow River Sno Pros	Hutchinson	04900	\$1,053,341	\$894,101	\$159,240	\$78,727	49.4%	\$38,019	23.9%	\$55,912	35.1%	\$37,257	23.4%	\$131,188	82.4%
Crow River Youth Hockey Assoc	Delano	02425	\$959,298	\$789,826	\$169,472	\$82,560	48.7%	\$35,040	20.7%	\$0	0.0%	\$35,454	20.9%	\$70,494	41.6%
Crystal Lions Club	Crystal	01668	\$1,318,900	\$1,097,774	\$221,126	\$148,418	67.1%	\$7,974	3.6%	\$0	0.0%	\$61,926	28.0%	\$69,900	31.6%
Cura Center	St. Cloud	01618	\$1,232,180	\$870,697	\$361,484	\$261,889	72.4%	\$62,600	17.3%	\$0	0.0%	\$31,290	8.7%	\$93,890	26.0%
Currie Town & Country Boosters	Currie	02568	\$454,118	\$364,363	\$89,755	\$46,795	52.1%	\$30,092	33.5%	\$0	0.0%	\$13,183	14.7%	\$43,275	48.2%
Cuyuna Firemen's Relief Assoc	Deerwood	02163	\$1,249,516	\$1,059,474	\$190,042	\$117,052	61.6%	\$9,388	4.9%	\$0	0.0%	\$49,981	26.3%	\$59,369	31.2%
Cyrus Fire Dept Relief Assoc	Cyrus	02171	\$225,094	\$176,320	\$48,774	\$24,678	50.6%	\$11,870	24.3%	\$0	0.0%	\$4,341	8.9%	\$16,211	33.2%
Czech & Slovak Sokol Minnesota	St. Paul	03902	\$853,350	\$683,105	\$170,245	\$127,607	75.0%	\$16,073	9.4%	\$0	0.0%	\$26,087	15.3%	\$42,160	24.8%
Danube Lions Club	Danube	05631	\$129,931	\$105,269	\$24,662	\$11,590	47.0%	\$8,454	34.3%	\$0	0.0%	\$3,473	14.1%	\$11,927	48.4%
Darfur Sportsmens Club	Darfur	34306	\$384,457	\$320,261	\$64,196	\$26,792	41.7%	\$31,025	48.3%	\$0	0.0%	\$7,766	12.1%	\$38,791	60.4%
Dassel Fire Relief Assoc	Dassel	33878	\$237,810	\$194,630	\$43,180	\$12,534	29.0%	\$14,570	33.7%	\$0	0.0%	\$6,172	14.3%	\$20,742	48.0%
Dawson Fire Department Relief Association	Dawson	33444	\$1,402,870	\$1,174,199	\$228,671	\$122,548	53.6%	\$34,050	14.9%	\$0	0.0%	\$66,775	29.2%	\$100,825	44.1%
Dayton Lions Club	Osseo	01875	\$950,705	\$791,925	\$158,780	\$91,972	57.9%	\$28,121	17.7%	\$0	0.0%	\$28,180	17.7%	\$56,301	35.5%
Dead Broke Saddle Club	Hugo	03800	\$2,345,445	\$1,919,177	\$426,268	\$258,422	60.6%	\$75,245	17.7%	\$0	0.0%	\$116,719	27.4%	\$191,964	45.0%
Deer Creek Lions Club	Deer Creek	02157	\$349,665	\$282,629	\$67,036	\$33,624	50.2%	\$20,032	29.9%	\$0	0.0%	\$6,078	9.1%	\$26,110	38.9%
Deerwood Fire Relief Assoc	Deerwood	03780	\$664,017	\$540,645	\$123,372	\$87,764	71.1%	\$16,644	13.5%	\$0	0.0%	\$21,760	17.6%	\$38,404	31.1%
Defeat of Jesse James Days Committee	Northfield	05596	\$367,106	\$292,155	\$74,951	\$36,567	48.8%	\$17,500	23.3%	\$0	0.0%	\$7,376	9.8%	\$24,876	33.2%
Dennison Lions Club	Dennison	02762	\$198,410	\$153,121	\$45,289	\$26,118	57.7%	\$12,327	27.2%	\$0	0.0%	\$5,406	11.9%	\$17,733	39.2%
Dent Firefighters Relief Assoc	Dent	02891	\$1,242,190	\$1,051,162	\$191,028	\$86,768	45.4%	\$62,575	32.8%	\$0	0.0%	\$55,889	29.3%	\$118,464	62.0%
Dent Lions Club	Dent	01980	\$550,706	\$453,678	\$97,028	\$57,810	59.6%	\$28,353	29.2%	\$0	0.0%	\$10,996	11.3%	\$39,349	40.6%
Detroit Lakes Shrine Club	Detroit Lakes	02477	\$1,004,797	\$832,546	\$172,251	\$105,019	61.0%	\$36,550	21.2%	\$0	0.0%	\$31,272	18.2%	\$67,822	39.4%
Dexter Firefighters Relief Assoc	Dexter	03143	\$609,698	\$515,807	\$93,891	\$56,174	59.8%	\$28,300	30.1%	\$0	0.0%	\$13,432	14.3%	\$41,732	44.4%
Dilworth Lions Club	Dilworth	01877	\$155,874	\$122,887	\$32,987	\$21,657	65.7%	\$12,968	39.3%	\$0	0.0%	\$3,458	10.5%	\$16,426	49.8%
District 284 Youth Hockey Assoc	Plymouth	27345	\$1,398,655	\$1,159,681	\$238,974	\$113,069	47.3%	\$55,225	23.1%	\$0	0.0%	\$60,380	25.3%	\$115,605	48.4%

		License	Gross		Net	ALLOWABLE E	XPENSES			LAWFU	IL PURPO	OSE EXPENDITU	JRES		
Organization Name	City	Number	Receipts	Prizes	Receipts	TOTAL	%	Charitable	%	Other	%	Taxes/Fees	%	TOTAL	%
Divine Mercy Church & School	Faribault	01632	\$913,690	\$702,717	\$210,973	\$62,671	29.7%	\$122,211	57.9%	\$0	0.0%	\$24,793	11.8%	\$147,004	69.7%
Douglas Area Trail Assoc	Alexandria	05642	\$1,210,851	\$966,177	\$244,674	\$133,674	54.6%	\$50,185	20.5%	\$0	0.0%	\$51,951	21.2%	\$102,136	41.7%
Dover Fire Relief Association	Dover	03056	\$2,263,002	\$1,792,477	\$470,525	\$238,582	50.7%	\$83,128	17.7%	\$0	0.0%	\$115,455	24.5%	\$198,583	42.2%
Dr. J. E. Le Clerc Council 2895 Knights of Co	olı Le Sueur	33450	\$978,531	\$817,365	\$161,166	\$83,694	51.9%	\$37,265	23.1%	\$0	0.0%	\$32,468	20.1%	\$69,733	43.3%
Drum and Bugle Corps St. Peter Govenaires	St. Peter	04870	\$958,568	\$777,576	\$180,992	\$100,642	55.6%	\$35,453	19.6%	\$2,705	1.5%	\$35,539	19.6%	\$73,697	40.7%
Duluth Curling Club	Duluth	05277	\$821,288	\$691,255	\$130,033	\$76,781	59.0%	\$14,612	11.2%	\$0	0.0%	\$25,892	19.9%	\$40,504	31.1%
Duluth Softball Players Association	Duluth	02794	\$2,142,271	\$1,771,303	\$370,968	\$257,649	69.5%	\$5,062	1.4%	\$0	0.0%	\$119,133	32.1%	\$124,195	33.5%
Dundas Baseball Assoc	Dundas	02112	\$389,455	\$314,966	\$74,489	\$41,128	55.2%	\$24,339	32.7%	\$0	0.0%	\$8,133	10.9%	\$32,472	43.6%
Eagan Hockey Assoc	Eagan	02145	\$5,651,554	\$4,819,213	\$832,341	\$329,574	39.6%	\$98,421	11.8%	\$0	0.0%	\$352,735	42.4%	\$451,156	54.2%
Eagan Lions Club	Eagan	02228	\$1,687,347	\$1,416,282	\$271,065	\$132,639	48.9%	\$29,137	10.7%	\$0	0.0%	\$76,835	28.3%	\$105,972	39.1%
Eagle Bend Fire Dept Relief Assoc	Eagle Bend	02356	\$266,091	\$212,548	\$53,543	\$28,449	53.1%	\$7,700	14.4%	\$0	0.0%	\$11,357	21.2%	\$19,057	35.6%
Eagle Bend Lions Club	Eagle Bend	05417	\$456,761	\$371,313	\$85,448	\$32,904	38.5%	\$42,592	49.8%	\$0	0.0%	\$9,106	10.7%	\$51,698	60.5%
Eagle Lake Fire Relief Assoc	Eagle Lake	02142	\$281,136	\$232,570	\$48,566	\$28,151	58.0%	\$18,075	37.2%	\$0	0.0%	\$5,317	10.9%	\$23,392	48.2%
Eagles Aerie 1243 Winona	Winona	00242	\$1,859,930	\$1,465,641	\$394,289	\$177,987	45.1%	\$51,773	13.1%	\$39,553	10.0%	\$99,330	25.2%	\$190,656	48.4%
Eagles Aerie 1460 Faribault	Faribault	00741	\$955,650	\$756,501	\$199,149	\$112,454	56.5%	\$21,366	10.7%	\$43,861	22.0%	\$24,251	12.2%	\$89,478	44.9%
Eagles Aerie 1791 Owatonna	Owatonna	00333	\$1,187,849	\$915,022	\$272,827	\$109,143	40.0%	\$481	0.2%	\$124,155	45.5%	\$41,212	15.1%	\$165,848	60.8%
Eagles Aerie 2228 Zumbro Rochester	Rochester	00674	\$817,162	\$606,063	\$211,099	\$100,973	47.8%	\$30,748	14.6%	\$57,774	27.4%	\$27,310	12.9%	\$115,832	54.9%
Eagles Aerie 2242 Northfield	Northfield	00318	\$315,568	\$254,547	\$61,021	\$36,785	60.3%	\$3,856	6.3%	\$12,162	19.9%	\$6,837	11.2%	\$22,855	37.5%
Eagles Aerie 2258 Albert Lea	Albert Lea	00060	\$700,415	\$553,146	\$147,269	\$78,404	53.2%	\$18,367	12.5%	\$40,424	27.4%	\$15,101	10.3%	\$73,892	50.2%
Eagles Aerie 2334 Willmar	Willmar	00245	\$1,148,349	\$943,135	\$205,214	\$87,503	42.6%	\$26,286	12.8%	\$28,990	14.1%	\$33,812	16.5%	\$89,088	43.4%
Eagles Aerie 2339 Fergus Falls	Fergus Falls	00400	\$1,920,841	\$1,641,001	\$279,840	\$151,414	54.1%	\$18,875	6.7%	\$29,947	10.7%	\$98,173	35.1%	\$146,995	52.5%
Eagles Aerie 2342 Past Presidents Club Detr	ro Detroit Lakes	04238	\$906,394	\$759,664	\$146,730	\$108,831	74.2%	\$27,575	18.8%	\$0	0.0%	\$17,882	12.2%	\$45,457	31.0%
Eagles Aerie 2368 Thief River Falls	Thief River Falls	00092	\$920,873	\$731,963	\$188,911	\$158,225	83.8%	\$46,878	24.8%	\$26,912	14.2%	\$22,385	11.8%	\$96,175	50.9%
Eagles Aerie 2469 Rapids Grand Rapids	Grand Rapids	01038	\$1,550,312	\$1,254,754	\$295,557	\$148,141	50.1%	\$54,354	18.4%	\$21,136	7.2%	\$65,683	22.2%	\$141,173	47.8%
Eagles Aerie 2617 Hallock	Hallock	01223	\$224,363	\$177,800	\$46,563	\$14,058	30.2%	\$14,175	30.4%	\$1,044	2.2%	\$5,344	11.5%	\$20,563	44.2%
Eagles Aerie 269 Mankato	Mankato	00420	\$2,735,349	\$2,177,416	\$557,933	\$279,522	50.1%	\$33,823	6.1%	\$45,951	8.2%	\$163,139	29.2%	\$242,913	43.5%
Eagles Aerie 287 Brainerd	Brainerd	00627	\$652,383	\$535,846	\$116,538	\$77,735	66.7%	\$14,000	12.0%	\$10,537	9.0%	\$12,730	10.9%	\$37,267	32.0%
Eagles Aerie 3063 Runestone Alexandria	Alexandria	00046	\$2,175,961	\$1,838,579	\$337,382	\$178,306	52.8%	\$20,396	6.0%	\$26,121	7.7%	\$109,323	32.4%	\$155,840	46.2%
Eagles Aerie 3208 Richfield Bloomington	Bloomington	00757	\$983,147	\$796,434	\$186,713	\$119,897	64.2%	\$16,287	8.7%	\$27,324	14.6%	\$28,895	15.5%	\$72,506	38.8%
Eagles Aerie 3264 Elk River	Elk River	00668	\$653,435	\$555,866	\$97,569	\$61,691	63.2%	\$6,907	7.1%	\$8,538	8.8%	\$16,432	16.8%	\$31,877	32.7%
Eagles Aerie 3282 Worthington	Worthington	00395	\$145,868	\$105,176	\$40,692	\$11,233	27.6%	\$7,964	19.6%	\$16,739	41.1%	\$6,391	15.7%	\$31,094	76.4%
Eagles Aerie 3394 Fairmont	Fairmont	00122	\$76,187	\$57,347	\$18,840	\$5,055	26.8%	\$2,300	12.2%	\$8,053	42.7%	\$2,225	11.8%	\$12,578	66.8%
Eagles Aerie 3403 Luverne	Luverne	00258	\$147,430	\$110,289	\$37,141	\$18,941	51.0%	\$7,349	19.8%	\$4,937	13.3%	\$4,319	11.6%	\$16,605	44.7%

		License	Gross		Net	ALLOWABLE E	XPENSES			LAWFU	IL PURPO	SE EXPENDITU	IRES		
Organization Name	City	Number	Receipts	Prizes	Receipts	TOTAL	%	Charitable	%	Other	%	Taxes/Fees	%	TOTAL	%
Eagles Aerie 3405 Marshall	Marshall	00237	\$136,408	\$82,514	\$53,895	\$27,341	50.7%	\$8,220	15.3%	\$7,747	14.4%	\$5,295	9.8%	\$21,262	39.5%
Eagles Aerie 3420	St. James	00323	\$905,175	\$732,245	\$172,930	\$86,310	49.9%	\$16,454	9.5%	\$19,746	11.4%	\$30,868	17.9%	\$67,068	38.8%
Eagles Aerie 3424 Litchfield	Litchfield	00645	\$462,739	\$372,781	\$89,959	\$35,649	39.6%	\$13,001	14.5%	\$19,274	21.4%	\$10,857	12.1%	\$43,132	47.9%
Eagles Aerie 3486 Karlstad	Karlstad	01585	\$259,918	\$208,774	\$51,144	\$11,548	22.6%	\$18,589	36.3%	\$7,174	14.0%	\$6,202	12.1%	\$31,965	62.5%
Eagles Aerie 350 Dacotah East Grand Forks	East Grand Forks	00543	\$1,881,405	\$1,577,017	\$304,388	\$146,069	48.0%	\$30,944	10.2%	\$22,612	7.4%	\$88,794	29.2%	\$142,350	46.8%
Eagles Aerie 3718 New Brighton	New Brighton	00541	\$1,309,215	\$1,116,334	\$192,881	\$92,536	48.0%	\$9,115	4.7%	\$30,904	16.0%	\$51,841	26.9%	\$91,860	47.6%
Eagles Aerie 3918 Tracy	Tracy	00326	\$139,644	\$110,140	\$29,504	\$7,738	26.2%	\$10,550	35.8%	\$7,961	27.0%	\$3,699	12.5%	\$22,210	75.3%
Eagles Aerie 4031 Farmington	Farmington	01264	\$784,203	\$652,442	\$131,761	\$84,823	64.4%	\$8,925	6.8%	\$28,300	21.5%	\$20,317	15.4%	\$57,542	43.7%
Eagles Aerie 4120 Shakopee	Shakopee	01623	\$448,215	\$358,135	\$90,080	\$65,300	72.5%	\$6,450	7.2%	\$8,842	9.8%	\$10,071	11.2%	\$25,363	28.2%
Eagles Aerie 620 Morris	Morris	00260	\$499,355	\$408,425	\$90,930	\$48,264	53.1%	\$21,706	23.9%	\$1,122	1.2%	\$12,080	13.3%	\$34,908	38.4%
Eagles Aerie 622 St. Cloud	St. Cloud	00381	\$879,830	\$686,712	\$193,118	\$117,304	60.7%	\$22,330	11.6%	\$22,931	11.9%	\$23,730	12.3%	\$68,991	35.7%
Eagles Aerie 703 Lookout Austin	Austin	00412	\$748,075	\$585,029	\$163,046	\$61,436	37.7%	\$6,292	3.9%	\$70,889	43.5%	\$23,075	14.2%	\$100,256	61.5%
Eagles Aerie 873 Crookston	Crookston	00449	\$925,741	\$794,201	\$131,540	\$76,427	58.1%	\$4,888	3.7%	\$21,372	16.2%	\$27,955	21.3%	\$54,215	41.2%
Eagles Aerie 94 Stillwater	Stillwater	00259	\$2,487,546	\$2,105,856	\$381,690	\$192,561	50.4%	\$4,316	1.1%	\$43,175	11.3%	\$157,662	41.3%	\$205,153	53.7%
East Grand Forks Blue Line Club	East Grand Forks	01656	\$332,731	\$244,354	\$88,377	\$44,733	50.6%	\$43,158	48.8%	\$862	1.0%	\$7,976	9.0%	\$51,996	58.8%
East Hubbard Co Fire Dist	Akeley	05312	\$386,696	\$331,324	\$55,372	\$28,440	51.4%	\$15,665	28.3%	\$0	0.0%	\$7,395	13.4%	\$23,060	41.6%
Eastern Morrison County 4 Wheeler Club	Pierz	05106	\$618,904	\$481,377	\$137,527	\$81,347	59.2%	\$34,321	25.0%	\$0	0.0%	\$13,881	10.1%	\$48,202	35.0%
Eastview Hockey Assoc	Apple Valley	36438	\$1,129,131	\$919,140	\$209,991	\$128,052	61.0%	\$97,245	46.3%	\$0	0.0%	\$38,916	18.5%	\$136,161	64.8%
Eden Valley Hawks Baseball Club	Eden Valley	02120	\$260,028	\$203,134	\$56,894	\$25,230	44.3%	\$19,765	34.7%	\$0	0.0%	\$6,398	11.2%	\$26,163	46.0%
Eden Valley Lions Club	Eden Valley	01530	\$972,395	\$777,632	\$194,763	\$98,663	50.7%	\$63,144	32.4%	\$0	0.0%	\$27,947	14.3%	\$91,091	46.8%
Edinburgh USA Pro Am Foundation	Brooklyn Park	36222	\$2,993,884	\$2,525,438	\$468,446	\$300,860	64.2%	\$21,170	4.5%	\$0	0.0%	\$170,193	36.3%	\$191,363	40.9%
Edison Community Sports Foundation	Minneapolis	01861	\$337,545	\$267,546	\$69,999	\$47,057	67.2%	\$15,000	21.4%	\$0	0.0%	\$11,305	16.2%	\$26,305	37.6%
Eitzen Fire & Rescue Association Inc	Eitzen	32660	\$107,409	\$84,985	\$22,424	\$9,085	40.5%	\$8,000	35.7%	\$0	0.0%	\$867	3.9%	\$8,867	39.5%
Elbow Lake Firemens Relief Assoc	Elbow Lake	01968	\$1,363,396	\$1,150,875	\$212,521	\$76,576	36.0%	\$77,053	36.3%	\$750	0.4%	\$56,130	26.4%	\$133,933	63.0%
Elgin Fire Relief Association	Elgin	05658	\$317,562	\$249,337	\$68,225	\$26,879	39.4%	\$22,515	33.0%	\$0	0.0%	\$7,636	11.2%	\$30,151	44.2%
Elizabeth Fire Dept Relief Assoc	Elizabeth	01686	\$499,724	\$406,977	\$92,747	\$31,850	34.3%	\$55,129	59.4%	\$0	0.0%	\$10,099	10.9%	\$65,228	70.3%
Elk River Lions Club	Elk River	02257	\$4,304,285	\$3,689,324	\$614,961	\$297,742	48.4%	\$66,574	10.8%	\$0	0.0%	\$257,707	41.9%	\$324,281	52.7%
Elk River Youth Hockey Assoc	Elk River	01536	\$2,357,026	\$2,005,671	\$351,355	\$178,460	50.8%	\$50,276	14.3%	\$0	0.0%	\$129,500	36.9%	\$179,776	51.2%
Elko Baseball Club	Elko New Market	02943	\$550,427	\$450,615	\$99,812	\$60,819	60.9%	\$26,568	26.6%	\$2,760	2.8%	\$9,600	9.6%	\$38,928	39.0%
Elks Lodge 1003 Virginia	Virginia	01191	\$823,254	\$652,743	\$170,511	\$84,055	49.3%	\$35,609	20.9%	\$31,884	18.7%	\$20,360	11.9%	\$87,853	51.5%
Elks Lodge 1091 Rochester	Rochester	00288	\$245,336	\$193,335	\$52,001	\$31,534	60.6%	\$11,858	22.8%	\$0	0.0%	\$5,575	10.7%	\$17,433	33.5%
Elks Lodge 1161 Eveleth	Eveleth	01637	\$227,570	\$177,805	\$49,765	\$13,939	28.0%	\$9,717	19.5%	\$6,208	12.5%	\$9,592	19.3%	\$25,517	51.3%
Elks Lodge 1166 Faribault	Faribault	00872	\$175,414	\$141,489	\$33,925	\$23,647	69.7%	\$18,163	53.5%	\$0	0.0%	\$4,802	14.2%	\$22,965	67.7%

		License	Gross		Net	ALLOWABLE E	XPENSES			LAWFU	JL PURPO	SE EXPENDITU	IRES		
Organization Name	City	Number	Receipts	Prizes	Receipts	TOTAL	%	Charitable	%	Other	%	Taxes/Fees	%	TOTAL	%
Elks Lodge 1308 Thief River Falls	Thief River Falls	00358	\$272,560	\$202,376	\$70,184	\$20,202	28.8%	\$25,933	36.9%	\$15,099	21.5%	\$8,435	12.0%	\$49,467	70.5%
Elks Lodge 133 Duluth	Duluth	01001	\$72,586	\$63,140	\$9,446	\$8,797	93.1%	\$478	5.1%	\$0	0.0%	\$1,883	19.9%	\$2,361	25.0%
Elks Lodge 1395 Owatonna	Owatonna	01169	\$760,931	\$607,325	\$153,606	\$59,466	38.7%	\$21,050	13.7%	\$38,895	25.3%	\$20,052	13.1%	\$79,997	52.1%
Elks Lodge 1685 Alexandria	Alexandria	01110	\$1,353,944	\$1,125,645	\$228,298	\$132,695	58.1%	\$6,733	2.9%	\$26,822	11.7%	\$63,202	27.7%	\$96,757	42.4%
Elks Lodge 179 Stillwater	Stillwater	01058	\$555,918	\$436,672	\$119,246	\$74,838	62.8%	\$23,290	19.5%	\$0	0.0%	\$12,689	10.6%	\$35,979	30.2%
Elks Lodge 2221 Hopkins	Hopkins	00365	\$287,510	\$234,105	\$53,405	\$32,260	60.4%	\$11,596	21.7%	\$5,000	9.4%	\$7,172	13.4%	\$23,768	44.5%
Elks Lodge 2287 Worthington	Worthington	00192	\$57,256	\$44,438	\$12,818	\$6,747	52.6%	\$2,871	22.4%	\$1,638	12.8%	\$2,922	22.8%	\$7,431	58.0%
Elks Lodge 2386 Wadena	Wadena	00802	\$712,253	\$619,582	\$92,671	\$59,105	63.8%	\$17,466	18.8%	\$6,899	7.4%	\$18,301	19.7%	\$42,666	46.0%
Elks Lodge 2427 Hutchinson	Hutchinson	00196	\$379,362	\$293,666	\$85,697	\$38,582	45.0%	\$8,789	10.3%	\$15,744	18.4%	\$9,869	11.5%	\$34,402	40.1%
Elks Lodge 327 Winona	Goodview	00546	\$279,218	\$206,467	\$72,751	\$30,615	42.1%	\$23,020	31.6%	\$14,836	20.4%	\$6,775	9.3%	\$44,631	61.3%
Elks Lodge 414 Austin	Austin	00842	\$738,063	\$571,422	\$166,641	\$124,023	74.4%	\$1,361	0.8%	\$18,079	10.8%	\$22,771	13.7%	\$42,211	25.3%
Elks Lodge 44 Minneapolis	Brooklyn Park	00244	\$1,474,667	\$1,264,826	\$209,841	\$102,450	48.8%	\$37,549	17.9%	\$5,227	2.5%	\$61,051	29.1%	\$103,827	49.5%
Elks Lodge 615 Brainerd	Brainerd	00496	\$150,681	\$106,538	\$44,143	\$21,254	48.1%	\$7,100	16.1%	\$3,115	7.1%	\$5,790	13.1%	\$16,005	36.3%
Elks Lodge 845 Red Wing	Red Wing	00979	\$234,607	\$191,647	\$42,960	\$21,904	51.0%	\$16,566	38.6%	\$9,057	21.1%	\$4,255	9.9%	\$29,878	69.5%
Elks Lodge 952 Willmar	Willmar	00398	\$168,770	\$146,166	\$22,604	\$12,611	55.8%	\$6,762	29.9%	\$0	0.0%	\$4,729	20.9%	\$11,491	50.8%
Ellendale Fire Dept Relief Assoc	Ellendale	03761	\$152,824	\$118,463	\$34,361	\$18,479	53.8%	\$12,790	37.2%	\$0	0.0%	\$4,376	12.7%	\$17,166	50.0%
Elrosa Baseball Club	Elrosa	01955	\$222,224	\$183,346	\$38,878	\$19,053	49.0%	\$25,083	64.5%	\$0	0.0%	\$5,262	13.5%	\$30,345	78.1%
Elrosa Commercial Club	Elrosa	01904	\$55,309	\$44,769	\$10,540	\$9,445	89.6%	\$4,841	45.9%	\$0	0.0%	\$969	9.2%	\$5,810	55.1%
Ely Blue Line Club	Ely	01129	\$170,870	\$145,842	\$25,028	\$10,533	42.1%	\$7,515	30.0%	\$0	0.0%	\$10,268	41.0%	\$17,783	71.1%
Ely Igloo Snowmobile Club	Ely	04652	\$416,920	\$330,245	\$86,675	\$42,592	49.1%	\$29,988	34.6%	\$0	0.0%	\$10,064	11.6%	\$40,052	46.2%
Ely Winton Rod and Gun Club	Winton	04828	\$770,314	\$642,993	\$127,321	\$79,876	62.7%	\$4,154	3.3%	\$20,542	16.1%	\$26,269	20.6%	\$50,965	40.0%
Elysian Fire Dept Relief Assoc	Elysian	02222	\$188,043	\$140,724	\$47,319	\$31,630	66.8%	\$9,594	20.3%	\$0	0.0%	\$4,617	9.8%	\$14,211	30.0%
Emily Firemen's Relief Assoc	Emily	02215	\$298,387	\$227,023	\$71,364	\$41,989	58.8%	\$22,960	32.2%	\$497	0.7%	\$6,795	9.5%	\$30,252	42.4%
Essig Baseball Club	Sleepy Eye	01614	\$347,204	\$275,197	\$72,007	\$33,357	46.3%	\$18,612	25.8%	\$0	0.0%	\$7,694	10.7%	\$26,306	36.5%
Evansville Firemens Relief Assoc	Evansville	02399	\$399,455	\$335,009	\$64,446	\$34,391	53.4%	\$27,054	42.0%	\$0	0.0%	\$6,372	9.9%	\$33,426	51.9%
Fairfax Baseball Assoc	Fairfax	02240	\$118,033	\$98,443	\$19,590	\$11,724	59.8%	\$5,593	28.6%	\$0	0.0%	\$3,246	16.6%	\$8,839	45.1%
Fairmont Fire Department Relief Assoc	Fairmont	03050	\$1,099,092	\$903,484	\$195,608	\$92,059	47.1%	\$67,148	34.3%	\$0	0.0%	\$40,235	20.6%	\$107,383	54.9%
Fairmont Youth Hockey Assoc	Fairmont	01209	\$3,112,902	\$2,656,366	\$456,536	\$233,021	51.0%	\$47,151	10.3%	\$0	0.0%	\$181,940	39.9%	\$229,091	50.2%
Faribault Hockey Assoc	Faribault	03911	\$572,665	\$423,526	\$149,139	\$60,486	40.6%	\$80,000	53.6%	\$0	0.0%	\$2,688	1.8%	\$82,688	55.4%
Faribault Wrestling Club	Faribault	07193	\$123,866	\$92,454	\$31,412	\$13,389	42.6%	\$11,248	35.8%	\$0	0.0%	\$4,082	13.0%	\$15,330	48.8%
Fergus Falls Hockey Assoc	Fergus Falls	02107	\$527,117	\$381,204	\$145,913	\$57,747	39.6%	\$65,650	45.0%	\$0	0.0%	\$14,454	9.9%	\$80,104	54.9%
Fertile Firemen's Relief Association	Fertile	01871	\$1,187,280	\$1,023,059	\$164,221	\$78,006	47.5%	\$30,858	18.8%	\$0	0.0%	\$46,151	28.1%	\$77,009	46.9%
Festival & Heritage Foundation St. Paul	St. Paul	04985	\$1,215,142	\$949,874	\$265,268	\$176,554	66.6%	\$46,844	17.7%	\$0	0.0%	\$57,825	21.8%	\$104,669	39.5%

		License	Gross		Net	ALLOWABLE E	XPENSES			LAWFU	IL PURPO	SE EXPENDITU	IRES		
Organization Name	City	Number	Receipts	Prizes	Receipts	TOTAL	%	Charitable	%	Other	%	Taxes/Fees	%	TOTAL	%
Fifty Lakes Fire Relief Assoc	Fifty Lakes	01732	\$468,988	\$382,239	\$86,749	\$41,229	47.5%	\$26,150	30.1%	\$0	0.0%	\$9,524	11.0%	\$35,674	41.1%
Finlayson & Giese Lions Club	Finlayson	02158	\$511,344	\$431,303	\$80,041	\$37,811	47.2%	\$29,956	37.4%	\$0	0.0%	\$9,864	12.3%	\$39,820	49.7%
Floodwood Business & Community Partnersh	ni; Floodwood	35753	\$109,839	\$88,975	\$20,864	\$13,461	64.5%	\$6,630	31.8%	\$0	0.0%	\$2,717	13.0%	\$9,347	44.8%
Flyer Athletic Boosters	Little Falls	35880	\$105,406	\$82,889	\$22,517	\$15,886	70.5%	\$1,822	8.1%	\$0	0.0%	\$3,295	14.6%	\$5,117	22.7%
Forada Firemens Relief Association	Alexandria	01879	\$615,088	\$515,616	\$99,472	\$60,220	60.5%	\$23,057	23.2%	\$0	0.0%	\$15,098	15.2%	\$38,155	38.4%
Forest Lake Athletic Assoc	Forest Lake	04354	\$2,044,601	\$1,643,418	\$401,183	\$238,530	59.5%	\$60,077	15.0%	\$0	0.0%	\$108,381	27.0%	\$168,458	42.0%
Foreston Firemen's Relief Association	Foreston	00754	\$377,252	\$302,134	\$75,118	\$40,825	54.3%	\$27,100	36.1%	\$0	0.0%	\$7,147	9.5%	\$34,247	45.6%
Fountain Firefighters Relief Assoc	Fountain	03105	\$974,776	\$803,099	\$171,677	\$74,527	43.4%	\$55,869	32.5%	\$0	0.0%	\$36,890	21.5%	\$92,759	54.0%
Fourtown Grygla Sportsman Club	Thief River Falls	02435	\$27,231	\$16,138	\$11,093	\$5,646	50.9%	\$3,445	31.1%	\$0	0.0%	\$1,328	12.0%	\$4,773	43.0%
Fox Lake Conservation League	Sherburn	05344	\$1,297,862	\$1,073,707	\$224,155	\$113,699	50.7%	\$67,963	30.3%	\$0	0.0%	\$51,633	23.0%	\$119,596	53.4%
Foxtailers Snowmobile Club	St. Michael	04858	\$83,150	\$65,569	\$17,581	\$8,229	46.8%	\$3,258	18.5%	\$0	0.0%	\$3,738	21.3%	\$6,996	39.8%
Franklin Lions Club	Franklin	02804	\$44,892	\$36,234	\$8,658	\$9,526	110.0%	\$5,700	65.8%	\$0	0.0%	\$1,513	17.5%	\$7,213	83.3%
Fraternal Order of Police Minn Lodge 1	Inver Grove Heights	05453	\$1,437,481	\$1,182,975	\$254,506	\$149,697	58.8%	\$36,967	14.5%	\$0	0.0%	\$66,715	26.2%	\$103,682	40.7%
Frazee Lions Club	Frazee	01763	\$758,968	\$629,615	\$129,353	\$95,359	73.7%	\$21,007	16.2%	\$150	0.1%	\$18,134	14.0%	\$39,291	30.4%
Freeport Lions Club	Freeport	01465	\$763,121	\$642,327	\$120,794	\$61,438	50.9%	\$35,717	29.6%	\$0	0.0%	\$18,471	15.3%	\$54,188	44.9%
Fridley Lions Club	Fridley	00306	\$5,717,223	\$4,731,650	\$985,573	\$409,292	41.5%	\$160,198	16.3%	\$0	0.0%	\$371,142	37.7%	\$531,340	53.9%
Friends of the Belle Plaine Library	Belle Plaine	03520	\$685,184	\$577,215	\$107,969	\$66,894	62.0%	\$14,000	13.0%	\$100	0.1%	\$22,923	21.2%	\$37,023	34.3%
Frontenac Sportsman Club	Frontenac	03000	\$285,351	\$220,576	\$64,775	\$37,349	57.7%	\$20,339	31.4%	\$3,150	4.9%	\$6,708	10.4%	\$30,197	46.6%
Garrison Commercial Club	Garrison	02666	\$876,759	\$688,071	\$188,688	\$97,579	51.7%	\$37,891	20.1%	\$15,684	8.3%	\$25,094	13.3%	\$78,669	41.7%
Garrison Vol Fire Dept Relief Assoc	Garrison	01962	\$323,311	\$253,527	\$69,784	\$38,261	54.8%	\$34,000	48.7%	\$0	0.0%	\$5,879	8.4%	\$39,879	57.1%
Gaylord Fire Dept Relief Assoc	Gaylord	02541	\$562,869	\$477,814	\$85,055	\$45,666	53.7%	\$33,298	39.1%	\$5,000	5.9%	\$11,615	13.7%	\$49,913	58.7%
Gaylord Game Protective League	Gaylord	32323	\$691,863	\$580,473	\$111,390	\$73,780	66.2%	\$16,579	14.9%	\$11,944	10.7%	\$16,979	15.2%	\$45,502	40.8%
Gibbon Lions Club	Gibbon	05807	\$304,481	\$239,957	\$64,524	\$39,480	61.2%	\$16,676	25.8%	\$0	0.0%	\$7,224	11.2%	\$23,900	37.0%
Gilbert Fire Department Relief Association	Gilbert	05549	\$195,275	\$172,904	\$22,371	\$13,816	61.8%	\$1,450	6.5%	\$0	0.0%	\$4,419	19.8%	\$5,869	26.2%
Glen Avon Hockey Club	Duluth	02883	\$517,645	\$416,323	\$101,322	\$68,136	67.2%	\$11,935	11.8%	\$0	0.0%	\$12,420	12.3%	\$24,355	24.0%
Glencoe Lions Club	Glencoe	02235	\$82,412	\$67,816	\$14,596	\$12,904	88.4%	\$75	0.5%	\$0	0.0%	\$1,723	11.8%	\$1,798	12.3%
Glenwood Fire Dept Relief Assoc	Glenwood	01480	\$1,364,318	\$1,135,548	\$228,770	\$136,957	59.9%	\$26,567	11.6%	\$0	0.0%	\$63,671	27.8%	\$90,238	39.4%
Gnesen Volunteer Fire Department Relief As	sc Duluth	00662	\$666,551	\$553,554	\$112,997	\$84,111	74.4%	\$11,475	10.2%	\$0	0.0%	\$15,246	13.5%	\$26,721	23.6%
Gonvick 75th Diamond Jubilee	Gonvick	01302	\$259,012	\$204,730	\$54,282	\$32,179	59.3%	\$10,219	18.8%	\$0	0.0%	\$2,935	5.4%	\$13,154	24.2%
Gonvick Lions Club	Gonvick	02125	\$142,393	\$115,124	\$27,269	\$17,131	62.8%	\$7,125	26.1%	\$0	0.0%	\$3,695	13.6%	\$10,820	39.7%
Good Thunder Fire Dept Relief Assoc	Good Thunder	02149	\$500,955	\$412,652	\$88,303	\$40,464	45.8%	\$26,905	30.5%	\$0	0.0%	\$9,341	10.6%	\$36,246	41.0%
Goodhue Lions Club	Goodhue	25001	\$693,520	\$565,714	\$127,806	\$53,517	41.9%	\$40,291	31.5%	\$0	0.0%	\$21,356	16.7%	\$61,647	48.2%
Goodridge Area Development	Goodridge	00173	\$247,918	\$202,108	\$45,810	\$26,557	58.0%	\$7,275	15.9%	\$0	0.0%	\$5,515	12.0%	\$12,790	27.9%

		License	Gross		Net	ALLOWABLE E	XPENSES			LAWFU	L PURPO	SE EXPENDITU	IRES		
Organization Name	City	Number	Receipts	Prizes	Receipts	TOTAL	%	Charitable	%	Other	%	Taxes/Fees	%	TOTAL	%
Goodview Activity Group	Winona	01002	\$2,505,673	\$2,103,392	\$402,281	\$203,671	50.6%	\$68,970	17.1%	\$0	0.0%	\$136,218	33.9%	\$205,188	51.0%
Goodview Winona Area Hockey Association	Winona	02090	\$1,361,574	\$1,113,231	\$248,343	\$108,739	43.8%	\$103,353	41.6%	\$0	0.0%	\$50,354	20.3%	\$153,707	61.9%
Grand Rapids Amateur Hockey Assoc	Grand Rapids	02682	\$1,194,773	\$877,104	\$317,670	\$154,401	48.6%	\$80,070	25.2%	\$0	0.0%	\$51,504	16.2%	\$131,574	41.4%
Grandy Lions Club	Grandy	02829	\$1,355,918	\$1,088,106	\$267,812	\$134,140	50.1%	\$70,130	26.2%	\$0	0.0%	\$60,577	22.6%	\$130,707	48.8%
Granite City Lumberjacks Inc.	Sauk Rapids	92564	\$496,936	\$393,823	\$103,113	\$37,059	35.9%	\$37,500	36.4%	\$0	0.0%	\$13,529	13.1%	\$51,029	49.5%
Green Isle Firemens Relief Assoc	Green Isle	02584	\$102,761	\$80,053	\$22,708	\$17,365	76.5%	\$5,608	24.7%	\$0	0.0%	\$2,269	10.0%	\$7,877	34.7%
Greenwald Community Recreation Club	Greenwald	00888	\$290,679	\$235,471	\$55,208	\$22,932	41.5%	\$19,670	35.6%	\$0	0.0%	\$5,942	10.8%	\$25,612	46.4%
Greenway Lions Club	Bovey	01504	\$603,579	\$496,241	\$107,338	\$68,864	64.2%	\$16,629	15.5%	\$0	0.0%	\$14,634	13.6%	\$31,263	29.1%
Grey Eagle-Burtrum Lions Club	Grey Eagle	01292	\$830,402	\$647,041	\$183,361	\$80,140	43.7%	\$72,574	39.6%	\$0	0.0%	\$23,253	12.7%	\$95,827	52.3%
Grygla Gatzke Jaycees	Grygla	00953	\$159,180	\$136,805	\$22,375	\$17,257	77.1%	\$3,688	16.5%	\$0	0.0%	\$3,110	13.9%	\$6,798	30.4%
Grygla Lions Club	Grygla	00782	\$175,461	\$146,827	\$28,634	\$16,275	56.8%	\$6,016	21.0%	\$0	0.0%	\$4,153	14.5%	\$10,169	35.5%
Hackensack Lions Club	Hackensack	01740	\$542,376	\$472,366	\$70,010	\$35,729	51.0%	\$9,900	14.1%	\$0	0.0%	\$11,191	16.0%	\$21,091	30.1%
Hackensack Vol Fire Department	Hackensack	02654	\$293,432	\$251,237	\$42,195	\$28,320	67.1%	\$9,000	21.3%	\$750	1.8%	\$4,732	11.2%	\$14,482	34.3%
Hadley Lions Club	Hadley	02492	\$55,309	\$47,055	\$8,254	\$6,882	83.4%	\$2,460	29.8%	\$0	0.0%	\$1,283	15.5%	\$3,743	45.3%
Halstad Firemens Benefit Assoc	Halstad	02609	\$421,735	\$353,005	\$68,730	\$32,787	47.7%	\$15,077	21.9%	\$0	0.0%	\$8,560	12.5%	\$23,637	34.4%
Ham Lake Chamber of Commerce	Ham Lake	02948	\$2,134,885	\$1,739,780	\$395,105	\$238,471	60.4%	\$45,620	11.5%	\$0	0.0%	\$108,988	27.6%	\$154,608	39.1%
Ham Lake Lions Club	Cedar	02618	\$415,591	\$340,167	\$75,424	\$45,659	60.5%	\$14,034	18.6%	\$0	0.0%	\$10,732	14.2%	\$24,766	32.8%
Hamburg Fire Dept Relief Assoc	Hamburg	02329	\$146,767	\$112,632	\$34,135	\$19,060	55.8%	\$14,157	41.5%	\$600	1.8%	\$3,042	8.9%	\$17,799	52.1%
Hamel Lions Club	Hamel	03851	\$863,831	\$688,827	\$175,004	\$102,040	58.3%	\$38,098	21.8%	\$0	0.0%	\$24,186	13.8%	\$62,284	35.6%
Hamel Vol Fire Relief Assoc	Hamel	01926	\$699,645	\$578,487	\$121,158	\$67,003	55.3%	\$28,000	23.1%	\$0	0.0%	\$16,220	13.4%	\$44,220	36.5%
Hancock Firemen's Relief Assoc	Hancock	05472	\$274,844	\$221,725	\$53,119	\$31,573	59.4%	\$17,600	33.1%	\$543	1.0%	\$6,582	12.4%	\$24,725	46.5%
Hanley Falls Firemens Relief Association	Hanley Falls	02791	\$115,676	\$90,744	\$24,932	\$20,807	83.5%	\$4,399	17.6%	\$0	0.0%	\$3,643	14.6%	\$8,042	32.3%
Hanover Athletic Assoc	Hanover	02415	\$6,129,543	\$5,176,707	\$952,836	\$407,836	42.8%	\$161,597	17.0%	\$0	0.0%	\$383,738	40.3%	\$545,335	57.2%
Hanover Lions Club	Hanover	00591	\$947,821	\$835,224	\$112,597	\$70,935	63.0%	\$12,700	11.3%	\$0	0.0%	\$30,300	26.9%	\$43,000	38.2%
Hanska Baseball Assoc	Hanska	02461	\$245,785	\$194,211	\$51,574	\$26,473	51.3%	\$20,099	39.0%	\$0	0.0%	\$4,138	8.0%	\$24,237	47.0%
Harding Lastrup Snodusters Snowmobile Clu	b Hillman	02716	\$291,646	\$240,156	\$51,491	\$35,889	69.7%	\$8,981	17.4%	\$0	0.0%	\$7,964	15.5%	\$16,945	32.9%
Harding Sportsmen's Club	Pierz	02269	\$220,871	\$170,462	\$50,409	\$28,772	57.1%	\$10,764	21.4%	\$0	0.0%	\$5,695	11.3%	\$16,459	32.7%
Hartland Firemens Relief Assoc	Hartland	35378	\$236,054	\$190,871	\$45,183	\$18,521	41.0%	\$19,500	43.2%	\$0	0.0%	\$7,223	16.0%	\$26,723	59.1%
Hawley Firemens Relief Assoc	Hawley	02860	\$967,051	\$817,541	\$149,510	\$99,946	66.8%	\$19,315	12.9%	\$0	0.0%	\$34,191	22.9%	\$53,506	35.8%
Hayfield Commercial Club	Hayfield	02310	\$416,617	\$357,379	\$59,238	\$35,564	60.0%	\$10,350	17.5%	\$0	0.0%	\$9,160	15.5%	\$19,510	32.9%
Hayfield Fire Relief Assoc	Hayfield	02807	\$145,734	\$120,381	\$25,353	\$20,146	79.5%	\$13,400	52.9%	\$0	0.0%	\$5,654	22.3%	\$19,054	75.2%
Hayward Fire Department Relief Association	Albert Lea	02869	\$182,479	\$147,884	\$34,595	\$22,327	64.5%	\$7,355	21.3%	\$833	2.4%	\$5,326	15.4%	\$13,514	39.1%
Heartland Animal Rescue Team	Brainerd	04797	\$711,381	\$582,980	\$128,401	\$88,098	68.6%	\$25,484	19.8%	\$0	0.0%	\$15,126	11.8%	\$40,610	31.6%

		License	Gross		Net	ALLOWABLE I	EXPENSES			LAWFU	L PURPO	SE EXPENDITU	IRES		
Organization Name	City	Number	Receipts	Prizes	Receipts	TOTAL	%	Charitable	%	Other	%	Taxes/Fees	%	TOTAL	%
Heather Curling Club	Mapleton	04760	\$234,735	\$194,634	\$40,101	\$21,511	53.6%	\$8,055	20.1%	\$392	1.0%	\$5,202	13.0%	\$13,649	34.0%
Hector Volunteer Fire Dept	Hector	03169	\$167,424	\$129,028	\$38,396	\$21,669	56.4%	\$21,971	57.2%	\$0	0.0%	\$2,932	7.6%	\$24,903	64.9%
Henderson Fire Dept Relief Assoc	Henderson	02409	\$601,514	\$509,420	\$92,094	\$34,990	38.0%	\$36,634	39.8%	\$0	0.0%	\$13,127	14.3%	\$49,761	54.0%
Henderson Lions Club	Henderson	02647	\$45,735	\$34,514	\$11,221	\$7,982	71.1%	\$11,079	98.7%	\$0	0.0%	\$669	6.0%	\$11,748	104.7%
Heritage Community Center	Thief River Falls	00175	\$26,803	\$18,932	\$7,871	\$287	3.6%	\$6,000	76.2%	\$0	0.0%	\$945	12.0%	\$6,945	88.2%
Herman Development Corp	Herman	02977	\$243,312	\$205,109	\$38,203	\$22,768	59.6%	\$9,450	24.7%	\$0	0.0%	\$5,043	13.2%	\$14,493	37.9%
Hermantown Amateur Hockey Assoc	Hermantown	02165	\$1,568,147	\$1,295,496	\$272,651	\$143,898	52.8%	\$39,055	14.3%	\$0	0.0%	\$73,521	27.0%	\$112,576	41.3%
Hermantown Youth Soccer Assoc	Duluth	03182	\$1,039,728	\$885,898	\$153,830	\$641,513	417.0%	\$27,818	18.1%	\$0	0.0%	\$38,088	24.8%	\$65,906	42.8%
Hiawatha Sno-Seekers	Dover	04463	\$2,462,371	\$1,934,652	\$527,720	\$250,790	47.5%	\$61,809	11.7%	\$1,544	0.3%	\$138,353	26.2%	\$201,706	38.2%
Hill City Firemens Relief Assoc	Hill City	01157	\$548,417	\$473,181	\$75,236	\$37,658	50.1%	\$29,197	38.8%	\$0	0.0%	\$11,017	14.6%	\$40,214	53.5%
Hill City Lions Club	Hill City	04089	\$520,735	\$438,662	\$82,073	\$33,365	40.7%	\$43,783	53.3%	\$0	0.0%	\$11,812	14.4%	\$55,595	67.7%
Hill Murray Father Club	Maplewood	04098	\$1,022,068	\$817,876	\$204,192	\$116,074	56.8%	\$55,851	27.4%	\$0	0.0%	\$35,512	17.4%	\$91,363	44.7%
Hill Murray Mothers Club	Maplewood	04435	\$1,984,399	\$1,657,833	\$326,566	\$162,919	49.9%	\$61,167	18.7%	\$0	0.0%	\$105,969	32.4%	\$167,136	51.2%
Hinckley Lions Club	Hinckley	01803	\$624,643	\$486,816	\$137,827	\$96,355	69.9%	\$28,335	20.6%	\$0	0.0%	\$13,059	9.5%	\$41,394	30.0%
Hinckley Pine City Flames Snowmobile Clu	b Ir Pine City	04385	\$883,833	\$703,124	\$180,710	\$110,453	61.1%	\$44,128	24.4%	\$0	0.0%	\$28,514	15.8%	\$72,642	40.2%
Hitterdal Lions Club	Hitterdal	02015	\$485,030	\$426,220	\$58,810	\$28,192	47.9%	\$16,242	27.6%	\$0	0.0%	\$9,162	15.6%	\$25,404	43.2%
Hockey Woodbury Area Club	Woodbury	03029	\$1,023,902	\$785,943	\$237,959	\$97,417	40.9%	\$102,803	43.2%	\$0	0.0%	\$41,317	17.4%	\$144,120	60.6%
Hoffman Lions Club	Hoffman	01636	\$286,299	\$246,691	\$39,608	\$20,007	50.5%	\$10,961	27.7%	\$0	0.0%	\$7,129	18.0%	\$18,090	45.7%
Hoffman Senior Citizen's Club	Hoffman	33884	\$53,352	\$38,232	\$15,120	\$4,417	29.2%	\$6,600	43.7%	\$0	0.0%	\$2,038	13.5%	\$8,638	57.1%
Holdingford Fire Dept Relief Assoc	Holdingford	02667	\$224,649	\$182,760	\$41,889	\$15,865	37.9%	\$13,300	31.8%	\$0	0.0%	\$4,593	11.0%	\$17,893	42.7%
Holdingford Sno Flyers	Holdingford	03012	\$404,457	\$333,074	\$71,383	\$39,820	55.8%	\$19,046	26.7%	\$3,291	4.6%	\$8,731	12.2%	\$31,068	43.5%
Holloway Rod and Gun Club	Holloway	00897	\$285,423	\$237,621	\$47,802	\$23,099	48.3%	\$13,159	27.5%	\$0	0.0%	\$6,084	12.7%	\$19,243	40.3%
Holy Family Church Hillman	Hillman	00210	\$15,858	\$5,959	\$9,899	\$850	8.6%	\$8,500	85.9%	\$0	0.0%	\$1,074	10.8%	\$9,574	96.7%
Holy Trinity Winsted	Winsted	01288	\$611,360	\$475,107	\$136,253	\$36,956	27.1%	\$83,532	61.3%	\$0	0.0%	\$14,343	10.5%	\$97,875	71.8%
Hopkins Area Jaycees	Hopkins	02298	\$4,719,741	\$4,085,777	\$633,964	\$356,656	56.3%	\$21,270	3.4%	\$0	0.0%	\$254,882	40.2%	\$276,152	43.6%
Hopkins Raspberry Assoc	Hopkins	02297	\$695,182	\$579,575	\$115,607	\$95,972	83.0%	\$6,032	5.2%	\$0	0.0%	\$19,529	16.9%	\$25,561	22.1%
Hopkins Youth Hockey Association	Hopkins	04157	\$2,993,206	\$2,477,878	\$515,328	\$255,584	49.6%	\$95,000	18.4%	-\$11,320	-2.2%	\$170,195	33.0%	\$253,875	49.3%
Houston Money Creek Snowriders Snowno	obili Houston	92320	\$409,099	\$337,599	\$71,500	\$24,506	34.3%	\$2,322	3.2%	\$30,745	43.0%	\$17,721	24.8%	\$50,788	71.0%
Hoyt Lakes Chamber of Commerce	Hoyt Lakes	04943	\$719,302	\$625,030	\$94,272	\$49,898	52.9%	\$14,292	15.2%	\$0	0.0%	\$20,367	21.6%	\$34,659	36.8%
Hrvatski Dom Assoc	South St. Paul	00146	\$882,713	\$735,311	\$147,402	\$115,132	78.1%	\$9,105	6.2%	\$0	0.0%	\$30,794	20.9%	\$39,899	27.1%
Humane Society of Freeborn County	Albert Lea	04538	\$256,685	\$208,770	\$47,915	\$29,353	61.3%	\$17,165	35.8%	\$0	0.0%	\$6,637	13.9%	\$23,802	49.7%
Huskers Athletic Boosters Club	Holdingford	03961	\$372,674	\$300,971	\$71,703	\$40,328	56.2%	\$16,935	23.6%	\$0	0.0%	\$7,952	11.1%	\$24,887	34.7%
Ideal Community Service Organization	Pequot Lakes	01152	\$375,338	\$289,209	\$86,129	\$50,024	58.1%	\$23,670	27.5%	\$0	0.0%	\$7,929	9.2%	\$31,599	36.7%

		License	Gross		Net	ALLOWABLE E	XPENSES			LAWFU	IL PURPO	SE EXPENDITU	JRES		
Organization Name	City	Number	Receipts	Prizes	Receipts	TOTAL	%	Charitable	%	Other	%	Taxes/Fees	%	TOTAL	%
Incarnation Church Minneapolis	Minneapolis	00639	\$3,075,105	\$2,480,078	\$595,027	\$369,670	62.1%	\$42,255	7.1%	\$0	0.0%	\$164,010	27.6%	\$206,265	34.7%
International Falls Recreation Hockey Assoc	International Falls	05298	\$248,337	\$199,292	\$49,045	\$30,932	63.1%	\$11,000	22.4%	\$0	0.0%	\$5,665	11.6%	\$16,665	34.0%
International Voyageurs Snowmobile Club	International Falls	05012	\$351,745	\$293,457	\$58,288	\$51,438	88.2%	\$0	0.0%	\$5,370	9.2%	\$6,695	11.5%	\$12,065	20.7%
Inver Grove Heights Soccer Assoc	Inver Grove Heights	30084	\$279,986	\$227,122	\$52,864	\$34,332	64.9%	\$16,000	30.3%	\$0	0.0%	\$6,143	11.6%	\$22,143	41.9%
Irving Community Association	Duluth	02305	\$7,274,066	\$6,001,240	\$1,272,826	\$665,785	52.3%	\$155,436	12.2%	\$0	0.0%	\$493,658	38.8%	\$649,094	51.0%
Isabella Community Council	Isabella	02612	\$246,996	\$201,846	\$45,150	\$33,987	75.3%	\$9,733	21.6%	\$0	0.0%	\$5,704	12.6%	\$15,437	34.2%
Isanti County Sportsmens Club	Cambridge	02581	\$1,202,078	\$981,445	\$220,633	\$139,173	63.1%	\$28,707	13.0%	\$0	0.0%	\$50,880	23.1%	\$79,587	36.1%
Isle Lions Club	Isle	01844	\$485,769	\$407,961	\$77,808	\$62,319	80.1%	\$18,735	24.1%	\$0	0.0%	\$7,465	9.6%	\$26,200	33.7%
Italian American Club Foundation	Minneapolis	00511	\$4,893,899	\$3,962,998	\$930,901	\$442,787	47.6%	\$192,960	20.7%	\$0	0.0%	\$295,096	31.7%	\$488,056	52.4%
Itasca Drift Skippers Snowmobile Club	Grand Rapids	05107	\$334,331	\$271,149	\$63,182	\$29,981	47.5%	\$3,890	6.2%	\$0	0.0%	\$7,726	12.2%	\$11,616	18.4%
Izaak Walton League Chapter 79	New Ulm	02352	\$122,445	\$101,321	\$21,124	\$9,500	45.0%	\$13,704	64.9%	\$0	0.0%	\$3,048	14.4%	\$16,752	79.3%
Janesville Area Golf Association Inc	Janesville	04477	\$158,485	\$124,361	\$34,124	\$21,662	63.5%	\$11,000	32.2%	\$0	0.0%	\$4,247	12.4%	\$15,247	44.7%
Janesville Rotary Club	Janesville	03859	\$64,648	\$50,635	\$14,013	\$6,539	46.7%	\$1,387	9.9%	\$0	0.0%	\$781	5.6%	\$2,168	15.5%
Jasper Lions Club	Jasper	01717	\$44,568	\$31,210	\$13,358	\$6,089	45.6%	\$5,548	41.5%	\$0	0.0%	\$1,526	11.4%	\$7,074	53.0%
Johnson Area Hockey Association	St. Paul	00756	\$554,790	\$417,409	\$137,381	\$89,713	65.3%	\$24,435	17.8%	\$0	0.0%	\$12,721	9.3%	\$37,156	27.0%
Jordan Fire Department Relief Assoc	Jordan	02662	\$860,636	\$710,881	\$149,755	\$92,918	62.0%	\$26,999	18.0%	\$0	0.0%	\$24,604	16.4%	\$51,603	34.5%
Kasota Fire Dept Relief Assoc	Kasota	02880	\$171,353	\$139,081	\$32,272	\$17,475	54.1%	\$6,739	20.9%	\$0	0.0%	\$3,637	11.3%	\$10,376	32.2%
Kay Sea Club	Austin	00787	\$518,183	\$419,494	\$98,689	\$67,987	68.9%	\$26,552	26.9%	\$0	0.0%	\$9,862	10.0%	\$36,414	36.9%
Keewatin Firemens Relief Assoc	Keewatin	02506	\$1,304,723	\$1,100,059	\$204,664	\$109,297	53.4%	\$40,247	19.7%	\$0	0.0%	\$51,665	25.2%	\$91,912	44.9%
Kellogg Fire Department Relief Assoc	Kellogg	03983	\$562,394	\$464,038	\$98,356	\$52,032	52.9%	\$31,976	32.5%	\$0	0.0%	\$12,502	12.7%	\$44,478	45.2%
Kensington Volunteer Firemens Relief Assoc	Kensington	02557	\$326,850	\$262,097	\$64,753	\$29,175	45.1%	\$33,388	51.6%	\$0	0.0%	\$6,025	9.3%	\$39,413	60.9%
Kenyon Snowdrifters	Kenyon	33481	\$364,765	\$291,390	\$73,375	\$53,378	72.7%	\$3,125	4.3%	\$16,000	21.8%	\$8,652	11.8%	\$27,777	37.9%
Kerrick Firefighters Relief Association	Kerrick	92404	\$79,933	\$60,667	\$19,266	\$13,417	69.6%	\$0	0.0%	\$0	0.0%	\$3,783	19.6%	\$3,783	19.6%
Kiester Firemans Relief Assoc	Kiester	05648	\$123,539	\$100,044	\$23,495	\$12,689	54.0%	\$9,600	40.9%	-\$340	-1.4%	\$5,090	21.7%	\$14,350	61.1%
Kimball Firemens Relief Assoc	Kimball	05835	\$662,943	\$538,514	\$124,429	\$58,962	47.4%	\$59,904	48.1%	\$750	0.6%	\$15,606	12.5%	\$76,260	61.3%
Kingsland Athletic Booster Club	Spring Valley	04222	\$1,101,928	\$903,017	\$198,911	\$118,498	59.6%	\$41,246	20.7%	\$0	0.0%	\$37,477	18.8%	\$78,723	39.6%
Kinney Fire Relief Assoc	Kinney	03103	\$321,087	\$274,435	\$46,652	\$26,826	57.5%	\$9,495	20.4%	\$0	0.0%	\$6,311	13.5%	\$15,806	33.9%
Knights Fraternal Corporation of Bloomington	Bloomington	00085	\$1,014,899	\$813,993	\$200,906	\$132,736	66.1%	\$7,233	3.6%	\$44,328	22.1%	\$20,586	10.2%	\$72,147	35.9%
Knights of Columbus Council 1551 Montvideo	Montevideo	02514	\$292,595	\$230,337	\$62,258	\$32,624	52.4%	\$23,482	37.7%	\$0	0.0%	\$6,450	10.4%	\$29,932	48.1%
Knights of Columbus Council 1575 Fairmont	Fairmont	00683	\$137,951	\$80,468	\$57,483	\$4,704	8.2%	\$35,809	62.3%	\$12,047	21.0%	\$5,632	9.8%	\$53,488	93.1%
Knights of Columbus Council 1632 Stillwater	Stillwater	04684	\$262,921	\$212,413	\$50,509	\$25,458	50.4%	\$11,120	22.0%	\$0	0.0%	\$4,931	9.8%	\$16,051	31.8%
Knights of Columbus Council 2023 New Prag	u New Prague	01187	\$67,609	\$48,333	\$19,276	\$6,449	33.5%	\$5,269	27.3%	\$6,074	31.5%	\$1,815	9.4%	\$13,158	68.3%
Knights of Columbus Council 4174 Albertville	Albertville	02923	\$2,413,848	\$2,031,211	\$382,637	\$159,983	41.8%	\$63,999	16.7%	\$0	0.0%	\$125,865	32.9%	\$189,864	49.6%

		License	Gross		Net	ALLOWABLE E	XPENSES			LAWFU	L PURPC	SE EXPENDITU	IRES		
Organization Name	City	Number	Receipts	Prizes	Receipts	TOTAL	%	Charitable	%	Other	%	Taxes/Fees	%	TOTAL	%
Knights of Columbus Council 4653 Delano	Delano	02266	\$1,360,964	\$1,098,206	\$262,758	\$153,470	58.4%	\$69,728	26.5%	\$1,898	0.7%	\$52,103	19.8%	\$123,729	47.1%
Knights of Columbus Council 4718 Alexandria	a Alexandria	01362	\$136,021	\$83,103	\$52,919	\$25,163	47.5%	\$14,303	27.0%	\$6,798	12.8%	\$5,232	9.9%	\$26,333	49.8%
Knights of Columbus Council 6731 Granite Fa	al Granite Falls	03434	\$340,526	\$276,697	\$63,829	\$33,064	51.8%	\$19,565	30.7%	\$0	0.0%	\$7,480	11.7%	\$27,045	42.4%
Knights of Columbus Council 8367 Lakeville	Lakeville	03744	\$429,489	\$363,476	\$66,013	\$38,164	57.8%	\$18,240	27.6%	\$0	0.0%	\$8,100	12.3%	\$26,340	39.9%
Knights of Columbus Council 889 Faribault	Faribault	01142	\$340,676	\$246,057	\$94,619	\$26,830	28.4%	\$12,995	13.7%	\$39,491	41.7%	\$12,777	13.5%	\$65,263	69.0%
Knights of Columbus Council 9140 Big Lake	Big Lake	04555	\$2,132,761	\$1,778,671	\$354,090	\$185,507	52.4%	\$26,612	7.5%	\$0	0.0%	\$111,967	31.6%	\$138,579	39.1%
Knights of Columbus Council 945 Owatonna	Owatonna	01090	\$652,923	\$507,184	\$145,739	\$107,340	73.7%	\$13,428	9.2%	\$13,504	9.3%	\$16,996	11.7%	\$43,928	30.1%
La Salle Volunteer Firefighters Relief Assoc	La Salle	03759	\$371,405	\$323,503	\$47,902	\$28,639	59.8%	\$12,950	27.0%	\$0	0.0%	\$5,633	11.8%	\$18,583	38.8%
Lac Qui Parle Lake Association	Montevideo	02914	\$932,551	\$729,102	\$203,449	\$123,646	60.8%	\$49,010	24.1%	\$0	0.0%	-\$457	-0.2%	\$48,553	23.9%
Lafayette & Area Lions Club	Lafayette	02549	\$310,634	\$243,938	\$66,696	\$28,051	42.1%	\$15,016	22.5%	\$0	0.0%	\$6,434	9.6%	\$21,450	32.2%
Lake City Chamber Of Commerce	Lake City	01182	\$68,559	\$54,145	\$14,414	\$7,722	53.6%	\$3,690	25.6%	\$0	0.0%	\$1,863	12.9%	\$5,553	38.5%
Lake Crystal Fire Dept Relief Assoc	Lake Crystal	02606	\$672,576	\$563,163	\$109,413	\$52,648	48.1%	\$40,658	37.2%	\$0	0.0%	\$16,197	14.8%	\$56,855	52.0%
Lake Elmo Jaycees	Lake Elmo	02225	\$1,736,050	\$1,488,190	\$247,860	\$102,665	41.4%	\$67,762	27.3%	\$3,000	1.2%	\$93,322	37.7%	\$164,084	66.2%
Lake Henry Lions Club	Belgrade	04918	\$193,119	\$159,625	\$33,494	\$17,271	51.6%	\$15,019	44.8%	\$0	0.0%	\$3,768	11.2%	\$18,787	56.1%
Lake Lillian Civic & Commerce Assoc	Lake Lillian	02920	\$115,724	\$91,902	\$23,822	\$11,909	50.0%	\$11,426	48.0%	\$0	0.0%	\$2,888	12.1%	\$14,314	60.1%
Lake of the Woods Drifters Snowmobile Club	Baudette	31160	\$560,095	\$451,248	\$108,847	\$59,311	54.5%	\$22,581	20.7%	\$0	0.0%	\$12,440	11.4%	\$35,021	32.2%
Lake Park Fire Relief Association	Lake Park	00702	\$539,367	\$462,799	\$76,568	\$56,756	74.1%	\$17,926	23.4%	\$0	0.0%	\$11,048	14.4%	\$28,974	37.8%
Lake Region Hockey Association	New Brighton	01837	\$3,634,158	\$2,984,022	\$650,136	\$417,106	64.2%	\$14,210	2.2%	\$0	0.0%	\$212,928	32.8%	\$227,138	34.9%
Lake Sullivan Assoc	Hillman	03118	\$576,774	\$460,054	\$116,720	\$92,016	78.8%	\$15,950	13.7%	\$0	0.0%	\$11,074	9.5%	\$27,024	23.2%
Lake Superior Steelhead Assoc	Duluth	01859	\$1,709,693	\$1,432,765	\$276,928	\$163,833	59.2%	\$13,980	5.0%	\$0	0.0%	\$97,928	35.4%	\$111,908	40.4%
Lake Washington Improvement Association	Mankato	03528	\$1,183,456	\$954,175	\$229,282	\$103,882	45.3%	\$69,556	30.3%	\$0	0.0%	\$53,405	23.3%	\$122,961	53.6%
Lakes Area Senior Activity Center	Brainerd	01066	\$64,638	\$50,429	\$14,209	\$5,988	42.1%	\$6,761	47.6%	\$0	0.0%	\$2,340	16.5%	\$9,101	64.1%
Lakeview Booster Club Inc	Cottonwood	35466	\$101,777	\$80,567	\$21,210	\$10,471	49.4%	\$4,953	23.4%	\$0	0.0%	\$3,222	15.2%	\$8,175	38.5%
Lakeville Hockey Association	Lakeville	02059	\$2,689,668	\$2,116,987	\$572,681	\$320,562	56.0%	\$96,849	16.9%	\$0	0.0%	\$142,376	24.9%	\$239,225	41.8%
Lakeville Lions Club	Lakeville	01947	\$495,582	\$385,542	\$110,040	\$75,860	68.9%	\$27,067	24.6%	\$0	0.0%	\$9,114	8.3%	\$36,181	32.9%
Lamberton Lions Club	Lamberton	05073	\$271,427	\$220,093	\$51,334	\$26,140	50.9%	\$19,750	38.5%	\$0	0.0%	\$5,579	10.9%	\$25,329	49.3%
Lancer Youth Hockey Assoc	La Crescent	03796	\$427,726	\$321,327	\$106,399	\$35,970	33.8%	\$46,733	43.9%	\$0	0.0%	\$8,879	8.3%	\$55,612	52.3%
Land of Lakes Choirboys of Minn	Elk River	04926	\$970,705	\$774,437	\$196,268	\$117,469	59.9%	\$68,010	34.7%	\$0	0.0%	\$18,586	9.5%	\$86,596	44.1%
Lanesboro Fire Relief Assn	Lanesboro	03119	\$809,695	\$659,091	\$150,604	\$66,649	44.3%	\$65,023	43.2%	\$0	0.0%	\$22,510	14.9%	\$87,533	58.1%
Le Center Fire Relief Association	Le Center	02551	\$496,807	\$395,702	\$101,105	\$44,418	43.9%	\$45,560	45.1%	\$0	0.0%	\$11,234	11.1%	\$56,794	56.2%
Le Roy Community Foundation	LeRoy	35638	\$174,650	\$145,584	\$29,066	\$18,821	64.8%	\$9,609	33.1%	\$0	0.0%	\$3,218	11.1%	\$12,827	44.1%
Leaf Valley Game and Fish Conservation Clu	b Miltona	02355	\$1,886,948	\$1,652,081	\$234,867	\$102,037	43.4%	\$32,921	14.0%	\$0	0.0%	\$105,213	44.8%	\$138,134	58.8%
Leavenworth Baseball Assoc	Sleepy Eye	02685	\$260,877	\$205,851	\$55,026	\$29,683	53.9%	\$10,652	19.4%	\$3,000	5.5%	\$6,412	11.7%	\$20,064	36.5%

		License	Gross		Net	ALLOWABLE E	XPENSES			LAWFU	L PURPO	SE EXPENDITU	RES		
Organization Name	City	Number	Receipts	Prizes	Receipts	TOTAL	%	Charitable	%	Other	%	Taxes/Fees	%	TOTAL	%
Leech Lake Area Amateur Hockey Association	on Walker	30852	\$482,438	\$359,031	\$123,407	\$54,529	44.2%	\$56,975	46.2%	\$0	0.0%	\$12,274	9.9%	\$69,249	56.1%
Lester Prairie Lions Club	Lester Prairie	02982	\$170,302	\$138,074	\$32,228	\$13,674	42.4%	\$13,931	43.2%	\$500	1.6%	\$6,107	18.9%	\$20,538	63.7%
Lewiston Volunteer Fire Co	Lewiston	03750	\$694,375	\$553,997	\$140,378	\$79,000	56.3%	\$40,700	29.0%	\$0	0.0%	\$16,421	11.7%	\$57,121	40.7%
Lexington Fire Relief	Lexington	00007	\$1,104,192	\$901,903	\$202,289	\$120,123	59.4%	\$89,148	44.1%	\$0	0.0%	\$35,809	17.7%	\$124,957	61.8%
Lincoln Area Business Assoc	Cushing	01074	\$497,918	\$395,085	\$102,833	\$66,885	65.0%	\$22,100	21.5%	\$0	0.0%	\$11,412	11.1%	\$33,512	32.6%
Lindstrom Fire Dept Relief Assoc	Lindstrom	01950	\$1,287,853	\$1,109,063	\$178,790	\$78,699	44.0%	\$43,670	24.4%	\$0	0.0%	\$55,738	31.2%	\$99,408	55.6%
Lions Club of Forest Lake	Forest Lake	02190	\$237,959	\$192,444	\$45,515	\$25,084	55.1%	\$14,559	32.0%	\$0	0.0%	\$5,156	11.3%	\$19,715	43.3%
Lions Club of Waconia	Waconia	32393	\$228,287	\$167,308	\$60,979	\$14,545	23.9%	\$31,017	50.9%	\$0	0.0%	\$6,931	11.4%	\$37,948	62.2%
Lions International Gateway Lions Club	Menahga	02086	\$792,049	\$676,535	\$115,514	\$70,050	60.6%	\$10,700	9.3%	\$0	0.0%	\$20,747	18.0%	\$31,447	27.2%
Little Canada Recreation Association	Little Canada	34510	\$3,054,999	\$2,356,716	\$698,283	\$543,136	77.8%	\$103,500	14.8%	\$0	0.0%	\$71,745	10.3%	\$175,245	25.1%
Little Canada Vol Fire Department	Little Canada	00864	\$1,946,714	\$1,572,917	\$373,797	\$270,550	72.4%	\$77,192	20.7%	\$0	0.0%	\$97,606	26.1%	\$174,798	46.8%
Little Falls Lindbergh Lions Club	Little Falls	03031	\$1,200,958	\$996,522	\$204,436	\$130,764	64.0%	\$30,994	15.2%	\$0	0.0%	\$51,706	25.3%	\$82,700	40.5%
Little Falls Lions Club	Little Falls	02565	\$706,247	\$568,335	\$137,912	\$77,488	56.2%	\$40,424	29.3%	\$0	0.0%	\$17,443	12.6%	\$57,867	42.0%
Little Falls Youth Hockey	Little Falls	02347	\$712,606	\$541,421	\$171,185	\$57,088	33.3%	\$83,750	48.9%	\$0	0.0%	\$13,630	8.0%	\$97,380	56.9%
Long Lake Homeowners Assn Inc	Hillman	05442	\$291,157	\$238,307	\$52,850	\$33,232	62.9%	\$24,500	46.4%	\$0	0.0%	\$5,163	9.8%	\$29,663	56.1%
Long Prairie Hockey Assoc	Long Prairie	02079	\$698,640	\$568,180	\$130,460	\$81,697	62.6%	\$35,822	27.5%	\$900	0.7%	\$17,721	13.6%	\$54,443	41.7%
Long Prairie Lions Club	Long Prairie	04429	\$350,667	\$283,967	\$66,700	\$40,144	60.2%	\$23,170	34.7%	\$0	0.0%	\$8,174	12.3%	\$31,344	47.0%
Longville Lakes Area Chamber of Commerce	Longville	01185	\$973,259	\$782,341	\$190,918	\$104,267	54.6%	\$56,405	29.5%	\$0	0.0%	\$31,724	16.6%	\$88,129	46.2%
Lonsdale Firemen's Relief Association	Lonsdale	02136	\$274,134	\$215,429	\$58,705	\$30,902	52.6%	\$16,275	27.7%	\$0	0.0%	\$6,931	11.8%	\$23,206	39.5%
Loretto Fire Dept Relief Assoc	Loretto	02179	\$621,888	\$521,627	\$100,261	\$50,511	50.4%	\$35,500	35.4%	\$0	0.0%	\$13,778	13.7%	\$49,278	49.1%
Loretto Lions Club	Loretto	02054	\$1,481,689	\$1,257,024	\$224,665	\$90,283	40.2%	\$59,544	26.5%	\$0	0.0%	\$65,970	29.4%	\$125,514	55.9%
Lowry Fire Mens Relief Assoc	Lowry	03760	\$1,065,685	\$892,425	\$173,260	\$58,917	34.0%	\$98,735	57.0%	\$0	0.0%	\$38,610	22.3%	\$137,345	79.3%
Mabel Fire Dept Relief Assoc	Mabel	05195	\$552,154	\$444,011	\$108,143	\$45,442	42.0%	\$61,100	56.5%	\$0	0.0%	\$10,295	9.5%	\$71,395	66.0%
Mankato Area Hockey Association	Mankato	02759	\$1,614,976	\$1,256,533	\$358,443	\$210,917	58.8%	\$66,360	18.5%	\$100	0.0%	\$91,964	25.7%	\$158,424	44.2%
Mankato Area Youth Baseball Assn	North Mankato	31040	\$1,050,938	\$852,946	\$197,992	\$128,470	64.9%	\$29,799	15.1%	\$0	0.0%	\$51,404	26.0%	\$81,203	41.0%
Mankato Sertoma Club	Mankato	03311	\$359,715	\$297,390	\$62,325	\$35,936	57.7%	\$12,245	19.6%	\$0	0.0%	\$9,528	15.3%	\$21,773	34.9%
Mantorville Restoration Assoc	Mantorville	01982	\$747,902	\$588,214	\$159,689	\$92,901	58.2%	\$43,428	27.2%	\$0	0.0%	\$17,683	11.1%	\$61,111	38.3%
Maple Grove Fire Fighters Relief Assoc	Maple Grove	02363	\$2,181,518	\$1,860,128	\$321,390	\$149,674	46.6%	\$52,067	16.2%	\$0	0.0%	\$130,560	40.6%	\$182,627	56.8%
Maple Grove Lions Club	Maple Grove	02411	\$4,291,373	\$3,664,258	\$627,115	\$264,214	42.1%	\$80,082	12.8%	\$750	0.1%	\$288,172	46.0%	\$369,004	58.8%
Maple Island Park Association	Hollandale	05323	\$309,648	\$231,946	\$77,702	\$45,404	58.4%	\$18,017	23.2%	\$0	0.0%	\$7,822	10.1%	\$25,839	33.3%
Maple Lake Lions Club	Maple Lake	02284	\$661,418	\$529,163	\$132,255	\$78,091	59.0%	\$40,771	30.8%	\$0	0.0%	\$14,974	11.3%	\$55,745	42.1%
Mapleton Area Chamber of Commerce	Mapleton	00603	\$413,791	\$338,905	\$74,886	\$45,027	60.1%	\$28,909	38.6%	\$0	0.0%	\$7,622	10.2%	\$36,531	48.8%
Maplewood Athletic Assoc	Maplewood	04201	\$494,712	\$408,033	\$86,679	\$67,533	77.9%	\$0	0.0%	\$0	0.0%	\$10,951	12.6%	\$10,951	12.6%

		License	Gross		Net	ALLOWABLE E	XPENSES			LAWFU	L PURPO	SE EXPENDITU	IRES		
Organization Name	City	Number	Receipts	Prizes	Receipts	TOTAL	%	Charitable	%	Other	%	Taxes/Fees	%	TOTAL	%
Marshall Amateur Hockey Assoc	Marshall	02395	\$70,583	\$50,590	\$19,993	\$3,155	15.8%	\$8,699	43.5%	\$0	0.0%	\$3,555	17.8%	\$12,254	61.3%
Marshall Baseball Assoc	Marshall	05765	\$451,606	\$361,077	\$90,529	\$65,327	72.2%	\$21,500	23.7%	\$0	0.0%	\$5,662	6.3%	\$27,162	30.0%
Marshall Co Central Sports Booster Club Inc	Newfolden	03533	\$270,830	\$227,511	\$43,319	\$25,707	59.3%	\$10,745	24.8%	\$0	0.0%	\$5,136	11.9%	\$15,881	36.7%
Marshall County Driftskippers Snowmobile C	lu Newfolden	05370	\$208,192	\$170,896	\$37,296	\$17,559	47.1%	\$12,650	33.9%	\$0	0.0%	\$4,768	12.8%	\$17,418	46.7%
Mayer Baseball Club	Mayer	01772	\$679,970	\$542,001	\$137,969	\$80,534	58.4%	\$37,524	27.2%	\$0	0.0%	\$13,692	9.9%	\$51,216	37.1%
Maynard Lions Club	Maynard	02414	\$284,097	\$237,949	\$46,148	\$17,637	38.2%	\$22,792	49.4%	\$0	0.0%	\$5,999	13.0%	\$28,791	62.4%
Mazeppa Firefighters Relief Assoc	Mazeppa	03057	\$298,254	\$219,339	\$78,915	\$38,876	49.3%	\$41,235	52.3%	\$0	0.0%	\$9,669	12.3%	\$50,904	64.5%
Mazeppa Jaycees	Mazeppa	02457	\$135,056	\$104,452	\$30,604	\$14,608	47.7%	\$15,350	50.2%	\$0	0.0%	\$2,483	8.1%	\$17,833	58.3%
Mazeppa Lions Club	Mazeppa	01978	\$155,162	\$112,997	\$42,165	\$25,492	60.5%	\$10,792	25.6%	\$0	0.0%	\$4,521	10.7%	\$15,313	36.3%
McGrath Fire Dept Relief Assoc	McGrath	02545	\$218,820	\$172,562	\$46,258	\$33,930	73.3%	\$16,578	35.8%	\$0	0.0%	\$5,679	12.3%	\$22,257	48.1%
McGregor Fire Department Relief Assoc	McGregor	02840	\$807,785	\$689,839	\$117,946	\$53,506	45.4%	\$41,420	35.1%	\$0	0.0%	\$24,260	20.6%	\$65,680	55.7%
McGregor Lions Club	McGregor	01826	\$835,697	\$689,425	\$146,272	\$87,615	59.9%	\$35,816	24.5%	\$0	0.0%	\$25,512	17.4%	\$61,328	41.9%
McIntosh Firemen's Relief Association	McIntosh	33348	\$585,944	\$499,321	\$86,623	\$43,791	50.6%	\$28,700	33.1%	\$750	0.9%	\$11,920	13.8%	\$41,370	47.8%
Medford Firemens Relief Assoc	Medford	01665	\$382,354	\$306,150	\$76,204	\$21,829	28.6%	\$33,386	43.8%	\$0	0.0%	\$7,041	9.2%	\$40,427	53.1%
Meire Grove Athletic Club	Melrose	02052	\$128,966	\$103,522	\$25,444	\$13,595	53.4%	\$10,886	42.8%	\$0	0.0%	\$2,953	11.6%	\$13,839	54.4%
Meisville Lions Club	Vermillion	01762	\$308,680	\$243,025	\$65,655	\$39,358	59.9%	\$19,473	29.7%	\$0	0.0%	\$7,256	11.1%	\$26,729	40.7%
Melrose Lions Club	Melrose	02396	\$435,604	\$360,551	\$75,053	\$37,659	50.2%	\$35,238	47.0%	\$0	0.0%	\$9,006	12.0%	\$44,244	59.0%
Mentor Firefighters Relief Assoc	Mentor	05817	\$1,364,693	\$1,117,066	\$247,627	\$124,460	50.3%	\$58,490	23.6%	\$0	0.0%	\$55,644	22.5%	\$114,134	46.1%
Merrick Inc	Vadnais Heights	00264	\$9,514,277	\$7,891,167	\$1,623,110	\$892,424	55.0%	\$151,472	9.3%	\$21,384	1.3%	\$554,524	34.2%	\$727,380	44.8%
Merrifield Marathons Inc	Merrifield	04720	\$414,271	\$328,782	\$85,489	\$55,714	65.2%	\$7,675	9.0%	\$4,148	4.9%	\$7,318	8.6%	\$19,141	22.4%
Metro Baseball League	Burnsville	33822	\$3,006,173	\$2,494,076	\$512,097	\$325,939	63.6%	\$26,836	5.2%	\$0	0.0%	\$175,332	34.2%	\$202,168	39.5%
Middle River Sportsmens Club	Middle River	35825	\$388,713	\$327,792	\$60,921	\$35,272	57.9%	\$20,495	33.6%	\$0	0.0%	\$8,333	13.7%	\$28,828	47.3%
Midway Speedskating Club Inc	Roseville	00070	\$3,180,414	\$2,253,934	\$926,480	\$405,261	43.7%	\$415,670	44.9%	\$25,117	2.7%	\$116,129	12.5%	\$556,916	60.1%
Milaca Firefighters Relief Assoc	Milaca	02413	\$842,432	\$707,851	\$134,581	\$73,087	54.3%	\$30,000	22.3%	\$0	0.0%	\$28,302	21.0%	\$58,302	43.3%
Military Service Association	Isle	34291	\$947,256	\$777,515	\$169,741	\$75,632	44.6%	\$867	0.5%	\$69,091	40.7%	\$31,305	18.4%	\$101,263	59.7%
Mille Lacs Drift Skippers Snowmobile Club	Isle	04206	\$1,584,645	\$1,328,266	\$256,379	\$113,543	44.3%	\$35,800	14.0%	\$20,919	8.2%	\$73,993	28.9%	\$130,712	51.0%
Mille Lacs Raiders Wrestling Club	Onamia	31880	\$195,341	\$144,797	\$50,544	\$21,664	42.9%	\$17,247	34.1%	\$0	0.0%	\$5,104	10.1%	\$22,351	44.2%
Mille Lacs Trails Snowmobile Club	Aitkin	05241	\$2,897,055	\$2,398,563	\$498,492	\$273,126	54.8%	\$36,415	7.3%	\$0	0.0%	\$161,085	32.3%	\$197,500	39.6%
Millerville Firemens Relief Assoc	Brandon	02374	\$739,354	\$597,351	\$142,003	\$81,061	57.1%	\$40,100	28.2%	-\$10,467	-7.4%	\$34,806	24.5%	\$64,439	45.4%
Millville Sportsman's Club	Millville	05379	\$177,273	\$135,466	\$41,807	\$20,296	48.5%	\$11,540	27.6%	\$0	0.0%	\$4,118	9.9%	\$15,658	37.5%
Miltona Lions Club	Parkers Prairie	03743	\$1,152,149	\$1,019,748	\$132,401	\$60,687	45.8%	\$28,155	21.3%	\$0	0.0%	\$40,870	30.9%	\$69,025	52.1%
Miltona Volunteer Firemen's Relief Assoc	Miltona	01849	\$1,031,101	\$897,127	\$133,974	\$61,559	45.9%	\$39,448	29.4%	\$0	0.0%	\$34,471	25.7%	\$73,919	55.2%
Minn Brass St. Paul	St. Paul	00444	\$398,421	\$300,073	\$98,348	\$44,845	45.6%	\$40,033	40.7%	\$0	0.0%	\$10,305	10.5%	\$50,338	51.2%

		License	Gross		Net	ALLOWABLE I	EXPENSES			LAWFU	IL PURPO	SE EXPENDITU	IRES		
Organization Name	City	Number	Receipts	Prizes	Receipts	TOTAL	%	Charitable	%	Other	%	Taxes/Fees	%	TOTAL	%
Minn Licensed Beverage Assoc Childrens Fu	un St. Paul	04067	\$2,462,033	\$1,916,022	\$546,011	\$394,412	72.2%	\$7,800	1.4%	\$0	0.0%	\$142,668	26.1%	\$150,468	27.6%
Minn Youth Athletic Services	Columbia Heights	04819	\$4,740,323	\$3,911,400	\$828,923	\$312,305	37.7%	\$215,715	26.0%	\$0	0.0%	\$304,391	36.7%	\$520,106	62.7%
Minneapolis Northeast Lions Club	Minneapolis	02677	\$4,586,169	\$3,710,028	\$876,141	\$494,656	56.5%	\$106,288	12.1%	\$0	0.0%	\$265,929	30.4%	\$372,217	42.5%
Minneapolis Riverview Lions Club	Minneapolis	01096	\$1,916,865	\$1,483,713	\$433,152	\$292,487	67.5%	\$38,321	8.8%	\$1,000	0.2%	\$108,244	25.0%	\$147,565	34.1%
Minnesota Fishing Museum	Little Falls	05844	\$4,307,434	\$3,624,679	\$682,755	\$308,631	45.2%	\$85,050	12.5%	\$0	0.0%	\$267,598	39.2%	\$352,648	51.7%
Minnesota Flyers Gymnastics	Detroit Lakes	05663	\$1,149,060	\$929,126	\$219,934	\$151,476	68.9%	\$27,942	12.7%	\$0	0.0%	\$53,431	24.3%	\$81,373	37.0%
Minnesota Jaycees Charitable Foundation	Burnsville	02237	\$618,130	\$505,632	\$112,498	\$77,180	68.6%	\$24,500	21.8%	\$0	0.0%	\$12,406	11.0%	\$36,906	32.8%
Minnesota Lake Firemens Relief Assoc	Minnesota Lake	02195	\$312,371	\$252,943	\$59,428	\$34,573	58.2%	\$26,600	44.8%	\$0	0.0%	\$6,149	10.3%	\$32,749	55.1%
Minnesota USA Wrestling	Minneapolis	03074	\$3,345,535	\$2,631,788	\$713,747	\$342,515	48.0%	\$147,062	20.6%	\$0	0.0%	\$207,873	29.1%	\$354,935	49.7%
Minnewawa Sportsmens Club	McGregor	01160	\$963,371	\$793,042	\$170,329	\$83,769	49.2%	\$39,897	23.4%	\$4,690	2.8%	\$29,415	17.3%	\$74,002	43.4%
MOC Pup Tent 51 Bloomington	Bloomington	00555	\$1,610,074	\$1,191,859	\$418,215	\$3,574,113	854.6%	\$12,031	2.9%	\$0	0.0%	\$44,020	10.5%	\$56,051	13.4%
Mohawk Jaycees of Westonka	Mound	02886	\$1,500,768	\$1,185,938	\$314,830	\$200,644	63.7%	\$24,040	7.6%	\$0	0.0%	\$74,920	23.8%	\$98,960	31.4%
Montevideo Fire Department Relief Assoc	Montevideo	02965	\$524,860	\$426,762	\$98,098	\$42,094	42.9%	\$38,409	39.2%	\$0	0.0%	\$12,977	13.2%	\$51,386	52.4%
Montevideo Lions Club	Montevideo	04018	\$172,738	\$134,507	\$38,231	\$20,288	53.1%	\$15,967	41.8%	\$0	0.0%	\$3,796	9.9%	\$19,763	51.7%
Montgomery Area Community Club	Montgomery	02405	\$228,520	\$179,343	\$49,177	\$18,400	37.4%	\$28,025	57.0%	\$0	0.0%	\$5,215	10.6%	\$33,240	67.6%
Montgomery Firemens Relief Association	Montgomery	02152	\$270,459	\$213,932	\$56,527	\$29,737	52.6%	\$25,380	44.9%	\$0	0.0%	\$4,736	8.4%	\$30,116	53.3%
Montgomery Sportsman Club Inc	Montgomery	02438	\$257,805	\$199,660	\$58,145	\$30,267	52.1%	\$18,752	32.3%	\$0	0.0%	\$5,755	9.9%	\$24,507	42.1%
Monticello Lions Club	Monticello	01825	\$1,593,459	\$1,289,176	\$304,283	\$196,486	64.6%	\$41,688	13.7%	\$0	0.0%	\$69,136	22.7%	\$110,824	36.4%
Monticello Youth Hockey Program	Monticello	04147	\$3,203,805	\$2,614,774	\$589,031	\$336,007	57.0%	\$50,395	8.6%	\$0	0.0%	\$188,909	32.1%	\$239,304	40.6%
Montrose Lions Club	Montrose	01174	\$345,330	\$272,931	\$72,399	\$41,775	57.7%	\$16,493	22.8%	\$0	0.0%	\$7,392	10.2%	\$23,885	33.0%
Moorhead Youth Hockey Assoc	Moorhead	00144	\$5,530,255	\$4,473,779	\$1,056,476	\$487,778	46.2%	\$228,000	21.6%	\$0	0.0%	\$338,041	32.0%	\$566,041	53.6%
Moorhead Youth Wrestling	Moorhead	34224	\$107,579	\$85,762	\$21,817	\$13,519	62.0%	\$7,100	32.5%	\$0	0.0%	\$2,420	11.1%	\$9,520	43.6%
Moose Lake Area Hockey Association Inc	Moose Lake	02071	\$472,350	\$387,895	\$84,455	\$39,206	46.4%	\$37,700	44.6%	\$0	0.0%	\$9,313	11.0%	\$47,013	55.7%
Moose Lodge 1060 Aitkin	Aitkin	00693	\$189,505	\$153,076	\$36,429	\$24,911	68.4%	\$3,407	9.4%	\$3,690	10.1%	\$4,442	12.2%	\$11,539	31.7%
Moose Lodge 1114 St. Charles	St. Charles	00373	\$93,726	\$70,744	\$22,982	\$16,436	71.5%	\$6,700	29.2%	\$0	0.0%	\$3,094	13.5%	\$9,794	42.6%
Moose Lodge 1180 Austin	Austin	00362	\$438,067	\$355,218	\$82,849	\$45,828	55.3%	\$1,472	1.8%	\$24,189	29.2%	\$9,440	11.4%	\$35,101	42.4%
Moose Lodge 1259 International Falls	International Falls	01098	\$192,879	\$154,650	\$38,229	\$20,834	54.5%	\$11,153	29.2%	\$1,460	3.8%	\$4,254	11.1%	\$16,867	44.1%
Moose Lodge 1400 Waite Park	Waite Park	00163	\$586,145	\$475,506	\$110,639	\$55,932	50.6%	\$19,292	17.4%	\$16,170	14.6%	\$12,385	11.2%	\$47,847	43.2%
Moose Lodge 1414 Mankato	Mankato	00214	\$232,978	\$180,851	\$52,127	\$33,367	64.0%	\$9,785	18.8%	\$500	1.0%	\$6,483	12.4%	\$16,768	32.2%
Moose Lodge 1463 Two Harbors	Two Harbors	00367	\$336,332	\$261,247	\$75,084	\$45,042	60.0%	\$4,398	5.9%	\$5,274	7.0%	\$9,726	13.0%	\$19,398	25.8%
Moose Lodge 1544 Braham	Braham	01750	\$179,732	\$149,188	\$30,544	\$13,046	42.7%	\$5,260	17.2%	\$8,318	27.2%	\$4,134	13.5%	\$17,712	58.0%
Moose Lodge 1703 Albert Lea	Albert Lea	00212	\$402,685	\$318,993	\$83,692	\$41,639	49.8%	\$21,848	26.1%	\$15,060	18.0%	\$7,221	8.6%	\$44,129	52.7%
Moose Lodge 2023 Grand Rapids	Grand Rapids	00340	\$500,209	\$428,850	\$71,359	\$32,980	46.2%	\$7,215	10.1%	\$20,425	28.6%	\$10,188	14.3%	\$37,828	53.0%

		License	Gross		Net	ALLOWABLE E	XPENSES			LAWFU	JL PURPC	SE EXPENDITU	IRES		
Organization Name	City	Number	Receipts	Prizes	Receipts	TOTAL	%	Charitable	%	Other	%	Taxes/Fees	%	TOTAL	%
Moose Lodge 2098 Faribault	Faribault	00109	\$214,720	\$177,758	\$36,962	\$16,783	45.4%	\$2,674	7.2%	\$12,813	34.7%	\$6,058	16.4%	\$21,545	58.3%
Moose Lodge 2331 Princeton	Princeton	03034	\$49,186	\$36,280	\$12,906	\$7,427	57.5%	\$2,895	22.4%	\$19,580	151.7%	\$1,641	12.7%	\$24,116	186.9%
Moose Lodge 407 Ortonville	Ortonville	00687	\$125,595	\$100,841	\$24,754	\$11,807	47.7%	\$4,324	17.5%	\$13,224	53.4%	\$3,035	12.3%	\$20,583	83.2%
Moose Lodge 742 Baudette	Baudette	00371	\$673,841	\$573,732	\$100,109	\$49,310	49.3%	\$24,315	24.3%	\$4,416	4.4%	\$17,642	17.6%	\$46,373	46.3%
Moose Willow Sportsmans Club	Hill City	01693	\$148,922	\$125,918	\$23,004	\$16,814	73.1%	\$5,753	25.0%	\$0	0.0%	\$4,520	19.6%	\$10,273	44.7%
Mora Area Youth Recreation Assoc Inc	Mora	01119	\$597,914	\$485,536	\$112,379	\$67,446	60.0%	\$34,836	31.0%	\$900	0.8%	\$11,733	10.4%	\$47,469	42.2%
Morgan Area Jaycees	Morgan	02433	\$71,453	\$59,335	\$12,118	\$10,287	84.9%	\$2,650	21.9%	\$0	0.0%	\$2,359	19.5%	\$5,009	41.3%
Morris Hockey Assoc	Morris	01860	\$143,916	\$95,128	\$48,788	\$27,254	55.9%	\$19,042	39.0%	\$1,002	2.1%	\$5,748	11.8%	\$25,792	52.9%
Morristown Firemens Relief Association	Morristown	01949	\$836,574	\$672,708	\$163,866	\$73,864	45.1%	\$55,333	33.8%	\$0	0.0%	\$25,188	15.4%	\$80,521	49.1%
Morton Fireman's Relief Association	Morton	02560	\$82,216	\$63,507	\$18,709	\$9,714	51.9%	\$5,250	28.1%	\$0	0.0%	\$3,369	18.0%	\$8,619	46.1%
Motley Lions Club	Motley	05943	\$689,218	\$589,264	\$99,954	\$170,831	170.9%	\$27,525	27.5%	\$0	0.0%	\$15,482	15.5%	\$43,007	43.0%
Mounds View Schools Education Foundation	St. Paul	04241	\$827,163	\$652,878	\$174,285	\$167,402	96.1%	\$25,613	14.7%	\$0	0.0%	\$18,426	10.6%	\$44,039	25.3%
Mountain Lake Fire Department Relief Assoc	ia Mountain Lake	34499	\$369,191	\$308,405	\$60,786	\$30,617	50.4%	\$17,000	28.0%	\$0	0.0%	\$8,853	14.6%	\$25,853	42.5%
Mower Council for the Handicapped	Austin	04348	\$952,993	\$784,359	\$168,634	\$80,468	47.7%	\$63,921	37.9%	\$0	0.0%	\$19,489	11.6%	\$83,410	49.5%
MSO Productions dba Midwest Ski Otter Wa	te White Bear Lake	05703	\$158,178	\$129,995	\$28,183	\$24,179	85.8%	\$6,964	24.7%	\$0	0.0%	\$4,384	15.6%	\$11,348	40.3%
Mystic Riders Snowmobile Club	Princeton	03988	\$4,954,121	\$4,154,435	\$799,686	\$373,321	46.7%	\$123,547	15.4%	\$2,500	0.3%	\$301,511	37.7%	\$427,558	53.5%
National Exchange Club of Little Falls	Little Falls	00976	\$668,405	\$539,811	\$128,594	\$79,373	61.7%	\$23,649	18.4%	\$0	0.0%	\$15,466	12.0%	\$39,115	30.4%
Nelson Community Association	Nelson	36339	\$549,400	\$462,603	\$86,797	\$35,720	41.2%	\$30,000	34.6%	\$0	0.0%	\$12,653	14.6%	\$42,653	49.1%
Nelson Mens Club	Nelson	02896	\$1,084,702	\$925,144	\$159,558	\$112,604	70.6%	\$8,234	5.2%	\$0	0.0%	\$37,227	23.3%	\$45,461	28.5%
Nevis Fire Persons Relief Assoc	Nevis	02173	\$825,861	\$704,063	\$121,797	\$70,659	58.0%	\$15,700	12.9%	\$0	0.0%	\$21,057	17.3%	\$36,757	30.2%
New Auburn Fire Dept Relief Assoc	New Auburn	05937	\$327,790	\$245,606	\$82,184	\$41,205	50.1%	\$29,516	35.9%	\$0	0.0%	\$7,603	9.3%	\$37,119	45.2%
New Brighton Lions Club	New Brighton	01754	\$1,757,717	\$1,507,124	\$250,593	\$141,961	56.7%	\$30,279	12.1%	\$0	0.0%	\$88,782	35.4%	\$119,061	47.5%
New Germany Fire Dept Relief Assoc	New Germany	02238	\$669,113	\$539,669	\$129,444	\$66,780	51.6%	\$41,348	31.9%	\$0	0.0%	\$24,624	19.0%	\$65,972	51.0%
New London Spicer Booster Club	New London	92282	\$321,005	\$258,769	\$62,236	\$34,863	56.0%	\$22,656	36.4%	\$642	1.0%	\$7,821	12.6%	\$31,119	50.0%
New Market Firefighters Relief Assoc	Elko New Market	02324	\$701,972	\$591,982	\$109,990	\$62,455	56.8%	\$25,000	22.7%	\$0	0.0%	\$19,154	17.4%	\$44,154	40.1%
New Munich Jaycees	New Munich	01791	\$371,679	\$288,240	\$83,439	\$31,164	37.3%	\$42,447	50.9%	\$0	0.0%	\$11,096	13.3%	\$53,543	64.2%
New Prague Chamber of Commerce	New Prague	05545	\$220,959	\$185,567	\$35,392	\$23,820	67.3%	\$10,520	29.7%	\$0	0.0%	\$5,037	14.2%	\$15,557	44.0%
New Prague Community Sportsman Club	New Prague	02436	\$478,747	\$386,688	\$92,059	\$59,630	64.8%	\$23,743	25.8%	\$0	0.0%	\$8,685	9.4%	\$32,428	35.2%
New Prague Firemens Relief Assoc	New Prague	02426	\$267,600	\$213,809	\$53,791	\$40,490	75.3%	\$7,397	13.8%	\$750	1.4%	\$8,706	16.2%	\$16,853	31.3%
New Prague Hockey Association	New Prague	02111	\$251,239	\$166,783	\$84,456	\$34,512	40.9%	\$33,000	39.1%	\$0	0.0%	\$10,148	12.0%	\$43,148	51.1%
New Richland Firemen's Relief Association	New Richland	04863	\$1,210,506	\$1,046,918	\$163,588	\$88,174	53.9%	\$16,330	10.0%	\$0	0.0%	\$47,027	28.7%	\$63,357	38.7%
New Ulm Hockey Assoc	New Ulm	02223	\$515,182	\$417,481	\$97,701	\$64,030	65.5%	\$38,405	39.3%	\$0	0.0%	\$12,173	12.5%	\$50,578	51.8%
New Ulm Optimist Club	New Ulm	05780	\$513,442	\$425,779	\$87,663	\$51,673	58.9%	\$30,171	34.4%	\$0	0.0%	\$9,936	11.3%	\$40,107	45.8%

		License	Gross		Net	ALLOWABLE I	EXPENSES			LAWFU	JL PURPC	SE EXPENDITU	IRES		
Organization Name	City	Number	Receipts	Prizes	Receipts	TOTAL	%	Charitable	%	Other	%	Taxes/Fees	%	TOTAL	%
New Ulm Turnverein	New Ulm	00206	\$237,509	\$186,473	\$51,037	\$22,655	44.4%	\$8,810	17.3%	\$6,080	11.9%	\$3,046	6.0%	\$17,936	35.1%
New Ulm Youth Wrestling Association	New Ulm	07195	\$83,015	\$61,995	\$21,020	\$10,280	48.9%	\$4,557	21.7%	\$0	0.0%	\$3,457	16.4%	\$8,014	38.1%
New York Mills Lions Club	New York Mills	02420	\$462,494	\$389,749	\$72,745	\$46,294	63.6%	\$16,670	22.9%	\$0	0.0%	\$9,375	12.9%	\$26,045	35.8%
Nicollet Conservation Club	Nicollet	02379	\$260,535	\$189,715	\$70,821	\$34,191	48.3%	\$15,677	22.1%	\$5,272	7.4%	\$6,471	9.1%	\$27,420	38.7%
Nicollet Lions Club	Nicollet	02403	\$242,335	\$197,239	\$45,096	\$24,715	54.8%	\$10,799	23.9%	\$0	0.0%	\$4,893	10.9%	\$15,692	34.8%
Nisswa Lions Club	Nisswa	00995	\$705,945	\$554,292	\$151,653	\$119,733	79.0%	\$41,900	27.6%	\$0	0.0%	\$17,644	11.6%	\$59,544	39.3%
North Branch Area Hockey Assoc	North Branch	04335	\$604,565	\$477,394	\$127,172	\$73,453	57.8%	\$30,080	23.7%	\$0	0.0%	\$12,560	9.9%	\$42,640	33.5%
North Branch Vol Firefighters Relief Associa	tio North Branch	92238	\$926,697	\$816,583	\$110,114	\$55,869	50.7%	\$13,460	12.2%	\$0	0.0%	\$30,723	27.9%	\$44,183	40.1%
North Country Snowmobile Club	Bemidji	02333	\$1,976,673	\$1,561,368	\$415,305	\$189,905	45.7%	\$46,588	11.2%	\$94,165	22.7%	\$110,682	26.7%	\$251,435	60.5%
North Country Trail Busters	Fort Ripley	02974	\$218,786	\$172,201	\$46,585	\$29,034	62.3%	\$6,812	14.6%	\$10,063	21.6%	\$6,105	13.1%	\$22,980	49.3%
North St. Paul Athletic Assoc	Maplewood	03108	\$1,491,391	\$1,239,688	\$251,703	\$142,936	56.8%	\$33,503	13.3%	\$0	0.0%	\$64,635	25.7%	\$98,138	39.0%
North Suburban Youth Foundation	Roseville	01485	\$698,205	\$551,046	\$147,159	\$88,636	60.2%	\$38,335	26.0%	\$0	0.0%	\$20,808	14.1%	\$59,143	40.2%
North Tartan Area Girls Basketball Booster (Clı Oakdale	03101	\$1,816,422	\$1,488,685	\$327,737	\$210,285	64.2%	\$45,093	13.8%	\$0	0.0%	\$81,448	24.9%	\$126,541	38.6%
Northern Pine Riders	Willow River	02327	\$1,492,255	\$1,233,688	\$258,567	\$131,735	50.9%	\$87,060	33.7%	\$0	0.0%	\$68,867	26.6%	\$155,927	60.3%
Northfield Fire Relief Assoc	Northfield	03451	\$245,076	\$206,170	\$38,906	\$19,990	51.4%	\$14,000	36.0%	\$0	0.0%	\$5,049	13.0%	\$19,049	49.0%
Northland Lions Club	Remer	01311	\$418,896	\$328,959	\$89,937	\$47,195	52.5%	\$25,044	27.8%	\$0	0.0%	\$9,221	10.3%	\$34,265	38.1%
Northwest Area Jaycees	Corcoran	02463	\$4,286,300	\$3,654,947	\$631,353	\$322,281	51.0%	\$27,009	4.3%	\$0	0.0%	\$248,475	39.4%	\$275,484	43.6%
Northwest Tonka Lions Club	Mound	01830	\$1,299,753	\$983,857	\$315,897	\$203,336	64.4%	\$52,335	16.6%	\$0	0.0%	\$53,793	17.0%	\$106,128	33.6%
Norwood Young America Lions Club	Norwood Young An	03552	\$347,402	\$283,954	\$63,448	\$36,282	57.2%	\$14,925	23.5%	\$0	0.0%	\$7,484	11.8%	\$22,409	35.3%
Odessa Farm Fire Dept Relief Assoc	Odessa	36719	\$97,986	\$79,397	\$18,589	\$100,524	540.8%	\$5,900	31.7%	\$0	0.0%	\$2,878	15.5%	\$8,778	47.2%
Ogilvie Lions Club	Ogilvie	00823	\$1,435,530	\$1,222,742	\$212,788	\$115,389	54.2%	\$31,328	14.7%	\$0	0.0%	\$66,062	31.0%	\$97,390	45.8%
Olivia Ambulance Service Inc	Olivia	34680	\$556,998	\$466,814	\$90,184	\$40,099	44.5%	\$13,944	15.5%	\$0	0.0%	\$36,048	40.0%	\$49,992	55.4%
Olivia Area Chamber of Commerce	Olivia	01105	\$391,452	\$330,668	\$60,784	\$43,242	71.1%	\$10,100	16.6%	\$0	0.0%	\$8,377	13.8%	\$18,477	30.4%
Olmsted County Hockey Association	Rochester	03995	\$1,902,172	\$1,479,506	\$422,666	\$195,236	46.2%	\$95,926	22.7%	\$0	0.0%	\$98,282	23.3%	\$194,208	45.9%
Onamia Lions Club	Onamia	01433	\$465,255	\$364,219	\$101,036	\$74,439	73.7%	\$14,851	14.7%	\$400	0.4%	\$11,504	11.4%	\$26,755	26.5%
Opole Baseball Club & Recreation Assoc	Holdingford	02597	\$110,569	\$86,517	\$24,052	\$7,075	29.4%	\$7,988	33.2%	\$0	0.0%	\$2,008	8.3%	\$9,996	41.6%
Optimist Club of St. Cloud	St. Cloud	02539	\$3,691,006	\$3,071,112	\$619,894	\$267,464	43.1%	\$132,737	21.4%	\$0	0.0%	\$217,538	35.1%	\$350,275	56.5%
Optimist International Luverne	Luverne	02400	\$872,893	\$692,691	\$180,202	\$87,070	48.3%	\$66,394	36.8%	\$0	0.0%	\$26,615	14.8%	\$93,009	51.6%
Oronoco Firefighters Relief Assoc	Oronoco	03329	\$840,229	\$673,820	\$166,409	\$75,450	45.3%	\$41,014	24.6%	\$0	0.0%	\$20,202	12.1%	\$61,216	36.8%
Osakis Economic Development Corp	Osakis	02080	\$1,019,258	\$835,774	\$183,484	\$94,345	51.4%	\$58,000	31.6%	\$0	0.0%	\$35,016	19.1%	\$93,016	50.7%
Osseo Band Boosters	Osseo	92091	\$724,220	\$609,958	\$114,262	\$71,200	62.3%	\$16,348	14.3%	\$0	0.0%	\$20,288	17.8%	\$36,636	32.1%
Osseo Firemens Relief Assoc	Osseo	01851	\$2,315,018	\$1,953,394	\$361,624	\$160,582	44.4%	\$71,272	19.7%	\$0	0.0%	\$124,469	34.4%	\$195,741	54.1%
Osseo Lions Club	Osseo	00640	\$2,154,682	\$1,852,587	\$302,095	\$121,591	40.2%	\$58,074	19.2%	\$0	0.0%	\$109,550	36.3%	\$167,624	55.5%

		License	Gross		Net	ALLOWABLE E	XPENSES			LAWFU	L PURPC	SE EXPENDITU	JRES		
Organization Name	City	Number	Receipts	Prizes	Receipts	TOTAL	%	Charitable	%	Other	%	Taxes/Fees	%	TOTAL	%
Osseo Maple Grove Hockey Assoc	Maple Grove	02505	\$5,663,133	\$4,906,062	\$757,072	\$319,265	42.2%	\$51,851	6.8%	\$0	0.0%	\$366,823	48.5%	\$418,674	55.3%
Ostrander Lions	Ostrander	35149	\$116,237	\$92,672	\$23,565	\$9,225	39.1%	\$8,756	37.2%	\$0	0.0%	-\$53	-0.2%	\$8,703	36.9%
Ottertail Lions Club	Ottertail	00194	\$2,207,416	\$1,888,482	\$318,935	\$169,335	53.1%	\$28,222	8.8%	\$0	0.0%	\$117,604	36.9%	\$145,826	45.7%
Ottertail Rod & Gun Club	Ottertail	00986	\$1,143,972	\$979,151	\$164,822	\$90,024	54.6%	\$16,490	10.0%	\$10,500	6.4%	\$39,481	24.0%	\$66,471	40.3%
Outing Chamber Of Commerce	Outing	02769	\$666,780	\$488,208	\$178,572	\$92,163	51.6%	\$56,139	31.4%	\$0	0.0%	\$26,175	14.7%	\$82,314	46.1%
Owatonna Wrestling Assoc	Owatonna	04798	\$946,478	\$772,037	\$174,441	\$97,734	56.0%	\$51,000	29.2%	\$0	0.0%	\$23,053	13.2%	\$74,053	42.5%
Owatonna Youth Hockey Assoc	Owatonna	74008	\$261,913	\$202,259	\$59,654	\$40,274	67.5%	\$15,000	25.1%	\$0	0.0%	\$4,169	7.0%	\$19,169	32.1%
Palisade Fire Department	Palisade	01625	\$740,865	\$645,488	\$95,377	\$59,045	61.9%	\$12,811	13.4%	\$0	0.0%	\$26,418	27.7%	\$39,229	41.1%
Park Rapids Amateur Hockey Assoc	Park Rapids	01225	\$939,254	\$784,750	\$154,504	\$94,119	60.9%	\$18,469	12.0%	\$0	0.0%	\$31,658	20.5%	\$50,127	32.4%
Parkers Prairie Sportsmen's Club	Parkers Prairie	01970	\$420,990	\$316,233	\$104,757	\$35,225	33.6%	\$41,108	39.2%	\$0	0.0%	\$10,087	9.6%	\$51,195	48.9%
Parkway Little League Inc	St. Paul	36230	\$1,344,742	\$1,144,554	\$200,188	\$104,522	52.2%	\$42,481	21.2%	\$0	0.0%	\$78,965	39.4%	\$121,446	60.7%
Paynesville New London Spicer Hockey Ass	oc Paynesville	02503	\$384,565	\$302,121	\$82,444	\$40,193	48.8%	\$32,000	38.8%	\$0	0.0%	\$6,992	8.5%	\$38,992	47.3%
Pearl Lake Recreation Club	Kimball	03007	\$67,464	\$50,289	\$17,175	\$6,576	38.3%	\$8,100	47.2%	\$0	0.0%	\$1,430	8.3%	\$9,530	55.5%
Pelican Lakes Conservation Club	Pequot Lakes	02734	\$1,024,348	\$771,671	\$252,678	\$150,633	59.6%	\$57,663	22.8%	\$18,564	7.3%	\$26,159	10.4%	\$102,386	40.5%
Pemberton Firefighters Relief Association	Pemberton	03862	\$467,890	\$380,146	\$87,744	\$43,979	50.1%	\$28,545	32.5%	\$0	0.0%	\$8,773	10.0%	\$37,318	42.5%
Pengilly Booster Club	Pengilly	05113	\$1,135,778	\$904,856	\$230,923	\$136,561	59.1%	\$64,173	27.8%	\$0	0.0%	\$33,345	14.4%	\$97,518	42.2%
Pequot Lakes Youth Hockey Assoc Inc	Crosslake	02055	\$1,772,724	\$1,402,694	\$370,030	\$143,565	38.8%	\$120,100	32.5%	\$0	0.0%	\$89,324	24.1%	\$209,424	56.6%
Perham Athletic Assoc	Perham	02209	\$228,184	\$178,194	\$49,990	\$30,488	61.0%	\$11,255	22.5%	\$0	0.0%	\$6,446	12.9%	\$17,701	35.4%
Perham Lions Club	Perham	00851	\$488,828	\$379,562	\$109,266	\$62,695	57.4%	\$42,235	38.7%	\$0	0.0%	\$9,983	9.1%	\$52,218	47.8%
Piedmont Heights Hockey Assoc	Duluth	02912	\$430,742	\$370,247	\$60,495	\$30,112	49.8%	\$12,548	20.7%	\$0	0.0%	\$9,856	16.3%	\$22,404	37.0%
Pierz Fire Relief Assoc	Pierz	03222	\$305,768	\$239,188	\$66,580	\$35,291	53.0%	\$22,350	33.6%	\$0	0.0%	\$7,059	10.6%	\$29,409	44.2%
Pierz Lions Club	Pierz	03174	\$496,890	\$421,184	\$75,706	\$37,336	49.3%	\$28,170	37.2%	\$250	0.3%	\$10,551	13.9%	\$38,971	51.5%
Pillager Area Firemen's Dept & Relief Assoc	Pillager	04168	\$350,344	\$279,713	\$70,631	\$32,521	46.0%	\$23,100	32.7%	\$0	0.0%	\$8,045	11.4%	\$31,145	44.1%
Pillager Lions Club	Pillager	00981	\$205,396	\$164,658	\$40,738	\$19,902	48.9%	\$10,526	25.8%	\$0	0.0%	\$4,326	10.6%	\$14,852	36.5%
Pine Center Sportsmen's Club	Brainerd	02394	\$182,271	\$141,692	\$40,579	\$22,946	56.5%	\$10,119	24.9%	\$0	0.0%	\$5,680	14.0%	\$15,799	38.9%
Pine City Youth Hockey Assoc	Pine City	01934	\$725,585	\$577,825	\$147,761	\$84,931	57.5%	\$43,030	29.1%	\$0	0.0%	\$18,661	12.6%	\$61,691	41.8%
Pine Island Volunteer Firemen's Relief Association	cia Pine Island	03120	\$526,954	\$422,171	\$104,783	\$61,792	59.0%	\$40,000	38.2%	\$0	0.0%	\$9,851	9.4%	\$49,851	47.6%
Plainview Firemens Relief Association	Plainview	03223	\$357,035	\$270,151	\$86,884	\$37,952	43.7%	\$20,176	23.2%	\$0	0.0%	\$8,610	9.9%	\$28,786	33.1%
Plato Fire Relief Assoc	Plato	04624	\$279,724	\$213,556	\$66,168	\$37,139	56.1%	\$33,813	51.1%	\$0	0.0%	\$4,696	7.1%	\$38,509	58.2%
Platte Lake Property Owners Assoc	Minnetrista	31337	\$1,204,445	\$974,556	\$229,889	\$161,425	70.2%	\$32,992	14.4%	\$0	0.0%	\$39,450	17.2%	\$72,442	31.5%
Plummer Lions Club	Plummer	02402	\$1,190,526	\$1,005,088	\$185,438	\$86,006	46.4%	\$82,998	44.8%	\$0	0.0%	\$48,186	26.0%	\$131,184	70.7%
Plymouth Lions Club Inc	Plymouth	34308	\$2,042,426	\$1,653,910	\$388,516	\$212,035	54.6%	\$76,466	19.7%	\$0	0.0%	\$100,862	26.0%	\$177,328	45.6%
Pna Zagloba Lodge 1033 South St. Paul	South St. Paul	00725	\$158,896	\$122,154	\$36,742	\$26,432	71.9%	\$6,210	16.9%	\$2,207	6.0%	\$3,579	9.7%	\$11,996	32.6%

		License	Gross		Net	ALLOWABLE E	XPENSES			LAWFU	L PURPO	SE EXPENDITU	IRES		
Organization Name	City	Number	Receipts	Prizes	Receipts	TOTAL	%	Charitable	%	Other	%	Taxes/Fees	%	TOTAL	%
Pokegama Lake Association	Pine City	02992	\$1,036,831	\$813,573	\$223,258	\$126,523	56.7%	\$52,301	23.4%	\$0	0.0%	\$30,410	13.6%	\$82,711	37.0%
Police Benevolent Association of Rochester	Rochester	34478	\$242,973	\$193,605	\$49,368	\$14,736	29.8%	\$14,110	28.6%	\$750	1.5%	\$4,884	9.9%	\$19,744	40.0%
Porter Firemans Relief Assoc	Porter	02501	\$226,032	\$174,078	\$51,954	\$30,866	59.4%	\$18,896	36.4%	\$0	0.0%	\$4,375	8.4%	\$23,271	44.8%
Prairie Ecology Bus Center	Lakefield	33048	\$1,845,825	\$1,509,375	\$336,450	\$167,062	49.7%	\$67,800	20.2%	\$0	0.0%	\$97,801	29.1%	\$165,601	49.2%
Prairie Playhouse Child Care Inc	Appleton	32109	\$360,241	\$287,344	\$72,897	\$42,901	58.9%	\$15,250	20.9%	\$0	0.0%	\$7,490	10.3%	\$22,740	31.2%
Preston Fire Relief Assoc	Preston	36712	\$212,547	\$164,262	\$48,286	\$24,676	51.1%	\$19,795	41.0%	\$0	0.0%	\$7,462	15.5%	\$27,257	56.4%
Preston Servicemen's Club	Preston	01004	\$85,634	\$63,576	\$22,058	\$5,289	24.0%	\$840	3.8%	\$9,759	44.2%	\$2,446	11.1%	\$13,045	59.1%
Princeton Jaycees	Princeton	01818	\$844,507	\$704,232	\$140,275	\$101,443	72.3%	\$23,451	16.7%	\$0	0.0%	\$22,490	16.0%	\$45,941	32.8%
Princeton Youth Hockey Assoc	Princeton	01414	\$780,914	\$639,191	\$141,723	\$60,062	42.4%	\$48,100	33.9%	\$0	0.0%	\$21,794	15.4%	\$69,894	49.3%
Prior Lake Lions Club	Prior Lake	01558	\$1,124,030	\$918,713	\$205,317	\$112,662	54.9%	\$46,012	22.4%	\$0	0.0%	\$42,967	20.9%	\$88,979	43.3%
Prior Lake Optimist Club	Prior Lake	02523	\$598,941	\$494,913	\$104,028	\$63,992	61.5%	\$34,250	32.9%	\$0	0.0%	\$13,024	12.5%	\$47,274	45.4%
Prior Lake Water Ski Assoc	Prior Lake	35694	\$358,567	\$295,481	\$63,086	\$29,890	47.4%	\$25,620	40.6%	\$0	0.0%	\$9,420	14.9%	\$35,040	55.5%
Prosperity Heights Booster Club	St. Paul	00651	\$1,182,778	\$1,008,780	\$173,998	\$116,683	67.1%	\$18,350	10.5%	\$0	0.0%	\$47,921	27.5%	\$66,271	38.1%
Rainy Lake Sportfishing Club	International Falls	36010	\$545,202	\$440,474	\$104,728	\$45,405	43.4%	\$8,308	7.9%	\$0	0.0%	\$9,355	8.9%	\$17,663	16.9%
Ramsey Lions Club	Anoka	01203	\$5,809,028	\$4,876,731	\$932,297	\$435,366	46.7%	\$102,571	11.0%	\$0	0.0%	\$379,655	40.7%	\$482,226	51.7%
Randall Cushing Area Lions Club	Randall	02873	\$540,720	\$438,885	\$101,835	\$58,038	57.0%	\$22,146	21.7%	\$250	0.2%	\$11,166	11.0%	\$33,562	33.0%
Randolph Fire Department Relief Assoc	Randolph	03317	\$743,938	\$591,439	\$152,499	\$83,261	54.6%	\$57,745	37.9%	\$0	0.0%	\$19,652	12.9%	\$77,397	50.8%
Ranier Recreation Club	Ranier	01431	\$179,863	\$148,999	\$30,864	\$18,929	61.3%	\$7,446	24.1%	\$600	1.9%	\$3,484	11.3%	\$11,530	37.4%
REACH	Cloquet	36413	\$421,810	\$332,825	\$88,985	\$47,927	53.9%	\$22,569	25.4%	\$0	0.0%	\$7,916	8.9%	\$30,485	34.3%
Reading Community Center	Reading	01351	\$71,264	\$57,628	\$13,636	\$7,058	51.8%	\$3,682	27.0%	\$0	0.0%	\$1,740	12.8%	\$5,422	39.8%
Red Lake Falls Blue Line Club	Red Lake Falls	00171	\$378,641	\$305,209	\$73,432	\$28,208	38.4%	\$26,902	36.6%	\$0	0.0%	\$7,602	10.4%	\$34,504	47.0%
Red Men Club	Red Wing	00731	\$402,674	\$333,935	\$68,739	\$35,343	51.4%	\$15,684	22.8%	\$15,840	23.0%	\$9,294	13.5%	\$40,818	59.4%
Red Wing Wildlife League	Red Wing	01733	\$159,119	\$127,525	\$31,594	\$18,368	58.1%	\$13,250	41.9%	\$0	0.0%	\$3,829	12.1%	\$17,079	54.1%
Redwood Area Hockey Assoc	Redwood Falls	04345	\$115,887	\$93,987	\$21,900	\$11,182	51.1%	\$10,850	49.5%	\$0	0.0%	\$3,368	15.4%	\$14,218	64.9%
Remer Fire Relief Assoc	Remer	03598	\$460,646	\$390,438	\$70,208	\$40,496	57.7%	\$38,650	55.1%	\$0	0.0%	\$7,839	11.2%	\$46,489	66.2%
Renville Lions Club	Renville	03006	\$231,542	\$179,908	\$51,634	\$23,447	45.4%	\$22,557	43.7%	\$0	0.0%	\$3,975	7.7%	\$26,532	51.4%
Reservoir Riders	Duluth	03836	\$106,775	\$85,642	\$21,133	\$15,675	74.2%	\$3,464	16.4%	\$0	0.0%	\$3,492	16.5%	\$6,956	32.9%
Rice Area Sportsmen's Club	Rice	02338	\$720,780	\$569,469	\$151,311	\$103,423	68.4%	\$33,391	22.1%	\$0	0.0%	\$17,036	11.3%	\$50,427	33.3%
Rice Lions Club	Rice	01153	\$159,313	\$119,345	\$39,968	\$26,273	65.7%	\$11,151	27.9%	\$0	0.0%	\$3,925	9.8%	\$15,076	37.7%
Richmond Big Lake Aquatic Association	Richmond	02744	\$26,198	\$20,241	\$5,957	\$6,363	106.8%	\$5,832	97.9%	\$0	0.0%	\$983	16.5%	\$6,815	114.4%
Richmond Firemens Relief Assoc	Richmond	02966	\$318,214	\$263,148	\$55,066	\$34,560	62.8%	\$14,454	26.2%	\$0	0.0%	\$6,559	11.9%	\$21,013	38.2%
Richmond Lions Club	Richmond	01552	\$666,500	\$545,384	\$121,116	\$62,849	51.9%	\$36,882	30.5%	\$0	0.0%	\$14,929	12.3%	\$51,811	42.8%
River Bend Nature Center	Faribault	02715	\$652,911	\$506,721	\$146,190	\$73,195	50.1%	\$62,714	42.9%	\$0	0.0%	\$12,037	8.2%	\$74,751	51.1%

		License	Gross		Net	ALLOWABLE E	XPENSES			LAWFU	L PURPO	SE EXPENDITU	IRES		
Organization Name	City	Number	Receipts	Prizes	Receipts	TOTAL	%	Charitable	%	Other	%	Taxes/Fees	%	TOTAL	%
Rochester Juvenile Hockey Assoc	Rochester	03626	\$1,896,836	\$1,469,752	\$427,084	\$271,679	63.6%	\$69,864	16.4%	\$0	0.0%	\$95,117	22.3%	\$164,981	38.6%
Rochester Senior Center Foundation	Rochester	36207	\$1,406,785	\$917,654	\$489,131	\$310,633	63.5%	\$90,000	18.4%	\$0	0.0%	\$33,976	6.9%	\$123,976	25.3%
Rock Creek Lions Club	Rock Creek	01412	\$311,071	\$243,118	\$67,953	\$33,912	49.9%	\$25,175	37.0%	\$0	0.0%	\$8,309	12.2%	\$33,484	49.3%
Rockville Lions Club	Rockville	01609	\$269,076	\$221,156	\$47,920	\$31,207	65.1%	\$7,944	16.6%	\$0	0.0%	\$6,980	14.6%	\$14,924	31.1%
Rocori Community Booster Club	Cold Spring	04174	\$235,108	\$186,176	\$48,932	\$19,686	40.2%	\$26,004	53.1%	\$0	0.0%	\$5,068	10.4%	\$31,072	63.5%
Rogers Firemen's Relief Assoc	Rogers	01601	\$2,157,057	\$1,832,025	\$325,032	\$155,609	47.9%	\$62,900	19.4%	\$0	0.0%	\$111,379	34.3%	\$174,279	53.6%
Rogers Lions Club	Rogers	02630	\$179,829	\$133,925	\$45,904	\$19,235	41.9%	\$12,000	26.1%	\$0	0.0%	\$5,669	12.3%	\$17,669	38.5%
Rollingstone Fire Fighters Relief Association	Rollingstone	03951	\$772,848	\$621,086	\$151,762	\$72,988	48.1%	\$58,294	38.4%	\$0	0.0%	\$21,004	13.8%	\$79,298	52.3%
Rollingstone Jaycees	Rollingstone	03080	\$91,639	\$73,429	\$18,210	\$9,198	50.5%	\$3,014	16.6%	\$0	0.0%	\$3,002	16.5%	\$6,016	33.0%
Roosevelt Arena Assoc	Roosevelt	35373	\$198,271	\$149,725	\$48,546	\$20,552	42.3%	\$13,775	28.4%	\$0	0.0%	\$3,184	6.6%	\$16,959	34.9%
Rosemount Area Athletic Association	Rosemount	05530	\$137,508	\$99,723	\$37,785	\$31,935	84.5%	\$5,500	14.6%	\$0	0.0%	\$5,884	15.6%	\$11,384	30.1%
Rosemount Area Hockey Assoc	Rosemount	19062	\$2,480,725	\$2,065,586	\$415,139	\$128,704	31.0%	\$151,264	36.4%	\$0	0.0%	\$145,469	35.0%	\$296,733	71.5%
Rosemount Lions Club	Rosemount	02300	\$424,114	\$343,181	\$80,933	\$46,506	57.5%	\$18,376	22.7%	\$3,000	3.7%	\$8,390	10.4%	\$29,766	36.8%
Roseville Area Youth Hockey Assoc	Roseville	03191	\$3,766,806	\$2,648,939	\$1,117,867	\$580,849	52.0%	\$374,672	33.5%	\$21,009	1.9%	\$140,431	12.6%	\$536,112	48.0%
Rothsay Fire Department Relief Assoc	Rothsay	35875	\$397,841	\$301,224	\$96,617	\$44,107	45.7%	\$32,725	33.9%	\$0	0.0%	\$9,460	9.8%	\$42,185	43.7%
Royalton Firemens Relief Assoc	Royalton	02681	\$1,144,847	\$914,976	\$229,871	\$169,425	73.7%	\$68,041	29.6%	\$0	0.0%	\$42,087	18.3%	\$110,128	47.9%
Rush City Sno-Bugs	Rush City	05615	\$809,653	\$662,835	\$146,818	\$68,553	46.7%	\$34,450	23.5%	\$56,827	38.7%	\$17,660	12.0%	\$108,937	74.2%
Rush Lake Improvement Assoc	Rush City	03123	\$919,055	\$772,770	\$146,285	\$85,527	58.5%	\$20,043	13.7%	\$0	0.0%	\$26,725	18.3%	\$46,768	32.0%
Rushford Peterson Booster Club	Rushford	04693	\$184,421	\$146,670	\$37,751	\$13,992	37.1%	\$18,770	49.7%	\$0	0.0%	\$4,549	12.1%	\$23,319	61.8%
Sacred Heart Firemen's Relief Association	Sacred Heart	02434	\$570,145	\$475,687	\$94,458	\$39,160	41.5%	\$31,450	33.3%	\$0	0.0%	\$12,612	13.4%	\$44,062	46.6%
Sandstone Lions Club	Sandstone	02057	\$250,679	\$207,074	\$43,605	\$27,876	63.9%	\$10,200	23.4%	\$0	0.0%	\$5,191	11.9%	\$15,391	35.3%
Santiago Lions Club Inc	Becker	34025	\$509,744	\$393,851	\$115,893	\$30,936	26.7%	\$52,491	45.3%	\$0	0.0%	\$14,446	12.5%	\$66,937	57.8%
Sartell Youth Hockey	Sartell	31924	\$815,823	\$598,824	\$216,999	\$91,044	42.0%	\$90,463	41.7%	\$150	0.1%	\$20,396	9.4%	\$111,009	51.2%
Sauk Centre Conservation Club	Sauk Centre	01854	\$438,274	\$361,456	\$76,818	\$54,521	71.0%	\$12,980	16.9%	\$0	0.0%	\$10,393	13.5%	\$23,373	30.4%
Sauk Centre Fire Relief Assoc	Sauk Centre	05439	\$815,963	\$670,541	\$145,422	\$71,820	49.4%	\$43,000	29.6%	\$0	0.0%	\$25,284	17.4%	\$68,284	47.0%
Sauk Centre Youth Hockey Assoc	Sauk Centre	02527	\$811,335	\$686,547	\$124,788	\$69,054	55.3%	\$37,952	30.4%	\$0	0.0%	\$23,658	19.0%	\$61,610	49.4%
Sauk Rapids Baseball Assoc	Sauk Rapids	35034	\$757,212	\$586,773	\$170,439	\$115,270	67.6%	\$40,000	23.5%	\$900	0.5%	\$14,852	8.7%	\$55,752	32.7%
Sauk Rapids Sportsmen's Club	Sauk Rapids	01329	\$583,116	\$451,877	\$131,239	\$80,208	61.1%	\$57,660	43.9%	\$0	0.0%	\$10,353	7.9%	\$68,013	51.8%
Scandia Marine Lions Club	Scandia	06419	\$206,417	\$150,106	\$56,311	\$23,434	41.6%	\$25,307	44.9%	\$0	0.0%	\$5,226	9.3%	\$30,533	54.2%
Searles Baseball Assoc	New Ulm	02876	\$174,825	\$128,987	\$45,838	\$31,582	68.9%	\$14,738	32.2%	\$909	2.0%	\$4,060	8.9%	\$19,707	43.0%
Servicemens Club Inc	Sleepy Eye	01043	\$103,445	\$78,768	\$24,677	\$8,735	35.4%	\$5,766	23.4%	\$9,854	39.9%	\$4,839	19.6%	\$20,459	82.9%
Shafer Firemens Vol Benefit Assoc	Shafer	02326	\$1,350,606	\$1,169,363	\$181,243	\$149,730	82.6%	\$21,856	12.1%	\$0	0.0%	\$58,673	32.4%	\$80,529	44.4%
Shako Valley Amateur Hockey Assoc	Shakopee	01969	\$482,846	\$368,465	\$114,381	\$67,308	58.8%	\$39,000	34.1%	\$0	0.0%	\$15,279	13.4%	\$54,279	47.5%

		License	Gross		Net	ALLOWABLE E	XPENSES			LAWFU	JL PURPO	OSE EXPENDITU	IRES		
Organization Name	City	Number	Receipts	Prizes	Receipts	TOTAL	%	Charitable	%	Other	%	Taxes/Fees	%	TOTAL	%
Shakopee Lions Club	Shakopee	01576	\$386,295	\$320,457	\$65,838	\$37,775	57.4%	\$20,880	31.7%	\$0	0.0%	\$7,212	11.0%	\$28,092	42.7%
Shakopee Rotary Club	Shakopee	02844	\$1,075,017	\$872,568	\$202,449	\$104,017	51.4%	\$55,887	27.6%	\$0	0.0%	\$39,470	19.5%	\$95,357	47.1%
Shaokatan Sportsmen Club	Lake Benton	02672	\$513,405	\$379,601	\$133,804	\$101,211	75.6%	\$32,358	24.2%	\$0	0.0%	\$9,316	7.0%	\$41,674	31.1%
Sibley Hockey Booster Club	West St. Paul	02467	\$2,301,241	\$1,884,715	\$416,526	\$191,185	45.9%	\$109,460	26.3%	\$0	0.0%	\$127,336	30.6%	\$236,796	56.9%
Silver Lake Lions Club	Silver Lake	02679	\$263,137	\$214,500	\$48,637	\$30,733	63.2%	\$13,362	27.5%	\$500	1.0%	\$5,190	10.7%	\$19,052	39.2%
Slayton Volunteer Fire Department Relief As	sc Slayton	35244	\$159,574	\$129,837	\$29,737	\$19,394	65.2%	\$6,720	22.6%	\$0	0.0%	\$3,159	10.6%	\$9,879	33.2%
Sleepy Eye Arena Assoc	Sleepy Eye	05389	\$735,811	\$604,549	\$131,262	\$58,465	44.5%	\$39,235	29.9%	\$0	0.0%	\$17,589	13.4%	\$56,824	43.3%
Sleepy Eye Hockey Assoc	Sleepy Eye	02449	\$418,052	\$334,750	\$83,302	\$45,302	54.4%	\$15,439	18.5%	\$18,750	22.5%	\$10,236	12.3%	\$44,425	53.3%
Sobieski Lions Club	Swanville	03135	\$467,699	\$386,075	\$81,624	\$42,581	52.2%	\$28,711	35.2%	\$0	0.0%	\$7,935	9.7%	\$36,646	44.9%
South Haven Firemen's Relief Assoc	South Haven	01976	\$1,303,823	\$1,105,815	\$198,008	\$92,051	46.5%	\$66,900	33.8%	\$0	0.0%	\$54,880	27.7%	\$121,780	61.5%
South Robert Street Business Assoc	West St. Paul	00726	\$1,195,300	\$947,556	\$247,744	\$178,785	72.2%	\$13,690	5.5%	\$0	0.0%	\$48,721	19.7%	\$62,411	25.2%
South St. Paul Lions Club	South St. Paul	02824	\$445,334	\$349,560	\$95,774	\$66,443	69.4%	\$20,331	21.2%	\$0	0.0%	\$8,417	8.8%	\$28,748	30.0%
South St. Paul Youth Hockey Assoc	South St. Paul	02851	\$900,697	\$728,839	\$171,858	\$125,022	72.7%	\$21,859	12.7%	\$0	0.0%	\$30,257	17.6%	\$52,116	30.3%
Southwest Hockey Assoc	Minneapolis	03113	\$815,473	\$635,540	\$179,934	\$122,161	67.9%	\$25,000	13.9%	\$0	0.0%	\$29,378	16.3%	\$54,378	30.2%
Spring Grove Commercial Club	Spring Grove	01744	\$177,549	\$146,175	\$31,374	\$14,348	45.7%	\$16,268	51.9%	\$0	0.0%	\$4,013	12.8%	\$20,281	64.6%
Spring Hill Recreation Club	Belgrade	02637	\$124,985	\$102,300	\$22,685	\$16,515	72.8%	\$8,670	38.2%	\$0	0.0%	\$3,261	14.4%	\$11,931	52.6%
Spring Lake Park District 16 Youth Hockey	Blaine	03124	\$2,236,130	\$1,844,745	\$391,385	\$917,832	234.5%	\$50,120	12.8%	\$0	0.0%	\$128,440	32.8%	\$178,560	45.6%
Spring Lake Park Lions Club	Spring Lake Park	00584	\$5,683,516	\$4,673,664	\$1,009,852	\$641,400	63.5%	\$44,779	4.4%	\$0	0.0%	\$274,454	27.2%	\$319,233	31.6%
SS. Peter & Paul Church Richmond	Richmond	00912	\$122,751	\$94,064	\$28,687	\$8,475	29.5%	\$18,500	64.5%	\$0	0.0%	\$3,110	10.8%	\$21,610	75.3%
St. Charles Firemens Relief Association	St. Charles	05105	\$129,570	\$95,583	\$33,987	\$15,612	45.9%	\$16,000	47.1%	\$0	0.0%	\$3,236	9.5%	\$19,236	56.6%
St. Clair Fire Relief Assoc	St. Clair	02358	\$172,484	\$145,290	\$27,194	\$18,727	68.9%	\$6,900	25.4%	\$0	0.0%	\$2,381	8.8%	\$9,281	34.1%
St. Cloud All-City High School Band	St. Cloud	32645	\$349,662	\$277,708	\$71,954	\$43,305	60.2%	\$34,542	48.0%	\$0	0.0%	\$3,780	5.3%	\$38,322	53.3%
St. Cloud Area Golden Gloves Boxing	St. Cloud	03425	\$2,048,035	\$1,644,579	\$403,456	\$240,896	59.7%	\$93,097	23.1%	\$1,200	0.3%	\$84,988	21.1%	\$179,285	44.4%
St. Cloud Lions Club	St. Cloud	03097	\$1,576,787	\$1,273,625	\$303,162	\$165,559	54.6%	\$51,934	17.1%	\$3,825	1.3%	\$76,634	25.3%	\$132,393	43.7%
St. Cloud Youth Hockey Association	St. Cloud	04196	\$828,851	\$656,753	\$172,098	\$82,368	47.9%	\$22,565	13.1%	\$0	0.0%	\$35,691	20.7%	\$58,256	33.9%
St. Francis Lions Club	St. Francis	02688	\$789,063	\$648,389	\$140,674	\$87,282	62.0%	\$23,987	17.1%	\$0	0.0%	\$31,115	22.1%	\$55,102	39.2%
St. Hilaire Community Club	St. Hilaire	01076	\$303,687	\$249,999	\$53,688	\$31,488	58.7%	\$23,303	43.4%	\$0	0.0%	\$5,791	10.8%	\$29,094	54.2%
St. James Lions Club	Hanska	05492	\$169,908	\$134,204	\$35,704	\$17,022	47.7%	\$24,250	67.9%	\$0	0.0%	\$3,925	11.0%	\$28,175	78.9%
St. John Nepomuk Church Lastrup	Lastrup	02115	\$468,657	\$364,722	\$103,936	\$37,417	36.0%	\$56,601	54.5%	\$0	0.0%	\$10,690	10.3%	\$67,291	64.7%
St. Joseph Church Waite Park	Waite Park	01720	\$1,191,959	\$908,938	\$283,021	\$146,847	51.9%	\$81,752	28.9%	\$0	0.0%	\$42,932	15.2%	\$124,684	44.1%
St. Joseph Jaycees	St. Joseph	03011	\$420,253	\$344,805	\$75,448	\$37,901	50.2%	\$23,859	31.6%	\$0	0.0%	\$7,923	10.5%	\$31,782	42.1%
St. Joseph Lions Club	St. Joseph	02021	\$185,527	\$147,929	\$37,598	\$17,867	47.5%	\$13,174	35.0%	\$0	0.0%	\$3,238	8.6%	\$16,412	43.7%
St. Katherine Ukrainian Orthodox Church Ard	de Arden Hills	31686	\$5,302,498	\$4,037,136	\$1,265,362	\$852,097	67.3%	\$256,988	20.3%	\$0	0.0%	\$122,369	9.7%	\$379,357	30.0%

		License	Gross		Net	ALLOWABLE E	XPENSES			LAWFU	L PURPO	SE EXPENDITU	IRES		
Organization Name	City	Number	Receipts	Prizes	Receipts	TOTAL	%	Charitable	%	Other	%	Taxes/Fees	%	TOTAL	%
St. Louis Park Hockey Boosters Assoc	Edina	03238	\$3,983,514	\$3,376,548	\$606,966	\$196,549	32.4%	\$125,250	20.6%	\$0	0.0%	\$246,801	40.7%	\$372,051	61.3%
St. Maron Church Minneapolis	Minneapolis	32235	\$5,001,824	\$4,179,025	\$822,799	\$462,570	56.2%	\$25,000	3.0%	\$0	0.0%	\$313,937	38.2%	\$338,937	41.2%
St. Martin Commercial Club	St. Martin	03161	\$185,841	\$150,653	\$35,188	\$13,090	37.2%	\$16,134	45.9%	\$0	0.0%	\$6,623	18.8%	\$22,757	64.7%
St. Mathias Parks & Recreation	Fort Ripley	04215	\$227,183	\$178,317	\$48,866	\$29,256	59.9%	\$13,000	26.6%	\$0	0.0%	\$4,763	9.7%	\$17,763	36.4%
St. Paul Catholic Parents Club	Eagan	00812	\$1,007,773	\$848,129	\$159,644	\$87,486	54.8%	\$41,226	25.8%	\$0	0.0%	\$38,313	24.0%	\$79,539	49.8%
St. Paul Fire Fighters Local 21	St. Paul	03046	\$3,175,037	\$2,543,605	\$631,432	\$412,002	65.2%	\$25,225	4.0%	\$1,124	0.2%	\$194,822	30.9%	\$221,171	35.0%
St. Paul Midway Lions Club Foundation Inc	St. Paul	05186	\$1,219,905	\$962,076	\$257,829	\$192,940	74.8%	\$3,989	1.5%	\$0	0.0%	\$53,315	20.7%	\$57,304	22.2%
St. Paul North Ramsey 500 Lions Club	St. Paul	01878	\$866,034	\$688,392	\$177,642	\$134,478	75.7%	\$33,680	19.0%	\$0	0.0%	\$29,289	16.5%	\$62,969	35.4%
St. Paul Park Newport Lions Club	Newport	01107	\$1,740,072	\$1,445,773	\$294,299	\$164,249	55.8%	\$47,116	16.0%	\$0	0.0%	\$82,058	27.9%	\$129,174	43.9%
St. Peter Red Men Club	St. Peter	00249	\$1,728,261	\$1,422,259	\$306,002	\$153,004	50.0%	\$33,130	10.8%	\$23,049	7.5%	\$80,157	26.2%	\$136,336	44.6%
St. Philip Church Litchfield	Litchfield	00809	\$386,978	\$300,201	\$86,777	\$41,087	47.3%	\$39,958	46.0%	\$0	0.0%	\$9,187	10.6%	\$49,145	56.6%
St. Rosa Jaycees	Freeport	00975	\$835,844	\$677,872	\$157,972	\$74,202	47.0%	\$49,294	31.2%	\$0	0.0%	\$22,647	14.3%	\$71,941	45.5%
St. Stanislaus Kostka Church Winona	Winona	01026	\$214,522	\$144,192	\$70,330	\$19,965	28.4%	\$43,800	62.3%	\$0	0.0%	\$6,583	9.4%	\$50,383	71.6%
St. Stephen Firefighters Relief Assoc	St. Stephen	00890	\$125,039	\$95,025	\$30,014	\$21,075	70.2%	\$5,500	18.3%	\$0	0.0%	\$2,850	9.5%	\$8,350	27.8%
St. Wendel Athletic Assoc	Avon	02780	\$63,654	\$50,250	\$13,404	\$6,508	48.5%	\$4,827	36.0%	\$0	0.0%	\$1,386	10.3%	\$6,213	46.4%
Stacy Lions Club	Stacy	01897	\$926,271	\$747,175	\$179,096	\$84,650	47.3%	\$81,971	45.8%	\$1,500	0.8%	\$29,463	16.5%	\$112,934	63.1%
Stacy-Lent Fire Relief Assoc	Stacy	03573	\$1,675,245	\$1,418,355	\$256,890	\$107,783	42.0%	\$60,150	23.4%	\$550	0.2%	\$79,414	30.9%	\$140,114	54.5%
Starbuck Jaycees	Starbuck	01315	\$1,216,262	\$1,048,861	\$167,401	\$71,882	42.9%	\$30,366	18.1%	\$0	0.0%	\$48,126	28.7%	\$78,492	46.9%
Steele County Snowmobile Trail Assoc	Blooming Prairie	04992	\$704,886	\$595,299	\$109,587	\$68,313	62.3%	\$250	0.2%	\$14,340	13.1%	\$20,253	18.5%	\$34,843	31.8%
Stephen Argyle Booster Club	Argyle	04654	\$435,444	\$367,273	\$68,171	\$33,848	49.7%	\$24,829	36.4%	\$0	0.0%	\$9,089	13.3%	\$33,918	49.8%
Stewart Lions Club	Stewart	02390	\$509,410	\$437,081	\$72,329	\$101,663	140.6%	\$20,114	27.8%	\$0	0.0%	\$10,828	15.0%	\$30,942	42.8%
Stewartville Fire Relief Assoc	Stewartville	04261	\$641,520	\$528,560	\$112,960	\$60,828	53.8%	\$36,424	32.2%	\$0	0.0%	\$14,515	12.8%	\$50,939	45.1%
Stockton Area Promotional Group	Stockton	00909	\$435,906	\$341,107	\$94,799	\$59,733	63.0%	\$44,326	46.8%	\$1,050	1.1%	\$7,542	8.0%	\$52,918	55.8%
Sturgeon Lake Lions Club	Sturgeon Lake	01888	\$419,800	\$342,589	\$77,211	\$40,959	53.0%	\$24,151	31.3%	\$0	0.0%	\$7,930	10.3%	\$32,081	41.5%
Swanville Lions Club	Swanville	02126	\$473,396	\$367,136	\$106,260	\$51,233	48.2%	\$44,300	41.7%	\$0	0.0%	\$10,896	10.3%	\$55,196	51.9%
Tamarack Sno Flyers Inc	Tamarack	07093	\$1,376,990	\$1,149,185	\$227,805	\$113,011	49.6%	\$48,931	21.5%	\$0	0.0%	\$54,744	24.0%	\$103,675	45.5%
Tapemark Charity Pro-Am Golf Tournament	West St. Paul	04888	\$4,200,154	\$3,134,263	\$1,065,891	\$678,754	63.7%	\$211,619	19.9%	\$0	0.0%	\$149,747	14.0%	\$361,366	33.9%
Tartan Area Youth Hockey Assoc	Oakdale	03397	\$3,428,207	\$2,811,855	\$616,352	\$305,437	49.6%	\$100,000	16.2%	\$0	0.0%	\$204,375	33.2%	\$304,375	49.4%
The Church of St. Lawrence of Duelm	Foley	01080	\$322,104	\$254,064	\$68,040	\$30,154	44.3%	\$24,976	36.7%	\$0	0.0%	\$6,990	10.3%	\$31,966	47.0%
The Columbia Club of Moorhead	Moorhead	00431	\$141,293	\$102,562	\$38,731	\$18,935	48.9%	\$9,610	24.8%	\$7,478	19.3%	\$3,933	10.2%	\$21,021	54.3%
The Crossing Arts Alliance	Brainerd	33604	\$471,897	\$364,423	\$107,474	\$50,032	46.6%	\$48,300	44.9%	\$0	0.0%	\$10,571	9.8%	\$58,871	54.8%
The Lions Club of Staples	Staples	01785	\$820,641	\$709,708	\$110,933	\$58,428	52.7%	\$28,619	25.8%	\$0	0.0%	\$22,399	20.2%	\$51,018	46.0%
The Oakdale Athletic Association	Oakdale	82019	\$1,016,381	\$793,670	\$222,711	\$141,670	63.6%	\$45,701	20.5%	\$0	0.0%	\$25,546	11.5%	\$71,247	32.0%

		License	Gross		Net	ALLOWABLE E	XPENSES			LAWFU	IL PURPO	SE EXPENDITU	IRES		
Organization Name	City	Number	Receipts	Prizes	Receipts	TOTAL	%	Charitable	%	Other	%	Taxes/Fees	%	TOTAL	%
The Twin Cities Wrestling Club Inc	Minneapolis	30866	\$1,325,268	\$1,041,195	\$284,073	\$149,136	52.5%	\$55,000	19.4%	\$0	0.0%	\$60,194	21.2%	\$115,194	40.6%
Thief River Falls Amateur Hockey Assoc	Thief River Falls	02008	\$1,995,033	\$1,654,775	\$340,258	\$157,104	46.2%	\$79,514	23.4%	\$0	0.0%	\$101,882	29.9%	\$181,396	53.3%
TMB Sports Club	Milroy	92328	\$73,567	\$60,984	\$12,583	\$5,417	43.1%	\$5,506	43.8%	\$0	0.0%	\$2,392	19.0%	\$7,898	62.8%
Todd Area Trail Assoc	Browerville	05048	\$529,996	\$437,838	\$92,158	\$57,653	62.6%	\$6,906	7.5%	\$19,115	20.7%	\$19,505	21.2%	\$45,526	49.4%
Tower Firemens Relief Assoc	Tower	02771	\$482,483	\$400,760	\$81,723	\$48,071	58.8%	\$19,025	23.3%	\$0	0.0%	\$8,680	10.6%	\$27,705	33.9%
Tri Lake Sportsmens Club	Lonsdale	02251	\$1,006,742	\$803,946	\$202,796	\$114,705	56.6%	\$58,195	28.7%	\$0	0.0%	\$32,688	16.1%	\$90,883	44.8%
Truman Baseball Softball Association Inc	Truman	05716	\$477,040	\$403,395	\$73,645	\$36,558	49.6%	\$31,245	42.4%	\$0	0.0%	\$9,318	12.7%	\$40,563	55.1%
Turn In Poachers Ottertail Chapter	Detroit Lakes	05574	\$3,265,872	\$2,661,128	\$604,744	\$378,230	62.5%	\$70,978	11.7%	\$0	0.0%	\$162,298	26.8%	\$233,276	38.6%
Two Harbors Youth Hockey Association	Two Harbors	05594	\$720,695	\$614,568	\$106,127	\$66,452	62.6%	\$12,022	11.3%	\$0	0.0%	\$20,112	19.0%	\$32,134	30.3%
Ulen Volunteer Firemens Relief Assn	Ulen	02676	\$140,820	\$120,993	\$19,827	\$12,596	63.5%	\$2,500	12.6%	\$0	0.0%	\$3,511	17.7%	\$6,011	30.3%
Underwood Lions Club	Underwood	04646	\$304,777	\$247,176	\$57,602	\$24,364	42.3%	\$17,608	30.6%	\$0	0.0%	\$6,314	11.0%	\$23,922	41.5%
Union Center Inc	Albert Lea	00423	\$466,421	\$369,846	\$96,575	\$56,009	58.0%	\$7,749	8.0%	\$16,310	16.9%	\$6,646	6.9%	\$30,705	31.8%
United Arts of Central Minnesota	St. Cloud	02799	\$1,186,790	\$831,255	\$355,535	\$259,562	73.0%	\$54,700	15.4%	\$0	0.0%	\$30,619	8.6%	\$85,319	24.0%
Upper Red Lake Area Assoc	Waskish	02724	\$486,272	\$385,436	\$100,836	\$57,196	56.7%	\$38,020	37.7%	\$0	0.0%	\$9,959	9.9%	\$47,979	47.6%
Upsala Lions Club	Upsala	01811	\$542,655	\$449,459	\$93,196	\$49,187	52.8%	\$29,761	31.9%	\$0	0.0%	\$12,500	13.4%	\$42,261	45.3%
Urbank Lions Club	Clitherall	01639	\$439,378	\$356,989	\$82,389	\$35,607	43.2%	\$39,331	47.7%	\$0	0.0%	\$9,393	11.4%	\$48,724	59.1%
Vadnais Heights Firefighters Relief Associat	ior Vadnais Heights	02440	\$4,186,989	\$3,591,629	\$595,360	\$257,938	43.3%	\$70,204	11.8%	\$0	0.0%	\$254,674	42.8%	\$324,878	54.6%
Vadnais Heights Lions Club	Vadnais Heights	00655	\$1,196,006	\$996,383	\$199,623	\$107,263	53.7%	\$42,518	21.3%	\$1,300	0.7%	\$45,564	22.8%	\$89,382	44.8%
Valley Crest Riders Snowmobile Club	Rushford	36149	\$294,820	\$230,544	\$64,276	\$30,202	47.0%	\$3,299	5.1%	\$17,300	26.9%	\$5,734	8.9%	\$26,333	41.0%
Verndale Lions Club	Verndale	01684	\$457,641	\$381,649	\$75,992	\$28,692	37.8%	\$19,748	26.0%	\$0	0.0%	\$8,152	10.7%	\$27,900	36.7%
Vernon Center Firemen's Relief Assoc	Vernon Center	02006	\$84,139	\$68,667	\$15,472	\$8,243	53.3%	\$6,550	42.3%	\$0	0.0%	\$2,417	15.6%	\$8,967	58.0%
Veseli Lions Club	Veseli	92581	\$669,334	\$560,738	\$108,596	\$60,748	55.9%	\$25,312	23.3%	\$500	0.5%	\$16,655	15.3%	\$42,467	39.1%
Veterans Club Onamia	Onamia	00374	\$722,003	\$586,028	\$135,975	\$68,217	50.2%	\$30,141	22.2%	\$22,727	16.7%	\$19,398	14.3%	\$72,266	53.1%
VFW Post 10796	Ham Lake	05861	\$730,286	\$594,372	\$135,914	\$79,823	58.7%	\$2,441	1.8%	\$32,361	23.8%	\$16,126	11.9%	\$50,928	37.5%
VFW Post 1112	Little Falls	00124	\$355,162	\$269,513	\$85,650	\$65,365	76.3%	\$415	0.5%	\$21,026	24.5%	\$6,501	7.6%	\$27,942	32.6%
VFW Post 1140	Long Prairie	00535	\$217,859	\$163,347	\$54,512	\$35,040	64.3%	\$3,231	5.9%	\$18,949	34.8%	\$4,235	7.8%	\$26,415	48.5%
VFW Post 1210 Hastings	Hastings	00149	\$274,989	\$218,392	\$56,597	\$23,301	41.2%	\$14,089	24.9%	\$3,983	7.0%	\$7,737	13.7%	\$25,809	45.6%
VFW Post 1215 Rochester	Rochester	00405	\$1,904,421	\$1,549,818	\$354,603	\$181,259	51.1%	\$44,718	12.6%	\$16,676	4.7%	\$102,001	28.8%	\$163,395	46.1%
VFW Post 1216 Austin	Austin	00167	\$698,332	\$576,685	\$121,647	\$87,413	71.9%	\$11,388	9.4%	\$27,602	22.7%	\$17,644	14.5%	\$56,634	46.6%
VFW Post 1223	Dilworth	00021	\$1,719,670	\$1,415,087	\$304,583	\$200,635	65.9%	\$25,359	8.3%	\$31,129	10.2%	\$44,559	14.6%	\$101,047	33.2%
VFW Post 1287 Winona	Winona	00156	\$1,219,312	\$1,009,525	\$209,787	\$124,060	59.1%	\$14,365	6.8%	\$26,043	12.4%	\$52,676	25.1%	\$93,084	44.4%
VFW Post 1296 Bloomington	Bloomington	00150	\$1,100,865	\$878,455	\$222,410	\$114,810	51.6%	\$13,335	6.0%	\$46,143	20.7%	\$46,951	21.1%	\$106,429	47.9%
VFW Post 1350 North St. Paul	North St. Paul	00016	\$1,074,080	\$858,120	\$215,960	\$163,022	75.5%	\$17,292	8.0%	\$62,810	29.1%	\$27,823	12.9%	\$107,925	50.0%

		License	Gross		Net	ALLOWABLE E	XPENSES			LAWFU	L PURPO	SE EXPENDITU	IRES		
Organization Name	City	Number	Receipts	Prizes	Receipts	TOTAL	%	Charitable	%	Other	%	Taxes/Fees	%	TOTAL	%
VFW Post 1403	Benson	00377	\$1,136,779	\$977,925	\$158,854	\$75,533	47.5%	\$21,468	13.5%	\$16,185	10.2%	\$45,530	28.7%	\$83,183	52.4%
VFW Post 141 Kenyon	Kenyon	00019	\$209,335	\$160,782	\$48,553	\$16,944	34.9%	\$2,226	4.6%	\$14,982	30.9%	\$4,774	9.8%	\$21,982	45.3%
VFW Post 1562 Faribault	Faribault	00257	\$199,267	\$155,249	\$44,018	\$23,537	53.5%	\$1,230	2.8%	\$12,308	28.0%	\$4,961	11.3%	\$18,499	42.0%
VFW Post 1639	Willmar	00061	\$1,017,447	\$850,149	\$167,298	\$78,570	47.0%	\$14,941	8.9%	\$19,962	11.9%	\$38,915	23.3%	\$73,818	44.1%
VFW Post 1642 Waseca	Waseca	00385	\$950,799	\$777,943	\$172,856	\$98,970	57.3%	\$4,508	2.6%	\$28,124	16.3%	\$20,229	11.7%	\$52,861	30.6%
VFW Post 1647	Brainerd	00475	\$831,780	\$684,749	\$147,031	\$56,510	38.4%	\$32,920	22.4%	\$18,863	12.8%	\$22,850	15.5%	\$74,633	50.8%
VFW Post 1676 Detroit Lakes	Detroit Lakes	80000	\$1,066,945	\$901,541	\$165,404	\$106,574	64.4%	\$813	0.5%	\$22,571	13.6%	\$26,231	15.9%	\$49,615	30.0%
VFW Post 1720 Grand Rapids	Grand Rapids	00356	\$882,816	\$725,450	\$157,366	\$83,937	53.3%	\$8,293	5.3%	\$23,538	15.0%	\$24,177	15.4%	\$56,008	35.6%
VFW Post 1757 Cook	Cook	00390	\$362,604	\$291,440	\$71,164	\$27,990	39.3%	\$20,712	29.1%	\$13,644	19.2%	\$8,356	11.7%	\$42,712	60.0%
VFW Post 1778 Wells	Wells	00043	\$342,677	\$269,511	\$73,166	\$34,660	47.4%	\$12,025	16.4%	\$16,033	21.9%	\$7,250	9.9%	\$35,308	48.3%
VFW Post 1782 White Bear Lake	White Bear Lake	00394	\$1,531,675	\$1,236,370	\$295,305	\$155,246	52.6%	\$16,326	5.5%	\$33,172	11.2%	\$75,930	25.7%	\$125,428	42.5%
VFW Post 1783 Young America	Norwood Young An	00711	\$866,714	\$735,759	\$130,955	\$60,352	46.1%	\$39,083	29.8%	\$482	0.4%	\$25,389	19.4%	\$64,954	49.6%
VFW Post 1791 Chaska	Chaska	00319	\$1,182,661	\$960,059	\$222,602	\$100,846	45.3%	\$19,756	8.9%	\$22,953	10.3%	\$51,874	23.3%	\$94,583	42.5%
VFW Post 1802 Wabasha County	Zumbro Falls	01917	\$10,012	\$3,000	\$7,012	\$128	1.8%	\$1,723	24.6%	\$3,811	54.3%	\$930	13.3%	\$6,464	92.2%
VFW Post 1816 Garrison	Garrison	00205	\$1,236,174	\$1,016,770	\$219,404	\$118,410	54.0%	\$23,041	10.5%	\$11,992	5.5%	\$51,779	23.6%	\$86,812	39.6%
VFW Post 1825	Belgrade	00887	\$173,087	\$135,127	\$37,960	\$10,286	27.1%	\$1,795	4.7%	\$22,717	59.8%	\$4,533	11.9%	\$29,045	76.5%
VFW Post 1902 Crookston	Crookston	00057	\$1,859,713	\$1,576,620	\$283,093	\$172,638	61.0%	\$17,286	6.1%	\$18,246	6.4%	\$88,681	31.3%	\$124,213	43.9%
VFW Post 1914	St. James	00532	\$455,008	\$361,629	\$93,379	\$50,400	54.0%	\$20,630	22.1%	\$19,081	20.4%	\$10,472	11.2%	\$50,183	53.7%
VFW Post 230	Columbia Heights	00012	\$1,307,921	\$1,042,233	\$265,688	\$179,082	67.4%	\$9,032	3.4%	\$17,637	6.6%	\$68,806	25.9%	\$95,475	35.9%
VFW Post 246 Minneapolis	Minneapolis	00151	\$532,697	\$436,842	\$95,855	\$69,192	72.2%	\$12,462	13.0%	\$280	0.3%	\$16,040	16.7%	\$28,782	30.0%
VFW Post 2553	Redwood Falls	00024	\$258,873	\$207,306	\$51,567	\$16,002	31.0%	\$5,199	10.1%	\$11,684	22.7%	\$7,061	13.7%	\$23,944	46.4%
VFW Post 2717 Ely	Ely	00750	\$103,605	\$83,635	\$19,970	\$5,237	26.2%	\$2,358	11.8%	\$7,453	37.3%	\$3,668	18.4%	\$13,479	67.5%
VFW Post 2735 Isanti	Isanti	00291	\$684,100	\$570,594	\$113,506	\$66,867	58.9%	\$3,587	3.2%	\$17,897	15.8%	\$14,532	12.8%	\$36,016	31.7%
VFW Post 2793 Thief River Falls	Thief River Falls	00404	\$1,475,347	\$1,233,762	\$241,585	\$138,478	57.3%	\$21,691	9.0%	\$21,266	8.8%	\$58,450	24.2%	\$101,407	42.0%
VFW Post 2818	Litchfield	00165	\$475,307	\$370,703	\$104,604	\$35,482	33.9%	\$10,386	9.9%	\$43,602	41.7%	\$11,894	11.4%	\$65,882	63.0%
VFW Post 2948	International Falls	00071	\$733,844	\$582,467	\$151,377	\$117,752	77.8%	\$13,150	8.7%	\$23,875	15.8%	\$18,210	12.0%	\$55,235	36.5%
VFW Post 295 South St. Paul	South St. Paul	00052	\$1,041,402	\$842,188	\$199,214	\$108,402	54.4%	\$33,685	16.9%	\$11,130	5.6%	\$25,334	12.7%	\$70,149	35.2%
VFW Post 2980	Ivanhoe	01633	\$103,521	\$80,965	\$22,556	\$12,451	55.2%	\$2,658	11.8%	\$4,780	21.2%	\$2,709	12.0%	\$10,147	45.0%
VFW Post 323 Aux Stillwater	Stillwater	92402	\$339,167	\$269,854	\$69,313	\$50,412	72.7%	\$11,081	16.0%	\$0	0.0%	\$6,575	9.5%	\$17,656	25.5%
VFW Post 3289	New York Mills	00401	\$842,767	\$706,032	\$136,735	\$76,145	55.7%	\$8,005	5.9%	\$21,721	15.9%	\$21,300	15.6%	\$51,026	37.3%
VFW Post 363	Fridley	00552	\$1,298,830	\$1,071,894	\$226,936	\$156,639	69.0%	\$4,025	1.8%	\$23,137	10.2%	\$34,093	15.0%	\$61,255	27.0%
VFW Post 3723	Owatonna	00379	\$989,251	\$807,706	\$181,545	\$85,251	47.0%	\$33,076	18.2%	\$22,121	12.2%	\$32,270	17.8%	\$87,467	48.2%
VFW Post 380 Montevideo	Montevideo	00408	\$661,855	\$556,057	\$105,799	\$65,210	61.6%	\$19,048	18.0%	\$24,936	23.6%	\$19,256	18.2%	\$63,240	59.8%

		License	Gross		Net	ALLOWABLE E	XPENSES			LAWFU	IL PURPO	OSE EXPENDITU	IRES		
Organization Name	City	Number	Receipts	Prizes	Receipts	TOTAL	%	Charitable	%	Other	%	Taxes/Fees	%	TOTAL	%
VFW Post 3817 East Grand Forks	East Grand Forks	00523	\$2,420,421	\$1,988,882	\$431,539	\$203,962	47.3%	\$33,285	7.7%	\$51,669	12.0%	\$125,436	29.1%	\$210,390	48.8%
VFW Post 3828 Kennedy	Kennedy	00956	\$181,426	\$147,588	\$33,838	\$22,411	66.2%	\$3,540	10.5%	\$3,938	11.6%	\$5,844	17.3%	\$13,322	39.4%
VFW Post 3839	Pequot Lakes	02259	\$597,333	\$457,933	\$139,401	\$95,240	68.3%	\$10,933	7.8%	\$14,567	10.4%	\$15,005	10.8%	\$40,505	29.1%
VFW Post 3869 Northome	Northome	02147	\$1,733,012	\$1,423,791	\$309,221	\$177,563	57.4%	\$37,490	12.1%	\$753	0.2%	\$88,802	28.7%	\$127,045	41.1%
VFW Post 3915 Brooklyn Park	Brooklyn Park	00632	\$2,102,626	\$1,793,583	\$309,043	\$129,424	41.9%	\$4,513	1.5%	\$36,301	11.7%	\$111,534	36.1%	\$152,348	49.3%
VFW Post 3922 Wadena	Wadena	01724	\$1,065,720	\$887,025	\$178,695	\$90,428	50.6%	\$19,123	10.7%	\$9,601	5.4%	\$40,925	22.9%	\$69,649	39.0%
VFW Post 3964	Ortonville	03141	\$27,302	\$18,519	\$8,783	\$1,567	17.8%	\$1,700	19.4%	\$5,293	60.3%	\$945	10.8%	\$7,938	90.4%
VFW Post 3979 Cloquet	Cloquet	00422	\$726,120	\$618,285	\$107,835	\$61,380	56.9%	\$16,928	15.7%	\$19,635	18.2%	\$26,804	24.9%	\$63,367	58.8%
VFW Post 4046 Shakopee	Shakopee	00293	\$923,347	\$763,225	\$160,122	\$89,502	55.9%	\$1,869	1.2%	\$43,895	27.4%	\$29,308	18.3%	\$75,072	46.9%
VFW Post 4086 Wabasha	Wabasha	00369	\$705,910	\$562,547	\$143,363	\$75,628	52.8%	\$12,502	8.7%	\$19,911	13.9%	\$17,759	12.4%	\$50,172	35.0%
VFW Post 4114 Spring Valley	Spring Valley	00048	\$414,515	\$339,043	\$75,472	\$74,697	99.0%	\$7,959	10.5%	\$7,168	9.5%	\$9,521	12.6%	\$24,648	32.7%
VFW Post 4210	Forest Lake	00272	\$1,069,720	\$830,417	\$239,303	\$236,509	98.8%	\$18,873	7.9%	\$53,170	22.2%	\$35,335	14.8%	\$107,378	44.9%
VFW Post 425 Hopkins	Hopkins	00185	\$2,882,852	\$2,455,099	\$427,753	\$192,914	45.1%	\$18,016	4.2%	\$48,371	11.3%	\$168,506	39.4%	\$234,893	54.9%
VFW Post 428	St. Cloud	00813	\$508,174	\$393,488	\$114,686	\$47,820	41.7%	\$15,289	13.3%	\$39,615	34.5%	\$12,263	10.7%	\$67,167	58.6%
VFW Post 4393 Northfield	Northfield	00025	\$692,090	\$544,228	\$147,861	\$62,480	42.3%	\$39,958	27.0%	\$22,787	15.4%	\$15,474	10.5%	\$78,219	52.9%
VFW Post 4452 Cannon Falls	Cannon Falls	00020	\$196,334	\$145,229	\$51,105	\$14,878	29.1%	\$14,603	28.6%	\$7,652	15.0%	\$4,905	9.6%	\$27,160	53.1%
VFW Post 4582	Starbuck	00056	\$546,483	\$432,390	\$114,094	\$77,367	67.8%	\$14,135	12.4%	\$15,715	13.8%	\$12,880	11.3%	\$42,730	37.5%
VFW Post 4743	Lakefield	00059	\$41,583	\$32,359	\$9,224	\$9,629	104.4%	\$839	9.1%	\$900	9.8%	\$1,522	16.5%	\$3,261	35.4%
VFW Post 4847 St. Cloud	St. Cloud	00454	\$981,013	\$722,004	\$259,009	\$116,775	45.1%	\$38,207	14.8%	\$60,463	23.3%	\$31,662	12.2%	\$130,332	50.3%
VFW Post 4930 Warroad	Warroad	05586	\$267,633	\$219,821	\$47,812	\$31,802	66.5%	\$10,227	21.4%	\$750	1.6%	\$5,433	11.4%	\$16,410	34.3%
VFW Post 494 Crystal	Crystal	00155	\$2,865,364	\$2,364,323	\$501,041	\$245,579	49.0%	\$35,096	7.0%	\$73,082	14.6%	\$156,331	31.2%	\$264,509	52.8%
VFW Post 4955	Appleton	00098	\$530,793	\$448,209	\$82,584	\$38,736	46.9%	\$11,650	14.1%	\$20,618	25.0%	\$10,917	13.2%	\$43,185	52.3%
VFW Post 5102	Glencoe	00161	\$361,880	\$288,159	\$73,721	\$39,445	53.5%	\$13,397	18.2%	\$18,971	25.7%	\$8,381	11.4%	\$40,749	55.3%
VFW Post 5247 Dawson	Dawson	00973	\$133,539	\$96,335	\$37,204	\$20,369	54.7%	\$1,749	4.7%	\$16,078	43.2%	\$2,742	7.4%	\$20,569	55.3%
VFW Post 5252	Pelican Rapids	02132	\$2,052,778	\$1,778,034	\$274,744	\$134,073	48.8%	\$17,196	6.3%	\$31,255	11.4%	\$108,842	39.6%	\$157,293	57.3%
VFW Post 5252 Aux Pelican Rapids	Pelican Rapids	33482	\$169,474	\$118,157	\$51,317	\$28,124	54.8%	\$15,674	30.5%	\$0	0.0%	\$6,679	13.0%	\$22,353	43.6%
VFW Post 5460	Watkins	03052	\$368,620	\$297,083	\$71,537	\$37,094	51.9%	\$15,545	21.7%	\$250	0.3%	\$8,356	11.7%	\$24,151	33.8%
VFW Post 5462 Waconia	Waconia	00411	\$339,372	\$253,436	\$85,937	\$26,908	31.3%	\$17,092	19.9%	\$25,509	29.7%	\$8,436	9.8%	\$51,037	59.4%
VFW Post 5518 Elk River	Elk River	01667	\$2,088,030	\$1,767,411	\$320,619	\$138,809	43.3%	\$49,768	15.5%	\$8,029	2.5%	\$114,981	35.9%	\$172,778	53.9%
VFW Post 5555 Richfield	Richfield	00073	\$1,081,437	\$839,495	\$241,942	\$124,866	51.6%	\$4,654	1.9%	\$51,920	21.5%	\$38,281	15.8%	\$94,855	39.2%
VFW Post 5727 Zumbrota	Zumbrota	00018	\$401,783	\$314,500	\$87,283	\$32,765	37.5%	\$6,812	7.8%	\$32,813	37.6%	\$9,552	10.9%	\$49,177	56.3%
VFW Post 6031 Arlington	Arlington	00544	\$348,715	\$269,710	\$79,005	\$25,258	32.0%	\$40,568	51.3%	\$2,000	2.5%	\$8,257	10.5%	\$50,825	64.3%
VFW Post 612 Fergus Falls	Fergus Falls	00162	\$1,217,582	\$927,951	\$289,631	\$162,407	56.1%	\$46,862	16.2%	\$33,743	11.7%	\$36,290	12.5%	\$116,895	40.4%

		License	Gross		Net	ALLOWABLE E	XPENSES								
Organization Name	City	Number	Receipts	Prizes	Receipts	TOTAL	%	Charitable	%	Other	%	Taxes/Fees	%	TOTAL	%
VFW Post 6206 Menahga	Menahga	00132	\$427,055	\$345,783	\$81,272	\$45,804	56.4%	\$12,073	14.9%	\$14,667	18.0%	\$12,551	15.4%	\$39,291	48.3%
VFW Post 6208 Prior Lake	Prior Lake	00295	\$472,476	\$341,258	\$131,218	\$51,525	39.3%	\$21,340	16.3%	\$46,920	35.8%	\$13,412	10.2%	\$81,672	62.2%
VFW Post 6316	Blaine	01298	\$1,580,545	\$1,275,512	\$305,033	\$148,599	48.7%	\$5,725	1.9%	\$67,216	22.0%	\$84,360	27.7%	\$157,301	51.6%
VFW Post 6587 Spring Lake Park	Spring Lake Park	00027	\$606,340	\$492,451	\$113,889	\$80,169	70.4%	\$5,223	4.6%	\$10,737	9.4%	\$17,130	15.0%	\$33,090	29.1%
VFW Post 6690 Mendota	Mendota	00629	\$931,914	\$782,042	\$149,872	\$81,222	54.2%	\$5,104	3.4%	\$23,692	15.8%	\$37,543	25.1%	\$66,339	44.3%
VFW Post 6992 Sauk Rapids	Sauk Rapids	00424	\$615,596	\$476,358	\$139,238	\$71,487	51.3%	\$30,469	21.9%	\$21,180	15.2%	\$15,704	11.3%	\$67,353	48.4%
VFW Post 7050	Melrose	00297	\$106,680	\$87,198	\$19,482	\$12,367	63.5%	\$4,669	24.0%	\$60	0.3%	\$2,588	13.3%	\$7,317	37.6%
VFW Post 7051 Golden Valley	Golden Valley	00159	\$2,656,732	\$2,251,629	\$405,103	\$168,271	41.5%	\$26,863	6.6%	\$73,073	18.0%	\$145,467	35.9%	\$245,403	60.6%
VFW Post 723	Baudette	00482	\$261,424	\$219,405	\$42,019	\$11,537	27.5%	\$4,653	11.1%	\$13,576	32.3%	\$5,906	14.1%	\$24,135	57.4%
VFW Post 7266	New Auburn	00521	\$328,427	\$247,525	\$80,902	\$46,809	57.9%	\$22,578	27.9%	\$2,346	2.9%	\$7,060	8.7%	\$31,984	39.5%
VFW Post 7555 Roseville	Roseville	00017	\$1,270,421	\$1,053,483	\$216,938	\$106,553	49.1%	\$8,255	3.8%	\$32,123	14.8%	\$61,006	28.1%	\$101,384	46.7%
VFW Post 7557 Ada	Ada	00402	\$170,231	\$134,172	\$36,059	\$19,444	53.9%	\$796	2.2%	\$13,740	38.1%	\$3,929	10.9%	\$18,465	51.2%
VFW Post 7662	Farmington	00053	\$378,938	\$308,436	\$70,502	\$38,153	54.1%	\$12,700	18.0%	\$15,788	22.4%	\$8,166	11.6%	\$36,654	52.0%
VFW Post 7664	Maple Lake	00183	\$433,021	\$349,758	\$83,263	\$41,160	49.4%	\$10,156	12.2%	\$21,514	25.8%	\$11,907	14.3%	\$43,577	52.3%
VFW Post 7902 Osakis	Osakis	00375	\$1,484,660	\$1,236,221	\$248,439	\$141,291	56.9%	\$17,820	7.2%	\$22,371	9.0%	\$57,821	23.3%	\$98,012	39.5%
VFW Post 8144 Hoyt Lakes	Hoyt Lakes	00388	\$104,091	\$89,405	\$14,686	\$12,991	88.5%	\$2,770	18.9%	\$9,200	62.6%	\$2,947	20.1%	\$14,917	101.6%
VFW Post 8508 Akeley	Akeley	01308	\$296,665	\$237,408	\$59,257	\$24,475	41.3%	\$3,319	5.6%	\$15,364	25.9%	\$8,258	13.9%	\$26,941	45.5%
VFW Post 8510 Aux Hibbing	Hibbing	02595	\$983,573	\$810,407	\$173,166	\$130,615	75.4%	\$21,612	12.5%	\$0	0.0%	\$35,689	20.6%	\$57,301	33.1%
VFW Post 8663 Roseau	Roseau	00014	\$592,206	\$470,861	\$121,345	\$66,887	55.1%	\$26,186	21.6%	\$16,015	13.2%	\$17,359	14.3%	\$59,560	49.1%
VFW Post 8729 Lake City	Lake City	00204	\$394,328	\$316,153	\$78,175	\$39,717	50.8%	\$2,520	3.2%	\$22,817	29.2%	\$10,976	14.0%	\$36,313	46.5%
VFW Post 8731	Monticello	00357	\$1,804,759	\$1,489,078	\$315,681	\$153,999	48.8%	\$31,102	9.9%	\$52,612	16.7%	\$89,494	28.3%	\$173,208	54.9%
VFW Post 8752	Cottage Grove	00158	\$821,687	\$703,294	\$118,393	\$60,311	50.9%	\$9,928	8.4%	\$18,880	15.9%	\$25,162	21.3%	\$53,970	45.6%
VFW Post 906	Hutchinson	00125	\$1,096,760	\$863,241	\$233,519	\$127,066	54.4%	\$6,073	2.6%	\$58,716	25.1%	\$33,636	14.4%	\$98,425	42.1%
VFW Post 9073 Randall	Randall	00166	\$455,116	\$369,083	\$86,033	\$32,473	37.7%	\$32,859	38.2%	\$6,842	8.0%	\$10,782	12.5%	\$50,483	58.7%
VFW Post 936 Alexandria	Alexandria	00042	\$1,595,076	\$1,338,304	\$256,772	\$95,777	37.3%	\$27,874	10.9%	\$30,447	11.9%	\$70,814	27.6%	\$129,135	50.3%
VFW Post 9433 Rosemount	Rosemount	00187	\$526,557	\$440,095	\$86,462	\$46,603	53.9%	\$10,970	12.7%	\$17,865	20.7%	\$11,692	13.5%	\$40,527	46.9%
VFW Post 9625	Coon Rapids	00009	\$1,546,818	\$1,297,257	\$249,561	\$133,259	53.4%	\$6,804	2.7%	\$26,992	10.8%	\$70,176	28.1%	\$103,972	41.7%
VFW Post 9641	Littlefork	00072	\$196,862	\$149,370	\$47,492	\$10,596	22.3%	\$20,783	43.8%	\$7,361	15.5%	\$4,768	10.0%	\$32,912	69.3%
VFW Post 9713	Mankato	00038	\$780,323	\$660,923	\$119,400	\$45,080	37.8%	\$2,862	2.4%	\$28,308	23.7%	\$25,008	20.9%	\$56,178	47.1%
Vietnam Veterans of America Chapter 639	Sot South St. Paul	05497	\$405,494	\$337,328	\$68,166	\$43,540	63.9%	\$13,824	20.3%	\$0	0.0%	\$7,165	10.5%	\$20,989	30.8%
Village of Franklin Firemen's Relief	Franklin	04852	\$111,819	\$90,098	\$21,721	\$11,858	54.6%	\$8,000	36.8%	\$0	0.0%	\$2,266	10.4%	\$10,266	47.3%
Villard Fire Dept Relief Assoc	Villard	02260	\$356,606	\$289,610	\$66,996	\$41,199	61.5%	\$21,309	31.8%	\$0	0.0%	\$7,643	11.4%	\$28,952	43.2%
Voiture 327 40/8 Olmsted County	Rochester	00803	\$508,178	\$424,239	\$83,939	\$50,529	60.2%	\$26,946	32.1%	\$1,330	1.6%	\$9,234	11.0%	\$37,510	44.7%

		License	Gross		Net	ALLOWABLE E	XPENSES	LAWFUL PURPOSE EXPENDITURES							
Organization Name	City	Number	Receipts	Prizes	Receipts	TOTAL	%	Charitable	%	Other	%	Taxes/Fees	%	TOTAL	%
Voyageur Trail Society	Crane Lake	04453	\$692,791	\$567,180	\$125,611	\$90,156	71.8%	\$0	0.0%	\$0	0.0%	\$16,613	13.2%	\$16,613	13.2%
Wabasha Fire Relief	Wabasha	04243	\$80,659	\$61,161	\$19,498	\$7,244	37.2%	\$5,710	29.3%	\$0	0.0%	\$3,929	20.2%	\$9,639	49.4%
Wabasso Lions Club	Wabasso	02013	\$84,641	\$61,682	\$22,959	\$9,313	40.6%	\$13,610	59.3%	\$750	3.3%	\$1,665	7.3%	\$16,025	69.8%
Waconia Fire Dept Relief Assoc	Waconia	02775	\$530,402	\$421,625	\$108,777	\$69,347	63.8%	\$39,980	36.8%	\$0	0.0%	\$8,859	8.1%	\$48,839	44.9%
Waldorf Firemen's Relief Assoc	Waldorf	02321	\$171,709	\$135,403	\$36,306	\$21,800	60.0%	\$9,750	26.9%	\$0	0.0%	\$2,794	7.7%	\$12,544	34.6%
Walnut Grove Area Loggers	Walnut Grove	36713	\$90,850	\$58,602	\$32,248	\$7,505	23.3%	\$6,624	20.5%	\$0	0.0%	\$4,162	12.9%	\$10,786	33.4%
Wanamingo Firefighters Relief Assoc	Wanamingo	05278	\$161,476	\$130,505	\$30,971	\$14,438	46.6%	\$8,500	27.4%	\$0	0.0%	\$3,562	11.5%	\$12,062	38.9%
Warren Pony Sports Booster Club	Warren	02599	\$999,177	\$839,881	\$159,296	\$73,501	46.1%	\$43,000	27.0%	\$750	0.5%	\$35,263	22.1%	\$79,013	49.6%
Warrior Coaches Association Inc	Warroad	33372	\$104,547	\$84,050	\$20,497	\$13,410	65.4%	\$4,978	24.3%	\$0	0.0%	\$2,380	11.6%	\$7,358	35.9%
Warroad Area Community Center	Warroad	02889	\$221,118	\$180,760	\$40,358	\$19,219	47.6%	\$5,800	14.4%	\$0	0.0%	\$6,942	17.2%	\$12,742	31.6%
Waseca Hockey Association	Waseca	02258	\$1,455,425	\$1,153,222	\$302,203	\$165,203	54.7%	\$28,825	9.5%	\$0	0.0%	\$101,043	33.4%	\$129,868	43.0%
Waseca Sleigh And Cutter Festival Associati	or Waseca	33569	\$365,293	\$284,717	\$80,576	\$45,616	56.6%	\$25,513	31.7%	\$750	0.9%	\$7,228	9.0%	\$33,491	41.6%
Washburn Amateur Hockey Assoc	Minneapolis	02994	\$2,968,564	\$2,311,239	\$657,325	\$340,892	51.9%	\$123,133	18.7%	\$0	0.0%	\$193,930	29.5%	\$317,063	48.2%
Waterford Warriors Snowmobile Club	Northfield	04987	\$637,491	\$539,998	\$97,493	\$60,976	62.5%	\$17,726	18.2%	\$0	0.0%	\$20,389	20.9%	\$38,115	39.1%
Watertown Lions Club	Watertown	01473	\$843,568	\$710,231	\$133,337	\$52,557	39.4%	\$55,163	41.4%	\$0	0.0%	\$24,239	18.2%	\$79,402	59.5%
Waterville Lions Club	Waterville	02108	\$976,323	\$768,056	\$208,267	\$109,677	52.7%	\$77,791	37.4%	\$0	0.0%	\$28,369	13.6%	\$106,160	51.0%
Watkins Baseball Club	Watkins	47010	\$121,508	\$91,134	\$30,374	\$11,079	36.5%	\$0	0.0%	\$5,000	16.5%	\$4,087	13.5%	\$9,087	29.9%
Watkins Lions Club	Watkins	01608	\$316,579	\$258,961	\$57,618	\$25,495	44.2%	\$18,804	32.6%	\$0	0.0%	\$8,348	14.5%	\$27,152	47.1%
Waverly Lions Club	Waverly	02508	\$343,596	\$277,466	\$66,130	\$32,792	49.6%	\$14,906	22.5%	\$0	0.0%	\$7,056	10.7%	\$21,962	33.2%
Wayzata Lions Club	Wayzata	02789	\$2,016,385	\$1,714,675	\$301,710	\$146,366	48.5%	\$52,040	17.2%	\$0	0.0%	\$102,375	33.9%	\$154,415	51.2%
Webster Sports & Recreation Association	Webster	01797	\$29,366	\$23,912	\$5,454	\$6,174	113.2%	\$929	17.0%	\$0	0.0%	\$241	4.4%	\$1,170	21.5%
Wee Care Childrens Center	Bagley	33962	\$507,247	\$414,927	\$92,320	\$53,190	57.6%	\$35,500	38.5%	\$0	0.0%	\$10,131	11.0%	\$45,631	49.4%
Welch Center	Duluth	02306	\$177,274	\$142,788	\$34,486	\$16,444	47.7%	\$15,500	44.9%	\$0	0.0%	\$4,522	13.1%	\$20,022	58.1%
Wells Creek Riders Snowmobile Club	Lake City	05333	\$83,747	\$63,920	\$19,827	\$12,220	61.6%	\$0	0.0%	\$0	0.0%	\$2,311	11.7%	\$2,311	11.7%
Wells Lions Club	Wells	00727	\$145,704	\$110,581	\$35,123	\$23,621	67.3%	\$8,042	22.9%	\$0	0.0%	\$3,461	9.9%	\$11,503	32.8%
West Central Trailblazers Snowmobile Association	c Morris	05619	\$138,982	\$102,341	\$36,641	\$19,445	53.1%	\$16,830	45.9%	\$0	0.0%	\$4,473	12.2%	\$21,303	58.1%
West Concord Historical Society	West Concord	05622	\$99,225	\$76,500	\$22,725	\$6,705	29.5%	\$18,000	79.2%	\$0	0.0%	\$2,744	12.1%	\$20,744	91.3%
West Metro Fire Rescue District Firefighters	R ₍ Crystal	03272	\$1,237,735	\$946,318	\$291,417	\$170,162	58.4%	\$98,900	33.9%	\$0	0.0%	\$50,426	17.3%	\$149,326	51.2%
West St. Paul Commercial Club	West St. Paul	01042	\$3,613,648	\$2,899,955	\$713,692	\$331,178	46.4%	\$48,134	6.7%	\$37,601	5.3%	\$221,334	31.0%	\$307,069	43.0%
Westbrook Fire Relief Assoc	Westbrook	03444	\$161,779	\$130,721	\$31,058	\$16,615	53.5%	\$9,100	29.3%	\$0	0.0%	\$3,213	10.3%	\$12,313	39.6%
Wheaton Fire Dept Relief Assoc	Wheaton	01610	\$133,552	\$93,677	\$39,875	\$14,565	36.5%	\$21,654	54.3%	\$0	0.0%	\$4,147	10.4%	\$25,801	64.7%
White Bear Avenue Business Association	North St. Paul	04785	\$1,971,035	\$1,684,250	\$286,785	\$168,230	58.7%	\$19,591	6.8%	\$0	0.0%	\$104,924	36.6%	\$124,515	43.4%
White Bear Lake Area Hockey Assoc	White Bear Lake	03111	\$3,430,917	\$2,798,544	\$632,373	\$340,154	53.8%	\$55,027	8.7%	\$0	0.0%	\$208,877	33.0%	\$263,904	41.7%

		License	Gross		Net	ALLOWABLE EXPENSES		LAWFUL PURPOSE EXPENDITURES									
Organization Name	City	Number	Receipts	Prizes	Receipts	TOTAL	%	Charitable	%	Other	%	Taxes/Fees	%	TOTAL	%		
White Bear Lake Basketball Assoc	White Bear Lake	04934	\$337,475	\$252,059	\$85,416	\$59,191	69.3%	\$24,323	28.5%	\$0	0.0%	\$8,564	10.0%	\$32,887	38.5%		
White Bear Lake Lions Club	White Bear Lake	02378	\$2,744,504	\$2,314,579	\$429,925	\$247,570	57.6%	\$20,900	4.9%	\$0	0.0%	\$158,730	36.9%	\$179,630	41.8%		
Whitewater Trailblazers Snowmobile Club	St. Charles	05041	\$153,157	\$115,770	\$37,387	\$17,161	45.9%	\$10,387	27.8%	\$1,026	2.7%	\$3,911	10.5%	\$15,324	41.0%		
Wildlife Habitat Conservation Society of McL	ec Hutchinson	03534	\$393,642	\$329,002	\$64,640	\$50,515	78.1%	\$7,793	12.1%	\$0	0.0%	\$6,457	10.0%	\$14,250	22.0%		
Williams Firemens Relief Assoc	Williams	04932	\$96,879	\$72,892	\$23,987	\$7,527	31.4%	\$13,281	55.4%	\$0	0.0%	\$2,725	11.4%	\$16,006	66.7%		
Willow River Commercial Club	Willow River	02353	\$278,977	\$237,012	\$41,965	\$23,859	56.9%	\$12,964	30.9%	\$0	0.0%	\$5,930	14.1%	\$18,894	45.0%		
Wilmont Lions Club	Wilmont	02525	\$80,012	\$64,652	\$15,360	\$8,990	58.5%	\$3,875	25.2%	\$0	0.0%	\$1,050	6.8%	\$4,925	32.1%		
Winsted Firemen Relief Association	Winsted	03088	\$1,033,440	\$864,224	\$169,216	\$98,211	58.0%	\$37,390	22.1%	\$0	0.0%	\$30,792	18.2%	\$68,182	40.3%		
Winthrop Honor Guard	Winthrop	36034	\$103,899	\$83,423	\$20,476	\$19,203	93.8%	\$3,300	16.1%	\$0	0.0%	\$2,301	11.2%	\$5,601	27.4%		
Wolf Lake Lions Club	Wolf Lake	01807	\$493,662	\$394,610	\$99,052	\$62,650	63.2%	\$18,060	18.2%	\$0	0.0%	\$12,308	12.4%	\$30,368	30.7%		
Wolf Lake Wolf Pack Baseball Inc	Wolf Lake	02516	\$1,121,773	\$942,474	\$179,299	\$112,260	62.6%	\$29,869	16.7%	\$1,050	0.6%	\$41,536	23.2%	\$72,455	40.4%		
Wood City Riders Snowmobile Club	Cloquet	05353	\$452,789	\$372,858	\$79,931	\$39,200	49.0%	\$31,282	39.1%	\$0	0.0%	\$8,796	11.0%	\$40,078	50.1%		
Woodbury Athletic Assoc	Woodbury	02274	\$1,505,497	\$1,226,571	\$278,926	\$144,152	51.7%	\$30,558	11.0%	\$0	0.0%	\$72,335	25.9%	\$102,893	36.9%		
Worthington Hockey Assoc	Worthington	03054	\$269,018	\$169,210	\$99,808	\$28,019	28.1%	\$50,684	50.8%	\$0	0.0%	\$7,735	7.7%	\$58,419	58.5%		
Worthington Optimist Club	Worthington	02207	\$636,142	\$510,115	\$126,027	\$70,530	56.0%	\$26,918	21.4%	\$0	0.0%	\$14,541	11.5%	\$41,459	32.9%		
Zimmerman Fire Department Relief Assoc	Zimmerman	02221	\$2,572,531	\$2,132,189	\$440,342	\$217,532	49.4%	\$80,230	18.2%	\$0	0.0%	\$144,376	32.8%	\$224,606	51.0%		
Zumbro Falls Fire Dept Relief Assoc	Zumbro Falls	02850	\$204,632	\$161,465	\$43,167	\$38,187	88.5%	\$2,850	6.6%	\$0	0.0%	\$3,460	8.0%	\$6,310	14.6%		
Zumbrota Vol Fire Dept Relief Assoc	Zumbrota	03075	\$216,869	\$168,450	\$48,419	\$33,890	70.0%	\$10,747	22.2%	\$0	0.0%	\$4,562	9.4%	\$15,309	31.6%		
TOTALS			\$1,044,916,573	\$855,135,975	\$189,780,599	\$105,868,263	55.8%	\$33,971,198	17.9%	\$8,438,320	4.4%	\$45,063,536	23.7%	\$87,473,054	46.1%		