

Minnesota Board of Peace Officer Standards and Training

Biennial Report for Fiscal Years 2011 – 2012

Minnesota Board of Peace Officer Standards and Training Biennial Report for Fiscal Years 2011 – 2012

For the period July 1, 2010 – June 30, 2012 submitted pursuant to

Minnesota Statutes 214.07, subdivision 1, sections (a) - (p)

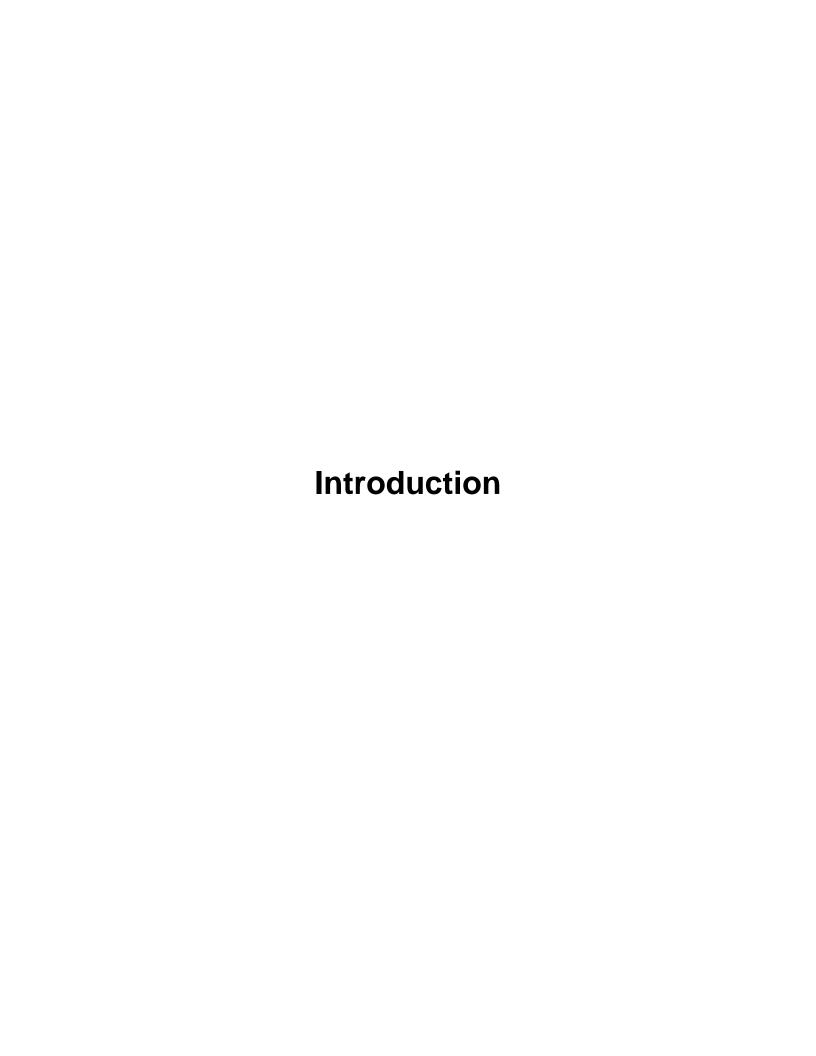
Neil W. Melton Executive Director

October 1, 2012

Minnesota Board of Peace Officer Standards and Training Biennial Report for Fiscal Years 2011 – 2012

TABLE OF CONTENTS

| Section | Page | |
|--|---|--|
| Board Introduction | | |
| History and Mission | 1 2 3 | |
| Board Statistics | | |
| Membership Board and Committees Meetings and Member Participation History of Chairpersons and Executive Directors Biennial Employees Biennial Budget Website-related Information | 4 6 8 10 11 12 13 | |
| Board Functions | | |
| Licensing and Exams Professional Peace Officer Education Programs Continuing Education and Reimbursement License Sanctions Agency Compliance Reviews | 14 23 33 48 50 | |
| Law Enforcement Agencies | | |
| General Statistics | 52 53 | |



History

In 1967, the legislature began regulating the practice of law enforcement by creating the Minnesota Peace Officer Training Board (MPOTB). The Board's main responsibility was to certify agencies offering police academy training in hopes that police training would become standardized across the state.

In 1977 several amendments to the original legislation were passed abolishing the MPOTB and replacing it with the Minnesota Board of Peace Officer Standards and Training (POST).

The mission of the POST Board was to create the first law enforcement occupational licensing system in the United States. The system established licensing and training requirements and set standards for law enforcement agencies and officers. Today, the Board continues to develop, maintain and enforce standards for selection, education and licensing.

Compared to other states, Minnesota's licensing system is unique because it requires all peace officers to obtain a post-secondary degree. Also, there is no state-sponsored police training academy as in most other states. Since its inception, POST's standards have been recognized as a model for many other states that have subsequently adopted similar systems.

Mission

The mission of the POST Board is to regulate and enhance the profession of law enforcement across the state of Minnesota through the selection, education and licensing standards of peace officers.

The Board licenses and regulates more than 10,300 peace officers, 199 part-time peace officers and 452 state, county and local law enforcement agencies. POST also certifies colleges and universities throughout the state that provide professional peace officer education programs.

Like other state regulatory agencies, POST implements policies and procedures enacted by the legislature. The Board and committee meetings often focus on developing practices to clarify statutory requirements impacting officers, law enforcement agencies, higher education providers and students. POST's philosophy is to serve as a resource and partner with stakeholders to ensure compliance with state policies and training mandates.

POST Board's Key Service Components

- Manage occupational licensing program including initial licensure and renewal
- Create and administer licensing examinations
- Develop and regularly revise learning objectives for the colleges and universities offering the professional peace officer education program
- Certify and monitor POST-certified professional peace officer education programs at public and private colleges and universities
- Approve law enforcement-related continuing education courses
- Monitor compliance of continuing education requirements for peace officers
- Administer training reimbursements to law enforcement agencies for costs associated with peace officer continuing education
- Establish and enforce minimum standards of conduct for peace officers
- Oversee law enforcement agency compliance with mandated policies and procedures
- Promulgate administrative rules pertaining to selection, education and training standards
- Monitor Board-specific and law enforcement-related legislative activities by meeting with key legislators and tracking legislative committees
- Provide technical assistance to colleges, universities, law enforcement agencies and other groups concerned with the practice of law enforcement and law enforcement education
- Participate in meetings, conferences, task forces, etc. representing POST's interest in law enforcement and public safety issues
- Respond to requests for information and interviews by television, radio and print media
- Answer constituent inquiries received via email, mail or the main telephone line
- Perform other services as mandated by the legislature

Biennial Highlights

- Awarded 751 new peace officer licenses
- Awarded 24 new part-time peace officer licenses
- Administered 1,846 peace officer license examinations
- Administered 22 part-time peace officer license examinations
- Administered 117 reciprocity examinations of which 36 were military reciprocity examinations
- Renewed 7,086 peace officer and part-time peace officer licenses
- Certified one university and two colleges to offer the Professional Peace Officer Education Program (PPOE)
- Renewed the certification of 25 universities and colleges to provide the Professional Peace Officer Education Program. This process includes an evaluation in 20 areas and conducting on-site visits.
- Collected, summarized and distributed the affirmative action data from each of the PPOE programs each year
- Handled 286 allegations of misconduct cases and 5 impartial policing complaints
- Processed 22 complaint committee actions; 11 automatic license revocations; 3 dismissed
- Conducted 135 on-site law enforcement agency compliance reviews
- Recorded 1,098 pointer system background entries
- Processed 1,926 Federal Law Enforcement Officers Safety Act of 2004 applications
- Represented the Board in numerous law enforcement-related committees, law enforcement association and stakeholder group meetings, task forces, commencements, etc.



Board Membership

Per Minn. Stat. 626.841, the governor appoints fifteen members to the Board for staggered four-year terms and names the chairperson. The law dictates the membership shall be comprised of the following:

- two members from among county sheriffs in Minnesota,
- four members from among peace officers in Minnesota municipalities, at least two of whom shall be chiefs of police,
- two members from among peace officers, at least one of whom shall be a member of the Minnesota State Patrol Association,
- the superintendent of the Minnesota Bureau of Criminal Apprehension or a designee,
- two members from among peace officers, or former peace officers, who are currently employed on a full-time basis in a professional peace officer education program,
- one member from among administrators of Minnesota colleges or universities that offer professional peace officer education,
- one member from among the elected city officials in statutory or home rule charter cities of under 5,000 population outside the metropolitan area, and
- two members from among the general public.

Biennial Members, Title and Term

| BCA Superintendent or Designee | Ex officio mem | nber |
|--|--|-------------------|
| Jeffery W. Backer, Jr. 318 East Broadway Browns Valley, MN 56219 | Elected Official Appointed Retired | l 2009 2011 |
| Tim Bildsoe 3615 Lawndale Lane #27 Plymouth, MN 55446 | Public Membe Appointed Term Expires | 2003 |
| Ramona Dohman 12800 Arbor Lakes Parkway Maple Grove, MN 55311 | Chief of Police Appointed Retired | 2004 2011 |
| Martin Earley 1800 W. Old Shakopee Rd. Bloomington, MN 55431 | Peace Officer Appointed Term Expires | 2012 2016 |
| Mark Fahning 501 South Victory Drive Mankato, MN 56001 | Peace Officer Appointed Term Expires | 2009 2016 |
| Mark LeTexier 600 Bruce Street Crookston, MN 56716 | Sheriff Appointed Retired | 2007 2011 |

Jon Magnuson

1601 Jefferson Street Alexandria, MN 56308

Tracey Martin

350 S. 5th Street, Room 2 Minneapolis, MN 55415

Mylan Masson 9110 Brooklyn Blvd. Brooklyn Park, MN 55445

Mark Raquet

14600 Minnetonka Blvd. Minnetonka, MN 55345

Steve Stotko P.O. Box 554

Windsted, MN 55395

Janice Unstad

1600 University Avenue, Suite 200 St. Paul, MN 55104

Kent Wilkening

1530 Airport Road, Suite 100 Worthington, MN 56187

Donald S. Winger 2500 Park Avenue Minneapolis, MN 55404

Troy Wolbersen 216 Seventh Ave. W Alexandria, MN 56308

John Wuorinen 367 Grove Street St. Paul, MN 55101

Michael Young

1925 Plymouth Ave. N Minneapolis, MN 55411 Higher Education, former Officer

Appointed 2008 Term Expires 2014

Peace Officer

Appointed 2003 Term Expires 2015

Higher Education, former Officer

Appointed 2004 Term Expires 2016

Chief of Police

Appointed 2011 Term Expires 2015

Elected Official

Appointed 2012 Term Expires 2013

Public Member

Appointed 1993 Term Expires 2013

Sheriff

Appointed 2005 Term Expires 2015

Higher Education, Administrator

Appointed 2009 Term Expires 2013

Sheriff

Appointed 2011 Term Expires 2015

Peace Officer

Appointed 2008 Term Expired 2012

Peace Officer

Appointed 2004 Term expires 2016

Board and Committees

The board of an organization establishes and maintains the policies and procedures necessary to fulfill their mission. The POST Board responds to their members' constituencies as well as the governor's office, legislature, other state agencies, law enforcement-related professional organizations and stakeholder and community groups.

The full Board meets four times per year. In addition, committees of the Board meet as needed and are called by the committee's chairperson. The committees are subordinate to the Board and must report their recommendations to the Board for authority to act. For the full Board and all committees, a majority vote of members present and voting is needed to take action.

Board

- The chair is a Board member appointed by the governor. In the absence of the chair, the vice-chair serves. The vice-chair is elected for a twelve month term by the entire Board with a majority vote at the first meeting after new Board members are appointed each year. The Board functions as a voting body and each member has one vote.
- Members are expected to have a working knowledge of state government, the Board's scope and mission, administrative rules, the Board's bylaws, and rules of the organization.

Executive Committee

- The Executive Committee consists of the Board chair, vice-chair and four other members. The Executive Committee advises and assists the administrative staff.
- The purpose of the Executive Committee is to act on matters that require immediate action, except when such action might affect or modify existing Board policies and procedures.

Bylaws Committee

- The Bylaws Committee is comprised of three members, including the chair. The bylaws define and control the conduct of the Board.
- The purpose of the Bylaws Committee is to review the language of the current bylaws and, if necessary, recommend changes to the full Board.

Standards Committee

- The Standards Committee is comprised of seven members including the Committee chair and vice-chair.
- The purpose of the Standards Committee is to review and make recommendations relating to minimum selection standards and standards of conduct for peace officers.

Training Committee

- The Training Committee has seven members including the Committee chair and vice-chair.
- The purpose of the Training Committee is to review and make recommendations to the Board on the certification of post-secondary law enforcement programs in Minnesota, licensing exams and continuing education of peace officers.

Complaint Committee

- The Complaint Committee consists of three Board members, two of whom must be peace officers. All three members must be present for a quorum.
- The purpose of the Complaint Committee is to regulate the management and processing of complaints relative to allegations of administrative rule violations by chief law enforcement officers and for any alleged violation of the standards of conduct for licensed peace officers as defined in Minn. R. 6700.1600.

Special Committees

 The Board chair may create and empower special committees consisting of at least three members.

Biennial Meetings Held

| Meetings Held | FY11 | FY12 | Total |
|---------------------|------|------|-------|
| | | | |
| Board | 4 | 4 | 8 |
| | | | |
| Complaint Committee | 1 | 2 | 3 |
| | | | |
| Executive Committee | 0 | 0 | 0 |
| | | | |
| Standards Committee | 2 | 1 | 3 |
| | | | |
| Training Committee | 3 | 3 | 6 |
| | | | |
| Total | 10 | 10 | 20 |

Board Member Participation: Hours Served in Board and Committee Meetings

| | Meeting | FY11 | FY12 | TOTAL |
|--------------------------------|--------------------------------|-------------------|-------------------|-------|
| BCA Superintendent or designee | Board Standards Training | 5.5 1.5 4.5 | 8.5 1.0 2.5 | 23.5 |
| Backer, Jeffery | Board Standards | 1.0 1.5 | n/a n/a | 2.5 |
| Bildsoe, Tim | Board Complaint | 5.5 2.5 | 8.5 n/a | 16.5 |
| Dohman, Mona | Board | 3.0 | n/a | 3.0 |
| Earley, Martin | Board Training Complaint | n/a n/a n/a | 1.5 2.0 1.0 | 4.5 |
| Fahning, Mark | Board Standards Training | 5.5 3.0 2.0 | 7.0 1.0 2.5 | 21.0 |
| Jones, Phil | Board Standards | 4.0 3.0 | 7.0 0.0 | 14.0 |
| LeTexier, Mark | Board | 1.0 | n/a | 1.0 |
| Magnuson, Jon | Board Training | 4.5 4.5 | 6.0 1.0 | 16.0 |

| | Meeting | FY11 | FY12 | TOTAL |
|-----------------|---|--------------------------|--------------------------|-------|
| Martin, Tracey | Board Complaint Standards | 5.5 0.0 0.0 | 4.5 1.0 0.0 | 11.0 |
| Masson, Mylan | Board Training | 4.5 4.5 | 7.0 2.5 | 18.5 |
| Raquet, Mark | Board Standards | 1.5 n/a | 7.5 1.0 | 10.0 |
| Stotko, Steve | Board | n/a | 1.5 | 1.5 |
| Unstad, Jan | Board Standards | 5.5 3.0 | 8.5 1.0 | 18.0 |
| Wilkening, Kent | Board Complaint Training | 5.5 2.5 4.5 | 8.5 4.0 3.5 | 28.5 |
| Winger, Don | Board Complaint Training Standards | 2.0 n/a 2.0 1.5 | 3.0 3.0 2.5 0.0 | 14.0 |
| Wolbersen, Troy | Board Standards | 1.5 0.0 | 8.5 0.0 | 10.0 |
| Wuorinen, John | Board Complaint Standards Training | 5.5 2.5 1.5 2.5 | 7.0 3.0 n/a 0.0 | 22.0 |
| Young, Michael | Board Training | 5.5 4.5 | 3.0 3.5 | 16.5 |

POST Board Chairpersons

| Tim Bildsoe | 2011 – present | Public Member |
|-------------------|----------------|------------------------------|
| Mona Dohman | 2010 – 2011 | Chief of Police |
| John Bolduc | 2008 – 2010 | Chief of Police |
| William Martinez | 2003 – 2008 | Peace Officer |
| Timothy Dolan | 2000 – 2003 | Peace Officer |
| Craig Gerdes | 1998 – 2000 | Chief of Police |
| Thomas Steininger | 1997 – 1998 | Chief of Police |
| Jules Zimmer | 1995 – 1997 | Sheriff |
| Richard Stanek | 1991 – 1995 | Peace Officer |
| Eli Miletich | 1987 – 1991 | Chief of Police |
| John Erskine | 1983 – 1987 | Chief of Police, Supt of BCA |
| Richard Setter | 1979 – 1983 | Chief of Police |
| Ralph Talbot | 1977 – 1979 | Sheriff |

POST Board Executive Directors

| Neil Melton | 1998 – present |
|--------------------|----------------|
| John Laux | 1995 – 1998 |
| Ray Cummings | 1994 – 1994 |
| William Carter III | 1988 – 1994 |
| Mark Shields | 1978 – 1987 |
| Carl Pearson | 1977 – 1978 |

Biennial Employees

The Executive Director serves under the authority of the Board with a staff of ten.

| <u>Name</u> | Position | Start Date |
|------------------|--|---------------|
| Bjornberg, Mary | Continuing Education Coordinator | August 1989 |
| Glass, Daniel | Licensing & Testing Coordinator | October 1979 |
| Hall, Carol | Office & Admin Specialist - Intermediate | February 2001 |
| Lee, Mitch | Information Technology Specialist - 2 | December 2001 |
| Melton, Neil | Executive Director | November 1998 |
| Monteen, Paul | Standards Coordinator | April 2000 |
| Sandbeck, Terry | Office Services Supervisor | December 1999 |
| Soderbeck, Deb | Office & Admin Specialist - Senior | June 1999 |
| Strand, Margaret | Education Coordinator | January 1984 |
| Suggs, Starr | Office & Admin Specialist - Intermediate | October 1994 |
| Waddick, Sheryl | Standards Coordinator | October 2000 |

Biennial Budget

The POST Board is funded through a special revenue account from a surcharge on certain criminal and traffic offenses. Although the law (Minn. Stat. 357.021, subd. 6 & 7) directs the state treasurer to credit 39% of the proceeds to the Peace Officer Training Account, POST's budget cannot exceed the legislated base appropriation.

| | 2011 | 2012 | Biennium |
|-----------------------------------|--------------|--------------|--------------|
| Total state appropriations | \$ 4,095,000 | \$ 3,770,000 | \$ 7,865,000 |
| * Total deposited to general fund | \$ 461,735 | \$ 526,410 | \$ 988,145 |
| Total disbursements | \$ 4,521,555 | \$ 4,011,983 | \$ 8,533,538 |

^{*} Includes licensing, renewal and testing fees which are not retained by the POST Board

Source: Biennial Budget System

Dedicated Receipts

POST receives an appropriation to reimburse law enforcement agencies to help defray their peace officer training costs. Continuing education is essential for law enforcement to learn the skills necessary to ensure public safety. In recent years, training needs have become increasingly more complex and costly while the reimbursement amount has remained stagnant.

The 2005 Omnibus Public Safety bill included a dedicated fee to increase the reimbursement amount to local units of government for continuing education training of peace officers. The \$20 fee is paid for the reinstatement of a driver's license in two non-DWI related instances – suspension for failure to appear and suspension for unpaid fines.

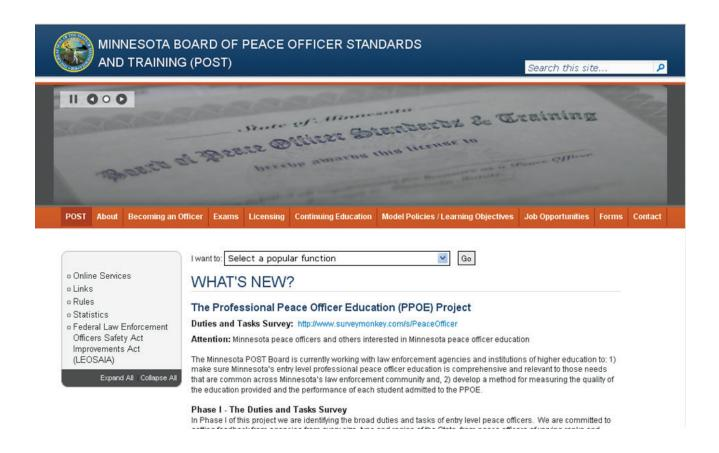
Website

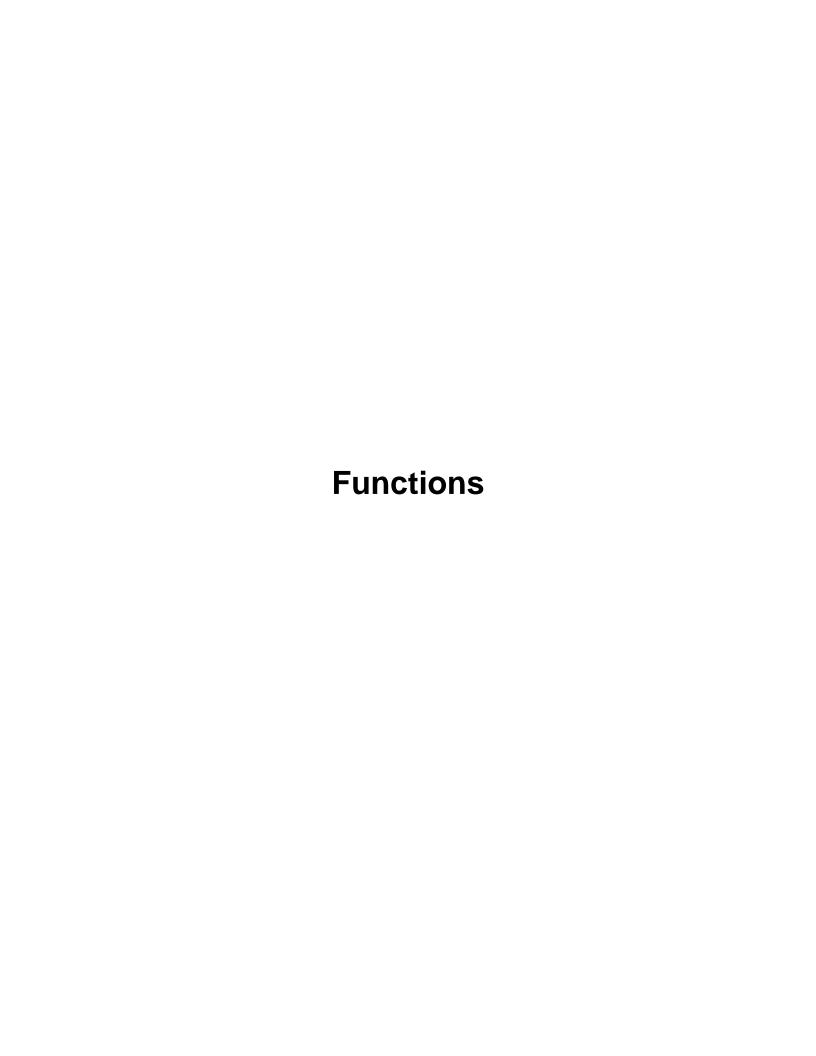
The POST Board website is a widely used resource by potential peace officers, students in the professional peace officer education programs, licensed officers and members of the public. Current highlights include:

- How to become a peace officer
- Upcoming continuing education courses around the state
- Current job opportunities for peace officers
- General information for officers and agencies

Below is a snapshot of the home page featuring "What's New," Online Services, Rules, Statistics etc.

To view the POST Board website, visit www.post.state.mn.us.





Licensed Peace Officers and Part-time Peace Officers

In Minnesota there are two types of licenses: peace officer and part-time peace officer, and two status categories: active and inactive. A licensed peace officer must graduate from a two-or four-year professional peace officer education program. A part-time licensed peace officer must complete an 80-hour educational curriculum, be supervised by a licensed peace officer and work no more than 1,040 hours annually. An officer's license is active if they are employed by a law enforcement agency. An inactive license indicates the officer is not currently employed by a law enforcement agency.

A total of 11,738 officers were licensed in Minnesota as of June 30, 2012. Of the licensed peace officers, there were 10,162 active and 1305 inactive. The number of active part-time licensed peace officers was 204 and 67 were inactive.

Licensing Examinations

The Board's rules require candidates for peace officer licensing meet minimum selection standards including educational, non-conviction of certain crimes and job-related physical and psychological fitness. The rules also require candidates to pass a written examination to be eligible for licensure. Individuals who become eligible to be licensed do not receive their license until hired by a law enforcement agency.

The three licensing exams administered by the POST Board are peace officer, reciprocity and part-time peace officer. Candidates who pass a licensing exam are eligible to be licensed for a period of three years.

Peace Officer Licensing Examination

 For candidates who have successfully completed a professional peace officer education program.

The peace officer licensing examination is administered a minimum of six times annually. The exam is always offered in the metropolitan area. When a second site is justified by the demand, the exam is also offered in greater Minnesota.

Reciprocity Examination

- For individuals who are certified peace officers in another state, a federal jurisdiction or who have served in the military as military police officers for a period of five or more years of active duty and have received an honorable discharge.
- Eligibility is based on a combination of basic police training and experience.

Part-time Peace Officer Examination

- For individuals who have completed selection and training standards for part-time peace officers.
- Must be under the sponsorship of a law enforcement agency that intends to hire the candidate when he/she has passed the exam.

Both the reciprocity and part-time peace officer examinations are scheduled by individual appointment and conducted at the Board's office.

Administration of Examinations

The peace officer licensing examination was administered as indicated below. Reciprocity and Part-time peace officer licensing examinations were administered by appointment in the POST Board office.

| Date of Examination August 19, 2010 August 20, 2010 October 15, 2010 December 17, 2010 February 18, 2011 April 15, 2011 June 16, 2011 June 17, 2011 | Location Cloquet Metro Area Metro area Metro area Metro area Metro area Alexandria Metro Area |
|--|---|
| August 18, 2011 August 19, 2011 October 21, 2011 December 16, 2011 February 17, 2012 April 20, 2012 June 14, 2012 June 15, 2012 | Cloquet Metro area Metro area Metro area Metro area Metro area Alexandria Metro area |

Peace Officer Licensing Examination Data

FY 2011

| Age Ranges | Number Tested* | Male | Female |
|------------|----------------|------|--------|
| 18 - 25 | 485 | 416 | 69 |
| 26 - 39 | 403 | 352 | 51 |
| 40 - 59 | 42 | 38 | 4 |
| Total | 930 | 806 | 124 |

FY 2012

| Age Ranges | Number Tested* | Male | Female |
|------------|----------------|------|--------|
| 18 - 25 | 471 | 394 | 77 |
| 26 - 39 | 388 | 322 | 66 |
| 40 - 59 | 54 | 45 | 9 |
| Total | 913 | 761 | 152 |

Peace Officer Licensing Examination Passing Rate

| Fiscal Year | Number Tested* | Passing Rate | Male | Female |
|-------------|----------------|--------------|--------------|--------------|
| | | _ | Passing Rate | Passing Rate |
| 2011 | 930 | 861 (92.5%) | 634 (92.0%) | 112 (90.3%) |
| 2012 | 913 | 825 (90.4%) | 675 (91.3%) | 131 (86.2%) |
| Total | 1846 | 1686 (91.3%) | 1309 (91.7%) | 243 (88.0%) |

^{*} Number tested includes administering exam more than once to an individual candidate

Reciprocity Licensing Examination Data (All Reciprocity Exams)

FY 2011

| Age Ranges | Number Tested* | Male | Female |
|------------|----------------|------|--------|
| 18 - 25 | 0 | 0 | 0 |
| 26 - 39 | 45 | 43 | 2 |
| 40 - 59 | 18 | 17 | 1 |
| Total | 63 | 60 | 3 |

FY 2012

| Age Ranges | Number Tested* | Male | Female |
|------------|----------------|------|--------|
| 18 - 25 | 4 | 4 | 0 |
| 26 - 39 | 44 | 40 | 4 |
| 40 - 59 | 6 | 6 | 0 |
| Total | 54 | 50 | 4 |

Reciprocity Licensing Examination Passing Rate

| Fiscal Year | Number Tested* | Passing Rate | Male | Female |
|-------------|----------------|--------------|--------------|--------------|
| | | | Passing Rate | Passing Rate |
| 2011 | 63 | 49 (77.8%) | 47 (78.3%) | 2 (67.0%) |
| 2012 | 54 | 40 (74.1%) | 37 (74.0%) | 3 (75.0%) |
| Total | 117 | 89 (76.0%) | 84 (76.4%) | 5 (71.4%) |

^{*} Number tested includes administering exam more than once to an individual candidate

Military Reciprocity Examination Data Only

FY 2011

| Age Ranges | Number Tested* | Male | Female |
|------------|----------------|------|--------|
| 18 - 25 | 2 | 2 | 0 |
| 26 - 39 | 13 | 13 | 0 |
| 40 - 59 | 5 | 5 | 0 |
| Total | 20 | 20 | 0 |

FY 2012

| Age Ranges | Number Tested* | Male | Female |
|------------|----------------|------|--------|
| 18 - 25 | 4 | 4 | 0 |
| 26 - 39 | 6 | 5 | 1 |
| 40 - 59 | 6 | 6 | 0 |
| Total | 16 | 15 | 1 |

Military Reciprocity Licensing Examination Passing Rate

| Fiscal Year | Number Tested* | Passing Rate | Male Passing Rate | Female Passing Rate |
|-------------|----------------|--------------|----------------------|------------------------|
| 2011 | 20 | 9 (45.0%) | 9 (45.0%) | |
| 2012 | 16 | 11 (68.8%) | 11 (73.3%) | 0 (0.0%) |
| Total | 36 | 20 (55.5%) | 20 (57.1%) | 0 (0.0%) |

^{*} Number tested includes administering exam more than once to an individual candidate

Part-time Licensing Examination Data

FY 2011

| Age Ranges | Number Tested* | Male | Female |
|------------|----------------|------|--------|
| 18 - 25 | 7 | 7 | 0 |
| 26 - 39 | 3 | 3 | 0 |
| 40 - 59 | 1 | 1 | 0 |
| Total | 11 | 11 | 0 |

FY 2012

| Age Ranges | Number Tested* | Male | Female |
|------------|----------------|------|--------|
| 18 - 25 | 5 | 4 | 1 |
| 26 - 39 | 3 | 3 | 0 |
| 40 - 59 | 3 | 3 | 0 |
| Total | 11 | 10 | 1 |

Part-time Licensing Examination Passing Rate

| Fiscal Year | Number Tested* | Passing Rate | Male | Female |
|-------------|----------------|--------------|--------------|--------------|
| | | _ | Passing Rate | Passing Rate |
| 2011 | 11 | 11 (100%) | 11 (100%) | - |
| 2012 | 11 | 11 (100%) | 10 (100%) | 1 (100%) |
| Total | 22 | 22 (100%) | 22 (100%) | 1 (100%) |

^{*} Number tested includes administering exam more than once to an individual candidate

State of Residence for Reciprocity Examination Applicants

Peace officer licensing exam applicants must successfully complete a professional peace officer education program in Minnesota; therefore, their state of residence is not recorded. Candidates from other states who meet educational and/or years of experience requirements can apply for the reciprocity licensing exam.

The following table indicates the gender and the states where reciprocity candidates were last certified or licensed. Former federal law enforcement applicants are categorized separately because their last certification or licensing is not necessarily state-related.

| State | Fiscal Year | Male | Female | Total |
|---------------|-------------|------|--------|-------|
| Arizona | 2011 | 2 | 0 | 2 |
| 7 11 20 11 a | 2012 | 2 | 0 | 2 |
| Alaska | 2011 | 0 | 0 | 0 |
| Aldona | 2012 | 1 | 0 | 1 |
| California | 2011 | 3 | 0 | 3 |
| Camorria | 2012 | 3 | 0 | 3 |
| Colorado | 2011 | 1 | 0 | 1 |
| 00101440 | 2012 | 1 | 0 | 1 |
| Florida | 2011 | 3 | 0 | 3 |
| Tionaa | 2012 | 0 | 0 | 0 |
| Georgia | 2011 | 2 | 0 | 2 |
| Coorgia | 2012 | 1 | 0 | 1 |
| Hawaii | 2011 | 0 | 1 | 1 |
| Hawaii | 2012 | 0 | 0 | 0 |
| lowa | 2011 | 4 | 0 | 4 |
| lowa | 2012 | 3 | 0 | 3 |
| Illinois | 2011 | 2 | 0 | 2 |
| 11111010 | 2012 | 0 | 0 | 0 |
| Indiana | 2011 | 0 | 0 | 0 |
| malana | 2012 | 1 | 0 | 1 |
| Missouri | 2011 | 0 | 0 | 0 |
| Micocari | 2012 | 4 | 0 | 4 |
| Nevada | 2011 | 1 | 0 | 1 |
| rtovada | 2012 | 1 | 0 | 1 |
| New Mexico | 2011 | 2 | 0 | 2 |
| THEW MEXICO | 2012 | 3 | 0 | 3 |
| North Dakota | 2011 | 2 | 0 | 2 |
| | 2012 | 2 | 0 | 2 |
| South Dakota | 2011 | 2 | 0 | 2 |
| Coulii Bunota | 2012 | 1 | 0 | 1 |

| Tennessee | 2011 | 1 | 0 | 1 |
|---------------|------|----|---|----|
| Termessee | 2012 | 0 | 0 | 0 |
| Texas | 2011 | 1 | 0 | 1 |
| TCAGO | 2012 | 0 | 0 | 0 |
| Virginia | 2011 | 1 | 0 | 1 |
| Virginia | 2012 | 0 | 0 | 0 |
| Washington | 2011 | 1 | 0 | 1 |
| vvaoriirigion | 2012 | 1 | 0 | 1 |
| Wisconsin | 2011 | 6 | 1 | 7 |
| VVICCOTION | 2012 | 12 | 4 | 16 |
| Federal | 2011 | 1 | 0 | 1 |
| 1 odorar | 2012 | 2 | 1 | 3 |
| Military | 2011 | 20 | 0 | 20 |
| | 2012 | 15 | 1 | 16 |
| BIA | 2011 | 1 | 0 | 1 |
| D 17 (| 2012 | 0 | 0 | 0 |

Other POST Board Information

Unlike other licensing boards, the POST Board does not issue licenses immediately to individuals who pass the Board's examinations. They are considered "eligible to be licensed" at that point. The license certificate is issued when a law enforcement agency notifies the Board that it has hired an individual who is eligible and that the individual has met all of the selection standards prescribed in POST Board's rules.

The following tables illustrate the number of individuals issued a peace officer and part-time peace officer license by gender and age as distinguished in the testing application data.

Peace Officer Licenses

| | | FY 2011 | FY 2012 | TOTAL |
|---------|----------------------------------|---------|---------|-------|
| Gender | Licenses issued to males | 318 | 328 | 646 |
| Condo | Licenses issued to females | 46 | 59 | 105 |
| | Licensees aged under 18 years | 0 | 0 | 0 |
| Λ σ. σ. | Licensees aged 18 to 25 years | 96 | 95 | 191 |
| Age | Licensees aged 26 to 34 | 216 | 234 | 450 |
| | Licensees aged 35 to 59 | 52 | 58 | 110 |
| | Licensees aged 60 years or older | 0 | 0 | 0 |
| | Total Licenses issued | 364 | 387 | 751 |

Part-time Peace Officer Licenses

| | | FY 2011 | FY 2012 | TOTAL |
|--------|----------------------------------|---------|---------|-------|
| Gender | Licenses issued to males | 14 | 10 | 24 |
| Condo | Licenses issued to females | 0 | 0 | 0 |
| | Licensees aged under 18 years | 0 | 0 | 0 |
| Δ σ. σ | Licensees aged 18 to 25 years | 3 | 2 | 5 |
| Age | Licensees aged 26 to 34 | 8 | 5 | 13 |
| | Licensees aged 35 to 59 | 3 | 3 | 6 |
| | Licensees aged 60 years or older | 0 | 0 | 0 |
| | Total Licenses issued | 14 | 10 | 24 |

Professional Peace Officer Education (PPOE)

Peace officer education in Minnesota is unique in two ways. First, all peace officers educated in Minnesota must obtain a higher education degree from a regionally accredited college or university; this standard has been in place since 1978 and still no other state holds this high standard for all its peace officers. Second, the professional peace officer education required for peace officer license eligibility is only offered through Minnesota POST Board certified colleges and universities. We have no stand alone police academies. This system of education is a reflection of Minnesota's dedication to highly educated, competent peace officers.

The PPOE Learning Objectives

The PPOE is based on 154 learning objectives developed and regularly reviewed by the Board. The objectives are broken down into five broad categories including: 1) Practical Applications and Techniques, 2) Criminal Justice System: Civil and Criminal Law, 3) Community Policing, 4) Victims and Victims' Rights, and 5) Leading, Managing and Communicating. These objectives are available on the POST Board's website.

Minnesota's Professional Peace Officer Education System

The POST Board certifies twenty-seven colleges and universities in Minnesota to provide the professional education necessary to prepare students for a career in law enforcement. Successful completion of the PPOE is required for students who wish to take the State's Peace Officer License Examination. School certification is based on standards and requirements set forth in Minnesota Rules and coordinated and overseen by POST.

The PPOE is offered at thirty-eight locations throughout the state though not every location provides all of the practical/skills components of the education on-site. Training in areas like firearms, emergency vehicle operations, etc. are offered at twelve locations statewide. Some schools also offer the academic component of the PPOE on-line. Two new schools were certified to provide the PPOE in 2012; Northwestern College in Roseville and Inver Hills Community College in Inver Grove Heights.

PPOE programs at certified schools are monitored regularly. Each program has a coordinator with whom POST Board staff is in frequent communication. Staff also conducts regular site visits to the schools and hosts a PPOE coordinators conference annually. In addition and per Minn. R. 6700.0400, subp. 3., C., the certified schools are required to apply to the Board for recertification every five years.

The most recent PPOE recertification began in April of 2010. The recertification process includes a thorough evaluation and on-site inspection of each program to ensure all of the PPOE related requirements of Minn. R. 6700.0300 – 6700.0700 are met. The recertification application requires the supporting signature from the Chancellor of the Minnesota State College and University Board, or, for private schools, the signature of the school's president. The application also requires the school provide answers to questions in 20 categories and submit supporting documentation including a matrix showing how

each of the POST required learning objectives is covered in the program's coursework. The recertification of the POST Board certified PPOE schools was completed when the Board recertified the last program at its October 2011, meeting.

PPOE Job Task Analysis and Learning Objectives Revision Project

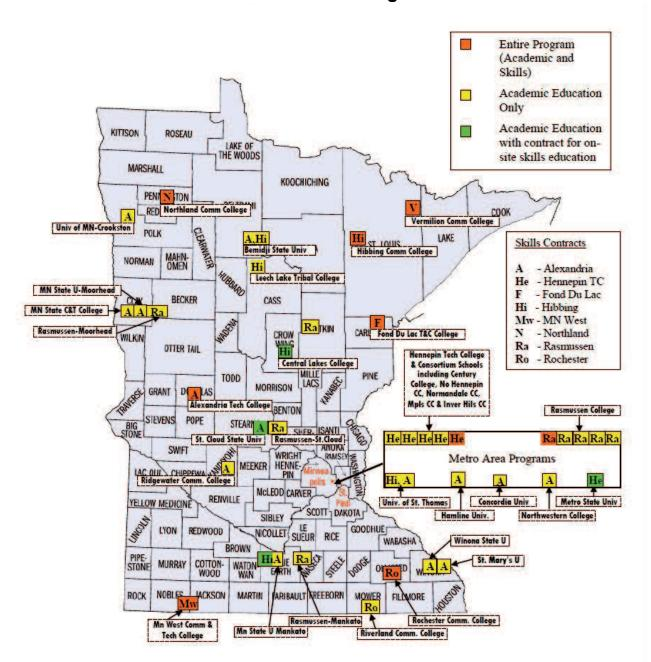
The POST Board's *Learning Objectives for Professional Peace Officer Education*, first developed in the late 1970's, was completely rewritten in 1997 and has been modified occasionally over the last fifteen years. Late in 2011, POST Board staff began work on a long-term project to determine how these learning objectives compare with entry level peace officer job tasks in the year 2012 and beyond. Begun with a small Perkins grant from Century College, the project is being conducted in collaboration with Minnesota's higher education and law enforcement communities.

The first major step in the project took place in May 2012, when curriculum development experts from Ohio State University spent two days interviewing a panel of Minnesota peace officers with eight or fewer years of service to determine what duties and tasks entry level officers perform. Panelists were also asked what they believe are the critical knowledge and skills peace officers need today, what tools and equipment officers use, and what they believe are the future trends and concerns that will most impact future peace officers. Validation of the findings of the panel has begun and analysis of the tasks will follow. It is anticipated the project will result in modification of the learning objectives which will in turn impact the peace officer license examination. Another goal is the development of rubrics based on the new learning objectives to aid in setting educational standards.

Professional Peace Officer Education Program Site Visit Record

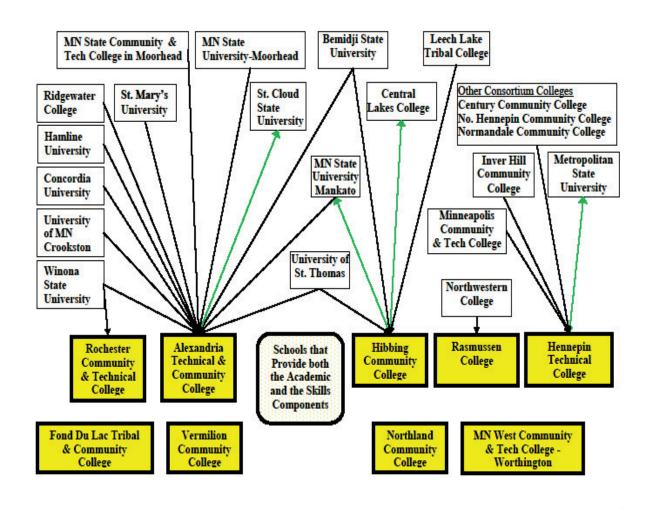
| | School Name | Site Visit Date |
|-----|---|-----------------|
| 1. | Alexandria Technical College | 3/21/2011 |
| 2. | Bemidji State University | 12/13/2010 |
| 3. | Central Lakes College | 8/26/2010 |
| 4. | Concordia University – St. Paul | 2/03/2011 |
| 5. | Hamline University | 2/09/2011 |
| 6. | Hennepin Community College | 10/06/2010 |
| 7. | Inver Hills Community College | 3/01/2012 |
| 3. | Metropolitan State University | 5/01/2012 |
| 9. | Minneapolis Community and Technical College | 10/06/2010 |
| 0. | MN State Community & Technical College | 9/14/2010 |
| 1. | MN State University – Mankato | 3/21/2011 |
| 2. | MN State University – Moorhead | 2/15/2011 |
| 3. | MN West Community & Technical College | 1/13/2012 |
| 4. | Northland Community College | 2/14/2011 |
| 5. | Northwestern College | 4/2/2012 |
| 6. | Rasmussen College | 09/14/2010 |
| 7. | Ridgewater College – Willmar | 2/18/2011 |
| 8. | Rochester Community & Technical College | 4/21/2011 |
| 9. | St. Cloud State University | 5/112011 |
| 0. | St. Mary's University of MN | 3/15/2011 |
| 1. | University of Minnesota - Crookston | 12/13/2010 |
| 2. | University of St. Thomas | 2/10/2011 |
| 23. | Vermilion Community College | 9/17/2010 |
| 4. | Winona State University | 3/15/2011 |

Professional Peace Officer Education Program Distribution



May, 2012

POST Certified PPOE Providers: Where Students Attend the Skills Component



Minnesota Professional Peace Officer Education Programs

Alexandria Technical & Community College

Law Enforcement Program 1601 Jefferson Street Alexandria, MN 56308

www.alextech.org/lawenforcement

- Academic and Skills component
- A.A.S. or A.S. degree
- Career Transition Program

Scott Berger, Coordinator

Tel (320) 762-4475 Fax (320) 762-4659 Email <u>scottb@alextech.edu</u>

Central Lakes College

Criminal Justice Department 501 West College Drive Brainerd, MN 56401

www.clc.mnscu.edu

- Academic component
- Skills Component offered on-site through contract with Hibbing Community College
- A.A.S. or A.A. degree
 Gae Davis, Coordinator

Tel (218) 855-8264 or (800) 933-0346

Fax (218) 855-8220 Email <u>gdavis@clcmn.edu</u>

Bemidji State University

Department of Criminal Justice 303 Education-Arts Building Bemidji, MN 56601 www.bemidjistate.edu

- Academic component
- B.S. or A.S. degree

Michael Herbert, Coordinator

Tel (218) 755-4049 Fax (218) 755-2822

Email <u>mherbert@bemidjistate.edu</u>

Century Community & Technical College

White Bear Lake, MN

This college is part of the Metro Area College Consortium. For information, contact the consortium's law enforcement coordinator Mylan Masson at (763) 657-3700 or

Email mmasson@hennepintech.edu

Concordia University - St. Paul

Criminal Justice Department 275 Syndicate Street North St. Paul, MN 55104

www.csp.edu

- Academic component
- B.A. degree

Carolyn Zapor, Coordinator

Tel (651) 641-8204 Fax (651) 659-0207 Email zapor@csp.edu

Fond du Lac Tribal & Community College

Law Enforcement Program 2101 – 14th Street Cloquet, MN 55720 www.fdltcc.edu

- Academic and Skills component
- A.S. or A.A. degree
- Certificate program*
 Scott Lyons, Coordinator

Tel (218) 879-0849 or (800) 657-3712

Fax (218) 879-0814 Email slyons@fdltcc.edu

Hamline University

Criminal Justice Program 1536 Hewitt Avenue, MB 239 St. Paul, MN 55104 www.hamline.edu

- Academic component
- B.A. degree

Glenn Hardin, Coordinator

Tel (651) 523-2839 Fax (651) 523-3170

Email ghardin01@gw.hamline.edu

Hibbing Community College

Law Enforcement Program 2900 East Beltline Hibbing, MN 55746 www.hibbing.edu

- Academic and Skills component
- A.A.S. degree

Steve Lorenz, Coordinator

Tel (218) 262-7258 Fax (218) 263-2991

Email stevelorenz@hibbing.edu

Leech Lake Tribal College

P.O. Box 180 6945 Littlewolf Road NW Cass Lake, MN 56633 www.lltc.org

- Academic component
- A.A.S. degree

Steve Hagenah, Coordinator

Tel (218) 335-4245 Fax (218) 335-4217

Email steven.hagenah@lltc.edu

Hennepin Technical College

Law Enforcement & Criminal Justice Education Center 9110 Brooklyn Blvd.
Brooklyn Park, MN 55445-2410

www.hennepintech.edu

- Academic and Skills component
- A.S. degree

Mylan Masson, Coordinator

Tel (763) 657-3700

Email mmasson@hennepintech.edu
(Coordinator Masson also manages the peace officer education for Century College, Inver Hills Comm. College, Minneapolis Comm. & Technical College, North Hennepin Comm. College and Normandale Comm. College)

Inver Hills Community College

Professional Peace Officer Education Program 2500 East 80th Street Inver Grove Heights, MN 55076 www.inverhills.com

- Academic component
- Skills Component offered through contract with Hennepin Technical College

Michael Server, Coordinator

Tel (651) 450-3446 Fax (651) 450-3316

Email mserver@inverhills.edu

This college is part of the Metro Area College Consortium. For information, contact the consortium's law enforcement coordinator Mylan Masson at (763) 657-3700 or

Email mmasson@hennepintech.edu

Metropolitan State University

School of Law Enforcement & Criminal Justice 9110 Brooklyn Boulevard Brooklyn Park, MN 55445 www.metrostate.edu

- Academic component
- Skills Component offered on-site through contract with Hennepin Technical College
- B.A. degree

Everett Doolittle, Coordinator

Tel (763) 657-3754 Fax (763) 657-3799

Email Everett.doolittle@metrostate.edu

Minneapolis Community & Technical College

Criminal Justice Studies 1501 Hennepin Avenue Minneapolis, MN 55403

- Academic component
- Skills component offered through contract with Hennepin Technical College

Mike Smith, Coordinator Tel (651) 659-6456

Email Mike.Smith@minneapolis.edu
This college is part of the Metro Area College
Consortium. For information, contact the
consortium's law enforcement coordinator Mylan
Masson at (763) 657-3700 or
Email mmasson@hennepintech.edu

Minnesota State Community & Technical College

Criminal Justice Department 1900 28th Ave. So. Moorhead, MN 56560 www.minnesota.edu

- Academic component
- A.S. or A.A. degree

Dave Andersen, Coordinator

Tel (218) 299-6538 Fax (218) 299-6810

Email <u>dave.andersen@minnesota.edu</u>

Minnesota State University, Mankato

Dept. of Political Science / Law Enforcement 109 Morris Hall Mankato, MN 56001 www.mnsu.edu

- Academic component
- Skills Component offered on-site through contract with Hibbing Community College
- B.A. or B.S. degree
 Colleen Clarke, Coordinator
 Tel (507) 389-1377
 Fax (507) 389-6377

Email colleen.clarke@mnsu.edu

Minnesota State University, Moorhead

Dept. of Sociology and Criminal Justice 102 H Lommen Hall Moorhead, MN 56563 www.mnstate.edu/scj

- Academic component
- B.A. degree

Joel Powell, Coordinator Tel (218) 477-2040 Fax (218) 477-2593 Email powell@mnstate.edu

Minnesota West Community & Technical College – Worthington Campus

Law Enforcement Program 1450 Collegeway Worthington, MN 56187 www.mnwest.edu

- Academic component
- Skills Component offered on-site through contract with Hibbing Community College
- A.S. or A.A. degree
 Mark Holden. Coordinator

Tel (507) 372-3400 or (800) 657-3966

Fax (507) 372-5801

Email mark.holden@mnwest.edu

Normandale Community College

Bloomington, MN
This college is part of the Metro Area College
Consortium. For information, contact the
consortium's law enforcement coordinator Mylan
Masson at (763) 657-3700 or
Email mmasson@hennepintech.edu

North Hennepin Community College

Brooklyn Park, MN

This college is part of the Metro Area College Consortium. For information, contact the consortium's law enforcement coordinator Mylan Masson at (763) 657-3700 or

Email mmasson@hennepintech.edu

Northland Community & Technical College

Criminal Justice Program
1101 Highway 1 East
Thief River Falls, MN 56701
www.northlandcollege.edu

Academic and Skills component

A.S. or A.A. degree
 Jim Jesme, Coordinator
 Tel (218) 683-8690
 Fax (218) 683-8980

Email <u>james.jesme@northlandcollege.edu</u>

Northwestern College

Professional Peace Officer Education Program 3003 Snelling Avenue North

St. Paul, MN 55113

www.nwc.edu

Academic component

■ B.A. or B.S. degree

Ghlee Hanson, Coordinator

Tel (651) 286-7472 Fax (651) 628-3439 Email <u>gjhanson@nwc.edu</u>

Rasmussen College

School of Justice Studies 3500 Federal Drive Eagan, MN 55122 www.rasmussen.edu

Academic and Skills components

A.A.S. or B.S. degree

Matt Petz, Coordinator Tel (952) 830-3865 Fax (952) 545-6564

Email <u>Matthew.Petz@rasmussen.edu</u>

Courses also offered at campuses in St. Cloud, Mankato, Brooklyn Park, Blaine, Bloomington, Lake Elmo, and Moorhead, MN.

Ridgewater College

Law Enforcement / Criminal Justice Program 2101 15th Avenue NW Willmar, MN 56201 www.ridgewater.edu

- Academic component classroom & on-line
- A.A. or A.A.S. degree
 Mike Kutzke, Coordinator
 Tel (320) 222-7535
 Fax (320) 222-7526

Email mike.kutzke@ridgewater.edu

Riverland Community College

Austin, MN

The academic component of the professional peace officer education is offered at Riverland Community College in Austin, Minnesota through Rochester Community College. For information contact the law enforcement coordinator at Rochester Community College.

Rochester Community & Technical College

Law Enforcement Program 851 – 30th Avenue SE Rochester, MN 55904 www.roch.edu/rctc

- Academic and Skills component
- A.A.S. or A.S. degree
 Harry R. Kerr, Coordinator
 Tel (507) 280-3194
 Email harry.kerr@roch.edu

Courses also offered off-site at Riverland CC (Austin, MN)

Saint Mary's University of Minnesota

Social Science Department X1513 700 Terrace Heights, Winona, MN 55987 www.smumn.edu

- Academic component
- B.A. degree

Tricia Klosky, Coordinator Tel (507) 457-6677 Fax (507) 457-1633

Email TKLOSKY@smumn.edu

St. Cloud State University

Department of Criminal Justice 257 Stewart Hall St. Cloud, MN 56301-4498

www.stcloudstate.edu/criminaljustice/

- Academic component classroom & on-line
- B.A. degree
- Skills Component offered on-site through contract with Alexandria Technical College

Miles J. Heckendorn III, Coordinator

Tel (320) 308-2038 Fax (320) 308-3906

Email miheckendorn@stcloudstate.edu

University of Minnesota - Crookston

Criminal Justice

Aviation/Natural Resources Law Enforcement

Selvig 221

Crookston, MN 56716

www.crk.umn.edu

- Academic component
- B.S. degree

David Seyfried, Coordinator

Tel (218) 281-8370 Fax (218) 281-8040 Email seyfried@umn.edu

University of St. Thomas

Department of Sociology & Criminal Justice Mail Number 5021 St. Paul, MN 55105 www.stthomas.edu

- Academic component
- B.A. degree

Tanya Gladney, Coordinator

Tel (651) 962-5638 Fax (651) 962-5682

Email tgladney@stthomas.edu

Vermilion Community College

Criminal Justice / Law Enforcement Program 1900 East Camp Street

Ely, MN 55731

- www.vcc.edu
- Academic and Skills component
- A.S. or A.A.S. degree Steve Lorenz, Coordinator Tel (218) 969-1197

Fax (218) 263-2991

Email stevelorenz@hibbing.edu

Winona State University

Department of Sociology / Social Work 228 Minne Hall Winona, MN 55987 www.winona.edu

- Academic component
- B.S. degree

Jim Parlow, Coordinator Tel (507) 457-5564 Fax (507) 457-5086

Email JParlow@winona.edu

Continuing Education

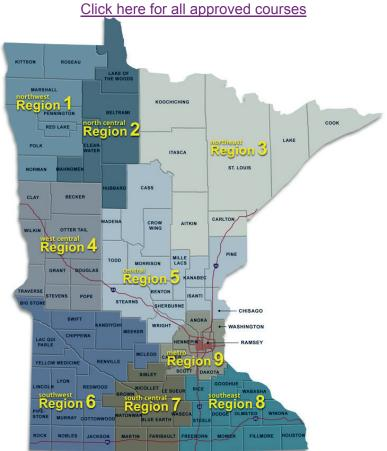
Every licensed peace officer and part-time peace officer must complete a minimum of forty-eight hours of continuing education within the three-year licensing period in order to maintain and renew their license. Active peace officers and part-time peace officers must complete use of force training every year and an eight hour course in emergency vehicle operations and in the conduct of police pursuit every five years. It is the officer's discretion which law enforcement related courses they complete to satisfy the remainder of the required forty-eight hours. Inactive officers are not required to complete mandated training, however are required to have forty-eight hours of law enforcement training.

To gain POST-approval for continuing education courses, sponsors submit an application outlining the course content and instructor qualifications. To be accepted for continuing education training credit, the course must be law enforcement-related, promote professional peace officer competence, and be related to the knowledge, skills and abilities necessary to perform peace officer duties.

When the course is approved the sponsor can request the course be advertised on the POST Board website. The approved course list is updated weekly and divided into nine regions across the state for ease of locating training in a specific area (see below).

Continuing Education Courses for Law EnforcementClick a number on the map for approved courses in that region

Click here for statewide or out-of-state approved courses



Continuing Education Accredited Sponsor Directory

A & S Training

P.O. Box 131232 St. Paul, MN 55113

Airport Police Department

Training Division
Minneapolis/St. Paul International Airport
St. Paul. MN 55111

Alexandria Technical College

1601 Jefferson Street Alexandria, MN 56308

MN Bureau of Criminal Apprehension (BCA)

Training Division 1430 Maryland Avenue East St. Paul, MN 55106

Bloomington Police Department

1800 W. Old Shakopee Road Bloomington, MN 55431

Central Lakes College

Criminal Justice Department 501 West College Drive Brainerd, MN 56401

Centurion Skills, Inc.

201 Carriage Lane Burnsville, MN 55306

Century College

3300 Century Avenue White Bear Lake, MN 55110

Dakota County Technical College

1300 East 145th Street Rosemount, MN 55068

Hennepin County Sheriff's Office

Training Division
Room 6, Courthouse
350 South 5th Street
Minneapolis, MN 55415

Hibbing Community College

2900 East Beltline Hibbing, MN 55746 Law Enforcement & Criminal Justice

Education Center

9110 Brooklyn Blvd. Brooklyn Park, MN 55445

Metropolitan State University

9110 Brooklyn Blvd. Brooklyn Park, MN 55445

Minneapolis Police Department

350 South 5th Street, Room 130 Minneapolis. MN 55415

Minnesota Chiefs of Police Association

1951 Woodlane Drive Woodbury, MN 55125

Minnesota Department of Natural

Resources

15011 Highway 115 Little Falls, MN 56345

Minnesota Sheriffs Association

1951 Woodlane Drive, Suite 200 Woodbury, MN 55125

Minnesota State Patrol

Training Center 1900 East County Road I New Brighton, MN 55126

MN West Community & Technical College

1593 – 11th Avenue Granite Falls, MN 56241

North Memorial EMS Education

3500 France Avenue North, Suite 103 Robbinsdale, MN 55422

Northland Community & Technical College

CTCE/NRT, Highway 1 East Thief River Falls, MN 56701

Plymouth Police Department

3400 Plymouth Blvd. Plymouth, MN 55447

Ramsey County Sheriff's Office

425 Grove Street St. Paul, MN 55101

South Central Technical College

1920 Lee Boulevard North Mankato, MN 56003

South Metro Public Safety Training Facility

7525 Braemar Boulevard Edina, MN 55439

St. Paul Police Department

Training Unit 367 Grove Street St. Paul, MN 55101

Streich DeMars, Inc.

13552 Narcissus Street N. Andover, MN 55304

Upper Midwest Community Policing Institute

1951 Woodlane Drive Woodbury, MN 55125

Washington County Attorney's Office

14949 62nd Street North Stillwater, MN 55082

Western Area City/County Cooperative

4B East Drive, Suite 205 Fergus Falls, MN 56537

Continuing Education Expenditures

To qualify for reimbursement, law enforcement agencies must submit their continuing education expenses to the POST Board. Agencies are asked to list their actual costs although reimbursement is no more than the per-officer share or the amount expended on training.

maintenance. The costs do not include expenses paid for by officers themselves, membership dues to training association, training officer or support staff salaries, or expenditures from state agencies. The table below reflects the continuing education expenditures submitted to POST over the past sixteen years. The categories of continuing education expenditures are cost of course, officer's salary while in training, lodging and meals per diem, transportation to and from course, fees paid to training organization, and other costs including facility rental and training vehicle

| Fiscal Year | Course | Salary | Lodging/ Meals | Transportation | Organization Fees | Other | Total |
|-------------|--------------|---------------|-------------------|----------------|----------------------|--------------|---------------|
| 2012 | \$5,312,768 | \$18,490,205 | \$883,307 | \$518,409 | \$426,856 | \$366,644 | \$25,998,148 |
| 2011 | \$4,992,583 | \$16,867,985 | \$ 717,499 | \$396,344 | \$410,238 | \$ 313,327 | \$ 23,697,978 |
| 2010 | \$4,096,655 | \$16,541,260 | \$ 741,822 | \$454,191 | \$392,281 | \$ 330,492 | \$ 22,556,703 |
| 2009 | \$ 5,054,140 | \$16,656,105 | \$ 976,797 | \$ 562,771 | \$423,955 | \$ 288,940 | \$ 23,964,692 |
| 2008 | \$ 5,231,240 | \$ 16,674,735 | \$ 1,153,504 | \$ 584,213 | \$410,764 | \$ 557,287 | \$ 24,611,741 |
| 2007 | \$ 4,958.998 | \$ 15,250,323 | \$ 1,126,519 | \$ 537,264 | \$371,769 | \$ 729,092 | \$ 22,973,956 |
| 2006 | \$ 4,446,870 | \$ 14,325,878 | \$ 1,079,851 | \$ 478,206 | \$ 201,728 | \$ 281,622 | \$ 20,814,156 |
| 2005 | \$ 3,862,976 | \$ 18,006,431 | \$ 887,821 | \$ 373,961 | \$ 256,111 | \$ 370,882 | \$ 23,758,181 |
| 2004 | \$ 3,423,921 | \$ 11,132,058 | \$ 671,657 | \$ 304,162 | \$ 208,222 | \$ 175,806 | \$ 15,915,826 |
| 2003 | \$ 3,519,196 | \$ 10,181,965 | \$ 757,386 | \$ 303,242 | \$ 262,953 | \$ 267,011 | \$ 15,291,753 |
| 2002 | \$ 3,003,278 | \$ 10,651,714 | \$ 967,014 | \$ 373,985 | \$ 230,279 | \$ 487,523 | \$ 15,713,793 |
| 2001 | \$ 3,073,155 | \$ 10,466,631 | \$ 983,520 | \$ 438,987 | \$ 250,267 | \$ 535,744 | \$ 15,748,304 |
| 2000 | \$ 2,839,601 | \$ 9,689,401 | \$ 877,437 | \$ 354,993 | \$ 220,250 | \$ 539,771 | \$ 14,521,453 |
| 1999 | \$ 2,478,032 | \$ 9,062,264 | \$ 857,223 | \$ 312,067 | \$ 349,373 | \$ 1,274,087 | \$ 14,333,046 |
| 1998 | \$ 2,227,774 | \$ 8,793,274 | \$ 811,689 | \$ 285,785 | \$ 327,052 | \$ 1,898,899 | \$ 14,344,474 |
| 1997 | \$ 2,112,040 | \$ 8,749,130 | \$ 735,444 | \$ 281,896 | \$ 207,632 | \$ 1,745,505 | \$ 13,831,646 |

Reimbursement

Over seventy-five percent of the POST Board's budget is distributed each year to local units of government. The payment is a partial reimbursement to the law enforcement agency for costs of continuing education for their officers. POST's reimbursement account is funded by a surcharge on criminal and traffic violations and fees collected for the reinstatement of a driver's license in non-DWI related instances (suspension for failure to appear or unpaid fines). Although the law (Minn. Stat. 357.021, subds 6. and 7.) dictates the percentage of the surcharge the Board is to receive, the legislature has the prerogative to set the Board's budget.

The reimbursement rate is calculated based on the total amount allocated by the legislature divided by the number of eligible officers. A law enforcement agency is able to request reimbursement for training costs if an officer has been employed for eight months. To receive a reimbursement, a law enforcement agency must submit an application detailing the costs of continuing education and a list of all eligible officers.

The per-officer share varies from year to year depending on the number of eligible officers submitted by agencies for reimbursement and the account amount. The table below shows the per-officer share for the past eighteen years.

| Fiscal Year | Reimbursement Account Total | Eligible Officers | Per-Officer Share | Per-Officer Share Increase / (Decrease) |
|-------------|--------------------------------|----------------------|-------------------|--|
| 2012 | \$2,985,930 | 8999 | \$332.09 | (\$46.64) |
| 2011 | \$3,418,656 | 9056 | \$378.73 | \$20.23 |
| 2010 | \$3,301,853 | 9221 | \$358.50 | (\$37.91) |
| 2009 | \$3,658,148 | 9183 | \$396.41 | (\$4.13) |
| 2008 | \$ 3,610,510 | 9026 | \$ 400.54 | (\$1.44) |
| 2007 | \$ 3,531,464 | 8799 | \$ 401.98 | \$40.23 |
| 2006 | \$ 3,093,710 | 8567 | \$ 361.75 | \$9.26 |
| 2005 | \$ 2,918,265 | 8285 | \$ 352.49 | (\$5.62) |
| 2004 | \$ 2,909,000 | 8134 | \$ 358.11 | (\$65.83) |
| 2003 | \$ 3,457,461 | 8175 | \$ 423.94 | (\$0.28) |
| 2002 | \$ 3,450,000 | 8163 | \$ 424.22 | \$4.89 |
| 2001 | \$ 3,332,600 | 7971 | \$ 419.33 | \$11.18 |
| 2000 | \$ 3,189,250 | 7839 | \$ 408.15 | \$78.94 |
| 1999 | \$ 2,455,155 | 7466 | \$ 329.21 | \$12.71 |
| 1998 | \$ 2,341,741 | 7406 | \$ 316.50 | (\$1.51) |
| 1997 | \$ 2,300,000 | 7247 | \$ 318.01 | (\$4.42) |
| 1996 | \$ 2,300,000 | 7149 | \$ 322.43 | (\$2.19) |
| 1995 | \$ 2,216,461 | 6850 | \$ 324.62 | (\$3.78) |

Reimbursement by Law Enforcement Agency

In 2012, 407 local units of government were reimbursed for continuing education expenses. Generally, the reimbursement rate is almost a third of an agency's cost for providing officer training.

| Agency Name | Eligible Officers | Agency's Continuing Education Expenditures | Reimbursement Amount to Agency from POST | Percentage of Continuing Education Expenses Reimbursed |
|-------------------|----------------------|---|---|--|
| Aitkin Co. SO | 17 | \$38,720.00 | \$5,645.53 | 14.58% |
| Anoka Co. SO | 129 | \$266,877.30 | \$42,839.58 | 16.05% |
| Becker Co. SO | 41 | \$39,330.98 | \$13,615.68 | 34.62% |
| Beltrami SO | 34 | \$134,452.00 | \$11,291.05 | 8.40% |
| Benton Co. SO | 26 | \$49,189.69 | \$8,634.33 | 17.55% |
| Big Stone Co. SO | 6 | \$6,100.09 | \$1,992.54 | 32.66% |
| Blue Earth Co. SO | 27 | \$80,013.00 | \$8,966.42 | 11.21% |
| Brown Co. SO | 20 | \$13,015.98 | \$6,641.79 | 51.03% |
| Carlton Co. SO | 25 | \$60,082.65 | \$8,302.24 | 13.82% |
| Carver Co. SO | 68 | \$197,703.74 | \$22,582.10 | 11.42% |
| Cass Co. SO | 41 | \$91,008.98 | \$13,615.68 | 14.96% |
| Chippewa Co. SO | 10 | \$13,972.11 | \$3,320.90 | 23.77% |
| Chisago Co. SO | 37 | \$95,134.25 | \$12,287.32 | 12.92% |
| Clay Co. SO | 45 | \$65,695.00 | \$14,944.04 | 22.75% |
| Clearwater Co. SO | 14 | \$20,144.03 | \$4,649.26 | 23.08% |
| Cook Co. SO | 14 | \$43,354.71 | \$4,649.26 | 10.72% |
| Cottonwood Co. SO | 9 | \$5,638.57 | \$2,988.81 | 53.01% |
| Crow Wing Co. SO | 40 | \$245,788.00 | \$13,283.59 | 5.40% |
| Dakota Co. SO | 87 | \$269,055.38 | \$28,891.81 | 10.74% |
| Dodge Co. SO | 28 | \$60,092.00 | \$9,298.51 | 15.47% |
| Douglas Co. SO | 33 | \$100,598.00 | \$10,958.96 | 10.89% |
| Faribault Co. SO | 15 | \$28,751.25 | \$4,981.35 | 17.33% |
| Fillmore Co. SO | 20 | \$68,223.05 | \$6,641.79 | 9.74% |
| Freeborn Co. SO | 27 | \$40,676.73 | \$8,966.42 | 22.04% |
| Goodhue Co. SO | 44 | \$33,133.00 | \$14,611.95 | 44.10% |
| Grant Co. SO | 8 | \$30,946.20 | \$2,656.72 | 8.58% |
| Hennepin Co. SO | 327 | \$1,041,845.95 | \$108,593.34 | 10.42% |
| Houston Co. SO | 12 | \$11,219.67 | \$3,985.08 | 35.52% |
| Hubbard Co. SO | 23 | \$38,358.42 | \$7,638.06 | 19.91% |
| Isanti Co. SO | 20 | \$64,041.96 | \$6,641.79 | 10.37% |
| Itasca Co. SO | 58 | \$95,371.12 | \$19,261.20 | 20.20% |
| Jackson Co. SO | 15 | \$35,375.01 | \$4,981.35 | 14.08% |

| Kanabec Co. SO | 21 | \$32,914.82 | \$6,973.88 | 21.19% |
|----------------------|-----|--------------|-------------|--------|
| Kandiyohi Co. SO | 33 | \$25,010.63 | \$10,958.96 | 43.82% |
| Kittson Co. SO | 6 | \$7,608.37 | \$1,992.54 | 26.19% |
| Koochiching Co. SO | 14 | \$15,329.46 | \$4,649.26 | 30.33% |
| Lac Qui Parle Co. SO | 5 | \$16,028.39 | \$1,660.45 | 10.36% |
| Lake Co. SO | 16 | \$35,889.49 | \$5,313.44 | 14.80% |
| Lake of Woods Co. SO | 5 | \$7,104.30 | \$1,660.45 | 23.37% |
| Le Sueur Co. SO | 19 | \$32,492.31 | \$6,309.71 | 19.42% |
| Lincoln Co. SO | 6 | \$7,948.17 | \$1,992.54 | 25.07% |
| Lyon Co. SO | 12 | \$18,135.31 | \$3,985.08 | 21.97% |
| Mahnomen Co. SO | 12 | \$18,844.39 | \$3,985.08 | 21.15% |
| Marshall Co. SO | 12 | \$13,285.71 | \$3,985.08 | 30.00% |
| Martin Co. SO | 14 | \$40,690.85 | \$4,649.26 | 11.43% |
| McLeod Co. SO | 27 | \$100,872.67 | \$8,966.42 | 8.89% |
| Meeker Co. SO | 29 | \$30,371.00 | \$9,630.60 | 31.71% |
| Mille Lacs Co. SO | 25 | \$49,091.84 | \$8,302.24 | 16.91% |
| Morrison Co. SO | 22 | \$59,263.01 | \$7,305.97 | 12.33% |
| Mower Co. SO | 20 | \$31,481.80 | \$6,641.79 | 21.10% |
| Murray Co. SO | 10 | \$26,265.00 | \$3,320.90 | 12.64% |
| Nicollet Co. SO | 12 | \$33,284.26 | \$3,985.08 | 11.97% |
| Nobles Co. SO | 15 | \$26,529.05 | \$4,981.35 | 18.78% |
| Norman Co. SO | 5 | \$9,812.44 | \$1,660.45 | 16.92% |
| Olmsted Co. SO | 80 | \$157,563.00 | \$26,567.18 | 16.86% |
| Otter Tail Co. SO | 31 | \$59,587.58 | \$10,294.78 | 17.28% |
| Pennington Co. SO | 11 | \$17,872.12 | \$3,652.99 | 20.44% |
| Pine Co. SO | 32 | \$38,927.02 | \$10,626.87 | 27.30% |
| Pipestone Co. SO | 12 | \$11,144.28 | \$3,985.08 | 35.76% |
| Polk Co. SO | 24 | \$71,066.20 | \$7,970.15 | 11.22% |
| Pope Co. SO | 10 | \$28,499.80 | \$3,320.90 | 11.65% |
| Ramsey Co. SO | 228 | \$340,574.40 | \$75,716.46 | 22.23% |
| Red Lake Co. SO | 8 | \$24,068.76 | \$2,656.72 | 11.04% |
| Redwood Co. SO | 12 | \$37,218.33 | \$3,985.08 | 10.71% |
| Renville Co. SO | 9 | \$19,660.45 | \$2,988.81 | 15.20% |
| Rice Co. SO | 26 | \$63,185.25 | \$8,634.33 | 13.67% |
| Rock Co. SO | 10 | \$11,541.40 | \$3,320.90 | 28.77% |
| Roseau Co. SO | 12 | \$24,313.09 | \$3,985.08 | 16.39% |
| Scott Co. SO | 48 | \$92,413.00 | \$15,940.31 | 17.25% |
| Sherburne Co. SO | 79 | \$75,485.08 | \$26,235.09 | 34.76% |
| Sibley Co. SO | 11 | \$14,698.22 | \$3,652.99 | 24.85% |
| St. Louis Co. SO | 108 | \$428,535.70 | \$35,865.69 | 8.37% |
| Stearns Co. SO | 63 | \$93,125.44 | \$20,921.65 | 22.47% |
| Steele Co. SO | 20 | \$73,178.62 | \$6,641.79 | 9.08% |
| Stevens Co. SO | 8 | \$27,716.00 | \$2,656.72 | 9.59% |

| Swift Co. SO | 11 | \$17,565.20 | \$3,652.99 | 20.80% |
|------------------------|-----|--------------|-------------|---------|
| Todd Co. SO | 20 | \$30,170.05 | \$6,641.79 | 22.01% |
| Traverse Co. SO | 6 | \$12,278.29 | \$1,992.54 | 16.23% |
| Wabasha Co. SO | 16 | \$23,374.86 | \$5,313.44 | 22.73% |
| Wadena Co. SO | 8 | \$12,178.96 | \$2,656.72 | 21.81% |
| Waseca Co. SO | 12 | \$28,183.48 | \$3,985.08 | 14.14% |
| Washington Co. SO | 89 | \$376,747.27 | \$29,555.99 | 7.85% |
| Watonwan Co. SO | 7 | \$15,172.62 | \$2,324.63 | 15.32% |
| Wilkin Co. SO | 6 | \$6,422.95 | \$1,992.54 | 31.02% |
| Winona Co. SO | 20 | \$13,676.87 | \$6,641.79 | 48.56% |
| Wright Co. SO | 137 | \$179,449.94 | \$45,496.29 | 25.35% |
| Yellow Medicine Co. SO | 8 | \$14,260.79 | \$2,656.72 | 18.63% |
| Ada PD | 4 | \$18,317.00 | \$1,328.36 | 7.25% |
| Adams PD | 3 | \$1,794.34 | \$996.27 | 55.52% |
| Adrian PD | 3 | \$3,593.00 | \$996.27 | 27.73% |
| Aitkin PD | 6 | \$9,622.36 | \$1,992.54 | 20.71% |
| Akeley PD | 1 | \$1,874.08 | \$332.09 | 17.72% |
| Albany PD | 6 | \$13,172.00 | \$1,992.54 | 15.13% |
| Albert Lea PD | 28 | \$96,644.10 | \$9,298.51 | 9.62% |
| Alden PD | 1 | \$1,150.00 | \$332.09 | 28.88% |
| Alexandria PD | 20 | \$40,003.77 | \$6,641.79 | 16.60% |
| Amboy/Vernon Center PD | 2 | \$4,600.19 | \$664.18 | 14.44% |
| Annandale PD | 8 | \$13,360.00 | \$2,656.72 | 19.89% |
| Anoka PD | 26 | \$67,102.00 | \$8,634.33 | 12.87% |
| Apple Valley PD | 47 | \$229,116.00 | \$15,608.22 | 6.81% |
| Appleton PD | 4 | \$17,256.11 | \$1,328.36 | 7.70% |
| Arlington PD | 6 | \$6,000.00 | \$1,992.54 | 33.21% |
| Ashby PD | 2 | \$4,800.57 | \$664.18 | 13.84% |
| Atwater PD | 4 | \$1,034.33 | \$1,034.33 | 100.00% |
| Austin PD | 31 | \$99,894.00 | \$10,294.78 | 10.31% |
| Avon PD | 3 | \$9,021.51 | \$996.27 | 11.04% |
| Babbitt PD | 4 | \$5,202.08 | \$1,328.36 | 25.54% |
| Bagley PD | 3 | \$2,553.92 | \$996.27 | 39.01% |
| Barnesville PD | 5 | \$6,842.00 | \$1,660.45 | 24.27% |
| Baudette PD | 2 | \$4,933.00 | \$664.18 | 13.46% |
| Baxter PD | 13 | \$29,710.01 | \$4,317.17 | 14.53% |
| Bayport PD | 10 | \$18,100.63 | \$3,320.90 | 18.35% |
| Becker PD | 9 | \$17,991.37 | \$2,988.81 | 16.61% |
| Belgrade PD | 4 | \$1,615.09 | \$1,328.36 | 82.25% |
| Belle Plaine PD | 12 | \$27,454.98 | \$3,985.08 | 14.51% |
| Bemidji PD | 25 | \$94,217.16 | \$8,302.24 | 8.81% |
| Benson PD | 6 | \$20,749.41 | \$1,992.54 | 9.60% |
| Big Lake PD | 11 | \$27,023.54 | \$3,652.99 | 13.52% |

| Blackduck PD | 2 | \$2,968.20 | \$664.18 | 22.38% |
|---------------------|-----|--------------|-------------|---------|
| Blaine PD | 58 | \$348,298.00 | \$19,261.20 | 5.53% |
| BloomingPrairie PD | 5 | \$4,768.96 | \$1,660.45 | 34.82% |
| Bloomington PD | 108 | \$923,095.20 | \$35,865.69 | 3.89% |
| Blue Earth PD | 6 | \$8,773.13 | \$1,992.54 | 22.71% |
| Bovey PD | 4 | \$1,730.00 | \$1,328.36 | 76.78% |
| Braham PD | 4 | \$4,339.99 | \$1,328.36 | 30.61% |
| Brainerd PD | 20 | \$71,965.54 | \$6,641.79 | 9.23% |
| Breckenridge PD | 8 | \$18,923.92 | \$2,656.72 | 14.04% |
| Breezy Point PD | 7 | \$7,914.22 | \$2,324.63 | 29.37% |
| Breitung PD | 5 | \$6,607.97 | \$1,660.45 | 25.13% |
| Brooklyn Center PD | 48 | \$81,967.20 | \$15,940.31 | 19.45% |
| Brooklyn Park PD | 105 | \$247,061.00 | \$34,869.42 | 14.11% |
| Brownsdale PD | 1 | \$1,129.81 | \$332.09 | 29.39% |
| Brownton PD | 3 | \$3,450.87 | \$996.27 | 28.87% |
| Buffalo Lake PD | 7 | \$1,530.00 | \$1,530.00 | 100.00% |
| Buffalo PD | 17 | \$32,227.00 | \$5,645.53 | 17.52% |
| Burnsville PD | 73 | \$377,385.60 | \$24,242.55 | 6.42% |
| Caledonia PD | 6 | \$8,888.49 | \$1,992.54 | 22.42% |
| Cambridge PD | 12 | \$17,309.30 | \$3,985.08 | 23.02% |
| Canby PD | 3 | \$2,213.62 | \$996.27 | 45.01% |
| Cannon Falls PD | 8 | \$17,987.00 | \$2,656.72 | 14.77% |
| Centennial Lakes PD | 16 | \$59,134.94 | \$5,313.44 | 8.99% |
| Champlin PD | 25 | \$102,508.39 | \$8,302.24 | 8.10% |
| Chaska PD | 24 | \$48,052.25 | \$7,970.15 | 16.59% |
| Chisholm PD | 9 | \$10,220.25 | \$2,988.81 | 29.24% |
| Clara City PD | 1 | \$1,017.03 | \$332.09 | 32.65% |
| Clearbrook PD | 3 | \$1,646.00 | \$996.27 | 60.53% |
| Cleveland PD | 4 | \$3,905.00 | \$1,328.36 | 34.02% |
| Cloquet PD | 19 | \$43,578.61 | \$6,309.71 | 14.48% |
| Cold Spring PD | 11 | \$11,449.16 | \$3,652.99 | 31.91% |
| Coleraine PD | 5 | \$5,307.34 | \$1,660.45 | 31.29% |
| Columbia Heights PD | 27 | \$82,705.00 | \$8,966.42 | 10.84% |
| Comfrey PD | 1 | \$246.00 | \$246.00 | 100.00% |
| Coon Rapids PD | 59 | \$249,909.10 | \$19,593.29 | 7.84% |
| Corcoran PD | 10 | \$29,376.03 | \$3,320.90 | 11.30% |
| Cosmos PD | 1 | \$3,135.18 | \$332.09 | 10.59% |
| Cottage Grove PD | 39 | \$298,005.48 | \$12,951.50 | 4.35% |
| Crookston PD | 15 | \$26,119.00 | \$4,981.35 | 19.07% |
| Crosby PD | 9 | \$22,147.32 | \$2,988.81 | 13.50% |
| Crosslake PD | 6 | \$14,073.85 | \$1,992.54 | 14.16% |
| Crystal PD | 30 | \$109,013.22 | \$9,962.69 | 9.14% |
| Danube PD | 5 | \$4,052.15 | \$1,660.45 | 40.98% |

| Dawson PD | 3 | \$1,779.20 | \$996.27 | 56.00% |
|---------------------|-----|--------------|-------------|---------|
| Dayton PD | 6 | \$10,451.00 | \$1,992.54 | 19.07% |
| Deephaven PD | 6 | \$17,089.41 | \$1,992.54 | 11.66% |
| Deer River PD | 8 | \$7,892.00 | \$2,656.72 | 33.66% |
| Deerwood PD | 2 | \$1,890.65 | \$664.18 | 35.13% |
| Detroit Lakes PD | 14 | \$20,081.00 | \$4,649.26 | 23.15% |
| Dilworth PD | 6 | \$11,146.51 | \$1,992.54 | 17.88% |
| Duluth PD | 139 | \$218,792.41 | \$46,160.47 | 21.10% |
| Duluth Township PD | 1 | \$92.00 | \$92.00 | 100.00% |
| Dundas PD | 2 | \$5,004.41 | \$664.18 | 13.27% |
| Eagan PD | 69 | \$263,345.63 | \$22,914.19 | 8.70% |
| Eagle Bend PD | 1 | \$1,282.11 | \$332.09 | 25.90% |
| Eagle Lake PD | 5 | \$4,595.99 | \$1,660.45 | 36.13% |
| East Grand Forks PD | 19 | \$46,518.02 | \$6,309.71 | 13.56% |
| Eden Prairie PD | 64 | \$286,702.80 | \$21,253.74 | 7.41% |
| Eden Valley PD | 2 | \$1,709.44 | \$664.18 | 38.85% |
| Edina PD | 48 | \$281,773.67 | \$15,940.31 | 5.66% |
| Elbow Lake PD | 2 | \$3,470.20 | \$664.18 | 19.14% |
| Elk River | 30 | \$93,237.58 | \$9,962.69 | 10.69% |
| Elko New Market PD | 2 | \$5,961.00 | \$664.18 | 11.14% |
| Ely PD | 8 | \$8,421.59 | \$2,656.72 | 31.55% |
| Emily PD | 4 | \$2,865.00 | \$1,328.36 | 46.37% |
| Eveleth PD | 9 | \$8,918.58 | \$2,988.81 | 33.51% |
| Fairfax PD | 4 | \$6,016.19 | \$1,328.36 | 22.08% |
| Fairmont PD | 17 | \$41,224.26 | \$5,645.53 | 13.69% |
| Faribault PD | 28 | \$111,313.71 | \$9,298.51 | 8.35% |
| Farmington PD | 25 | \$131,608.00 | \$8,302.24 | 6.31% |
| Fayal Township PD | 1 | \$514.00 | \$332.09 | 64.61% |
| Fergus Falls PD | 21 | \$49,597.06 | \$6,973.88 | 14.06% |
| Fisher PD | 2 | \$1,095.00 | \$664.18 | 60.66% |
| Floodwood PD | 3 | \$5,227.51 | \$996.27 | 19.06% |
| Forest Lake PD | 23 | \$99,617.87 | \$7,638.06 | 7.67% |
| Franklin PD | 1 | \$2,219.00 | \$332.09 | 14.97% |
| Fridley PD | 37 | \$87,611.26 | \$12,287.32 | 14.02% |
| Fulda PD | 3 | \$1,054.20 | \$996.27 | 94.50% |
| Gibbon PD | 2 | \$1,908.90 | \$664.18 | 34.79% |
| Gilbert PD | 6 | \$3,259.24 | \$1,992.54 | 61.14% |
| Glencoe PD | 10 | \$19,226.84 | \$3,320.90 | 17.27% |
| Glenwood PD | 4 | \$9,344.17 | \$1,328.36 | 14.22% |
| Glyndon PD | 4 | \$3,422.41 | \$1,328.36 | 38.81% |
| Golden Valley PD | 30 | \$127,360.72 | \$9,962.69 | 7.82% |
| Goodhue PD | 2 | \$1,713.86 | \$664.18 | 38.75% |
| Goodview PD | 13 | \$5,996.45 | \$4,317.17 | 72.00% |

| Grand Meadow PD | 5 | \$8,063.90 | \$1,660.45 | 20.59% |
|------------------------|----|--------------|-------------|--------|
| Grand Rapids PD | 19 | \$28,690.37 | \$6,309.71 | 21.99% |
| Granite Falls PD | 7 | \$9,133.00 | \$2,324.63 | 25.45% |
| Greenbush PD | 1 | \$665.26 | \$332.09 | 49.92% |
| Hallock PD | 1 | \$835.93 | \$332.09 | 39.73% |
| Hastings PD | 28 | \$50,489.00 | \$9,298.51 | 18.42% |
| Hawley PD | 7 | \$7,223.60 | \$2,324.63 | 32.18% |
| Hector PD | 2 | \$7,774.94 | \$664.18 | 8.54% |
| Hendrum PD | 1 | \$347.95 | \$332.09 | 95.44% |
| Henning PD | 4 | \$3,854.02 | \$1,328.36 | 34.47% |
| Hermantown PD | 13 | \$57,934.70 | \$4,317.17 | 7.45% |
| Heron Lake PD | 3 | \$1,222.00 | \$996.27 | 81.53% |
| Hibbing PD | 29 | \$53,688.00 | \$9,630.60 | 17.94% |
| Hill City PD | 3 | \$4,570.00 | \$996.27 | 21.80% |
| Hokah PD | 2 | \$1,522.60 | \$664.18 | 43.62% |
| Hopkins PD | 24 | \$155,450.00 | \$7,970.15 | 5.13% |
| Houston PD | 2 | \$799.50 | \$664.18 | 83.07% |
| Howard Lake PD | 5 | \$6,779.15 | \$1,660.45 | 24.49% |
| Hoyt Lakes PD | 7 | \$6,029.18 | \$2,324.63 | 38.56% |
| Hutchinson PD | 22 | \$58,797.86 | \$7,305.97 | 12.43% |
| International Falls PD | 13 | \$21,261.57 | \$4,317.17 | 20.31% |
| Inver Grove Heights PD | 31 | \$45,636.74 | \$10,294.78 | 22.56% |
| Isanti PD | 9 | \$13,289.00 | \$2,988.81 | 22.49% |
| Isle PD | 3 | \$5,130.96 | \$996.27 | 19.42% |
| Ivanhoe PD | 1 | \$1,948.05 | \$332.09 | 17.05% |
| Janesville PD | 6 | \$10,385.00 | \$1,992.54 | 19.19% |
| Jordan PD | 10 | \$25,116.20 | \$3,320.90 | 13.22% |
| Kasson PD | 11 | \$22,418.00 | \$3,652.99 | 16.29% |
| Keewatin PD | 4 | \$2,611.70 | \$1,328.36 | 50.86% |
| Kimball PD | 2 | \$4,346.96 | \$664.18 | 15.28% |
| LaCrescent PD | 9 | \$30,305.64 | \$2,988.81 | 9.86% |
| Lake Benton PD | 1 | \$1,309.07 | \$332.09 | 25.37% |
| Lake City PD | 13 | \$12,937.00 | \$4,317.17 | 33.37% |
| Lake Crystal PD | 2 | \$8,465.09 | \$664.18 | 7.85% |
| Lake Park PD | 1 | \$2,391.62 | \$332.09 | 13.89% |
| Lake Shore PD | 5 | \$4,963.00 | \$1,660.45 | 33.46% |
| Lakefield PD | 4 | \$2,482.50 | \$1,328.36 | 53.51% |
| Lakes Area PD | 12 | \$36,232.25 | \$3,985.08 | 11.00% |
| Lakeville PD | 52 | \$132,139.00 | \$17,268.67 | 13.07% |
| Lamberton PD | 1 | \$4,046.71 | \$332.09 | 8.21% |
| LeCenter PD | 8 | \$3,612.00 | \$2,656.72 | 73.55% |
| LeSueur PD | 7 | \$13,631.55 | \$2,324.63 | 17.05% |
| Lester Prairie PD | 6 | \$7,595.00 | \$1,992.54 | 26.23% |

| Lewiston PD | 2 | \$4,432.92 | \$664.18 | 14.98% |
|--------------------|-----|----------------|--------------|---------|
| Lino Lake PD | 24 | \$72,626.00 | \$7,970.15 | 10.97% |
| Litchfield PD | 9 | \$19,914.92 | \$2,988.81 | 15.01% |
| Little Falls PD | 15 | \$35,679.58 | \$4,981.35 | 13.96% |
| Long Prairie PD | 7 | \$12,849.88 | \$2,324.63 | 18.09% |
| Lonsdale PD | 6 | \$6,566.59 | \$1,992.54 | 30.34% |
| Madelia PD | 4 | \$7,879.43 | \$1,328.36 | 16.86% |
| Madison Lake PD | 3 | \$776.92 | \$776.92 | 100.00% |
| Mankato PD | 54 | \$64,572.94 | \$17,932.85 | 27.77% |
| Maple Grove PD | 62 | \$283,637.39 | \$20,589.56 | 7.26% |
| Mapleton PD | 5 | \$12,293.87 | \$1,660.45 | 13.51% |
| Mapleview/Lyle PD | 1 | \$842.61 | \$332.09 | 39.41% |
| Maplewood PD | 51 | \$200,787.00 | \$16,936.58 | 8.44% |
| Marshall PD | 21 | \$42,344.63 | \$6,973.88 | 16.47% |
| Medina PD | 10 | \$30,250.35 | \$3,320.90 | 10.98% |
| Melrose PD | 7 | \$9,439.67 | \$2,324.63 | 24.63% |
| Mendota Heights PD | 18 | \$118,246.13 | \$5,977.62 | 5.06% |
| Milaca PD | 6 | 13,311.11 | \$1,992.54 | 14.97% |
| Minneapolis PD | 850 | \$3,104,004.10 | \$282,276.28 | 9.09% |
| Minneota PD | 5 | \$9,525.00 | \$1,660.45 | 17.43% |
| Minnesota Lake PD | 3 | \$2,769.20 | \$996.27 | 35.98% |
| Minnetonka PSD | 53 | \$136,683.55 | \$17,600.76 | 12.88% |
| Minnetrista PD | 11 | \$17,821.90 | \$3,652.99 | 20.50% |
| Montevideo PD | 13 | \$18,727.00 | \$4,317.17 | 23.05% |
| Moorhead PD | 50 | \$209,767.00 | \$16,604.49 | 7.92% |
| Moose Lake PD | 5 | \$8,825.00 | \$1,660.45 | 18.82% |
| Morris PD | 8 | \$17,480.00 | \$2,656.72 | 15.20% |
| Morristown PD | 2 | \$1,494.84 | \$664.18 | 44.43% |
| Motley PD | 2 | \$3,204.81 | \$664.18 | 20.72% |
| Mound PD | 12 | \$41,369.00 | \$3,985.08 | 9.63% |
| Mounds View PD | 19 | \$70,797.32 | \$6,309.71 | 8.91% |
| Mountain Lake PD | 6 | \$9,255.08 | \$1,992.54 | 21.53% |
| Nashwauk PD | 5 | \$3,863.00 | \$1,660.45 | 42.98% |
| New Brighton PD | 28 | \$100,404.74 | \$9,298.51 | 9.26% |
| New Hope PD | 30 | \$99,336.00 | \$9,962.69 | 10.03% |
| New Prague PD | 10 | \$10,344.17 | \$3,320.90 | 32.10% |
| New Richland PD | 3 | \$464.42 | \$464.42 | 100.00% |
| New Ulm PD | 21 | \$92,320.60 | \$6,973.88 | 7.55% |
| New York Mills PD | 6 | \$8,379.78 | \$1,992.54 | 23.78% |
| Newport PD | 7 | \$17,743.72 | \$2,324.63 | 13.10% |
| Nisswa PD | 5 | \$7,208.76 | \$1,660.45 | 23.03% |
| North Branch PD | 10 | \$24,444.19 | \$3,320.90 | 13.59% |
| North Mankato PD | 11 | \$54,160.36 | \$3,652.99 | 6.74% |

| North St. Paul PD | 17 | \$34,447.26 | \$5,645.53 | 16.39% |
|---------------------|-----|--------------|-------------|--------|
| Northfield PD | 20 | \$28,130.37 | \$6,641.79 | 23.61% |
| Oak Park Heights PD | 9 | \$62,401.00 | \$2,988.81 | 4.79% |
| Oakdale PD | 31 | \$71,846.42 | \$10,294.78 | 14.33% |
| Olivia PD | 5 | \$11,974.99 | \$1,660.45 | 13.87% |
| Onamia PD | 4 | \$1,780.52 | \$1,328.36 | 74.61% |
| Orono PD | 18 | \$46,628.32 | \$5,977.62 | 12.82% |
| Ortonville PD | 3 | \$3,930.49 | \$996.27 | 25.35% |
| Osseo PD | 6 | \$6,035.98 | \$1,992.54 | 33.01% |
| Ostrander PD | 1 | \$1,240.75 | \$332.09 | 26.77% |
| Owatonna PD | 33 | \$104,890.41 | \$10,958.96 | 10.45% |
| Park Rapids PD | 11 | \$8,394.00 | \$3,652.99 | 43.52% |
| Parkers Prairie PD | 5 | \$11,543.00 | \$1,660.45 | 14.38% |
| Paynesville PD | 5 | \$4,992.98 | \$1,660.45 | 33.26% |
| Pelican Rapids PD | 8 | \$5,437.54 | \$2,656.72 | 48.86% |
| Pequot Lakes PD | 8 | \$15,286.59 | \$2,656.72 | 17.38% |
| Perham PD | 8 | \$11,431.07 | \$2,656.72 | 23.24% |
| Pike Bay PD | 4 | \$14,701.00 | \$1,328.36 | 9.04% |
| Pine River PD | 2 | \$1,704.68 | \$664.18 | 38.96% |
| Plainview PD | 9 | \$9,011.32 | \$2,988.81 | 33.17% |
| Plymouth PD | 65 | \$411,265.00 | \$21,585.83 | 5.25% |
| Preston PD | 6 | \$5,297.67 | \$1,992.54 | 37.61% |
| Princeton PD | 11 | \$14,993.90 | \$3,652.99 | 24.36% |
| Prior Lake PD | 23 | \$71,005.00 | \$7,638.06 | 10.76% |
| Proctor PD | 6 | \$13,085.73 | \$1,992.54 | 15.23% |
| Ramsey PD | 23 | \$123,902.37 | \$7,638.06 | 6.16% |
| Red Wing PD | 25 | \$69,377.00 | \$8,302.24 | 11.97% |
| Redwood Falls PD | 9 | \$20,055.33 | \$2,988.81 | 14.90% |
| Renville PD | 6 | \$11,570.00 | \$1,992.54 | 17.22% |
| Rice PD | 2 | \$3,171.00 | \$664.18 | 20.95% |
| Richfield PD | 42 | \$104,397.86 | \$13,947.77 | 13.36% |
| Robbinsdale PD | 21 | \$88,689.30 | \$6,973.88 | 7.86% |
| Rochester PD | 129 | \$425,071.12 | \$42,839.58 | 10.08% |
| Rogers PD | 13 | \$14,700.85 | \$4,317.17 | 29.37% |
| Roseau PD | 7 | \$13,682.91 | \$2,324.63 | 16.99% |
| Rosemount PD | 21 | \$67,875.00 | \$6,973.88 | 10.27% |
| Roseville PD | 45 | \$134,412.74 | \$14,944.04 | 11.12% |
| Royalton PD | 3 | \$2,719.25 | \$996.27 | 36.64% |
| Rushford PD | 2 | \$6,497.83 | \$664.18 | 10.22% |
| Sacred Heart PD | 3 | \$1,365.29 | \$996.27 | 72.97% |
| Sartell PD | 16 | \$22,900.00 | \$5,313.44 | 23.20% |
| Sauk Centre PD | 6 | \$9,964.98 | \$1,992.54 | 20.00% |
| Sauk Rapids PD | 12 | \$33,873.80 | \$3,985.08 | 11.76% |

| Savage PD | 31 | \$433,757.35 | \$10,294.78 | 2.37% |
|------------------------|-----|----------------|--------------|---------|
| Sebeka PD | 1 | \$600.00 | \$332.09 | 55.35% |
| Shakopee PD | 46 | \$241,979.76 | \$15,276.13 | 6.31% |
| Sherburn Welcome PD | 4 | \$3,117.27 | \$1,328.36 | 42.61% |
| Silver Bay PD | 4 | \$4,394.44 | \$1,328.36 | 30.23% |
| Silver Lake PD | 2 | \$481.00 | \$481.00 | 100.00% |
| Slayton PD | 4 | \$5,857.40 | \$1,328.36 | 22.68% |
| Sleepy Eye PD | 7 | \$12,953.42 | \$2,324.63 | 17.95% |
| So. Lake Minnetonka PD | 14 | \$60,735.00 | \$4,649.26 | 7.65% |
| South St. Paul PD | 27 | \$97,623.00 | \$8,966.42 | 9.18% |
| Spring Grove PD | 1 | \$3,680.93 | \$332.09 | 9.02% |
| Spring Lake Park PD | 11 | \$10,832.00 | \$3,652.99 | 33.72% |
| Springfield PD | 5 | \$5,800.13 | \$1,660.45 | 28.63% |
| St. Anthony PD | 22 | \$97,182.99 | \$7,305.97 | 7.52% |
| St. Charles PD | 9 | \$6,158.22 | \$2,988.81 | 48.53% |
| St. Cloud PD | 96 | \$353,997.61 | \$31,880.61 | 9.01% |
| St. James PD | 7 | \$6,549.00 | \$2,324.63 | 35.50% |
| St. Joseph PD | 8 | \$11,268.00 | \$2,656.72 | 23.58% |
| St. Louis Park PD | 50 | \$113,972.00 | \$16,604.49 | 14.57% |
| St. Paul Park PD | 9 | \$27,056.00 | \$2,988.81 | 11.05% |
| St. Paul PD | 583 | \$1,325,544.32 | \$193,608.32 | 14.61% |
| St. Peter PD | 14 | \$48,857.74 | \$4,649.26 | 9.52% |
| Staples PD | 8 | \$12,936.28 | \$2,656.72 | 20.54% |
| Starbuck PD | 4 | \$11,345.00 | \$1,328.36 | 11.71% |
| Stillwater Township PD | 1 | \$710.45 | \$332.09 | 46.74% |
| Thief River Falls PD | 15 | \$12,168.82 | \$4,981.35 | 40.94% |
| Thomson Township PD | 1 | \$1,935.00 | \$332.09 | 17.16% |
| Tracy PD | 3 | \$6,353.99 | \$996.27 | 15.68% |
| Twin Valley PD | 3 | \$5,133.00 | \$996.27 | 19.41% |
| Two Harbors PD | 7 | \$9,494.20 | \$2,324.63 | 24.48% |
| Tyler PD | 1 | \$1,619.66 | \$332.09 | 20.50% |
| Verndale PD | 3 | \$800.00 | \$800.00 | 100.00% |
| Virginia PD | 18 | \$21,323.02 | \$5,977.62 | 28.03% |
| Wabasha PD | 2 | \$4,522.79 | \$664.18 | 14.69% |
| Wadena PD | 8 | \$6,695.48 | \$2,656.72 | 39.68% |
| Waite Park PD | 13 | \$34,146.00 | \$4,317.17 | 12.64% |
| Walker PD | 3 | \$6,832.46 | \$996.27 | 14.58% |
| Walnut Grove PD | 2 | \$2,781.40 | \$664.18 | 23.88% |
| Warroad PD | 5 | \$11,211.55 | \$1,660.45 | 14.81% |
| Waseca PD | 13 | \$40,822.93 | \$4,317.17 | 10.58% |
| Waterville PD | 6 | \$6,065.36 | \$1,992.54 | 32.85% |
| Wayzata PD | 12 | \$28,080.95 | \$3,985.08 | 14.19% |
| Wells PD | 7 | \$2,542.98 | \$2,324.63 | 91.41% |

| West Concord PD | 2 | \$4,192.00 | \$664.18 | 15.84% |
|------------------------------|----|--------------|-------------|--------|
| West Hennepin PD | 9 | \$32,237.95 | \$2,988.81 | 9.27% |
| West St. Paul PD | 26 | \$117,668.41 | \$8,634.33 | 7.34% |
| Westbrook PD | 2 | \$701.63 | \$664.18 | 94.66% |
| Wheaton PD | 6 | \$7,806.46 | \$1,992.54 | 25.52% |
| White Bear Lake PD | 25 | \$92,035.37 | \$8,302.24 | 9.02% |
| Willmar PD | 30 | \$84,923.43 | \$9,962.69 | 11.73% |
| Windom PD | 8 | \$10,201.35 | \$2,656.72 | 26.04% |
| Winnebago PD | 4 | \$6,772.00 | \$1,328.36 | 19.62% |
| Winona PD | 37 | \$24,000.00 | \$12,287.32 | 51.20% |
| Winsted PD | 6 | \$7,119.00 | \$1,992.54 | 27.99% |
| Winthrop PD | 4 | \$3,725.64 | \$1,328.36 | 35.65% |
| Woodbury PD | 64 | \$616,147.00 | \$21,253.74 | 3.45% |
| Worthington PD | 22 | \$121,421.61 | \$7,305.97 | 6.02% |
| Wyoming PD | 10 | \$7,352.67 | \$3,320.90 | 45.17% |
| Zumbrota PD | 4 | \$10,530.00 | \$1,328.36 | 12.61% |
| Non- Government (Tribal) | | | | |
| 1854 Authority | 3 | \$9,911.76 | \$996.27 | 10.05% |
| Fond Du Lac PD | 15 | \$31,416.83 | \$4,981.35 | 15.86% |
| Lower Sioux Tribal PD | 4 | \$12,966.00 | \$1,328.36 | 10.24% |
| Mille Lacs Tribal PD | 21 | \$9,804.18 | \$6,973.88 | 71.13% |
| Prairie Island Indian Com PD | 6 | \$8,575.00 | \$1,992.54 | 23.24% |
| Upper Sioux PD | 6 | \$25,125.00 | \$1,992.54 | 7.93% |
| White Earth Tribal PD | 24 | \$155,139.66 | \$7,970.15 | 5.14% |
| Other Government | | | | |
| Metro Airport Commission PD | 94 | \$269,075.16 | \$31,216.44 | 11.60% |
| Metro Transit Commission PD | 65 | \$287,484.31 | \$21,585.83 | 7.51% |
| Minneapolis Park PD | 34 | \$65,373.78 | \$11,291.05 | 17.27% |
| State Fair PD | 49 | \$24,013.50 | \$16,272.40 | 67.76% |
| Three Rivers Park Res. Dist. | 25 | \$77,039.74 | \$8,302.24 | 10.78% |
| Higher Education | | | | |
| U/M Duluth PD | 9 | \$9,958.94 | \$2,988.81 | 30.01% |
| U/M Morris PD | 3 | \$4,634.48 | \$996.27 | 21.50% |
| U/M Twin Cities PD | 47 | \$66,977.65 | \$15,608.22 | 23.30% |

License Sanctions

The POST Board has licensing jurisdiction when a peace officer has been criminally convicted and when the chief law enforcement officer fails to implement a mandated policy or follow a directive of the Board.

Based on legislation passed in 1995, a peace officer's license is automatically revoked if the officer is convicted of a felony. Convictions include a finding of guilt, whether or not the adjudication of guilt is stayed or executed, an admission of guilt, or a no contest plea. The Board's Complaint Committee procedure provides due process for licensees.

According to Minn. R. 6700.1610, licensees themselves or persons with knowledge of the licensee's conduct which could be grounds for disciplinary action, must report the violation to the Board.

It is mandatory for all law enforcement agencies to adopt policies and procedures for the investigation of allegations of misconduct against their licensed peace officers. In 2001, the legislature mandated all agencies adopt a policy to prevent racial profiling governing the conduct of peace officers engaged in stops of citizens. Since then, complaints against peace officers received by the POST Board are separated by general allegations and impartial policing allegations.

Summary of Complaints

FY2011 General Allegations

| Opened/ Reported | Employing Agency | Violation | Disposition |
|---------------------|---------------------------|-----------------------------|---|
| 7/2/2010 | Inactive Officer | Income Tax Violation | Automatic Revocation - Reinstated |
| 7/15/2010 | St. Paul PD | Income Tax Violation | Automatic Revocation – Reinstated |
| 5/23/2010 | St. Paul PD | Harassment | Pending 2 yrs probation conditions/if met dismissed |
| 10/23/2009 | Thief River Falls PD | Possession Stolen Property | Automatic Revocation |
| 1/7/2010 | Minneapolis PD | 7+ Counts Armed Robbery | Automatic Revocation |
| 1/28/2010 | Inactive Officer | Harassment/Stalking | Lic. suspended 2 yrs – Return 4/28/2013 |
| 4/8/2010 | Minnesota State Patrol | Criminal Vehicle Homicide | Automatic Revocation |
| 5/23/2010 | Carver Co. SO | Possession w/intent cocaine | Automatic Revocation |

FY2012 General Allegations

| Opened/ Reported | Employing Agency | Violation | Disposition |
|---------------------|--------------------------|--|--------------------------------------|
| 4/18/2011 | Babbitt PD | Domestic assault by Strangulation (F) | Automatic Revocation |
| 2/24/2010 | Golden Valley PD | GM DWI | Suspended 120 days continued 3 years |
| 9/14/2011 | Expired Officer | Financial Exploitation Vulnerable Adult | Automatic Revocation |
| 9/22/2011 | Inactive Officer | Child Support Order Violation | Suspension |
| 10/11/2011 | Dodge Co. SO | GM DWI | Suspended 120 days continued 3 years |
| 5/26/2011 | Maple Grove PD | GM DWI | Suspended 120 days continued 3 years |
| 1/22/2010 | Retired–Mpls. Park PD | 6 Cts Criminal Sexual Conduct 1 & 2 | Automatic Revocation |
| 1/27/2012 | Rock Co. SO | Child Neglect, Contributing to Delinq. | Revoked - SACO |

FY2011 and FY2012 Impartial Policing Allegations

| Opened/ Reported | Employing Agency | Violation | Disposition |
|---------------------|---------------------|-----------------|-------------|
| 9/17/2010 | Bloomington PD | Seized Property | Unfounded |
| 10/5/2010 | St. Paul PD | Harassment | Unfounded |
| 10/15/2010 | Ramsey PD | Harassment | Unfounded |
| 12/13/2010 | Apple Valley PD | Discrimination | Unfounded |
| 8/25/2011 | Detroit Lakes PD | Discrimination | Unfounded |

Agency Compliance Reviews

Per Minn. Stat. 626.8459, the Board is directed to conduct annual compliance reviews of all state, county and local law enforcement agencies. The reviews ensure law enforcement agencies meet the minimum state standards set for policy and procedure, training and recordkeeping as well as ensuring all officers meet minimum standards for hiring.


Every September, a policy and training compliance review form is sent to each agency's Chief Law Enforcement Officer (CLEO) requesting affirmation that their agency's policy and training requirements have been met.

In addition to the annual forms, POST's Standards Coordinators make random on-site reviews of agencies. The Board's practice is to review 50 randomly selected law enforcement agencies. The agencies chosen are generated by a computer program which calculates geographic regions to ensure representation across the state each year. In addition to the ones randomly selected, the Standards Coordinators have the discretion to review other law enforcement agencies.

Agencies Reviewed

| Fiscal Year 2011 | Fiscal Year 2012 |
|------------------------------------|-----------------------------------|
| Albany Police Department | Appleton Police Department |
| Ashby Police Department | Atwater Police Department |
| Becker Police Department | Benson Police Department |
| Belle Plaine Police Department | Benton County Sheriff's Office |
| Big Lake Police Department | Big Stone County Sheriff's Office |
| Bird Island Police Department | Bloomington Police Department |
| Blooming Prairie Police Department | Brooklyn Center Police Department |
| Braham Police Department | Brooklyn Park Police Department |
| Buffalo Lake Police Department | Brownton Police Department |
| Cambridge Police Department | Champlin Police Department |
| Canby Police Department | Chippewa County Sheriff's Office |
| Carver County Sheriff's Office | Clara City Police Department |
| Chaska Police Department | Corcoran Police Department |
| Chisago County Sheriff's Office | Cosmos Police Department |
| Clarkfield Police Department | Crystal Police Department |
| Cleveland Police Department | Dawson Police Department |
| Climax Police Department | Dayton Police Department |
| Danube Police Department | Deephaven Police Department |
| Dodge County Sheriff's Office | Eagle Bend Police Department |
| Dundas Police Department | Eden Prairie Police Department |
| Echo Police Department | Eden Valley Police Department |
| Elk River Police Department | Edina Police Department |
| Fairfax Police Department | Foley Police Department |
| Faribault Police Department | Golden Valley Police Department |
| Franklin Police Department | Grove City Police Department |
| Granite Falls Police Department | Hancock Police Department |

| Hector Police Department | Hennepin County Sheriff's Office | |
|--------------------------------------|--|--|
| Isanti County Sheriff's Office | Hopkins Police Department | |
| Isanti Police Department | Kandiyohi County Sheriff's Office | |
| Jordan Police Department | Lac Qui Parle County Sheriff's Office | |
| Kasson Police Department | Litchfield Police Department | |
| Lakes Area Police Department | Little Falls Police Department | |
| Le Center Police Department | Long Prairie Police Department | |
| Le Sueur County Sheriff's Office | MAC - Airport Police Department | |
| Le Sueur Police Department | Maple Grove Police Department | |
| Lonsdale Police Department | Medina Police Department | |
| Lower Sioux Indian Community | Meeker County Sheriff's Office | |
| Minneota Police Department | Minneapolis Park Police Department | |
| Montgomery Police Department | Minneapolis Police Department | |
| Morristown Police Department | Minnetonka Police Department | |
| Morton Police Department | Minnetrista Police Department | |
| New Prague Police Department | Montevideo Police Department | |
| Northfield Police Department | Morrison County Sheriff's Office | |
| North Branch Police Department | Motley Police Department | |
| Olivia Police Department | Mound Police Department | |
| Olmsted County Sheriff's Office | MTC Police Department | |
| Owatonna Police Department | New Hope Police Department | |
| Prior Lake Police Department | Orono Police Department | |
| Renville County Sheriff's Office | Ortonville Police Department | |
| Renville Police Department | Osseo Police Department | |
| Rice County Sheriff's Office | Pierz Police Department | |
| Rochester Police Department | Plymouth Police Department | |
| Sacred Heart Police Department | Randall Police Department | |
| Savage Police Department | Rice Police Department | |
| Scott County Sheriff's Office | Richfield Police Department | |
| Shakopee Police Department | Robbinsdale Police Department | |
| Sherburne County Sheriff's Office | Rogers Police Department | |
| Steele County Sheriff's Office | Royalton Police Department | |
| Upper Sioux Indian Community | Saint Anthony Police Department | |
| Waterville Police Department | Saint Louis Park Police Department | |
| Waubun Police Department | Sauk Rapids Police Department | |
| West Concord Police Department | South Lake Minnetonka Police Department | |
| Wyoming Police Department | Staples Police Department | |
| Yellow Medicine Co. Sheriff's Office | Swift County Sheriff's Office | |
| | Three Rivers Park District Police Department | |
| | Todd County Sheriff's Office | |
| | U of M Twin Cities Police Department | |
| | Watkins Police Department | |
| | Wayzata Police Department | |
| | West Hennepin PSO | |
| | Willmar Police Department | |



General Statistics

A law enforcement agency is defined as a unit of state or local government with full powers of arrest and with the duties of preventing and detecting crime and enforcing the criminal laws of the state. **As of September 12, 2012, Minnesota had 452 law enforcement agencies.** Since 1987, 135 agencies have disbanded, consolidated or contracted with the sheriff's office.

| Agency Type | |
|----------------------------------|-----|
| County Sheriff's Office | 87 |
| Municipal Police Department | 343 |
| Specialty Law Enforcement Agency | 8 |
| State Agency | 6 |
| Tribal Police Department | 8 |
| Total | 452 |

| Active Officers | |
|-------------------------|--------|
| Peace Officer | |
| Female | 1,176 |
| Male | 8,986 |
| Part-time Peace Officer | |
| Female | 25 |
| Male | 174 |
| Total | 10,361 |

COUNTY SHERIFFS' OFFICE

AITKIN CO. SHERIFFS OFFICE 217 SECOND STREET NW RM 185 **AITKIN, MN 56431**

ANOKA CO. SHERIFFS OFFICE 13301 HANSON BLVD NW ANDOVER, MN 55304-4009

BECKER CO. SHERIFFS OFFICE P.O. BOX 702 925 LAKE AVENUE DETROIT LAKES, MN 56502

BELTRAMI CO. SHERIFFS OFFICE 613 MINNESOTA AVENUE NW BEMIDJI, MN 56601

BENTON CO. SHERIFFS OFFICE P.O. BOX 159 581 HWY 23 NE FOLEY, MN 56329

BIG STONE CO. SHERIFFS OFFICE 20 2ND STREET SE ORTONVILLE, MN 56278

BLUE EARTH CO. SHERIFFS OFFICE P.O. BOX 228 MANKATO, MN 56001

BROWN CO. SHERIFFS OFFICE P.O. BOX 877 15 SOUTH WASHINGTON ST. **NEW ULM, MN 56073**

CARLTON CO. SHERIFFS OFFICE P.O. BOX 530 317 WALNUT AVENUE CARLTON, MN 55718

CARVER CO. SHERIFFS OFFICE CARVER CTY GOVERNMENT CENTER 606 E 4TH STREET CHASKA, MN 55318-2190

CASS CO. SHERIFFS OFFICE P.O. BOX 1119 303 MINNESOTA AVE. WALKER, MN 56484

CHIPPEWA CO. SHERIFFS OFFICE 629 NORTH 11TH STREET, SUITE 14 MONTEVIDEO, MN 56265

CHISAGO CO. SHERIFFS OFFICE 313 N MAIN ST RM 100 CENTER CITY, MN 55012

CLAY CO. SHERIFFS OFFICE P.O. BOX 280 915 9TH AVENUE NORTH MOORHEAD, MN 56560

CLEARWATER CO. SHERIFFS OFFICE 213 MAIN AVE. N. DEPT 102 BAGLEY, MN 56621

COOK CO. SHERIFFS OFFICE 143 GUNFLINT TRAIL GRAND MARAIS, MN 55604

COTTONWOOD CO. SHERIFFS OFFICE 902 5TH AVENUE WINDOM, MN 56101

CROW WING CO. SHERIFFS OFFICE 304 LAUREL STREET BRAINERD, MN 56401

DAKOTA CO. SHERIFFS OFFICE P.O. BOX 247 1580 HWY 55 HASTINGS, MN 55033

DODGE CO. SHERIFFS OFFICE 22 E 6TH STREET, DEPT 201 MANTORVILLE, MN 55955-2255 DOUGLAS CO. SHERIFFS OFFICE 216 7TH AVENUE W. ALEXANDRIA, MN 56308 ITASCA CO. SHERIFFS OFFICE 440 1ST AVE. NE GRAND RAPIDS, MN 55744

FARIBAULT CO. SHERIFFS OFFICE 320 DR. H. RUSS STREET BLUE EARTH, MN 56013 JACKSON CO. SHERIFFS OFFICE P.O. BOX 229 400 SHERMAN ST. JACKSON, MN 56143

FILLMORE CO. SHERIFFS OFFICE 901 HOUSTON ST NW PRESTON, MN 55965 KANABEC CO. SHERIFFS OFFICE 18 NORTH VINE, SUITE 143 MORA, MN 55051

FREEBORN CO. SHERIFFS OFFICE P.O. BOX 170 411 SOUTH BROADWAY ALBERT LEA, MN 56007 KANDIYOHI CO. SHERIFFS OFFICE 2201 NE 23RD STREET, SUITE 101 WILLMAR, MN 56201

GOODHUE CO. SHERIFFS OFFICE LAW ENFORCEMENT CENTER 430 WEST 6TH STREET RED WING, MN 55066 KITTSON CO. SHERIFFS OFFICE 410 5TH STREET S, SUITE 102 HALLOCK, MN 56728

GRANT CO. SHERIFFS OFFICE P.O. BOX 58 10 2ND STREET NE ELBOW LAKE, MN 56531 KOOCHICHING CO. SHERIFFS OFFICE LAW ENFORCEMENT CENTER 715 4TH STREET INTERNATIONAL FALLS, MN 56649

HENNEPIN CO. SHERIFFS OFFICE ROOM 6, COURTHOUSE 350 S. 5TH STREET. MINNEAPOLIS, MN 55415

LAC QUI PARLE CO. SHERIFFS OFFICE 600 6TH STREET MADISON, MN 56256

HOUSTON CO. SHERIFFS OFFICE SUITE 1100 306 SOUTH MARSHALL STREET CALEDONIA. MN 55921 LAKE CO. SHERIFFS OFFICE 613 3RD AVE. TWO HARBORS, MN 55616

HUBBARD CO. SHERIFFS OFFICE 301 COURT AVE. PARK RAPIDS, MN 56470 LAKE OF THE WOODS CO. SHERIFFS OFFICE 206 8TH AVE SE SUITE 300 BAUDETTE, MN 56623

ISANTI CO. SHERIFFS OFFICE 509 18TH AVE. SW CAMBRIDGE, MN 55008 LE SUEUR CO. SHERIFFS OFFICE 88 SOUTH PARK AVENUE LE CENTER, MN 56057-1620 LINCOLN CO. SHERIFFS OFFICE P.O. BOX 166 322 NORTH WALLACE IVANHOE, MN 56142

LYON CO. SHERIFFS OFFICE P.O. BOX 28 611 W. MAIN ST. MARSHALL, MN 56258

MAHNOMEN CO. SHERIFFS OFFICE P.O. BOX 440 MAHNOMEN, MN 56557

MARSHALL CO. SHERIFFS OFFICE 208 E. COLVIN, SUITE 1 WARREN, MN 56762

MARTIN CO. SHERIFFS OFFICE 201 LAKE AVE. SUITE 201 FAIRMONT, MN 56031-1851

MCLEOD CO. SHERIFFS OFFICE 801 E. 10TH ST. GLENCOE, MN 55336

MEEKER CO. SHERIFFS OFFICE 326 N. RAMSEY AVE LITCHFIELD, MN 55355

MILLE LACS CO. SHERIFFS OFFICE 640 3RD ST. SE MILACA, MN 56353

MORRISON CO. SHERIFFS OFFICE P.O. BOX 312 213 SOUTH EAST 1ST AVENUE LITTLE FALLS, MN 56345-3196

MOWER CO. SHERIFFS OFFICE 201 1ST ST. NE AUSTIN, MN 55912 MURRAY CO. SHERIFFS OFFICE MURRAY CO. LAW ENF. CTR P.O. BOX 57 SLAYTON, MN 56172

NICOLLET CO. SHERIFFS OFFICE PO BOX 117 501 S MINNESOTA AVE SAINT PETER, MN 56082

NOBLES CO. SHERIFFS OFFICE 1530 AIRPORT ROAD #100 WORTHINGTON, MN 56187

NORMAN CO. SHERIFFS OFFICE LAW ENFORCEMENT CTR. 15 2ND AVE. EAST ADA, MN 56510

OLMSTED CO. SHERIFFS OFFICE 101 4TH ST. SE ROCHESTER, MN 55904-3718

OTTER TAIL CO. SHERIFFS OFFICE 417 S. COURT FERGUS FALLS, MN 56537

PENNINGTON CO. SHERIFFS OFFICE P.O. BOX 484 THIEF RIVER FALLS, MN 56701

PINE CO. SHERIFFS OFFICE 635 NORTHRIDGE DRIVE NW SUITE 100 PINE CITY, MN 55063-1409

PIPESTONE CO. SHERIFFS OFFICE P.O. BOX 220 416 SO. HIAWATHA AVE. PIPESTONE, MN 56164

POLK CO. SHERIFFS OFFICE P.O. BOX 416 600 BRUCE ST. CROOKSTON, MN 56716 POPE CO. SHERIFFS OFFICE 130 E. MINNESOTA AVE. SUITE 137 GLENWOOD, MN 56334-4526

RAMSEY CO. SHERIFFS OFFICE 425 GROVE STREET ST. PAUL, MN 55101-1648

RED LAKE CO. SHERIFFS OFFICE P.O. BOX 306 RED LAKE FALLS, MN 56750

REDWOOD CO. SHERIFFS OFFICE P.O. BOX 47 303 E. 3RD STREET REDWOOD FALLS, MN 56283

RENVILLE CO. SHERIFFS OFFICE 105 S 5TH STREET ROOM 210 OLIVIA, MN 56277

RICE CO. SHERIFFS OFFICE 118 NORTHWEST THIRD STREET FARIBAULT, MN 55021

ROCK CO. SHERIFFS OFFICE P.O. BOX 613 LUVERNE, MN 56156

ROSEAU CO. SHERIFFS OFFICE 604 5TH AVE SW ROSEAU, MN 56751

SCOTT CO. SHERIFFS OFFICE SCOTT CO. LAW ENFORCEMENT CENTER 301 FULLER STREET SHAKOPEE, MN 55379-1220

SHERBURNE CO. SHERIFFS OFFICE 13880 BUSINESS CENTER DRIVE ELK RIVER, MN 55330-1692 SIBLEY CO. SHERIFFS OFFICE PO BOX 102 419 HARRISON STREET GAYLORD, MN 55334

ST. LOUIS CO. SHERIFFS OFFICE 100 NORTH 5TH AVENUE WEST, #103 DULUTH, MN 55802

STEARNS CO. SHERIFFS OFFICE P.O. BOX 217 SAINT CLOUD, MN 56302

STEELE CO. SHERIFFS OFFICE 204 EAST PEARL STREET OWATONNA, MN 55060

STEVENS CO. SHERIFFS OFFICE 400 COLORADO AVE, SUITE 401 MORRIS, MN 56267

SWIFT CO. SHERIFFS OFFICE 301 14TH STREET N, SUITE 4 BENSON, MN 56215

TODD CO. SHERIFFS OFFICE 115 THIRD STREET SOUTH LONG PRAIRIE, MN 56347

TRAVERSE CO. SHERIFFS OFFICE P.O. BOX 826 COURTHOUSE WHEATON, MN 56296

WABASHA CO. SHERIFFS OFFICE SUITE 1 848 17TH STREET E WABASHA, MN 55981-5033

WADENA CO. SHERIFFS OFFICE 415 SOUTH JEFFERSON STREET WADENA, MN 56482 WASECA CO. SHERIFFS OFFICE P.O. BOX 226 122 3RD AVE. NW WASECA, MN 56093

WASHINGTON CO. SHERIFFS OFFICE PO BOX 3801 15015 62ND STREET N STILLWATER, MN 55082-3801

WATONWAN CO. SHERIFFS OFFICE P.O. BOX 168 715 3RD AVE S SAINT JAMES, MN 56081

WILKIN CO. SHERIFFS OFFICE P.O. BOX 30 515 DACOTAH AVE BRECKENRIDGE, MN 56520

WINONA CO. SHERIFFS OFFICE 201 W. THIRD WINONA, MN 55987-3158

WRIGHT CO. SHERIFFS OFFICE 3800 BRADDOCK AVE NE BUFFALO, MN 55313

YELLOW MEDICINE CO. SHERIFFS OFFICE 930 4TH STREET, SUITE 1 GRANITE FALLS, MN 56241-1460

MUNICIPAL POLICE DEPARTMENT

ADA POLICE DEPT. P.O. BOX 107

ADA, MN 56510

ANNANDALE POLICE DEPT.

30 CEDAR ST.

ANNANDALE, MN 55302

ADAMS POLICE DEPT. 303 W. MAIN ST. ADAMS, MN 55909

ANOKA POLICE DEPT. 275 HARRISON STREET ANOKA, MN 55303

ADRIAN POLICE DEPT. P.O. BOX 190 209 MAINE AVE. SUITE 106 ADRIAN, MN 56110

AITKIN POLICE DEPT. 109 1ST AVENUE NW **AITKIN, MN 56431**

AKELEY POLICE DEPT. PO BOX 67 25 BROADWAY STREET AKELEY, MN 56433

ALBANY POLICE DEPT. P.O. BOX 370 400 RAILROAD AVENUE ALBANY, MN 56307

ALBERT LEA POLICE DEPT. 221 E. CLARK STREET ALBERT LEA, MN 56007

ALDEN POLICE DEPT. P.O. BOX 325 ALDEN, MN 56009-0325

ALEXANDRIA POLICE DEPT. 501 3RD AVENUE WEST ALEXANDRIA, MN 56308

AMBOY/VERNON CENTER POLICE DEPT. P.O. BOX 250 244 EAST MAIN STREET AMBOY, MN 56010

APPLE VALLEY POLICE DEPT. 7100 - 147TH STREET WEST APPLE VALLEY, MN 55124-9016

APPLETON POLICE DEPT. 323 W. SCHLIEMAN AVENUE APPLETON, MN 56208

ARLINGTON POLICE DEPT. 322 W. MAIN STREET ARLINGTON, MN 55307

ASHBY POLICE DEPT. PO BOX 72 203 WEST MAIN STREET **ASHBY, MN 56309**

ATWATER POLICE DEPT. 322 ATLANTIC AVE W ATWATER, MN 56209

AUDUBON POLICE DEPT. P.O. BOX 263 AUDUBON, MN 56511

AUSTIN POLICE DEPT. 201 1ST STREET NE AUSTIN, MN 55912

AVON POLICE DEPT. P.O. BOX 195 AVON, MN 56310

BABBITT POLICE DEPT. 71 SOUTH DRIVE BABBITT, MN 55706 BEMIDJI POLICE DEPT. 613 MINNESOTA AVENUE NW BEMIDJI, MN 56601

BAGLEY POLICE DEPT. PO BOX 759 21 GETCHELL AVE SE BAGLEY, MN 56621-0759 BENSON POLICE DEPT. 1410 KANSAS AVENUE BENSON, MN 56215

BARNESVILLE POLICE DEPT. P.O. BOX 550 101 FRONT STREET BARNESVILLE, MN 56514 BIG LAKE POLICE DEPT. 121 LAKE STREET NORTH BIG LAKE, MN 55309

BATTLE LAKE POLICE DEPT. P.O. BOX 386 108 MAIN STREET E BATTLE LAKE, MN 56515 BIGFORK POLICE DEPT. 40901 COUNTY ROAD 225 BIGFORK, MN 56628

BAUDETTE POLICE DEPT. PO BOX 548 219 8TH AVE SE BAUDETTE, MN 56623 BIRD ISLAND POLICE DEPT. P.O. BOX N BIRD ISLAND, MN 55310

BAXTER POLICE DEPT. P.O. BOX 2626 13190 MEMORYWOOD DRIVE BAXTER, MN 56425 BLACKDUCK POLICE DEPT. P.O. BOX 380 BLACKDUCK, MN 56630

BAYPORT POLICE DEPT. 294 N. 3RD STREET BAYPORT, MN 55003 BLAINE POLICE DEPT. 10801 TOWN SQUARE DRIVE BLAINE, MN 55449

BECKER POLICE DEPT. P.O. BOX 250 BECKER, MN 55308 BLOOMING PRAIRIE POLICE DEPT. P.O. BOX 68 HWY 218 SOUTH BLOOMING PRAIRIE, MN 55917

BELGRADE POLICE DEPT. P.O. BOX 296 BELGRADE, MN 56312 BLOOMINGTON POLICE DEPT. 1800 W. OLD SHAKOPEE RD. BLOOMINGTON, MN 55431-3096

BELLE PLAINE POLICE DEPT. P.O. BOX 129 420 EAST MAIN STREET BELLE PLAINE, MN 56011 BLUE EARTH POLICE DEPT. PO BOX 38 120 S WALNUT STREET BLUE EARTH, MN 56013 BOVEY POLICE DEPT. PO BOX 399 BOVEY, MN 55709 BROWNTON POLICE DEPT. 528 2ND ST. N. BROWNTON, MN 55312

BRAHAM POLICE DEPT. P.O. BOX 521 201 S. BROADWAY BRAHAM, MN 55006 BUFFALO LAKE POLICE DEPT. P.O. BOX 233 301 N MAIN STREET BUFFALO LAKE, MN 55314

BRAINERD POLICE DEPT. 225 EAST RIVER ROAD BRAINERD, MN 56401 BUFFALO POLICE DEPT. 215 1ST AVE NE BUFFALO, MN 55313

BRANDON POLICE DEPT. P.O. BOX 1012 ALEXANDRIA, MN 56308 BURNSVILLE POLICE DEPT. 100 CIVIC CENTER PARKWAY BURNSVILLE, MN 55337-3817

BRECKENRIDGE POLICE DEPT. 515 DACOTAH AVE BRECKENRIDGE, MN 56520

CALEDONIA POLICE DEPT. P.O. BOX 232 304 E. MAIN ST. CALEDONIA, MN 55921

BREEZY POINT POLICE DEPT. 8361 CO. RD. #11 BREEZY POINT, MN 56472

CALLAWAY/OGEMA POLICE DEPT. PO BOX 52 OGEMA, MN 56569

BREITUNG TOWNSHIP P.O. BOX 6 39 1ST AVE. SOUDAN, MN 55782 CAMBRIDGE POLICE DEPT. 300 3RD AVE NE CAMBRIDGE, MN 55008

BROOKLYN CENTER POLICE DEPT. 6645 HUMBOLDT AVENUE NORTH MINNEAPOLIS, MN 55430 CANBY POLICE DEPT. 110 OSCAR AVENUE N. CANBY, MN 56220

BROOKLYN PARK POLICE DEPT. 5400 85TH AVE. N. BROOKLYN PARK, MN 55443-1898 CANNON FALLS POLICE DEPT. 918 RIVER ROAD CANNON FALLS, MN 55009-1447

BROWNSDALE POLICE DEPT. P.O. BOX 336 BROWNSDALE, MN 55918 CARLOS POLICE DEPT. 6051 COUNTY RD. 9 NE CARLOS, MN 56319 CENTENNIAL LAKES POLICE DEPT. 54 NORTH ROAD

CIRCLE PINES, MN 55014-1788

CLOQUET POLICE DEPT. **508 CLOQUET AVENUE** CLOQUET, MN 55720

CHAMPLIN POLICE DEPT. 11955 CHAMPLIN DR. CHAMPLIN, MN 55316-2399 COLD SPRING POLICE DEPT. 27 RED RIVER AVE. COLD SPRING, MN 56320

CHASKA POLICE DEPT. 2 CITY HALL PLAZA CHASKA, MN 55318-1960 COLERAINE POLICE DEPT. P.O. BOX 670 302 ROOSEVELT STREET COLERAINE, MN 55722

CHATFIELD POLICE DEPT. 21 2ND STREET SE CHATFIELD, MN 55923

COLUMBIA HEIGHTS POLICE DEPT. 825 41ST AVE NE MINNEAPOLIS, MN 55421

CHISHOLM POLICE DEPT. 301 W. LAKE ST. CHISHOLM, MN 55719

COMFREY POLICE DEPT. P.O. BOX 175 COMFREY, MN 56019

CLARA CITY POLICE DEPT. P.O. BOX 560 215 NW 1ST ST. CLARA CITY, MN 56222

COON RAPIDS POLICE DEPT. 11155 ROBINSON DRIVE NW MINNEAPOLIS, MN 55433

CLARKFIELD/BOYD POLICE DEPT. 1029 10TH AVENUE CLARKFIELD, MN 56223

CORCORAN POLICE DEPT. 8200 CO. RD. 116 CORCORAN, MN 55340

CLEARBROOK POLICE DEPT. P.O. BOX 52 CLEARBROOK, MN 56634

COSMOS POLICE DEPT. P.O. BOX 205 COSMOS, MN 56228

CLEVELAND POLICE DEPT. P.O. BOX 309 CLEVELAND, MN 56017

COTTAGE GROVE POLICE DEPT. 7516 80TH STREET S.

CLIMAX POLICE DEPT.

COTTAGE GROVE, MN 55016

PO BOX 214 CLIMAX, MN 56523 CROOKSTON POLICE DEPT. 321 W. ROBERT STREET CROOKSTON, MN 56716

CROSBY POLICE DEPT. #2 2ND STREET SW CROSBY, MN 56441

DEERWOOD POLICE DEPT. P.O. BOX 195 23770 FOREST ROAD DEERWOOD, MN 56444

CROSSLAKE POLICE DEPT. 37028 COUNTY ROAD 66 CROSSLAKE, MN 56442 DETROIT LAKES POLICE DEPT. 106 HOLMES ST. E DETROIT LAKES, MN 56501

CRYSTAL POLICE DEPT. 4141 DOUGLAS DRIVE N MINNEAPOLIS, MN 55422 DILWORTH POLICE DEPT. P.O. BOX 280 500 CENTER AVE W DILWORTH, MN 56529

CUYUNA POLICE DEPT. P.O. BOX 536 DEERWOOD, MN 56444 DULUTH POLICE DEPT. 2030 N ARLINGTON AVE DULUTH, MN 55811

CYRUS POLICE DEPT.
C/O POPE CO. LAW ENFORCEMENT CENTER
130 MINNESOTA AVE. E
GLENWOOD, MN 56334

DULUTH TOWNSHIP POLICE DEPT. 6092 HOMESTEAD ROAD DULUTH, MN 55804

DANUBE POLICE DEPT. P.O. BOX 397 DANUBE, MN 56230 DUNDAS POLICE DEPT. PO BOX 228 470 RAILWAY STREET S SUITE D DUNDAS, MN 55019

DAWSON POLICE DEPT. P.O. BOX 552 DAWSON, MN 56232 DUNNELL POLICE DEPT.
P.O. BOX 214
145 WEST WENBERG STREET
DUNNELL, MN 56127

DAYTON POLICE DEPT. 12260 SO. DIAMOND LAKE RD. DAYTON, MN 55327 EAGAN POLICE DEPT. 3830 PILOT KNOB RD. EAGAN, MN 55122-1897

DEEPHAVEN POLICE DEPT. 20225 COTTAGEWOOD RD. DEEPHAVEN, MN 55331 EAGLE BEND POLICE DEPT. P.O. BOX 241 EAGLE BEND, MN 56446

DEER RIVER POLICE DEPT. P.O. BOX 70 208 SECOND STREET SE DEER RIVER, MN 56636 EAGLE LAKE POLICE DEPT. P.O. BOX 287 705 PARKWAY AVE EAGLE LAKE, MN 56024 EAST GRAND FORKS POLICE DEPT 520 DEMERS AVE EAST GRAND FORKS, MN 56721 EMILY POLICE DEPT. PO BOX 68 EMILY, MN 56447

ECHO POLICE DEPT. P.O. BOX 275 342 SECOND AVENUE W ECHO, MN 56237 EVELETH POLICE DEPT. 415 PIERCE STREET EVELETH, MN 55734

EDEN PRAIRIE POLICE DEPT. 8080 MITCHELL RD. EDEN PRAIRIE, MN 55344 FAIRFAX POLICE DEPT. P.O. BOX 488 FAIRFAX, MN 55332

EDEN VALLEY POLICE DEPT. P.O. BOX 25 EDEN VALLEY, MN 55329 FAIRMONT POLICE DEPT. 201 LAKE AVENUE SUITE 199 FAIRMONT, MN 56031-1845

EDINA POLICE DEPT. 4801 W. 50TH ST. MINNEAPOLIS, MN 55424 FARIBAULT POLICE DEPT. 25 4TH STREET NORTH WEST. FARIBAULT, MN 55021

ELBOW LAKE POLICE DEPT. P.O. BOX 1058 118 DIVISION ST E ELBOW LAKE, MN 56531 FARMINGTON POLICE DEPT. 19500 MUNICIPAL DRIVE FARMINGTON, MN 55024

ELK RIVER POLICE DEPT. 13077 ORONO PARKWAY ELK RIVER, MN 55330 FAYAL TOWNSHIP 4375 SHADY LANE EVELETH, MN 55734

ELKO NEW MARKET POLICE DEPT. PO BOX 99 ELKO, MN 55020 FERGUS FALLS POLICE DEPT. 119 FRIBERG AVE FERGUS FALLS, MN 56537

ELMORE POLICE DEPT. P.O. BOX 56 201 E WILLIS STREET ELMORE, MN 56027 FISHER POLICE DEPT. P.O. BOX 158 313 PARK AVE SUITE 111 FISHER, MN 56723

ELY POLICE DEPT. 209 E. CHAPMAN ST. ELY, MN 55731 FLOODWOOD POLICE DEPT. P.O. BOX 348 111 W 8TH AVE FLOODWOOD, MN 55736 FOLEY POLICE DEPT. P.O. BOX 709 251 4TH AVE., NORTH FOLEY, MN 56329 GLENCOE POLICE DEPT. 911 GREELEY AVENUE GLENCOE, MN 55336

FOREST LAKE POLICE DEPT. 210 N. LAKE ST. FOREST LAKE, MN 55025-2505 GLENWOOD POLICE DEPT. 137 E. MINNESOTA AVE. GLENWOOD, MN 56334

FOUNTAIN POLICE DEPT. P.O. BOX 115 104 MAIN STREET FOUNTAIN, MN 55935 GLYNDON POLICE DEPT. P.O. BOX 214 GLYNDON, MN 56547

FRANKLIN POLICE DEPT. P.O. BOX 326 320 2ND AVE E FRANKLIN, MN 55333 GOLDEN VALLEY POLICE DEPT. 7800 GOLDEN VALLEY RD. MINNEAPOLIS, MN 55427

FRAZEE POLICE DEPT. P.O. BOX 387 222 W MAIN FRAZEE, MN 56544 GOOD THUNDER POLICE DEPT. P.O. BOX 25 130 EWING STREET GOOD THUNDER, MN 56037

FRIDLEY POLICE DEPT. 6431 UNIVERSITY AVE. N.E. FRIDLEY, MN 55432 GOODHUE POLICE DEPT.
P.O. BOX 84
495 NORTH BROADWAY STREET

GOODHUE, MN 55027

4220 W 5TH ST.

WINONA, MN 55987

FULDA POLICE DEPT. P.O. BOX 372 305 EAST FRONT STREET

FULDA, MN 56131

GOODVIEW POLICE DEPT.

GAYLORD POLICE DEPT. P.O. BOX 987 220 JEFFERSON AVENUE E. GAYLORD. MN 55334 GRAND MEADOW POLICE DEPT. CITY HALL 112 GRAND AVENUE EAST

GIBBON POLICE DEPT. P.O. BOX 51 GIBBON, MN 55335-0051 GRAND MEADOW, MN 55936

GRAND RAPIDS POLICE DEPT.

420 NORTH POKEGAMA AVE.

GRAND RAPIDS, MN 55744

930 4TH STREET SUITE 3

GILBERT POLICE DEPT. P.O. BOX 487 16 BROADWAY ST. SOUTH GILBERT. MN 55741 GRANITE FALLS POLICE DEPT.

GRANITE FALLS, MN 56241-1462

GREENBUSH POLICE DEPT. 248 4TH STREET N GREENBUSH, MN 56726

HALLOCK POLICE DEPT. CITY HALL P.O. BOX 336 HALLOCK, MN 56728

HANCOCK POLICE DEPT. 662 6TH ST. HANCOCK, MN 56244

HASTINGS POLICE DEPT. 150 EAST THIRD STREET HASTINGS, MN 55033-1989

HAWLEY POLICE DEPT. P.O. BOX 68 HAWLEY, MN 56549

HECTOR POLICE DEPT. P.O. BOX 457 110 CEDAR AVE E HECTOR, MN 55342

HENDERSON POLICE DEPT. P.O. BOX 125 HENDERSON, MN 56044

HENDRUM POLICE DEPT. P.O. BOX 100 HENDRUM, MN 56550

HENNING POLICE DEPT. PO BOX 55 HENNING, MN 56551

HERMANTOWN POLICE DEPT. 5111 MAPLE GROVE RD. DULUTH, MN 55811 HERON LAKE POLICE DEPT. P.O. BOX 315 312 10TH STREET HERON LAKE, MN 56137

HIBBING POLICE DEPT. COURT HOUSE 1810 12TH AVE E HIBBING, MN 55746

HILL CITY POLICE DEPT. P.O. BOX 160 125 LAKE AVENUE HILL CITY, MN 55748

HOKAH POLICE DEPT. PO BOX 311 102 MAIN STREET HOKAH, MN 55941

HOPKINS POLICE DEPT. 1010 S. 1ST ST. HOPKINS, MN 55343

HOUSTON POLICE DEPT. P.O. BOX 667 HOUSTON, MN 55943

HOWARD LAKE POLICE DEPT. P.O. BOX 736 625 8TH AVE HOWARD LAKE, MN 55349

HOYT LAKES POLICE DEPT. 206 KENNEDY MEMORIAL DR. HOYT LAKES, MN 55750-1198

HUTCHINSON POLICE DEPT. 10 FRANKLIN ST. SW. HUTCHINSON, MN 55350

INTERNATIONAL FALLS POLICE DEPT. LAW ENFORCEMENT CENTER 715 4TH ST. INTERNATIONAL FALLS, MN 56649 INVER GROVE HEIGHTS POLICE 8150 BARBARA AVE. E INVER GROVE HEIGHTS, MN 55077

ISANTI POLICE DEPT. PO BOX 428 401 1ST AVENUE N ISANTI, MN 55040

ISLE POLICE DEPT. P.O. BOX 555 ISLE, MN 56342

IVANHOE POLICE DEPT. P.O. BOX 67 401 NORTH HAROLD IVANHOE, MN 56142

JANESVILLE POLICE DEPT. P.O. BOX O 101 N. MOTT STREET JANESVILLE, MN 56048

JORDAN POLICE DEPT. 210 E. 1ST ST. JORDAN, MN 55352

KASSON POLICE DEPT. 19 EAST MAIN STREET KASSON, MN 55944

KEEWATIN POLICE DEPT. CITY HALL P.O. BOX 36 KEEWATIN, MN 55753

KENYON POLICE DEPT. 709 2ND STREET KENYON, MN 55946

KIMBALL POLICE DEPT. P.O. BOX 381 KIMBALL, MN 55353 LA CRESCENT POLICE DEPT. P.O. BOX 142 315 MAIN STREET LA CRESCENT, MN 55947

LAKE BENTON POLICE DEPT. P.O. BOX 343 LAKE BENTON, MN 56149

LAKE CITY POLICE DEPT. P.O. BOX 448 LAKE CITY, MN 55041

LAKE CRYSTAL POLICE DEPT. P.O. BOX 86 100 ROBINSON ST. LAKE CRYSTAL, MN 56055

LAKE PARK POLICE DEPT. P.O. BOX 239 LAKE PARK, MN 56554

LAKE SHORE POLICE DEPT. 8583 INTERLACHEN RD. NISSWA, MN 56468

LAKEFIELD POLICE DEPT. P.O. BOX 900 301 MAIN ST. LAKEFIELD, MN 56150

LAKES AREA POLICE DEPT. 13292 SYLVAN AVENUE LINDSTROM, MN 55045

LAKEVILLE POLICE DEPT. 9237 183RD STREET LAKEVILLE, MN 55044

LAMBERTON POLICE DEPT. P.O. BOX 61 201 2ND AVE W LAMBERTON, MN 56152 LE CENTER POLICE DEPT. 10 W. TYRONE ST. LE CENTER, MN 56057

LE SUEUR POLICE DEPT. 205 S 2ND STREET LE SUEUR, MN 56058

LESTER PRAIRIE POLICE DEPT. P.O. BOX 66 36 JUNIPER ST. N. LESTER PRAIRIE, MN 55354

LEWISTON POLICE DEPT. 75 RICE STREET LEWISTON, MN 55952

LINO LAKES POLICE DEPT. 640 TOWN CENTER PKWY. LINO LAKES, MN 55014-1182

LITCHFIELD POLICE DEPT. 326 RAMSEY AVE. N. LITCHFIELD, MN 55355

LITTLE FALLS POLICE DEPT. 207 N.E. FIRST STREET LITTLE FALLS, MN 56345

LONG PRAIRIE POLICE DEPT. 615 LAKE STREET SOUTH LONG PRAIRIE, MN 56347

LONGVILLE POLICE DEPT. P.O. BOX 217 LONGVILLE, MN 56655

LONSDALE POLICE DEPT. P.O. BOX 357 115 ALABAMA ST. SW LONSDALE. MN 55046 LOWRY POLICE DEPT. PO BOX 56 206 MAPLE STREET LOWRY, MN 56349

LYLE POLICE DEPT. P.O. BOX 247 109 GROVE STREET LYLE, MN 55953

MADELIA POLICE DEPT. 116 W. MAIN ST. MADELIA, MN 56062

MADISON LAKE POLICE DEPT. P.O. BOX 351 525 MAIN STREET MADISON LAKE, MN 56063

MANKATO DEPT. OF PUBLIC SAFETY 501 S VICTORY DRIVE MANKATO, MN 56001

MAPLE GROVE POLICE DEPT. PO BOX 1180 12800 ARBOR LAKES PARKWAY MAPLE GROVE, MN 55311-6180

MAPLETON POLICE DEPT. P.O. BOX 342 MAPLETON, MN 56065

MAPLEVIEW PUBLIC SAFETY DEPT. 101 MAPLE AVE. AUSTIN, MN 55912

MAPLEWOOD POLICE DEPT. 1830 E. CO. RD. B MAPLEWOOD, MN 55109

MARSHALL POLICE DEPT. P.O. BOX 477 611 W. MAIN ST. MARSHALL, MN 56258 MEDINA POLICE DEPT. 2052 HENNEPIN CO. RD. 24 HAMEL. MN 55340 MONTEVIDEO POLICE DEPT. P.O. BOX 517 MONTEVIDEO, MN 56265

MELROSE POLICE DEPT. P.O. BOX 216 225 EAST FIRST STREET NORTH MELROSE, MN 56352 MONTGOMERY POLICE DEPT. 301 BLVD. AVENUE NW MONTGOMERY, MN 56069-1404

MENAHGA POLICE DEPT. P.O. BOX 281 115 2ND ST. NE MENAHGA, MN 56464

MOORHEAD POLICE DEPT. P.O. BOX 817 915 9TH AVE. N MOORHEAD, MN 56561

MENDOTA HEIGHTS POLICE DEPT. 1101 VICTORIA CURVE MENDOTA HEIGHTS, MN 55118 MOOSE LAKE POLICE DEPT. 600 HWY 73 MOOSE LAKE, MN 55767

MILACA POLICE DEPT. 255 1ST STREET E MILACA, MN 56353 MORGAN POLICE DEPT. P.O. BOX 27 119 VERNON AVE. MORGAN, MN 56266

MINNEAPOLIS POLICE DEPT. 350 SOUTH 5TH STREET, ROOM 130 MINNEAPOLIS, MN 55415 MORRIS POLICE DEPT. STEVENS CO. COURTHOUSE P.O. BOX 245 MORRIS, MN 56267

MINNEOTA POLICE DEPT. 129 E. 1ST ST. MINNEOTA, MN 56264

MORRISTOWN POLICE DEPT. P.O. BOX 362 402 S DIVISION STREET MORRISTOWN, MN 55052

MINNESOTA LAKE POLICE DEPARTMENT PO BOX 98 202 MAIN STREET N MINNESOTA LAKE, MN 56068 MOTLEY POLICE DEPT. 316 HWY 10 SOUTH MOTLEY, MN 56466

MINNETONKA POLICE DEPT. 14600 MINNETONKA BLVD. MINNETONKA, MN 55345 MOUND POLICE DEPT. 2415 WILSHIRE BLVD MOUND, MN 55364-1668

MINNETRISTA PUBLIC SAFETY DEPT. 7651 CO. RD. 110 W. MOUND, MN 55364 MOUNDS VIEW POLICE DEPT. 2401 COUNTY ROAD 10 SAINT PAUL, MN 55112 MOUNTAIN LAKE POLICE DEPT. 930 THIRD AVENUE, DRAWER C MOUNTAIN LAKE. MN 56159

NASHWAUK POLICE DEPT. 301 CENTRAL AVE. NASHWAUK, MN 55769

NEW BRIGHTON DEPT. OF PUBLIC SAFETY 785 OLD HWY 8 NW NEW BRIGHTON, MN 55112

NEW HOPE POLICE DEPT. 4401 XYLON AVE. N. NEW HOPE, MN 55428-4843

NEW PRAGUE POLICE DEPT. 118 CENTRAL AVE. N. NEW PRAGUE, MN 56071

NEW RICHLAND POLICE DEPT. P.O. BOX 57 203 N. BROADWAY NEW RICHLAND, MN 56072

NEW ULM POLICE DEPT. P.O. BOX 877 15 SOUTH WASHINGTON NEW ULM, MN 56073

NEW YORK MILLS POLICE DEPT. P.O. BOX H 118 NORTH MAIN NEW YORK MILLS, MN 56567

NEWPORT POLICE DEPT. 596 7TH AVE. NEWPORT, MN 55055

NISSWA POLICE DEPT. P.O. BOX 410 NISSWA, MN 56468 NORTH BRANCH POLICE DEPT. P.O. BOX 910 6408 ELM STREET NORTH BRANCH, MN 55056

NORTH MANKATO POLICE DEPT. P.O. BOX 2055 1001 BELGRADE AVE. NORTH MANKATO, MN 56002-2055

NORTH ST. PAUL POLICE DEPT. 2400 N. MARGARET STREET NORTH ST. PAUL, MN 55109

NORTHFIELD POLICE DEPT. 300 FIFTH STREET WEST NORTHFIELD, MN 55057

OAK PARK HEIGHTS POLICE DEPT. PO BOX 2007 14168 OAK PARK BLVD OAK PARK HEIGHTS, MN 55082

OAKDALE POLICE DEPT. 1584 HADLEY AVE. N. SAINT PAUL, MN 55128

OLIVIA POLICE DEPT. 105 S 5TH STREET SUITE 245 OLIVIA, MN 56277

ONAMIA POLICE DEPT. P.O. BOX 186 ONAMIA, MN 56359

ORONO POLICE DEPT. 2730 KELLEY PARKWAY ORONO, MN 55356

ORTONVILLE POLICE DEPT. 225 NW 3RD ST. ORTONVILLE, MN 56278 OSAKIS POLICE DEPT. P.O. BOX 486 14 NOKOMIS ST. E. OSAKIS, MN 56360 PIERZ POLICE DEPT. P.O. BOX 367 PIERZ, MN 56364

OSSEO POLICE DEPT. 415 CENTRAL OSSEO, MN 55369 PIKE BAY POLICE DEPT. P.O. BOX 1355 CASS LAKE, MN 56633

OSTRANDER POLICE DEPT. 414 MAIN STREET OSTRANDER, MN 55961 PILLAGER POLICE DEPT. 306 ELM AVENUE W. PILLAGER, MN 56473

OWATONNA POLICE DEPT. 204 EAST PEARL OWATONNA, MN 55060 PINE RIVER POLICE DEPT. P.O. BOX 87 200 FRONT STREET PINE RIVER, MN 56474

PARK RAPIDS POLICE DEPT. 1425 FAIR AVE PARK RAPIDS, MN 56470 PLAINVIEW POLICE DEPT. 241 W. BROADWAY PLAINVIEW, MN 55964

PARKERS PRAIRIE POLICE DEPT. CITY HALL P.O. BOX 70 PARKERS PRAIRIE, MN 56361 PLYMOUTH POLICE DEPT. 3400 PLYMOUTH BLVD. PLYMOUTH, MN 55447-1482

PAYNESVILLE POLICE DEPT. 221 WASHBURNE AVENUE PAYNESVILLE, MN 56362-1697 PRESTON POLICE DEPT. 210 FILMORE STREET WEST PRESTON, MN 55965

PELICAN RAPIDS POLICE DEPT. P.O. BOX 350 PELICAN RAPIDS, MN 56572 PRINCETON POLICE DEPT. 705 SECOND STREET NORTH PRINCETON, MN 55371

PEQUOT LAKES POLICE DEPT. 4638 COUNTY ROAD 11 PEQUOT LAKES, MN 56472 PRIOR LAKE POLICE DEPT. 4649 DAKOTA STREET PRIOR LAKE, MN 55372

PERHAM POLICE DEPT. 525 W MAIN STREET PERHAM, MN 56573 PROCTOR POLICE DEPT. 100 PIONK DRIVE DULUTH, MN 55810 RAMSEY POLICE DEPT. 7550 SUNWOOD DRIVE NW ANOKA, MN 55303 ROSEAU POLICE DEPT. P.O. BOX 128 114 2ND STREET NE ROSEAU, MN 56751

RANDALL POLICE DEPT. P.O. BOX 229 525 PACIFIC AVENUE RANDALL, MN 56475 ROSEMOUNT POLICE DEPT. 2875 145TH ST. W. ROSEMOUNT, MN 55068

RED WING POLICE DEPT. 430 W. 6TH STREET RED WING, MN 55066 ROSEVILLE POLICE DEPT. 2660 CIVIC CENTER DR. ROSEVILLE, MN 55113-1899

REDWOOD FALLS POLICE DEPT. P.O. BOX 526 303 E. 3RD STREET REDWOOD FALLS, MN 56283-0526 ROYALTON POLICE DEPT. P.O. BOX 276 12 N BIRCH STREET ROYALTON, MN 56373

RENVILLE POLICE DEPT. PO BOX 509 107 NE DUPONT AVE RENVILLE, MN 56284 RUSHFORD POLICE DEPT. P.O. BOX 430 405 S. ELM ST RUSHFORD, MN 55971

RICE POLICE DEPT. P.O. BOX 179 RICE, MN 56367-0179

SACRED HEART POLICE DEPT. P.O. BOX 128 309 1ST AVE SACRED HEART, MN 56285

RICHFIELD POLICE DEPT. 6700 PORTLAND AVE. RICHFIELD, MN 55423-3825 SARTELL POLICE DEPT. P.O. BOX 334 310 SO. 2ND ST. SARTELL, MN 56377

ROBBINSDALE POLICE DEPT. 4101 HUBBARD AVE. N. ROBBINSDALE, MN 55422 SAUK CENTRE POLICE DEPT. 320 OAK STREET SOUTH SAUK CENTRE, MN 56378

ROCHESTER POLICE DEPT. 101 - 4TH ST. SE ROCHESTER, MN 55904-3761 SAUK RAPIDS POLICE DEPT. 250 SUMMIT AVE N SAUK RAPIDS, MN 56379

ROGERS POLICE DEPT. 12913 MAIN STREET ROGERS, MN 55374 SAVAGE POLICE DEPT. 6000 MCCOLL DR. SAVAGE, MN 55378-2464 SEBEKA POLICE DEPT. PO BOX 305 SEBEKA, MN 56477 SPRING LAKE PARK POLICE DEPT. 1301 81ST AVE. NE MINNEAPOLIS, MN 55432

SHAKOPEE POLICE DEPT. 475 GORMAN STREET SHAKOPEE, MN 55379-2638 SPRINGFIELD POLICE DEPT. 16 N. MARSHALL AVE. SPRINGFIELD, MN 56087

SHERBURN WELCOME POLICE DEPT. P.O. BOX 344 WELCOME, MN 56181 ST. ANTHONY POLICE DEPT. 3301 SILVER LAKE RD. NE MINNEAPOLIS, MN 55418

SILVER BAY POLICE DEPT. CITY HALL 7 DAVIS DRIVE SILVER BAY, MN 55614 ST. CHARLES POLICE DEPT. 830 WHITEWATER AVE. ST. CHARLES, MN 55972-1129

SILVER LAKE POLICE DEPT. P.O. BOX 415 308 W MAIN STREET SILVER LAKE, MN 55381-0415 ST. CLOUD POLICE DEPT. P.O. BOX 1616 101 11TH AVE N SAINT CLOUD, MN 56302

SLAYTON POLICE DEPT. 2223 BROADWAY AVE. SLAYTON, MN 56172 ST. FRANCIS POLICE DEPT. P.O. BOX 160 3740 BRIDGE ST. N.W. ST. FRANCIS, MN 55070

SLEEPY EYE POLICE DEPT. 130 2ND AVE. NW SLEEPY EYE, MN 56085 ST. JAMES POLICE DEPT.
P.O. BOX 70
LAW ENFORCEMENT CENTER
SAINT JAMES, MN 56081

SOUTH LAKE MINNETONKA POLICE DEPT. 24150 SMITHTOWN ROAD SHOREWOOD, MN 55331 ST. JOSEPH POLICE DEPT. P.O. BOX 268

SOUTH ST. PAUL POLICE DEPT. 125 THIRD AVENUE NORTH SOUTH ST. PAUL, MN 55075-2097 ST. LOUIS PARK POLICE DEPT.

3015 RALEIGH AVE. S.

ST. LOUIS PARK, MN 55416

ST. JOSEPH, MN 56374-0268

SPRING GROVE POLICE DEPT. 118 1ST AVE. NW SPRING GROVE, MN 55974 ST. PAUL PARK POLICE DEPT. 600 PORTLAND AVE. SAINT PAUL PARK, MN 55071 ST. PAUL POLICE DEPT. 367 GROVE STREET SAINT PAUL, MN 55101

ST. PETER POLICE DEPT. 207 S. FRONT ST. ST. PETER, MN 56082-2592

STAPLES POLICE DEPT. 301 2ND AVE NE STAPLES, MN 56479

STARBUCK POLICE DEPT. P.O. BOX 606 307 E 5TH STREET STARBUCK, MN 56381-0606

STILLWATER POLICE DEPT. 212 N. 4TH ST. STILLWATER, MN 55082

STILLWATER TOWNSHIP 7770 MINAR LANE NORTH STILLWATER, MN 55082

THIEF RIVER FALLS POLICE DEPT. P.O. BOX 413 102 W. 1ST ST. THIEF RIVER FALLS, MN 56701

THOMSON TOWNSHIP P.O. BOX 92 ESKO, MN 55733

TRACY POLICE DEPT. 336 MORGAN ST. TRACY, MN 56175

TRIMONT POLICE DEPT. P.O. BOX 412 TRIMONT, MN 56176 TRUMAN POLICE DEPT. PO BOX 398 214 W. CIRO ST. TRUMAN, MN 56088

TWIN VALLEY POLICE DEPT. P.O. BOX 28 TWIN VALLEY, MN 56584

TWO HARBORS POLICE DEPT. 613 3RD AVENUE TWO HARBORS, MN 55616

TYLER POLICE DEPT. 230 N. TYLER ST. TYLER, MN 56178

VERNDALE POLICE DEPT. P.O. BOX 156 101 BROWN ST. VERNDALE, MN 56481

VIRGINIA POLICE DEPT. CITY HALL 327 SOUTH 1ST STREET VIRGINIA, MN 55792

WABASHA POLICE DEPT. P.O. BOX 268 900 HIAWATHA DR. WABASHA, MN 55981

WADENA POLICE DEPT. 121 COLFAX AVE. SE WADENA, MN 56482

WAITE PARK POLICE DEPT. P.O. BOX 339 19 - 13TH AVE. N. WAITE PARK, MN 56387

WALKER POLICE DEPT. P.O. BOX 207 205 MINNESOTA AVE W WALKER, MN 56484 WALNUT GROVE POLICE DEPT. PO BOX 235 311 6TH STREET WALNUT GROVE, MN 56180

WARROAD POLICE DEPT. P.O. BOX 50 802 CHERNE DRIVE NW WARROAD, MN 56763

WASECA POLICE DEPT. 508 S. STATE ST. WASECA, MN 56093

WATERVILLE POLICE DEPT. 200 S 3RD STREET WATERVILLE, MN 56096

WAUBUN POLICE DEPT. P.O. BOX 157 WAUBUN, MN 56589

WAYZATA POLICE DEPT. 600 E. RICE ST. WAYZATA, MN 55391

WELLS POLICE DEPT. 125 S. BROADWAY WELLS, MN 56097

WEST CONCORD POLICE DEPT. PO BOX 435 180 MAIN STREET WEST CONCORD, MN 55985

WEST HENNEPIN PUBLIC SAFETY DEPT. 1918 CO. ROAD 90 MAPLE PLAIN, MN 55359

WEST ST. PAUL POLICE DEPT. 1616 HUMBOLDT AVE. SAINT PAUL, MN 55118 WESTBROOK POLICE DEPT. 734 7TH STREET WESTBROOK, MN 56183

WHEATON POLICE DEPT. P.O. BOX 826 LAW ENFORCEMENT CENTER WHEATON, MN 56296

WHITE BEAR LAKE POLICE DEPT. 4701 NORTH HWY 61 WHITE BEAR LAKE, MN 55110

WILLMAR POLICE DEPT. 2201 23RD STREET NE, SUITE 102 WILLMAR, MN 56201

WINDOM POLICE DEPT. P.O. BOX 38 444 9TH ST. WINDOM, MN 56101

WINNEBAGO PUBLIC SAFETY DEPT. 140 MAIN ST. SO. WINNEBAGO, MN 56098

WINONA POLICE DEPT. LAW ENFORCEMENT CENTER 201 W. THIRD WINONA, MN 55987

WINSTED POLICE DEPT. P.O. BOX 126 201 1ST STREET NORTH WINSTED, MN 55395

WINTHROP POLICE DEPT. P.O. BOX Y WINTHROP, MN 55396

WOODBURY POLICE DEPT. 2100 RADIO DR. SAINT PAUL, MN 55125 WORTHINGTON POLICE DEPT. 1530 AIRPORT ROAD # 300 WORTHINGTON, MN 56187

WYOMING POLICE DEPT. P.O. BOX 188 7665 WYOMING TRAIL WYOMING, MN 55092

ZUMBROTA POLICE DEPT. 50 W. 2ND STREET ZUMBROTA, MN 55992-1505

NON-MUNICIPAL POLICE DEPARTMENTS

METROPOLITAN AIRPORTS COMMISSION MPLS-ST. PAUL INTERNATIONAL AIRPORT 4300 GLUMACK DRIVE, SUITE 3255 ST. PAUL, MN 55111-3010

METROPOLITAN TRANSIT POLICE 2425 MINNEHAHA AVE. SO. MINNEAPOLIS, MN 55404-4117

MINNEAPOLIS PARK POLICE DEPT. 2117 WEST RIVER ROAD N MINNEAPOLIS, MN 55411

STATE FAIR POLICE DEPT. STATE FAIR GROUNDS 1265 SNELLING AVE. NORTH ST. PAUL, MN 55108-3099

THREE RIVERS PARK DISTRICT POLICE DEPT. 3000 XENIUM LANE NORTH MINNEAPOLIS, MN 55441

U/M DULUTH POLICE DEPT. 287 DADB 1049 UNIVERSITY DR DULUTH, MN 55812

U/M MORRIS POLICE DEPT. 10 CAMDEN HALL 600 EAST 4TH ST. MORRIS, MN 56267

U/M TWIN CITIES POLICE DEPT. 511 WASHINGTON AVE. SE MINNEAPOLIS, MN 55455

STATE AGENCIES

DNR, ENFORCEMENT DIVISION P.O. BOX 47 500 LAFAYETTE RD. ST. PAUL, MN 55155-4047

DOC, FUGITIVE APPREHENSION UNIT 1450 ENERGY PARK DRIVE, SUITE 200 SAINT PAUL, MN 55108

DOC, INSURANCE FRAUD PREVENTION 85 7TH PLACE EAST, SUITE 500 ST. PAUL, MN 55101-2198

DPS, ALCOHOL & GAMBLING ENF. 444 CEDAR ST. STE. 222 SAINT PAUL, MN 55101

DPS, BUREAU OF CRIMINAL APPREHENSION 1430 MARYLAND AVENUE EAST SAINT PAUL, MN 55106

DPS, MINNESOTA STATE PATROL 444 CEDAR ST. STE. 130 ST. PAUL, MN 55101-5130

TRIBAL POLICE DEPARTMENT

1854 TREATY AUTHORITY ENFORCEMENT DIVISION 4428 HAINES ROAD DULUTH, MN 55811

FOND DU LAC TRIBAL POLICE DEPT. 930 TRETTEL LANE CLOQUET, MN 55720

LEECH LAKE TRIBAL POLICE DEPT. PO BOX 187 6242 US HWY 2 CASS LAKE, MN 55663

LOWER SIOUX TRIBAL POLICE DEPT. P.O. BOX 308 39527 RES HIGHWAY 1 MORTON, MN 56270

MILLE LACS TRIBAL POLICE DEPT. 43408 OODENA DRIVE ONAMIA, MN 56359

PRAIRIE ISLAND INDIAN COMMUNITY POLICE DEPT. 1960 BUFFALO SLOUGH TRAIL WELCH, MN 55089

UPPER SIOUX TRIBAL COMMUNITY POLICE DEPT. P.O. BOX 147 5722 TRAVERS LANE

WHITE EARTH TRIBAL POLICE DEPT. P.O. BOX 269 35500 EAGLE VIEW ROAD WHITE EARTH, MN 56591