# PHYSICAL THERAPY BOARD

Agency Profile

# **Agency Purpose**

The Board of Physical Therapy is responsible for protection of the public through the regulation of physical therapists and physical therapist assistants in the State of Minnesota. Regulation is accomplished through licensure examination and renewal, as well as investigation and resolution of complaints under Minnesota Statutes 148.65-148.78 and Rules 5601.0100-5601.3200.

The mission of the Board is to protect the public through licensure of qualified physical therapists (PT) and physical therapist assistants (PTA), and to provide timely and impartial resolution of complaints against licensees, including discipline, when warranted.

#### At a Glance

#### Complaint Review & Investigative Services

- Investigate 102 jurisdictional complaints
- Monitor ten PTs and PTAs under discipline order
- Monitor eight PTs and PTAs under agreements for corrective action
- Assure monitoring of 15 PTs and PTAs in the Health Professional Services Program

#### **Education Services**

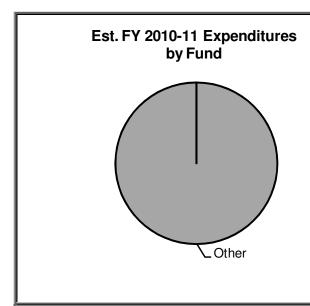
- 968 Continuing Education courses reviewed
- 20 Presentations provided at PT and PTA educational programs

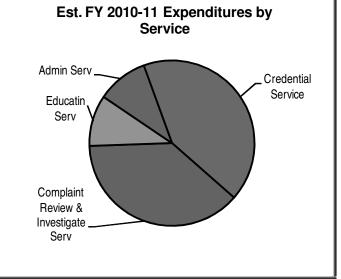
## Credentialing Services

- 5,400 Licensees
  - 4,100 Physical Therapists (PT)
  - 1,300 Physical Therapist Assistants (PTA)
- 10,407 Licenses renewed, 90% submitted online
- 682 PT and PTA initial applications processed, 52% submitted online
- 307 Temporary Permits issued
- 520 Examinations authorized

#### Staff

3.0 full time equivalent employees





Source: Consolidated Fund Statement.

Source: Board expenses allocated to the services provided by the board.

## **Strategies**

- To protect public safety through the investigation of complaints against physical therapists and physical therapist assistants, the identification of licensees who fail to maintain the minimum standards necessary for the provision of safe and quality care, and when warranted, the provision of timely and appropriate disciplinary or corrective action.
- To support public protection by ensuring that applicants meet the standards for initial licensure; and that licensees meet the standards, including continuing competence requirements, for license renewals.
- To provide information and education to the public, other interested parties, and licensees.

### **Operations**

The Board is committed to public protection and to responsive, efficient, and cost-effective services. The eleven member Board of Physical Therapy (three public members, five physical therapists, two physical therapist assistants, and one medical doctor) set the direction for the Board, oversee the agency's activities, and serve as members on the Complaint Review, Continuing Education, Licensure, Administration, and Legislative Committees, and Continuing Competence Task Force.

## Complaint Review and Investigative Services:

- Public protection is provided through the investigation of complaints and discipline of licensees, and monitoring of licensees under discipline orders and agreements for corrective action.
- The board's website offers services to the public, licensees, employers, third party payers, and other government agencies, including complete text of disciplinary orders, information on the complaint process, complaint registration forms, and individual licensee licensure status and disciplinary history.

#### Credentialing Services:

- Initial Licensure: 52% of applicants used online application service during first year of availability
- License Renewals: 90% of licensees use the online renewal service. Historical growth from FY 2004-05 at 22%, FY 2006-07 at 44%, to FY 2008-09 at 85%.
- Online services include license verification, address and contact information changes, license renewals, information for licensees, and initial licensure application forms. Continuing education application forms and instructions, and physical therapy statutes and rules are printable from the website.

#### **Educational Services:**

- Information and resources for the public, licensees, employers and other governmental agencies are available
  from the Board website (<a href="http://www.physicaltherapy.state.mn.us">http://www.physicaltherapy.state.mn.us</a>) and direct communication. Online services
  include: license verification, address and contact information changes, license renewals, initial license
  applications, and resources. Online printable forms include: continuing education application forms and
  physical therapy statutes and rules.
- Public information is provided by dedicated staff answering the phone and responding to email inquiries during business hours.
- Continuing Education courses review and approval
- Educational presentations to the Physical Therapist and Physical Therapist Assistant educational programs in Minnesota

### **Key Activity Goals & Measures**

Public Protection: The vision of the board is to ensure that Minnesota citizens receive quality physical therapy services from competent physical therapists.

- Initiate and complete rulemaking for continuing competency revisions by the end of FY 2013.
- Implement online complaint registration function by the end of FY 2013.

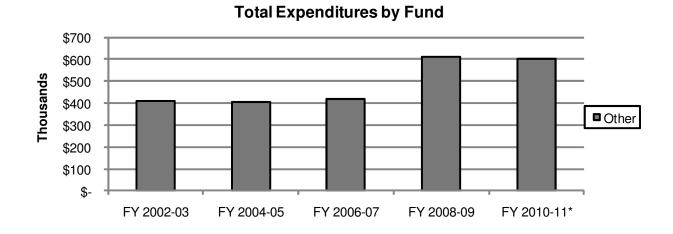
Government in Minnesota will be cost-efficient, and the services will be designed to meet the needs of the people who use them. Minnesota Milestones #36 Satisfaction with Government Services and #37 Price of Government.

- Maintain the standard of processing online and paper annual renewal applications within 1-2 business days of receipt of all licensing requirements with 85-90% of licensees using the online renewal system. Historical renewal processing has been consistently achieved on the same or next business day with participation rates in FY 2004-05 at 22%, FY 2006-07 at 44%, FY 2008-09 at 85%, and FY 2010 at 90%.
- Process online and paper initial license applications in 1-2 business days with 70% of applications submitted online.
- Enhance and progress the development of the Board's integrated, comprehensive database for discipline, licensing, and web services, to add user friendly functionality for staff and licensees utilizing the most efficient ratio of development and maintenance cost to outcomes and functionality. This is an ongoing goal.

## **Budget Trends**

The board is responsible for collecting sufficient revenue to cover both direct and indirect expenditures. The board is estimated to collect \$864,000 in FY 2010-11, which is deposited as non-dedicated revenue into the state government special revenue fund.

From this fund, the board receives a direct appropriation to pay for agency activities such as salaries, rent, costs for disciplinary/contested cases and operating expenditures. It also pays statewide indirect costs through an open appropriation. In FY 2010-11, total expenditures for these purposes are estimated at \$601,000. The chart below shows funding trends over the last five biennia for the direct and open appropriation.



\* FY 2010-11 is estimated, not actual Source data for the previous chart is the Minnesota Accounting and Procurement System (MAPS) as of 07/31/10.

Board fees are also responsible for covering a prorated share of support functions provided outside of the Board itself. These include legal support (Attorney General), statewide e-licensing system development and operations (Office of Enterprise Technology), centralized administrative support (Health Boards Administrative Services Unit) and funding for services to health professionals (Health Professionals Services Program). In FY 2010-11, some of the health boards' reserves in the state government special revenue fund were also transferred to the general fund. The table below displays direct and open appropriation expenditures, external support costs (prorated share), and the general fund transfers (prorated share) estimated in FY 2010-11.

(in	FY 2010-11 (in thousands) \$ 601	
* *	61	
, , , , , , , , , , , , , , , , , , , ,	89	
<b>3</b> 11	38	
Health professional service program	22	
General fund transfer	259	
Total	1,070	
Fees Collected by Board	\$864	
Prorated Surplus/(Deficit)	(206)	

In most years, Board fee revenues exceed direct expenditures and external support costs, and as directed by law, the surplus is used to maintain a reserve in the state government special revenue fund. It should be noted here that the FY 2010-11 transfers to the General Fund, along with unanticipated increases in the support costs discussed above, have resulted in the Board's fee revenue not covering its prorated costs and transfers.

## **External Factors Impacting Agency Operations**

An external economic factor which will impact the agency's operations is an emerging trend toward single source national association approval for continuing education courses and providers which will likely decrease the Board's revenue from review of continuing education courses during FY 2012-13.

#### Contact

#### Minnesota Board of Physical Therapy

Executive Director: 612-627-5406 2829 University Ave South East, Suite 420 Minneapolis, Minnesota 55414 Fax: 612-627-5403

E-mail: <a href="mailto:physical.therapy@state.mn.us">physical.therapy@state.mn.us</a>
Website: <a href="mailto:http://www.physicaltherapy.state.mn.us">http://www.physicaltherapy.state.mn.us</a>

# PHYSICAL THERAPY BOARD

	Dollars in Thousands				
	Current		Forecast Base		Biennium
	FY2010	FY2011	FY2012	FY2013	2012-13
Direct Appropriations by Fund				!	_
State Government Spec Revenue				1 ! !	
Current Appropriation	295	295	295	295	590
Forecast Base	295	295	295	295	590
Change		0	0	0	0
% Biennial Change from 2010-11					0%
Expenditures by Fund		ı		;	
Direct Appropriations					
State Government Spec Revenue	274	316	295	295	590
Open Appropriations					
State Government Spec Revenue	5	7	9	9	18
Total	279	323	304	304	608
Expenditures by Category					
Total Compensation	235	238	241	248	489
Other Operating Expenses	44	85	63	56	119
Total	279	323	304	304	608
Expenditures by Program		Ī		1	
Physical Therapy Bd	279	323	304	304	608
Total	279	323	304	304	608
Full-Time Equivalents (FTE)	3.0	3.0	3.0	3.0	

Dollars in Thousands

Actual	Budgeted Current Law		Biennium		
FY2010	FY2010 FY2011	FY2011	FY2012	FY2013	2012-13
442	423	420	420	840	
(37)	0	0	0	0	
405	423	420	420	840	
<u> </u>					
0	0	0	0	0	
405	423	420	420	840	
	FY2010 442 (37) 405	FY2010 FY2011  442 423 (37) 0 405 423	FY2010         FY2011         FY2012           442         423         420           (37)         0         0           405         423         420           0         0         0	FY2010         FY2011         FY2012         FY2013           442         423         420         420           (37)         0         0         0         0           405         423         420         420           0         0         0         0         0	