REGION 5 DEVELOPMENT COMMISSION

06 - 0464

Annual Report

JULY 1, 2005 - JUNE 30, 2006

Region Five Development Commission 611 Iowa Avenue Staples, Minnesota 56479 218/894-3233

TABLE OF CONTENTS

<u>PA</u>	<u>GE</u>
CHAIRPERSON'S LETTER	1
COMMISSION MEMBERSHIP	2
COMMISSIONERS	3
BOARD	4
STAFF	5
ADVISORY COUNCILS/TASK FORCES	
Economic Development	6 6
EXECUTIVE DIRECTOR'S REPORT	7
ECONOMIC DEVELOPMENT	9
REGIONAL TRANSPORTATION PROGRAM	. 10
HOUSING	. 14
ISTS	. 15
SENIOR PROGRAMS	. 16
BUDGET SUMMARY REVENUES	. 20
BUDGET SUMMARY EXPENDITURES	. 20
AUDITOR'S LETTER	. 22

The fiscal year 2006 was indeed a very challenging year for the Region Five Development Commission.

We discovered that our financial affairs were near bankruptcy. Housing being a black hole with no end in sight, ISTS loan money not being put back into the revolving loan fund, etc. Economic development and transportation programs were "muckin" along and we discontinued running the senior programs from the Region Five office, and subcontracted them to the Minnesota Council on Aging. We even had the courage to discuss moving the headquarters, dissolving the region along with some other ideas.

I believe this was very good for us as we have all learned much about the Region and ourselves. To every board member I thank you for your patience, understanding and great effort in bringing Region Five back from that black hole. We still have a lot of work to do to make Region Five work the way we want it to be working, but together we will get the job done.

We did well in hiring Cheryal Lee Hills as our new Executive Director. Thank you to Cheryal for the tremendous amount of work you have accomplished in the short time you have been here. We love your attitude.

Ann, Chris, Crystal, Thank you for all your work and support. Through these trying times without your support we would have failed. Thanks again!

2007 will be a year with many demands and challenges for us, but when the going gets tough, the tough get things done!

Thank you all for your support.

Gene Young, Chairperson

Region Five Development Commission

COMMISSION MEMBERSHIP

(As of June 30, 2006)

CASS COUNTY REPRESENTATIVES

Robert Kangas, Pine River Erick Hedren, Hackensack William Bliss, Longville

Municipalities
Town Boards

CROW WING COUNTY REPRESENTATIVES

Gary Walters, Baxter
Justin Bolz-Andolshek, Pequot Lakes
Mark Platta, Brainerd

Board of Commissioners Municipalities Town Boards

Board of Commissioners

MORRISON COUNTY REPRESENTATIVES

Tom Wenzel, Little Falls Duane Johnson, Swanville Paul Nieman Jr., Little Falls Board of Commissioners Municipalities Town Boards

TODD COUNTY REPRESENTATIVES

Mark Blessing, Staples Nathan McLaughlin, Clarissa Alan Perish, Browerville Board of Commissioners Municipalities Town Boards

WADENA COUNTY REPRESENTATIVES

Lane Waldahl, Wadena Jeanette Baymler, Wadena William Kern, Verndale Board of Commissioners Municipalities Town Boards

CITY OF BRAINERD REPRESENTATIVE

Lucy Nesheim, Brainerd

City of Brainerd

COUNCIL OF GOVERNMENTS

Gene Young, Little Falls

Little Falls Area COG Leech Lake Tribal Council

REGION FIVE SCHOOL BOARDS

Judith Taves, Wadena Douglas Hamilton, Pillager

School Board Representative School Board Representative

SPECIAL INTEREST GROUPS

Robert Becker, Pine River

Soil & Water Conservation
District

REGION FIVE DEVELOPMENT COMMISSIONERS




1st Row: Mark Blessing, Lucy Nesheim, Judy Taves 2nd Row: Robert Becker, Tom Wenzel, William Kern, Alan Perish, Erick Hedren, Mark

Platta

3rd Row: William Bliss and Paul Nieman Jr

Not Pictured: Jeanette Baymler, Justin Bolz-Andolshek, Douglas Hamilton, Duane Johnson, Nathan McLaughlin, Lane Waldahl, Gary Walters and Gene Young.

BOARD OF DIRECTORS (As of June 30, 2006)




Gene Young, Chairperson




Justin Bolz-Andolshek, Secretary



Erick Hedren, Director



Jeanette Baymler, Vice-Chairperson



Alan Perish, Treasurer



Douglas Hamilton Director



Tom Wenzel, Director

STAFF

(As of June 30, 2006)

ADMINISTRATION

Cheryal Hills, Executive Director Crystal Riddle, Office Manager

ECONOMIC DEVELOPMENT

Anne Hanson, Economic Development Assistant

HOUSING

Anne Hanson, Housing Assistant

TRANSPORTATION

Chris Etzler, Transportation Coordinator





ADVISORY COUNCILS/TASK FORCES

(As of June 30, 2006)

ECONOMIC DEVELOPMENT

Lucy Nesheim

REPRESENTING

City of Brainerd

TRANSPORTATION COUNCIL

Jim Demgen, East Gull Lake Dave Enblom, Walker Duane Blanck, Brainerd Jeff Hulsether, Brainerd Steve Backowski, Little Falls Jerry Lochner, Little Falls Duane Lorsung, Long Prairie Russell Larson. Wadena Steve Voss, Brainerd Vacant Bob Erdrich Pam Jenson

Trevor Walter, Baxter Tom Wenzel

Steve Kleeberger

REPRESENTING

Region Five ATP Representative Cass Co. Co. Hwy. Engineer, ATP Rep. Co. Hwy. Engineer City Engineer Co. Hwy. Engineer City Services Mgr. Co. Hwy. Engineer Co. Highway Engineer District 3

Region Wide Aviation Region Wide Railroads **Transit**

City Engineer Council Chairman Leech Lake Tribal Council

COUNTY

Cass County **Crow Wing County Crow Wing County Morrison County** Morrison County **Todd County** Wadena County MN/DOT Region Five Area Region Five Area Region Five Area

Crow Wing County Morrison County Cass County

Ex-Officio Members

Kevin Howieson

District 3

MN/DOT

Director's Report

Cheryal Lee Hills



It is safe to say that this has been a challenging year for Region Five. There have been several staff and program changes. Many wondered if there was a future for this organization, and I'm here to tell you......there is! I began my tenure at Region Five Development Commission on April 1, 2006 looking for "a challenge," and I found it.

The change has begun, and the first thing we accomplished was to discontinue the practice of only sharing what we "want" to be. Instead we have become accountable by sharing what we "ARE" and what we "WILL" be.

Sharing a vision is great, and asking for contributions to the vision is great.....but when the day ends.....if there are no positive outcomes of the vision, then we have wasted time and money.

It is evident in the following pages of this annual report that we ARE a great resource, and we ARE involved in those projects that make sense regionally. We ARE participating in productive partnerships, we ARE relevant problem solvers, and overall, we WILL have outstanding effectiveness as an organization that serves the communities within our region.

I have learned that Region Development Commissions – RDC's as a whole operate much like units of governments, however, need to be as responsive as private enterprise. I have witnessed that obtained balance by the other RDC's across the state.

During the restructuring and salvation of R5DC the support of the Executive Directors and support staff from the other Minnesota RDC's has been of enormous benefit. I would like to express sincere appreciation to the Minnesota Regional Development Organization – MRDO, for your mentoring support and for providing the legal services of Kevin Walli from the firm of Fryberger, Buchanan, Smith & Frederick, who assisted us with several legal issues.

I would regret not thanking Cliff Tweedale, the Executive Director of the Headwaters Regional Development Commission and past employee Jennifer Hawkins for their honest commitment and efforts to "rebuild" Region Five.

The support of the five counties we serve:, Todd, Wadena, Morrison, Cass and Crow Wing are the life line to this organization, and the commitment of the current commission members is to be commended. Special Thanks to Gene Young for his honest approach and great communication skills as our Chair. With a new plan, a new approach and a few more of the "right people on the bus," Region Five can be better than it has ever been.

It is clear that there are several organizations, units of government and communities of which have contributed to the efforts of Region Five. I am excited to work with this talented pool of people. I am confident that be looking for areas where Region Five can assist the local communities to meet their goals, and by working in the areas of need which are not yet being served, we will be on the path to achieve our mission.

ECONOMIC DEVELOPMENT

The Economic Development Department of Region Five serves as the federally designated Economic Development District of the region. This designation has enabled the Region Five counties to receive federal grants through the Economic Development Administration.

Technical assistance was provided to one community in the region in applying for US EDA infrastructure funds.

North Central Economic Development Association

The ED Department administers the EDA regional revolving loan fund for North Central Economic Development Association (NCEDA). The organization maintains a 501 c(3) status and has its own full corporation and board of directors. The NCEDA Full Corporation met twice in FY06 and the NCEDA Board of Directors met 12 times. In 2006 eleven loans were closed, 85 jobs were created/retained, NCEDA distributed over \$385,500 and leveraged almost \$5 million in private sector investment. 5 businesses were located in Cass County, 1 each in Crow Wing, Morrison and Todd Counties and 3 in Wadena. The average loan amount for last year was just over \$35,000.



Anne Hanson ED Assistant

We currently have 45 loans outstanding. At FY end, funds outstanding total just over \$1.3 million and funds available are over \$463,000. The optimum available balance is 25% for each account; they are presently 26% and 21% respectively. Funds in the #300 and #320 accounts (balance \$331,106) are available to all five of the counties; funds in the #330 account (balance 132,567) are available to all counties except Crow Wing.

One loan of \$46,100 was charged off this year. Since the loan fund began in 1986 there have been 15 loans charged off. The total amount borrowed was \$264,000 and the amount charged off was \$160,429; interest collected was \$40,500. It is interesting to note that of the fifteen loans charged off four of them had no owner's equity injection of cash. Overall default rate on NCEDA loans is about 8%. Region Five provides subordinate, gap funding in participation with area lenders; these loans are a bit riskier and is the portion that the local lender is not comfortable with.

Region Five partnered with other local economic development professionals in 2005 and continued the practice in 2006 of holding informational sessions in each of the five counties to acquaint financial officers in Region Five with funding guidelines and lending opportunities that are currently available. The Small Business Development Center, Central MN Initiative Foundation, U.S.D.A. and Minnesota Business Finance Corporation also showcased their programs. Lenders were asked to express/share the opinions, ideas and needs of their particular institution. All of these meetings were well attended and was a way to remind lenders that Region Five provides gap funding for start-up and expansion of regional businesses. These lenders provide the initial contact information to applicants of NCEDA funding.

Job Opportunity Building Zone Administration

The JOB Zone Administrator's report was submitted in June 2006. A total of thirty projects have been approved since the program began in FY2004. Twenty JOBZ projects were completed in the first year. This slowing down of JOBZ projects was anticipated by state officials in year two of the 12 year program. A prevailing wage statute was added to JOBZ in 2005 that is also contributing to the slow down. In July 2006 a new minimum wage of \$10.58 will take effect for new applicants in the program (110% of the U.S. poverty threshold). Over 73% of the 2005 projects involved manufacturing companies that offered an average of \$11.80 per hour in wages and benefits (statewide the average for 2005 was \$11.41). 45% of the projects involved business expansion, another 45% relocated, generally from within the same community. There was one business startup, a plastics manufacturer. This 2005-2006 activity has created/retained over 406 jobs in Region Five and over 356 of these jobs were related to manufacturing. Over \$8 million in capital investment was generated. Region Five maintains a JOBZ website for the five-county region that can be accessed at: http://www.regionfive.org/economic_development/tax_free_zones.html

Collaborative Initiatives

Network 5 meetings were held bi-monthly in various locations throughout Region Five. Each meeting was attended by 20–40 participants. Speakers were provided at each meeting and included representatives from University of MN Extension, the Center for Rural Policy and Development, Home Town Minnesota and the Minnesota Department of Employment and Economic Development (DEED). Organizations such as EDA, DEED, and USDA have been represented at each meeting, as well as local economic development organizations. These meetings have reinforced a strong economic development presence in Region Five and are essential to developing and maintaining connections to development and funding organizations for the future of the region. Funding to sustain this group was provided by MN Power in May 2006. It should be noted that guests from other parts of the state have attended Network 5 meetings in hopes of forming a similar group in their own area. Many of the guests have stated that the free exchange of information, cooperation and networking found in this group is refreshing and unique.

An Economic Development Advisory Council comprised of regional and state economic development professionals was formed in 2006. This group initially met three times during the year to identify assets and barriers and to develop a five-year vision for the future of the area. The council will also aid in the development of the yearly Comprehensive Economic Development Strategy (CEDS) document. Expectations are for this group to meet twice a year to review the needs and offer direction and focus for the growth of the region.

Region Five collaborated with Initiative Foundation, BLADC, Mille Lacs Band Corporate Commission and others to spearhead the Enterprise Network System Analysis (ENSA) working group. A grant for a consultant was written by Region Five staff and approved by the Initiative Foundation. The system helps identify manufacturing clusters and related opportunities for business growth. Early in 2006 the RFP was sent out for a consultant experienced in data analysis. A 15 member steering committee was formed with private and public sector members to guide this process in cooperation with the consultant and will identify a target industry to concentrate efforts. This three month project will identify companion industries that will strengthen existing businesses in the region. Funding for this project was provided by the Initiative Foundation and MN Power.

REGIONAL TRANSPORTATION INITIATIVES PROGRAM

Administration

Mn/DOT Grant Administration

Throughout the year staff has worked to fulfill the program obligations of the Minnesota Department of Transportation (Mn/DOT) planning grant contract by monitoring local, state and federal transportation programs.

Transportation Advisory Council

The Transportation Advisory Council (TAC) met four times during fiscal year 2006. Each meeting was coordinated and facilitated by the Region Five Transportation staff.



Chris Etzler

At the February meeting candidate projects for the 2009 and 2010 State Transportation Improvement Program (STIP) were reviewed and ranked. Table 1 lists projects that were awarded Federal Funds.

Table 1									
Agapeti	Route	Project Description	Estimated Cost & Funding Source						
Agency Route		FIQEE DESCRIPTION	Federal	Local	Local %	Total			
	Artist (aser	2009 FUNDED FEDERAL PROJECTS							
Mn/DOT	RR Xing	Close Lttl Pine Tr Xing, constrct cnnctn to CSAH 36	\$200,000	30	0%	\$200,000			
City of Brainerd / Crow Wing Co	Transit	Transit Vehicle replacement, PTMS Class: 400 - 2 Vehicles for 2009	\$96,000	\$24,000	20%	\$120,000			
Wadena Co Friendly Rider	Transit	Transit Vehicle replacement, PTMS Class: 400 - 1 Vehicle for 2009	\$48,000	\$12,000	20%	\$60,000			
Baxter City	New Route	Construct RR Crossing - Potlatch	\$251,200	\$62,800	20%	\$314,000			
Crow Wing Co.	CSAH 4	Grading, Aggr. Base, Bit. Surfacing	\$912,000	\$228,000	20%	\$1,140,000			
Brainerd City	MSAS 126	Reconstruction CSAH 48 to SW 4th St	\$640,000	\$160,000	20%	\$800,000			
Morrison Co.	CSAH 12	Reconstruction	\$1,200,000	\$300,000	20%	\$1,500,000			
Crow Wing Co.	CSAH 15	Bit surfacing of gravel shoulder for bikeway	\$222,660	\$55,665	20%	\$278,325			

		2010 FUNDED FEDERAL PROJECTS				
City of Brainerd / Crow Wing Co	Transit	Transit Vehicle replacement, PTMS Class: 400 - 1 Vehicle for 2010	\$49,600	\$12,400	20%	\$62,000
Baxter City	New Route	Construct RR Crossing - Cypress	\$242,400	\$60,600	20%	\$303,000
Todd Co.	CSAH 2	PM Bit Ovelay, Agg shidr & Misc Sfty Impromnts	\$560,000	\$140,000	20%	\$700,000
Cass Co.	CSAH1 (N)	Grading, Aggr. Base, Bit. Surfacing	\$1,082,000	\$358,000	25%	\$1,440,000
Wadena Co.	CSAH 23	Grading, Aggr. Base, Bit. Surfacing	\$784,000	\$196,000	20%	\$980,000
Todd Co.	CSAH 24	Shidr Windeng, PM Bit Surfacing, Misc Sity Impr	\$608,000	\$152,000	20%	\$760,000

Central Minnesota Area Transportation Partnership

Transportation staff also participated in several Area Transportation Partnership (ATP) activities including the development of the Area Transportation Improvement (ATIP) and State Transportation Improvements Programs. The development of the ATIP and STIP required coordination between local road authorities and state and federal funding sources. Staff coordinated the TAC's responsibility for reviewing FY2009 and FY2010 annual eligible federal project selection process, culminating in a well documented approved list of local priority projects.

\$3,569,860

Modal Transportation Activities

Transit

During the course of FY2006, Region Five Transportation staff continued to monitor regional transit service. Staff participated as a funding/ranking reviewed of applications for Section 5310 public vehicles in the Mn/DOT District 3 area, and provided application assistance to existing or new applicants.

In the fall of 2005 Region Five was asked by Cass County to determine the feasibility of a collaborative effort with existing area transit providers and Cass County to meet the counties needs for transit services. A short seven question survey was emailed or mailed to all of the systems operating around the borders of Cass County. A summary of the responses as well as a list of recommendations was given to Cass County.

In the spring of 2006 Region Five began working with Todd County on a Needs Assessment for transit services. That project is currently in progress with a survey having been mailed and tabulated.

Trails

Regional trails planning and inventory development moved forward in FY2006. Region Five assisted several communities and organizations with trails by either participating in their planning process, grant writing or technical assistance.

Mn/DOT District 3 Activities

Region Five staff has been involved in several District 3 activities. Those include the District's Long Range Transportation Plan, the Trunk Highway 210 Corridor Study, and the Brainerd/Baxter Origin & Destination study.

Local Road Authority Projects

Region Five completed a milestone project in 2005; the Scandia Valley Road Recording. This project had been several years in the works and thanks to hard work from the Township Board, County Commissioners and County staff this project is completed.

Staff continuously links with local road authorities to provide technical or projects assistance throughout the fiscal year. One ongoing program is township assistance with recording their public interest in existing town roads in county offices. Road system management concerns are assisted with draft or sample policies/ordinances customized to deal with local issues or concerns.

Inter-Regional/State-Wide Transportation Activities

Staff participates with other RDC Transportation Program activities through communications and quarterly planner meetings held throughout the state. Region Five staff is representing the RDC Transportation Planners on the Statewide Functional Classification Update Advisory Committee that is looking to have a system update this winter.

Major 2006 Projects

Public Transit/Human Service Coordination Plan

In July Region Five entered into a contract with Mn/DOT and the Department of Human Services to develop a local coordinated transit plan. To assist in the development of this plan Brenton Holper has been hired on. This project is currently underway and is set to be completed in November of 2006.

Regional Transportation Plan

Work is currently underway on a Regional Transportation Plan for Region Five. The Region Five Development Commission is authorized by state law (MS462.383-398) to carry regional planning efforts. The Region Five/MnDOT Annual Planning Grant Agreement includes responsibility for providing a Regional Transportation Plan that reflects historical and projected modal transportation system needs, funding responsibility, and projected funding sources to meet regional system requirements.

The State of Minnesota developed its first thorough state wide transportation plan in 1977, which took over four years to complete. Upon finishing that plan, state-wide Regional Development Commissions took on the task of completing their individual Regional Transportation Plans.

Region Five developed its first regional transportation plan in 1982, and updated it again in 1989 and again in 1992. It has been determined a new version of the regional perspective of the combined but separate road authority needs, responsibility, and funding, is in order. This includes the state, county, city, and town road systems.

The Regional Transportation Initiatives Program has undertaken to construct a new version of regional transportation efforts, needs, and funding, in an informational partnership with Mn/DOT District 3, and in a collaborative spirit with all local road authorities.

The expected completion date of this project is June of 2007.

Statewide Functional Classification Update Advisory Committee

Functional classification is the grouping of streets and highways into classes or systems according to the character of service they are intended to provide. Basic to this process is the recognition that most travel involves movement through a network of roads. Functional classification defines the role that any particular road or street plays in serving the flow of trips through an entire network.

Federal law requires states to develop and update a functional classification system. Minnesota's last update was in 1993.

The FHWA's guidelines provide the concepts, criteria, and procedures to be used to establish a functional classification system. The application of these guidelines will be overseen by an advisory committee consisting of Mn/DOT and local government stakeholders. Technical evaluation will be conducted by the Office of Investment Management and reviewed by both the advisory committee and local units of government. Local units of government, with assistance from the Regional Development Commissions and MPOs, will evaluate the system cooperatively. Final determination of the system will be made by Mn/DOT in cooperation with local units of government.

The anticipated completion of this update is fall of 2006.

Current Committees:

RDO Transportation Planners (Co-Chair)
Functional Class Updated Advisory Committee
TH 10/Wadena Technical Committee
City of Staples New TH 10 Committee
Brainerd/Baxter OD Study
BLACC RBC
ATP TE App Review Sub-Committee

To learn more about the Regional Transportation Initiatives Program visit <u>www.regionfive.org</u> and click on Transportation.

HOUSING DEPARTMENT - REPORT FOR FISCAL YEAR 2006

Staff has been busy in FY2006 completing and selling affordable housing as well as creating new marketing materials, providing information and program presentations to communities, recruiting program participants, applying for grants to supplement existing programs, completing necessary reports and data collection for all of its housing programs.



Anne Hanson

Affordable Housing

Fiscal Year 2006 was a year of change for the Housing Department as the department was downsized in order to curb costs and to become more efficient and competitive while providing affordable housing to WorkForce families. Late in FY2006 a licensed contractor was hired to oversee future construction projects undertaken by the region. As the year began, two Institution Community Work Crews (ICWC) were working full time, it soon became evident that there was not enough work for both of the crews and one was eliminated about half way through the year. Region Five arranged for the remaining crew to attend educational classes at Central Lakes College. The crew will receive instruction on OSHA safety practices and training in preferred construction methods. A series of "open house" viewings were held on Saturdays in Clarissa and Brainerd seeking qualified buyers. These houses have since been sold. The crew will be soon beginning work on multiple sites in the communities of Pequot Lakes and Brainerd. Three homes will be built on one sub-divided lot in Pequot Lakes next to the school. This lakes area location is growing over 50% faster than other communities in the state. Sharon Thurlow of Pequot Lakes HRA aided in the negotiations, procurement and development of these lots. It is our goal to have another five homes started and available for the crew to work on through the winter months.

In FY 2006, Region Five applied for and received a CASA funding grant from MHFA. Six low to moderate income families can receive up to \$130,000 each for the purchase of a home constructed by Region Five. Funding is accessed through Wells Fargo Bank of Baxter and currently consists of a below market interest rate for up to 40 years.

Self Help Housing

The Self Help Housing Program application was approved by USDA-Rural Development in September 2004. Construction by four qualifying families began immediately. The SE Brainerd homes were finished in the fall of 2005. The grant proposal was to complete twelve homes in the two-year grant cycle and we anticipated starting another construction group in the spring of 2007. Over three thousand flyers were distributed throughout Crow Wing and Cass Counties in employee pay envelopes, at retail stores, in area businesses and community centers. An ad was placed on the Charter Cable Realty channel that ran for 2 months and the program was promoted at the Crow Wing County Fair in August. Many, many applications were sent out and returned to USDA-Rural Development.

NCALL, the organization that oversees the program, suggested that the program be placed in suspension until January 2007. This would give us a little breathing room to identify the additional eight participants needed to complete the grant. The suspension in activities was approved by USDA-Rural Development and NCALL in April 2006. Recruiting efforts will continue through the summer months to enroll the needed families.

Bootstraps Homeownership Program

The Housing Department is also quite pleased to have participated in the creation of a new program - the Bootstraps Homeownership Mentoring Program - that will assist additional families in Crow Wing County to become successful homeowners. The program was one of ten initiatives funded throughout the Initiative Foundations fourteen county area. Bootstraps partners a family with a case manager and also a mentor that will assist them in addressing their homeownership goals, creating a realistic plan to meet that goal, and offer supportive assistance as they progress through their plan. The program is monitored by a steering committee made up of representatives from Region Five Development Commission, Brainerd HRA, Lutheran Social Services, as well as the case manager and a representative from the mentor group. The program was funded by a \$25,000 grant from the Initiative Foundation and also received supplemental grants from Bremer Bank and the Brainerd Lakes Area Community Foundation in the amount of \$1,000 and \$2,000 respectively. It was our goal to enroll at least twelve families in the program, along with at least six mentors, and assist eight of the twelve families in successfully entering a homeownership program within a fifteen-month time frame. During the past year, five families have purchased homes and the other enrolled families are continuing with their spending plans and working toward their homeownership goals. An additional four families have recently enrolled in the program.

Fix Up Fund

In the past year, nine homeowners in the region have received funding through the Fix Up Fund Loan Program. These loans totaling over \$165,000, allowed homeowners to increase energy efficiency, remodel kitchen areas, repair roofing, replace old windows and doors, and complete garage space in their individual homes.

Housing Advisory Committee

Also over the past year, the Housing Advisory Committee met six times to discuss housing issues and challenges that face organizations in rural Minnesota. Members exchange information on the programs, progress and initiatives they are working on and share what works and what doesn't.

After a review of the by-laws and structure requirements, the Region Five Development Commission decided to dissolve the R5DC Housing Advisory Committee.

ISTS

The Region Five Individual Sewage Treatment System (ISTS) program began in Wadena County in 2001 with funds provided by the Minnesota Department of Agriculture. Crow Wing (2002) and Cass (2003) counties elected to participate shortly after that. There have been minor changes to the program each year. Originally, the program was available only to low income residents. Since then, it has expanded to include anyone that can show repayment ability with preference given to year-round residents. 20 loan applications were received in FY2006; eighteen were approved, two were denied. To date 73 residents have accessed over \$365,000 through this program in the past five years; none of the loans have gone into default.

Central Minnesota Council on Aging Program Development and Coordination in Region 5 July 1, 2005 to June 30, 2006

A significant segment of Program Development & Coordination (PD&C) involves the state's Community Service/Services Development (CSSD) Grant program. The CSSD Grants are focused to provide services that will allow seniors to remain in their homes and out of long term care as long as possible. While the state makes the grants available, PD & C staff have the task of providing technical assistance to potential grant applicants in order to create strong, viable grant proposals. In addition, CMCOA provides on-going technical assistance for CSSD grantees and also provides a no-cost evaluation of grant proposals for our area organizations. In July of 2005, the state announced that eight organizations in Region 5 were awarded at total of nearly \$480,000. In May of 2006, five programs from four different organizations in Region 5 were awarded approximately \$675,000. As a result, 13 different programs in Region 5 received new funding to the tune of approximately \$1,155,000.

PD & C staff has taken a lead role in planning and implementing the Conference on Aging that takes place the first Wednesday of June each year in Staples. When CMCOA came onboard in 2004 the conference had 88 senior participants, only 14 vendors, no real sponsors for the event and charged seniors \$15 each to attend. Since CMCOA has been involved in planning the conference, it has grown to more than 200 senior participants, 32 vendors and 5 sponsors in 2006. In addition, seniors are now only charged \$5 to attend this daylong celebration.

The Todd County Aging Coordinator partnered with PD & C staff the to create the Todd County Senior Services Provider Network (TCSSPN) that now meets bi-monthly throughout various sites in Todd County. While the group meets and shares agency information, the group's first task was to assess transportation options for seniors and to create an easy-to-read Senior Transportation Resource. One thousand "Repositional

Labels" were created and are being distributed to Todd County Seniors and their families. The entire project was financed by four partners in Region 5: Lakewood Health System, Senior LinkAge Line, Long Prairie Hospital and the Todd-Wadena Community Trust. The current focus of the network is to study senior housing options in Todd County.

In addition to the TCSSPN, PD & C staff meets with the Wadena Senior Council, Cass County Senior Service Providers, Todd County Council on Aging, Morrison County Healthy Community Collaborative and the newly formed Morrison County Senior Service Providers. CMCOA also has the lead in the North Central (Region 5) Senior Leadership Group.

In April of 2005, more than 120 seniors participated in the Training and Encouraging Senior Activity (TESA) event in Brainerd co-sponsored by CMCOA and the Lakes Area Senior Activity Center. As a result of this partnership aimed at physical activity for seniors, discussions are underway with Wadena County Public Health and in the Brainerd area to create additional senior exercise opportunities.

Senior LinkAge Line® 2006 Call Volume Face to Face

Face to	Jan	Feb	March	April	May	June	July	Aug	Sept	Oct	Nov	Dec	Total
Face	·				_								
Stearns	67	121	79	90	65	43							465
Benton	21	31	23	20	10	11							116
Sherburne	15	3	5	9	7	10							49
Wright	7	40	44	64	9	11							175
Cass	14	5	12	15	15	17							78
Crow Wing	59	35	56	59	125	23							357
Todd	51	29	78	41	42	22							263
Morrison	14	42	11	49	22	8							146
Wadena	21	11	35	46	30	10							153
Pine	25	54	47	36	35	3							200
Kanabec	35	27	37	48	37	2		-					186
Mille Lacs	11	28	5	22	6	1							73
Chisago	6	13	11	11	2	0							43
Isanti	12	21	21	11	12	0							77
Other	18	9	16	20	29	6							98
Total	376	469	480	541	446	167							2479

SENIOR PROGRAMS

The Senior Outreach Specialists of the Region Five Development Commission were very active in 2005, primarily focusing on Medicare Part D education/outreach and enrollment. They also forged many relationships with health care providers and other service agencies within the entire five county area. The trained SHIP Volunteers were absolutely remarkable during this time period by donating hundreds of hours to the success of Senior LinkAge Line. The numbers listed below include the sessions/one-on-one visits our volunteers donated as well.



Sharon Notch

Sharon Notch (Todd, Wadena, Morrison Counties)
Total Calls: 4,422
Wadena County 26% of calls
Todd County 34% of calls
Morrison County 34% of calls
6% included Ottertail, Becker, Douglas County, etc.



Kathie Phillips

Kathie Phillips (Partial Todd County and Cass/Crow Wing Counties)
Total Calls: 2,396
Cass County 16%
Crow Wing County 69% of calls
Todd County 10% of calls
5% included Becker, Clearwater, Mil Lacs, etc.

Revenue Expenses Indirect Break Out

Fiscal Year Month	12							
riscal rear Monut	Jun	-06	100%	Jun-(06	Jun	-06	100%
	W/O Indire		%	Indire		W Indired		%
Acct # Description	Budget	Actual	of Bdgt	Budget	Actual	Budget	Actual	of Bdgt
400 Federal Grant Revenues	172,563	44,150	26%	0	0	172,563	44,150	26%
402 Local Tax Levy	201,110	241,255	120%	. 0	0	201,110	241,255	120%
403 Miscellaneous Revenues	425	9,269	2181%	0	1,841	425	11,109	2614%
404 Workshop Registrations	6,441 104,500	500	8% 68%	0 0	0	6,441 104,500	500 70,893	8% 68%
406 PYMTS FROM OTHER AGENCIES 407 Office Rent Received	104,500	70,893 114	0%	. 0	0	104,500	114	0%
408 FIX UP FUND ADMIN FEES	0	1,105	0%	0	0	0	1,105	0%
401 In-Kind Contributions	3,000	0,100	0%	.0	0	3,000	0	0%
411 State Grant Revenues	50,000	50,000	100%	Ö	Ö	50,000	50,000	100%
412 Local Contracts & T.A.	235,636	104,873	45%	0	0	235,636	104,873	45%
413 Affordable Housing Sales	1,500,000	494,570	33%	0	0	1,500,000	494,570	33%
414 OTHER GRANTS/AWARDS	0	23,500	0%	0	0	0	23,500	0%
415 JOBZ ADMINISTRATIVE INC	0	8,285	0%	0	0	. 0	8,285	0%
426 ISTS Loan NSF/Penalties	0	15	0%	0	0	0	15	0%
428 Principal Repaid 429 Origination Fees	0 1,300	46,314 2,896	0% 223%	0 0	0	0 1,300	46,314 2,896	0% 223%
430 Interest Income On Loans	4,700	6,960	148%	0	0	4,700	6,960	148%
431 FIX UP FUND RECRONG FEES	4,700	207	0%	0	0	4,700	207	0%
432 FIX UP FUND REPAYMENTS	ő	125,793	0%	ő	0	Ö	125,793	0%
434 Sta Mkt Vlu Hmstd Cr Pmnt	17,481	20,782	119%	Ö	Ō	17,481	20,782	119%
435 Product/Service Income	1,000	18	2%	0	0	1,000	18	2%
436 Int Inc Deposits	1,853	1,958	106%	0	0	1,853	1,958	106%
Total Revenue	2,300,009	1,253,457	54%	0	1,841	2,300,009	1,255,297	55%
500 Salaries	331,033	190,769	58%	89,522	94,871	420,555	285,640	68%
505 Fringe Benefits	126,739	53,096	42%	34,274	26,957	161,013	80,053	50%
507 PERA (Employer Share)	0	. 0	0%	0	10	0	10	0%
512 Unemployment Compensation	2,100	0	0%	0	0	2,100	0	0%
515 Consultants	1,250	18,489	1479%	500	18,847	1,750	37,335	2133%
516 Audit/Legal	1,625	7,409	456%	6,800	6,228	8,425	13,637	162%
517 Staff/Comm Travel - Meals	300	937	312%	1,100	503	1,400	1,440	103%
518 Internet Services	0	931 764	0%	0 65	150 209	0 390	1,081 973	0% 250%
519 Meeting Expense Misc 520 Staff Travel - Mileage	325 3,215	6,465	235% 201%	1,500	319	4,715	6,784	250% 144%
521 Consultant Travel	0,210	201	0%	0	426	0	627	0%
522 Commission Travel	6,325	6,861	108%	Ő	0	6,325	6,861	108%
523 Commission Per Diem	14,700	13,950	95%	0	0	14,700	13,950	95%
526 Staff/Comm TrvI-Lodging	0	463	0%	500	85	500	548	110%
527 Staff Trvl Transportation	0	1,160	0%	150	87	150	1,248	832%
530 Reproduction & Printing	5,050	1,163	23%	1,500	692	6,550	1,855	28%
531 Telephone	0	2,116	0%	8,670	8,058	8,670	10,175	117%
532 Rent	8,098	414	5%	14,407	11,252	22,505	11,666	52%
533 Staff Car 534 Postage	7,976 1,430	3,189 1,935	40% 135%	920 4,600	(879) 3,035	8,896 6,030	2,310 4,970	26% 82%
535 Office Supplies	950	2,246	236%	6,145	3,633	7,095	5,880	83%
536 Lease: Office Equipment	10	2,240	0%	7,500	9,084	7,510	9,084	121%
537 Computer Supplies	2,000	43	2%	200	1,054	2,200	1,097	50%
538 JOBZ Marketing Expenses	0	120	0%	0	0	0	120	0%
539 Equipment Supplies	0	0	0%	1,000	640	1,000	640	64%
540 Insurance - Office	0	0	0%	9,960	17,888	9,960	17,888	180%
541 Equipment	15,000	1,961	13%	0	297	15,000	2,258	15%
542 Maintenance - Equipment	1,120	0	0%	8,000	3,592	9,120	3,592	39%
543 Maint Agreements - Office Equip 545 Books, Maps & Memberships	0 4,600	101 1,560	0%	0 3 550	542 2,921	0 8,150	643 4,481	0% 55%
546 Maint Agrmts-Cmptr Sftwr	4,000	874	34% 0%	3,550 0	532	0,150	1,405	0%
547 Program Marketing	0	60	0%	0	. 0	0	60	0%
551 Debt Service Int Expense	50	11,967	23934%	Ö	Ö	50	11,967	######
556 Consultant Meals	. 0	0	0%	0	23	0	23	0%
557 Consultant Lodging	0	0	0%	0	58	0	58	0%
560 REG FIVE SPNSRD WKSHP M/E	0	0	0%	0	482	0	482	0%
561 Subscriptions	0	0	0%	0	300	0	300	0%
562 Region Five Marketing	1,750	0	0%	0	0	1,750	0	0%
563 Workshop Expense	5,550	1,054	19%	1,000	104	6,550	1,054	16%
569 Bank Service Charges	0 1 750	13 169	0% 10%	175 5.000	194	175 6 750	206	118% 21%
570 Miscellaneous Expense 571 Depreciation	1,750 0	0	10% 0%	5,000 26,000	1,249 0	6,750 26,000	1,418 0	21% 0%
573 Document Stoage/Destruct	0	0	0%	185	213	185	213	0 /0
575 Pmts. to Other Agencies	20,000	34,307	172%	0	0	20,000	34,307	172%
576 Loan Interest to Region Five	0	2,964	0%	0	0	0	2,964	0%

	Jun-06		100%	Jun-06		Jun	100%	
	W/O Indire		%	Indirect		W Indirect BrkOut		%
Acct # Description	Budget	Actual	of Bdgt	Budget	Actual	Budget		of Bdgt
577 Cr Bur Rpts\Othr Ln Csts) Daaget	1,285	0%	0	0	0	1,285	0%
	0	329	0%	0	. 0	0	329	0%
578 Loan Closing Costs					0	0	162,370	0%
579 Loans Disbursed	0	162,370	0%	0			•	
580 Nwsppr/Radio/Other PSA	0	479	0%	100	2,631	100	3,110	3110%
597 Indirect Costs	233,323	214,342	92%	(233,323)	(214,342)	0	0	0%
701 TRAVEL - LOCAL	13,857	421	3%	0	. 0	13,857	421	3%
708 OFC EQUIP - CELL PHONE	0	345	0%	0	0	0	345	0%
712 SITE TOOLS - TRAILER	0	15	0%	0	0	0	15	0%
713 SITE TOOLS - MISC CONSTR	0	3,351	0%	0	0	0	3,351	0%
715 SITE TOOLS - MISC	. 0	(3,349)	0%	. 0	. 0	. 0	(3,349)	0%
721 SUPPLIES - PPR\LTRHD\ENV	0	106	0%	0	0	0	106	0%
729 SERVICES - ADV/OTHER	0	331	0%	0	0	0	331	0%
731 OTHER - RENTAL	. 0	43	0%	Ö	Ŏ	Ö	43	0%
732 OTHER - UTILITIES	Ö	415	0%	0	0	0	415	0%
	0	33	0%	0	0	0	33	0%
733 OTHER - MAINT				0				
753 VAF - MILEAGE	0	146	0%		0	0	146	. 0%
Total Direct Expenses	810,126	748,412	92%	0	1,840	810,126	750,252	93%
601 Framing Materials	0	99,028		0	0	0	99,028	
602 Foundation Materials	0	0		0	0	0	0	
The second secon	0	0		0	0	0	0	
603 Roof System/Roofing					_			
604 Wall Panels	0	5,756		0	0	0	5,756	·*
605 Utilities Hook-up	0	0		0	0	0	0	
606 Paint/Stain/Varnish	0	746		0	0	0	746	
607 Flat Work/Footings	0.	18,422		0	0	0	18,422	
608 Floor Coverings	0	15,643		0	0	0	15,643	
609 Appliances	0	3,968		0	0	0	3,968	
611 Cabinets/Counters	O	8,317		0	0	0	8,317	
612 Gravel/Backfill	0	3,798		0	0	0	3,798	
613 Rentals	0	14,706		0	0	. 0	14,706	
614 Other Costs	0	5,688		0	0	0	5,688	
615 Crew Chief	0	107,472		0	0	0	107,472	
616 ICWC Crew	. 0	23,114		0	0	0	23,114	
617 Electrical	Ö	21,755		ō	ō	ō	21,755	
618 Plumbing	ő	27,115		0	0	0	27,115	
619 Heating	ő	36,148		0	0	0	36,148	
	0	10,910		0	0	0	10,910	
620 Excavating/Site Prep	0.			0	0	0	13,961	
621 Landscaping		13,961						
622 Water/Sewer Hookup	0	0		0	0	0	0	
623 Acquisition Lot	0	85,325		0	0	0	85,325	
624 Acquisition Specials	0	0		0	0	0	0	
625 Adm Overhead	0	240		0	0	0	240	
626 Insurance/Taxes/Permits	0	2,931		0	0	0	2,931	
627 Legal Fees/Appraisal	0	1,675		0	0	0	1,675	
628 Advertising/Marketing	0	1,045		0	0	0	1,045	
629 Development Fee	0	22,281		0	0	0	22,281	
630 Maint./Repair/Warranty	0	5,771		0	0	0	5,771	
631 Closing Costs	0	535		0	0	0	535	
633 Abstract/Title search	0	329		0	0	0	329	
635 Deed Tax	0	0		Ō	0	0	0	
636 Recording Fees	0	690		ő	ő	ő	690	
638 Other Costs	0			0	0	0	(3,572)	
		(3,572)						
639 Drywall	0	0		. 0	0	0	0	
640 Home Inventory Contra	0	0		0	0	0	0	
645 HOUSING CONT (BDG ONLY)	1,481,868	778		0	0	1,481,868	778	
646 Utilities - Elec	0	339		0	0		339	
647 Utilities - Gas	0	1,624		0	0		1,624	
648 Utilities - Water	0	495		0	0		495	
649 Interior Finish Supplies	0	1,035		0	0		1,035	
Total Housing Construction	1,481,868	538,068	36%	0	0	1,481,868	538,068	36%
Total Expenses	2,291,994	1,286,480	56%	Ö	1,840	2,291,994	1,288,320	56%
•		, -,			•			
AGENCY BALANCE	8,015	(33,023)	-	0	0	8,015	(33,023)	<u>_</u>
			•					-

Miller, McDonald, Erickson & Moller, Ltd.

CERTIFIED PUBLIC ACCOUNTANTS MEMBER, AMERICAN INSTITUTE OF CERTIFIED PUBLIC ACCOUNTANTS

513 BELTRAMI AVENUE, P.O. BOX 486 BEMIDJI, MINNEBOTA 55601

GLEN T. LINDSETH, C.P.A. DAVID J. MANS, C.P.A. DON S. HOFFMANN, C.P.A. DAVID J. CRONIN, C.P.A. (218) 751-6300 FAX # (218) 751-0782 e-mail: mmem@paulbunyan.ner http://www.mmemcpa.com

SANDY K. NELSON, C.P.A. DONALD W. ZIERKE, C.P.A. KEVIN D. ONSTAD, C.P.A. JEFFREY T. HAUKEBO, C.P.A.

AUDITORS' REPORT ON COMPLIANCE BASED ON AN AUDIT OF THE FINANCIAL STATEMENTS PERFORMED IN ACCORDANCE WITH THE MINNESOTA LEGAL COMPLIANCE AUDIT GUIDE FOR LOCAL GOVERNMENT

Board of Directors Region 5 Development Commission Staples, Minnesota

We have audited the financial statements of the governmental activities, the discretely presented component unit, each major fund, and the aggregate remaining fund information of Region 5 Development Commission as of and for the year ended June 30, 2004, which collectively comprise Region 5 Development Commission's basic financial statements and have issued our report thereon dated October 1, 2004.

We conducted our audit in accordance with auditing standards generally accepted in the United States of America, and the provisions of the Minnesota Legal Compliance Audit Guide for Local Government, promulgated by the State Auditor pursuant to Minnesota Statutes 6.65. Accordingly, the audit included such tests of the accounting records and such other auditing procedures as we considered necessary in the circumstances.

The Minnesota Legal Compliance Audit Guide for Local Government covers five main categories of compliance to be tested: contracting and bidding, deposits and investments, conflicts of interest, public indebtedness, and claims and disbursements. Our study included all of the listed categories.

The results of our test indicate that for the items tested, Region 5 Development Commission complied with the material terms and conditions of applicable legal provisions.

This report is intended solely for the information and use of the Board, management of the Commission, and the Office of the Minnesota State Auditor and is not intended to be and should not be used by anyone other than these specified parties.

October 1, 2004

Bemidji, Minnesota

Wee A Doell Enideen & Addiction