# Mining Tax Guide



September 000 5

MINNESOTA - REVENUE

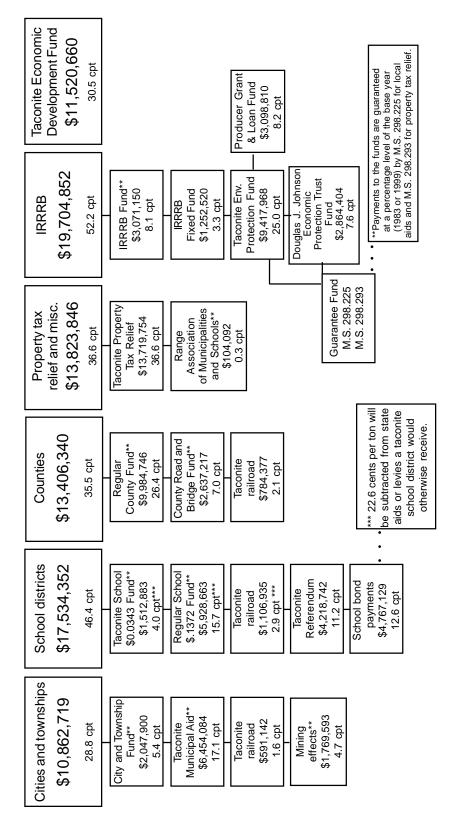
# 2006 Distribution of Taconite Production Tax

# 2005 Production Year

# Total Taconite Production Tax \$86,852,769\* Production tax is \$2.137 per taxable ton.

Production tax is \$2.137 per taxable ton. The three-year average taxable tonnage was 37,765,088 tons.

\* Amount is after \$2,159,544 in tax credits have been applied. Also included is \$8,308,319 from the state general fund (22.0 cpt)



### **Table of Contents**

2006 PRODUCTION TAX DISTRIBUTION Inside front cover	INTRODUCTION	
Minerals and Mining Agencies i	Figure 1 — Iron Ore Production Comparison	
	Figure 3 — History of Minnesota Taconite Production	
INTRODUCTION 1	Figure 4 — Minnesota Taxes Levied on Taconite	
<b>TACONITE PRODUCTION TAX</b> (M.S. 298.24, M.S. 298.28) 5	TACONITE PRODUCTION TAX	
2006 Legislation	Figure 5 — Northeast Minnesota Economic Protection Trust Fund and	
Distribution of Funds (M.S. 298.28)	Environmental Protection Fund	13
Aid Guarantee (M.S. 298.225)	Figure 6 — Taconite Property Tax Relief Fund Balance	
Taconite Production Tax Distribution Calculation	Figure 7 — Taconite Property Tax Relief Fund Distribution	
Taconite Property Tax Relief	Figure 8 — 57% & 66% Taconite Homestead Credit Example - 2006	
Taconite Homestead Credit Example	Figure 9 — Taconite Production Tax Distribution - (1996-2005) Figure 10 — Taconite Production Tax Distributions to Cities & Townships - 2006	
	Figure 11 — Taconite Production Tax Distributions to School Districts - 2006	
DIRECT REDUCED IRON (DRI)23	Figure 12 — Taconite Production Tax School Bond Credits and Payments	18
IRON RANGE RESOURCES24	Figure 13 — Taconite Production Tax Distributions to Counties - 2006	
	Figure 14 — Taconite Production Tax and Tax Revenue - by Company Figure 15 — 2005 Production by Product Type	
<b>OCCUPATION TAX</b> (M.S. 298.01 - 298.18)	Figure 16 — The Changing Trends in Minnesota Taconite Production	
2005 Occupation Tax Final Directive	Figure 17 — Production Tax Rate History & Index Summary (new)	
Backup 2005 Data to Final Directive	Figure 18 — Taconite Produced and Production Tax Collected	22
INCOME TAX WITHHOLDING ON MINING AND	DIRECT REDUCED IRON (DRI)	
EXPLORATION ROYALTY (M.S. 290.923)	Figure 19 — World Direct Reduced Iron Production	23
SALES AND USE TAX - Taconite and Iron Ore	IRON RANGE RESOURCES AND REHABILITATION BOARD	
CAPITAL EQUIPMENT EXEMPTIONS AND REFUNDS 42	Figure 20 — Fiscal Year 2007 I.R.R. Budget	
CAITIAL EQUI MENT EXEMITIONS AND REPUNDS 42	Figure 22 — Taconite Economic Development Pund  Figure 22 — Taconite Industry Investments	
SALES AND USE TAX - Aggregate Material		
AD VALOREM TAX ON AUXILIARY MINING LANDS	OCCUPATIONTAX	2.1
FOR TACONITE OPERATIONS (M.S. 272.01)	Figure 23 — Occupation Tax Mine Value-Taconite	
St. Louis County Mining Land Assessment Schedule	Figure 25 — Occupation Tax Paid By Company (1990 - 2005)	
St. Louis County Willing Land Assessment Schedule	Figure 26 — Reconciliation of Occupation Tax Paid and Production	
AD VALOREM TAX ON UNMINED TACONITE	Tax Tonnages - 2005	
(M.S. 298.26)	Figure 27 — Crude Ore Mined	
AD VALOREM TAX ON UNMINED NATURAL IRON ORE	Figure 28 — Occupation Tax Collected on Iron Ore and Taconite Production	
(M.S. 272.03, M.S. 273.02; M.S. 273.12 - 273.13, M.S. 273.165,	Figure 29 — Taconite Industry Occupation Tax Report Averages on a Per Ton Basis Figure 30 — Taconite Industry Occupation Tax Report Average Cost Per Ton	
M.S. 273.1104)	INCOME TAX WITHHOLDING ON MINING AND EXPLORATION ROYALTY	50
W.S. 273.1104)	Figure 31 — Royalty Paid and Income Tax Withheld	38
AD VALOREM TAX ON TACONITE RAILROADS	Figure 32 — Average Royalty Cost Per Ton of Pellets Produced	
(M.S. 270.80 - 270.88)	Figure 33 — Royalty Costs Per Ton (graph)	39
AD VALOREM TAX ON SEVERED MINERAL INTERESTS	SALES AND USE TAX	
(M.S. 272.039, M.S. 272.04, M.S. 273.165)	Figure 34 — Use Tax Paid	41
(NI.S. 272.03), NI.S. 272.04, NI.S. 273.103)		
TAXES ON OTHER MINING AND/OR EXPLORATION 51	ADVALOREM TAX ON UNMINED TACONITE	4.5
Ad Valorem Tax (M.S. 272 - M.S. 273)	Figure 35 — Unmined Taconite Tax Paid	45
Net Proceeds Tax (M.S. 298.015 - 298.018)	AD VALOREM TAX ON UNMINED NATURAL IRON ORE	
Occupation Tax/Corporate Income Tax (M.S. 298.01)	Figure 36 — Minimum Rates	
Withholding Tax on Royalty (M.S. 290.923) 53	Figure 37 — Iron Ore Ad Valorem Tax Payable	47
Sales and Use Tax (M.S. 297A)	ADVALOREM TAX ON TACONITE RAILROADS	
GLOSSARY OF TERMS	Figure 38 — Taconite Railroad Ad Valorem Tax Assessed	48
	A DAVA LODGIA (TA V. ON CICATODED MANIED A V. INTREDICATO	
MINING INDUSTRY TAX CALENDAR 56	AD VALOREM TAX ON SEVERED MINERAL INTERESTS Figure 39 — Tax Collection and Distribution	40
MINNESOTA MESABI RANGE MAPS 57	Figure 40 — Abstract of Tax Settlement	
	TAXES ON OTHER MINING AND/OR EXPLORATION	
MAP OF NORTHEASTERN MINNESOTA 58	Figure 41 — Index of Other Mining/Exploration Taxes	51
	Figure 42 — Mining Employment and Wages	

### **Minerals and Mining Agencies**

MINNESOTA REVENUE

600 North Robert Street, St. Paul, MN 55101

(651) 556-5556

DANIEL A SALOMONE, Commissioner

GEORGE HOYUM, Director, Petroleum & Special Taxes Division

(651) 556-4713 Fax (651) 297-1939

Fax: (218) 744-7421

tom.schmucker@state.mn.us

bob.wagstrom@state.mn.us

norma.krogerus@state.mn.us

carolyn.koskela@state.mn.us

(218) 744-7424

(218) 720-7724

(218) 744-7400

Fax: (218) 744-7403

(218) 254-7967 x262

Fax: (218) 720-6707

fongaro@taconite.org

**Minerals Tax Office** 

612 Pierce Street, Eveleth, MN 55734-1611

THOMAS W. SCHMUCKER, Admin. Engineer ROBERT WAGSTROM, Mining Engineer NORMA J. KROGERUS, Revenue Tax Specialist

CAROLYN KOSKELA, Secretary

IRON MINING ASSOCIATION

505 Lonsdale Bldg 302 West Superior St

302 West Superior Street Duluth, MN 55802

FRANK ONGARO, JR, President

IRON RANGE RESOURCES (IRR)

P. O. Box 441, 4261 Hwy 53 South, Eveleth, MN 55734

SANDY LAYMAN, Commissioner BRIAN HITI, Deputy Commissioner

MATT SJOBERG, Director, Development Strategies

JEAN DOLENSEK, Adm. Services Director jean.dol DOUG GREGOR, Assistant Attorney General doug. DANIEL JORDAN, Mining & Minerals Program Supervisor

GUNNAR JOHNSON, Assistant Attorney General

gunner i

gunner.johnson@ironragneresources.org

sandy. laymen @iron range resources. org

matt.sjoberg@ironrangeresources.org

doug.gregor@ironrangeresouces.org

dan.jordan@ironrangeresources.org

jean.dolensek@ironrangeresources.org

brian.hiti@ironrangeresources.org

MINNESOTA DEPARTMENT OF NATURAL RESOURCES (DNR)

500 Lafayette Road, St. Paul, MN 55155 (651) 296-4807 Fax: (651) 296-4799

GENE MERRIAM, Commissioner

DNR Lands & Minerals Division

 500 Lafayette Road, St. Paul, MN 55155
 (651) 296-4807

 Fax: (651) 296-5939

 KATHY LEWIS, Transaction Manager
 (651) 296-9564

(651) 297-1125

(218) 720-4274

DAVE OLSON, Assistant Director DENNIS MARTIN. Mineral Potential

Lands & Minerals Division

1525 Third Avenue East, Hibbing, MN 55746 (218) 262-6767 Fax: (218) 262-7328

MARTY VADIS, Director

ARLO KNOLL, Reclamation Manager

PETER CLEVENSTINE, Manager of Engineering

NATURAL RESOURCES RESEARCH INSTITUTE

University of Minnesota, Duluth

5013 Miller Trunk Hwy., Duluth, MN 55811 (218) 720-4294 Fax: (218) 720-4219

MICHAEL LALICH, Director DONALD FOSNACHT, Director

Center for Applied Research and Technology (218) 720-4282

Larry Zanko, Research Fellow

Coleraine Minerals Research

Box 188, Coleraine, MN 55722 (218) 245-4204 Fax: (218) 245-4219

DAVID HENDRICKSON, Director, Minerals Research

ST. LOUIS COUNTY INSPECTOR OF MINES

St.Louis Co.Garage

7823 Highway 135 East, Virginia, MN 55792 (218) 742-9840

BARRY D LESAR, Inspector of Mines

The *Minnesota Mining Tax Guide* is published by the Minnesota Department of Revenue. Alternative formats for persons with visual impairments or other disabilities are provided upon request.

For persons with hearing impairments, call TTY (651) 297-2196 or toll-free through the Minnesota Relay Service at 711.

# The 2006 Mining Tax Guide can be found on the Minnesota Department of Revenue website:

### To find the guide:

- At the bottom of the home page, click on Publications
- Scroll down to Other Publications
- Click on 2006 Minnesota Mining Tax Guide

### Minerals tax forms and information:

http://www.taxes.state.mn.us/taxes/special/mineral

### **Contact Information:**

Minerals Tax Office 612 Pierce Street Eveleth MN 55734 Phone (218) 744-7424

### Introduction

The *Minnesota Mining Tax Guide* is published to identify all Minnesota mining-related taxes paid by the mining industry. This book strives to simplify the complicated tax statutes using language that is easy to understand and non-technical narratives, tables, graphs and flowcharts.

### **Taconite Production Tax**

The taconite production tax is the largest tax paid by the iron mining industry. It is a major source of revenue to the counties, municipalities and school districts within the taconite relief area.

The production tax distributed in 2006 is the tax due for the 2005 production year. The taconite production tax rate for concentrates and pellets produced in 2005 was \$2.137 per taxable ton. The taxable tonnage for 2005 is the average tonnage produced in 2003, 2004 and 2005.

The inside of the front cover illustrates where the production tax is distributed. It shows both the cents per ton (cpt) distribution and the total amount distributed to various funds. The funds to which the production tax are distributed are explained on pages 7 through 10, *Distribution of Funds*.

### **State Taxes**

Other major taxes paid by the mining industry are the occupation tax, similar to an income tax, pages 28 - 36, and sales and use tax, pages 40 - 42. These taxes are deposited in the State General Fund.

### **County Taxes**

Other taconite and iron ore ad valorem (property) taxes are paid directly to the counties, pages 44 - 50. These are property taxes assessed on taconite railroads, unmined taconite ore, auxiliary mining lands, unmined natural ore and severed mineral interests.

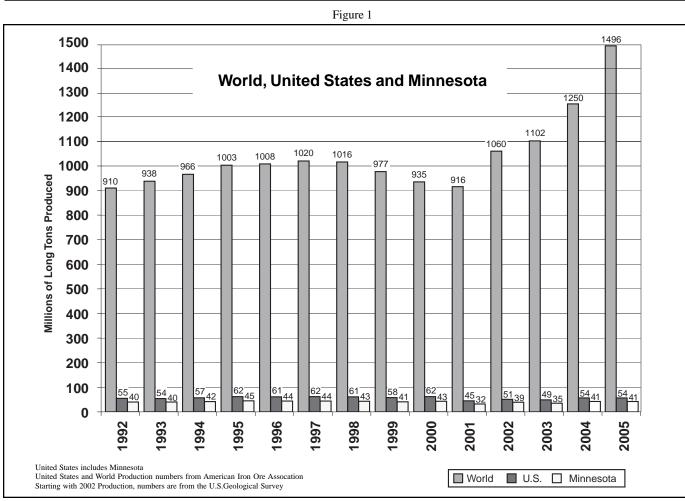
### Taxes on Other Minerals

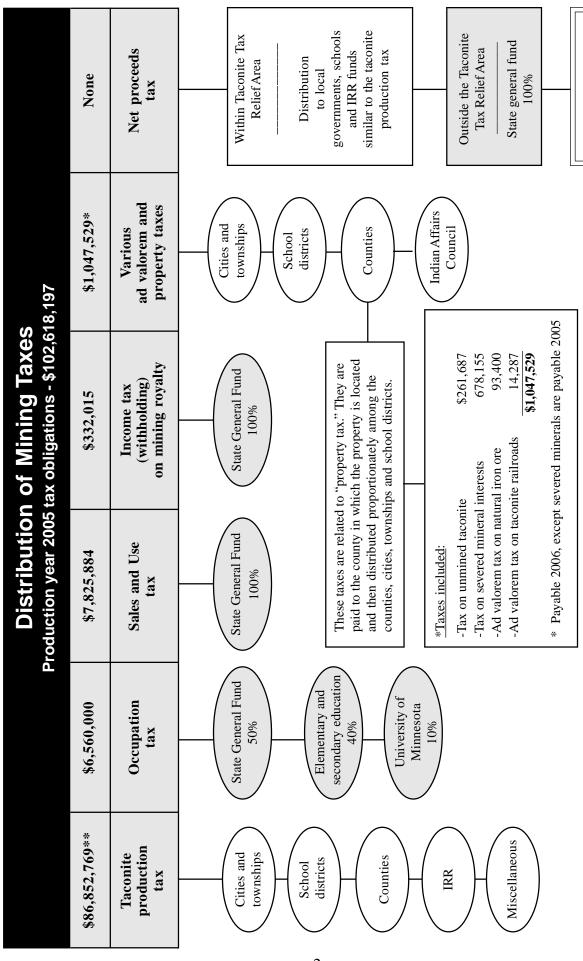
Taxes on minerals other than taconite or iron, such as gold, silver, copper, nickel, lead and other nonferrous minerals are explained on pages 51 - 53.

### **Aggregate Material Sales/Use Tax**

An explanation of sales and use tax on aggregate material is found on page 43.

### **Iron Ore Production Comparison**





\*\* Includes \$8,308,319 appropriation from the State of Minnesota general fund, less tax credits of \$2,159,544.

No minerals subject to

this tax are currently

mined.

Figure 3

### **History of Minnesota Taconite Production**

Year	Butler	Eveleth	Hibbing	Inland	Erie	National	Reserve	Minntac	Total
1951	-	_	_	_	99,977	-	_	_	99,977
1952	_	-	_	_	101,325	-	13,071	_	114,396
1953	_	_	_	_	228,499	_	257,435	133,504	619,438
1954 1955	_	_	_	_	180,669 195,979	_	316,628	413,059 623,491	910,356
1955		_	_		211,698		521,200 4,238,729	618,452	1,340,670 5,068,879
1957	_	_	_	_	487,303	_	5,558,262	766,739	6,812,304
1958	_	_	_	_	2,953,993	_	4,837,258	747,033	8,538,284
1959	_	_	_	_	4,109,000	_	3,763,189	542,106	8,414,295
1960	_	_	_	_	7,144,214	_	5,446,342	799,365	13,389,921
1961	_	_	_	_	6,772,654	_	5,652,522	761,913	13,187,089
1962	_	_	_	_	7,593,349	_	6,153,812	771,890	14,519,051
1963	_	_	_	_	7,852,473	_	8,044,362	798,405	16,695,240
1964	303		_	_	8,009,243	_	9,667,975	827,713	18,505,234
1965	10,700	52,826	_	_	8,039,657	_	10,023,520	877,459	19,004,162
1966	70	1,536,370	_	_	8,551,944	470.019	10,829,799	758,544	21,676,727
1967 1968	1,617,409 2,334,752	1,738,068 1,800,124	_		9,900,479 10,718,707	470,918 839,663	9,695,533 10,002,064	888,950 4,573,743	24,311,357 30,269,053
1969	2,599,906	1,916,899	_	_	10,718,707	2,285,744	10,352,579	6,056,598	33,410,312
1970	2,637,655	1,986,000	_	_	10,743,031	2,728,932	10,825,617	6,426,609	35,347,844
1971	2,647,930	2,055,131	_	_	10,192,628	2,813,242	9,628,920	6,439,695	33,777,546
1972	2,302,971	2,141,233	_	_	9,972,068	2,420,056	9,042,632	8,674,583	34,553,543
1973	2,563,093	2,065,042	_	_	11,657,631	2,578,023	10,424,648	12,540,908	41,829,345
1974	2,523,518	2,171,678	_	_	10,897,352	2,476,793	10,367,742	12,616,204	41,053,287
1975	2,437,411	2,164,677	_	_	10,884,511	2,433,579	10,695,052	12,193,687	40,808,917
1976	2,393,347	2,291,714	303,419	_	10,778,287	2,461,083	10,052,204	12,294,537	40,574,591
1977	1,686,590	2,572,909	2,150,170	232,457	4,646,451	2,621,627	5,033,248	7,428,136	26,371,588
1978	2,507,633	4,924,732	5,408,928	1,925,378	7,424,801	5,096,348	9,154,801	12,927,230	49,369,851
1979	2,552,255	5,604,688	6,250,348	2,238,443	8,820,258	5,367,815	7,033,658	16,492,186	54,359,651
1980	1,575,454	5,778,256	6,800,202	1,407,598	5,679,043	2,896,456	4,582,997	14,147,065	42,867,071
1981 1982	2,194,960 1,040,799	5,879,859 4,611,260	7,125,897 5,703,410	2,385,967 1,792,702	7,943,641 3,963,897	3,424,392 1,291,211	7,643,807 1,520,113	12,381,951 3,307,025	48,980,474 23,230,417
1982	1,556,523	3,265,821	4,205,470	2,136,155	2,045,065	3,270,837	985,318	7,708,073	25,173,262
1984	1,989,952	3,932,117	6,075,049	2,032,164	4,696,117	4,584,782	3,666,288	8,712,123	35,688,592
1985	952,476	2,943,613	5,059,291	1,821,941	4,862,497	4,428,662	3,282,389	9,913,832	33,264,701
1986	Closed	3,455,690	4,881,987	1,807,451	4,232,962 LTV	4,021,372	1,433,898	5,617,695	25,451,055
1987	_	3,481,280	7,685,375	2,118,660	6,774,330	4,314,534	Closed	7,668,870	32,043,049
1988	_	4,238,636	8,653,270	2,247,840	7,888,582	4,607,944	_	11,848,960	39,485,232
1989	_	4,910,384	8,186,626	2,269,177	7,372,667	4,745,024	_	11,846,319	39,330,197
							Cyprus/ Northshore		
1990	_	4,417,255	8,136,923	2,265,876	7,798,292	4,809,930	2,384,061	12,709,299	42,521,636
1991	_	3,374,068	8,016,302	2,337,141	6,887,320	4,850,261	1,986,223	12,470,635	39,921,950
1992	_	3,571,784	7,801,946	2,109,743	6,622,640	4,997,512	1,394,451	12,351,795	38,849,871
1993	_	3,124,040	7,244,015	2,403,766	7,403,623	2,758,923	3,406,029	13,509,891	39,850,287
1994	_	4,862,373	8,192,141	2,511,292	7,470,635	1,732,469	3,434,979 Northshore/CCI	13,473,020	41,676,909
1995	_	5,141,072	8,386,431	2,560,350	7,440,366	5,026,048	3,658,130	12,788,787	45,001,184
1996	_	4,842,571	7,910,004	2,530,053	7,182,697	4,775,999	4,071,680	12,560,634	43,873,638
1997	_	4,964,481	7,479,612	2,388,631	7,168,585	5,108,503	4,059,463	13,646,373	44,815,648
1998	_	4,773,026	7,608,548	2,550,795	6,657,167	5,260,207	4,182,872	13,291,377	44,323,992
1999	_	4,342,770	6,623,571	2,658,663	6,593,497	5,225,632	3,678,803	12,169,971	41,292,907 44,959,816
2000 2001	_ _	3,850,443 4,159,792	8,008,869 5,891,288	2,698,927 2,629,420	7,305,807 69,209	5,459,565 4,371,589	4,075,170 2,648,289	13,561,035 11,858,907	44,959,816 31,628,494
2001	_	4,139,792	7,408,541	2,629,420	09,209	5,463,637	3,979,283	13,794,178	37,511,567
2002	_	United	7,700,341	2,001,129	_	Keewatin	3,717,203	13,774,176	37,311,307
		Taconite				Taconite			
2003	_	1,630,242*	7,769,999	2,657,673	_	4,376,891*	4,683,657	13,231,018	34,349,480
2004	_	4,030,871	8,101,948	2,693,971	_	5,343,915	4,912,594	14,327,728	39,411,027
2005	_	4,836,140	8,147,611	2,558,197	_	5,196,512	4,799,887	13,996,412	39,534,759
Totals	40,125,707	143,644,734	201,217,191	64,631,560	323,555,072	146,936,630	278,103,183	431,885,712	1,630,099,789

Numbers after 1986 do not include flux. Beginning with 1990, all weights are dry. Taconite production tax report tonnages. \*1,552,080 of the 1,630,242 is EVTAC and 78,162 is United Taconite; 1,736,758 of the 4,376,891 is National and 2,640,133 is Keewatin Taconite

Figure 4

	Total taxes per ton	N/A	N/A	\$.34	.34	.29	.74	2.25	3.07	2.55	2.07	1.87	2.22	2.25	2.44	2.48	2.39	2.36	2.33	2.42	2.46	2.39	2.43	2.30	2.26	2.06	2.20	2.38	2.36
	Total tons produced <sup>5</sup>	N/A	N/A	42,259,000	81,923,000	145,015,000	192,013,000	214,883,632	166,940,177	25,451,055	32,043,049	39,485,232	39,330,197	42,521,636	39,921,950	38,849,871	39,850,287	41,676,909	45,001,184	43,873,638	44,815,648	44,323,992	41,292,907	44,959,816	31,628,494	37,511,567	34,349,480	39,411,027	39,534,759
	Total taxes	\$7,881	369,902	14,216,314	27,857,615	42,369,602	142,626,495	483,016,631	512,177,067	64,973,064	66,256,771	73,769,924	87,474,315	95,609,978	97,412,587	96,346,739	95,103,693	98,485,558	104,983,465	106,145,070	110,406,414	105,759,046	100,219,206	103,361,031	71,634,260	77,340,784	75,457,385	93,727,929	93,206,308
aconite	Railroad gross earnings tax <sup>4</sup>	I	\$11,083	2,570,566	5,843,668	7,982,248	12,321,573	14,733,733	10,904,721	1,670,756	1,404,961	1,397,211	I	266,879	263,692	139,193	143,079	140,841	233,034	123,682	122,694	121,413	116,326	108,262	71,861	24,636	20,483	17,208	14,287
sota Taxes Levied on Taconite	School bonds	l	\$122,625	6,410,394	8,372,662	7,518,661	3,841,750	852,437	2,740,712	699,422	673,000	720,208	862,122	980,368	994,841	1,010,205	1,020,631	917,810	925,112	612,273	705,767	629,039	I	I	I	I	I	ı	Ī
xes Levi	Royalty tax <sup>3</sup>	\$3,345	57,671	1,730,615	1,926,246	3,519,487	9,262,076	18,142,273	20,447,300	2,436,402	1,959,251	2,540,422	2,645,527	I	I	I	I	I	I	I	I	I	I	I	I	I	I	I	-
sota Ta	Occupation tax <sup>2</sup>	I	I	\$1,046,907	6,830,282	10,726,680	44,909,601	78,350,978	63,263,212	6,233,533	5,355,872	2,993,234	349,691	2,057,281	2,007,906	1,551,335	1,708,731	2,301,596	3,158,565	2,460,000	2,508,206	2,121,421	2,225,000	2,183,000	56,153	1,340,700	1,441,500	5,659,500	6,650,000
Minne	Production tax	\$4,536	178,523	2,457,832	4,884,757	12,558,526	65,013,384	324,497,931	376,270,806	48,657,782	51,184,126	57,402,070	72,149,188	78,929,646	82,411,317	82,035,382	80,195,972	81,500,355	85,704,654	90,512,836	94,704,666	94,268,103	93,063,942	94,540,947*	72,842,808*	74,814,128*	72,497,652*	79,262,806*	78,544,450
	Use tax $(net)^1$	I	I	I	I	I	\$7,214,111	45,967,313	36,976,524	4,890,472	5,286,947	8,351,535	10,899,500	13,022,869	11,385,280	11,255,028	11,683,161	13,136,780	14,494,154	11,980,487	11,920,451	8,186,527	4,412,174	6,131,394	(1,652,702)	844,287	1,197,577	8,514,814	7,825,884
	Unmined taconite tax	I	ı	1	ı	\$64,000	64,000	471,966	1,573,792	384,697	392,614	365,244	355,065	352,935	349,551	355,596	352,119	488,176	467,946	455,792	444,630	402,543	401,764	397,428	316,140	317,033	300,173	273,601	261,687
	Production year(s)	1914-50	1951-55	1956-60	1961-65	1966-70	1971-75	1976-80	1981-85	1986	1987	1988	1989	1990	1991	1992	1993	1994	1995	1996	1997	1998	1999	2000	2001	2002	2003	2004	2005

Taxes often levied (assessed) for one year and paid in the following year
 Total use tax less total refunds paid after 1990, see Figure 34.
 Amount Paid (unaudited).Does not include adjustments.
 Repealed effective after December 31, 1989.
 Repealed effective after December 31, 1988. Beginning with payable 1990, taconite railroads were taxed on an ad valorem basis.
 Tons are without flux additive beginning in 1987. Beginning in 1990, production tons are reported dry.
 Full amount of tax levied. Does not included bankruptcy adjustments or state appropriations.

### **Taconite Production Tax**

(Minnesota Statutes 298.24 and 298.28)

### **General Information**

### **Definition**

The taconite production tax is a severance tax paid on concentrates or pellets produced by the taconite companies. It is paid in lieu of ad valorem (property) taxes on taconite and lands containing taconite. Land and structures used in the production of taconite are also excluded from property tax, with some exceptions (see pages 44 and 45). Electric power plants principally devoted to the generation of power for taconite mining and concentrating are considered to be used in the production of taconite (or direct reduced ore) and are covered by the *in lieu exemption* for property taxes. If part of the power is used for other purposes, that proportion of the power plant is subject to the general property tax. The power plant must be owned by a company subject to production tax to qualify for the exemptions.

### Tax Rate

The taconite production tax rate for any given year is determined by multiplying the prior year's rate by the percentage change in the Gross Domestic Product Implicit Price Deflator (GDPIPD) from the fourth quarter of the second preceding year to the fourth quarter of the preceding year. The U.S. Department of Commerce publishes the GDPIPD monthly in Survey of Current Business. This escalator takes effect each year unless the rate is frozen or changed by the Minnesota State Legislature. The escalator was not allowed to take effect for concentrates produced in 2005. The tax rate for the 2005 production year was \$2.137 per taxable ton. For concentrates produced in 2006, the rate will be \$2.203 per taxable ton.

### **Taxable Tons**

The production tax is levied on taxable tons, which are the average tons produced during the current year and the previous two production years. This eliminates the peaks and valleys of tax payments by the taconite producers and distribution to the tax recipients. The result is a more stable tax base resembling a property tax.

### **Distribution**

Under Minnesota law, production tax revenues are distributed to various cities, townships, counties and school districts within the Taconite Assistance Area. This is an area comprising the present taconite mining areas plus areas where natural ore was formerly mined.

Funds are also allocated to the Iron Range Resources (IRR), which administers the Taconite Environmental Protection Fund, the Douglas J. Johnson Economic Protection Trust Fund, the Taconite Economic Development Fund (sometimes referred to as the

Investment Tax Credit), the Taconite Assistance Program and other loan and grant programs for both the range cities and townships and the taconite industry. More information about the IRR can be found on pages 24 - 27.

### **Payment Dates and Method**

For taxes payable in 2004 and thereafter, the payments are due 50 percent on February 24 and 50 percent on August 24. If the 24th falls on a weekend or holiday, the payment date is the next regular work day. The Department of Revenue must notify each taconite producer of its tax obligation by February 15.

Each taconite producer must make payments to six counties and the IRR on or before the due date. Payments are made to Aitkin, Cook, Crow Wing, Itasca, Lake and St. Louis Counties, and to the IRR. The county auditors then make payments to cities, townships and school districts.

### Producer Grant & Loan Fund

(M.S. 298.2961)

The producer grant program was renewed by the 2005 legislature. The amount allocated is 5 cents per ton plus the revenue generated by the tax rate increase for the 2004 production year. The 2005 distribution is entirely allocated to the City of Virginia for the steam heating system. The 2006 distribution is allocated to the cities of Hibbing and Virginia public utilities for biomass conversion. The 2007 distribution is allocated to the City of Tower for the East Two Rivers project. For distributions in 2008 and later, amounts may be allocated to joint ventures with mining companies for reclamation of lands containing abandoned or worked out mines.

# Taconite Economic Development Fund (M.S. 298.227)

The Taconite Economic Development Fund (TEDF) was first created for production years 1992 and 1993 at a rate of 10.4 cents per taxable ton (cpt).

No distribution is made under the TEDF or the Producer Grant Program in any year in which total industry production falls below 30 million tons. (Note: The 30 million ton minimum was suspended for the 2002 production year only). Any portion of the TEDF fund not released within two years of deposit is divided, with two-thirds to the Environmental Protection Fund and one-third to the Douglas J. Johnson Economic Protection Trust Fund. To date, all funds have been approved and released to the taconite producers before the two-year deadline expiration. The 2001 legislature made the TEDF permanent at 30.1 cents per ton for distributions in 2002 and thereafter. The first 15.4 cents (of the 30.1 cents) does not require a matching investment by the company. A matching expenditure of at least 50 percent is

required to qualify for the additional 14.7 cents per ton (above 15.4 cents).

The legislature added the following requirement: "If a producer uses money from the fund to procure haulage trucks, mobile equipment, or mining shovels, and the producer removes the piece of equipment from the taconite tax relief area defined in section 273.134 within ten years from the date of receipt of the money from the fund, a portion of the money granted from the fund must be repaid to the taconite economic development fund. The portion of the money to be repaid is 100 percent of the grant if the equipment is removed from the taconite tax relief area within 12 months after receipt of the money from the fund, declining by ten percent for each of the subsequent nine years during which the equipment remains within the taconite tax relief area."

Each producer has two potential sources of TEDF money:

- Acid or flux pellets The production tax amount credited to each producer's share of the Taconite Economic Development Fund is 30.1 cpt.
- 2. **Pellet chips and fines** This remains the same as last year—an amount equal to 50 percent of the tax for pellet chips and fines sold not exceeding 5/16-inch, is allocated to each company's share of the Taconite Economic Development Fund. The total amount may not exceed \$700,000 for all companies. If the total claimed exceeds \$700,000, each company's share will be prorated. The determination of this allocation is based on current production year **sales** of chips, fines and concentrate—not the three-year average of production. Sales of crushed pellets *do not* qualify for this credit. (M.S. 298.28, Subd. 9(a), paragraph (b).)

Therefore, each company is eligible to receive 30.1 cents per taxable ton plus an additional amount based on current year tons of chips and fines sold. A list of TEDF-funded projects and yearly distributions is shown in *Figure 21*.

### **Flux Pellets**

Flux pellets have limestone or other basic flux additives combined with the iron concentrates before pelletizing. Three companies, Minorca, Northshore and USX, produce fluxed pellets, although all have experimented with them. United Taconite, Hibbing Taconite, Keewatin Taconite and Northshore are producing a partially fluxed pellet containing a low percentage of limestone additives.

M.S. 298.24, Subd. 1, (f) allows the weight of flux added to be subtracted from the pellet weight for production tax purposes. All tables in the *Minnesota Mining Tax Guide* with production statistics use an equivalent or calculated weight for fluxed pellets. The taxable weight is the dry weight less the weight of the flux. The weight of the flux is determined by a metallurgical calculation based on the analyses of the finished pellet, the concentrate and the flux stone. Beginning in 1988 (1987 production year), a flux credit was allowed against production tax.

Occupation tax is based on iron units and uses the full weight including flux. A reconciliation of both tonnages and the flux weight is shown on *Figure 26*.

### **Pellet Weighing**

Pellet tonnages are reported on a dry weight basis. This began with the 1990 production year.

### **Definition of Taconite Tax Relief Area**

One common prerequisite exists for all taconite aids and grants; the recipient must be within the geographic confines of the Taconite Tax Relief Area or the Taconite Assistance Area. This is defined by state laws (M.S. 273.134 & M.S. 273.1341) as follows:

"Tax relief area" means the geographic area contained within the boundaries of a school district that meets the following qualifications:

- (1) It is a school district in which the assessed valuation of unmined iron ore on May 1, 1941, was not less than 40 percent of the assessed valuation of all real property and whose boundaries are within 20 miles of a taconite plant; or
- (2) It is a school district in which, on Jan. 1, 1977, or the applicable assessment date, there is a taconite concentrating plant or where taconite is mined or quarried or where there is located an electric generating plant which qualified as a taconite facility.

### **Definition of Taconite Assistance Area**

A "taconite assistance area" means the geographic area that falls within the boundaries of a school district that contains a municipality in which the assessed valuation of unmined iron ore on May 1, 1941, was not less than 40 percent of the assessed valuation of all real property. Any area within the Taconite Tax Relief Area is also considered to be within the Taconite Assistance Area.

### **State Contribution**

### (298.285 State Aid Amount; Appropriation)

The commissioner of revenue shall determine a state aid amount equal to a tax of 33 cents per taxable ton or iron ore concentrates for production year 2001 and 22 cents per taxable ton or iron ore concentrates for production years 2002 and thereafter. There is appropriated from the general fund to the commissioner an amount equal to the state aid determined under this section. It must be distributed under section 298.28, as if the aid were production tax revenues.

### 2006 Legislation

### **Production Tax**

Several items affecting production taxes were passed during the 2006 legislative session. The tax rate for conentrates produced in 2006 was allowed to increase from \$2.137 per taxable to \$2.203 per ton. A clause was added penalizing the movement of mobil equipment out of the taconite tax relief area if the equipment was purchased with TEDF monies. Further detail is found under Taconite Economic Development Fund.

The amount allocated to RAMS was increased from .2 cents per taxable ton to .3 cent.

For distributions in 2008 to the Grant & Loan Fund under M.S. 298.2961, the first \$2,000,000 is allocated to the St. Louis County road & bridge fund for County Road 715, commonly referred to as Pike River Road. The remainder of the 2008 distribution and distributions in 2009 and subsequent years is allocated to projects under M.S. 298.223, Subd. 1.

A public works and economic development fund was established for distributions in 2007 only as follows:

\*Sec. 13. Minnesota Statutes 2004, section 298.2961, is amended by adding a subdivision to read:

\*Subd. 5. Public works and local economic development fund. For distributions in 2007 only, a special fund is established to receive 38.4 cents per ton that otherwise would be allocated under section 298.28, subdivision 6. The following amounts are allocated to St. Louis County acting as the fiscal agent for the recipients for the specific purposes:

- (1) 13.4 cents per ton for the Central Iron Range Sanitary Sewer District for construction of a combined wastewater facility;
- (2) six cents per ton to the city of Eveleth to redesign and design and construct improvements to renovate its water treatment facility;
- (3) one cent per ton for the East Range Joint Powers Board to acquire land for and to design a central wastewater collection and treatment system;
- (4) 0.5 cents per ton to the city of Hoyt Lakes to repair Leeds Road;
- (5) 0.7 cents per ton to the city of Virginia to extend Eighth Street South;
- (6) 0.7 cents per ton to the city of Mountain Iron to repair Hoover Road:
- (7) 0.9 cents per ton to the city of Gilbert for alley repairs between Michigan and Indiana Avenues and for repayment of a loan to the Minnesota Department of Employment and Economic Development;
- (8) 0.4 cents per ton to the city of Keewatin for a new city well;
- (9) 0.3 cents per ton to the city of Grand Rapids for planning a fire and hazardous materials center;
- (10) 0.9 cents per ton to Aitkin County Growth for an economic development project for peat harvesting;
- (11) 0.4 cents per ton to the city of Nashwauk to develop a comprehensive city plan;
- (12) 0.4 cents per ton to the city of Taconite for development of a city comprehensive plan;
- (13) 0.3 cents per ton to the city of Marble for water and sewer infrastructure;
- (14) 0.8 cents per ton to Aitkin County for improvements to the Long Lake Environmental Learning Center;
- (15) 0.3 cents per ton to the city of Coleraine for the Coleraine Technology Center;
- (16) 0.5 cents per ton to the Economic Development Authority of the city of Grand Rapids for planning the North Central Research and Technology Laboratory;

- (17) 0.6 cents per ton to the city of Bovey for sewer and water extension;
- (18) 0.3 cents per ton to the city of Calument for infrastructure improvements; and
- (19) ten cents per ton to an economic development authority in a city through which State Highway 1 passes, or a city in Independent School District No. 2142 that has an active mine, for an economic development project approved by the Iron Range Resources and Rehabilitation Board.

Minnesota Statute 298.28 was amended to include a temporary distribution to the city of Eveleth of .2 cents per taxable ton for the Hockey Hall of Fame. The aid is for distribution in 2007 through 2011 only. Eveleth must certify to the St. Louis County Auditor that it has received at least an equal amount in donations.

# Distribution of Funds (Minnesota Statute 298.28)

### Subd. 2 - Taconite Cities and Towns Fund

(a) The Taconite Cities and Towns Fund allocates 4.5 cents per ton to cities and towns where taconite mining and concentrating occur. Forty percent (1.8 cpt) goes to cities and townships in which mining activity occurs. The remaining 60 percent (2.7 cpt) goes to cities and townships in which concentrating taconite occurs. *Note: This is done on a company-by-company basis*.

If both mining and concentrating take place in a single taxing district, the entire 4.5 cents is allocated there. If mining occurs in more than one city or town, the revenue (1.8 cpt) is divided based on either a percentage of taconite reserves or a four-year production average. Most taconite mines have mining in two or more areas.

If concentrating is split between two or more cities or towns, the revenue (2.7 cpt) is divided by the percentage of hours worked in each. The primary crusher is considered the first stage of concentration. The only current examples are Northshore (Babbitt, Beaver Bay Township and Silver Bay), former LTV (Hoyt Lakes and Schroeder Township-LTV powerplant), EVTAC and United Taconite (Eveleth, Fayal Township, and McDavitt Township). Beaver Bay Township qualifies due to the location of the tailing basin that is part of the concentrating process. Distribution detail is shown in *Figure 10*.

(b) Mining Effects — Four cents per taxable ton is allocated to cities and organized townships affected by mining because their boundaries are within three miles of a taconite mine pit that was actively mined in at least one of the prior three years. If a city or town is located near more than one mine meeting the criteria, it is eligible to receive aid calculated from only the mine producing the largest taxable tonnage. When more than one municipality qualifies for aid based on one company's production, the aid must be apportioned between the municipalities in proportion to their

populations. One-half of the money must be used for infrastructure improvement projects and one-half for projects in which two or more municipalities cooperate.

The IRR has provided some guidelines for appropriate use of these funds:

- 1. One half for infrastructure improvement projects:
  - Public buildings construction or major maintenance; does not include normal cleaning and maintenance or janitorial services.
  - Water and sewer systems
  - Streets, sidewalks, roads and bridges
  - Parks and recreational facilities
  - Public trails
  - Does not include mobile equipment
- One-half for cooperative projects between two or more communities:
  - Parks and recreational facilities
  - Public trails or other community facilities
  - Public services such as recreational activities, law enforcement and fire protection
  - Other joint ventures

Use of mining effects fund is not limited to the above examples. Cooperative projects are not limited to communities that receive a mining effects distribution. For example, community A, which receives mining effects aid, can undertake a project with community B, which does not.

A community should report to the IRR by January 15 of the year following the receipt of the mining effects aid. Reports should be submitted to Richard Walsh, Grants Administrator, IRR, 4261 Hwy 53 South, P.O. Box 441, Eveleth, MN 55734.

### Subd. 3 - Taconite Municipal Aid Account

(a) The Taconite Municipal Aid is funded at 12.5 cents per taxable ton. The Kinney-White allocation (par. b) and the .2 cent RAMS allocation in Subd. 8 are subtracted from it. The payment is made on September 15. Each city or township first receives the amount it was entitled to receive in 1975 from the occupation tax. The amount is then reduced according to the percentage aid guarantee provisions in M.S. 298.225. For example, if production levels mandate a 90 percent aid guarantee, then the occupation tax grandfather amount is also reduced to 90 percent. The remainder of the aid is distributed according to a complex formula using levies, valuation, population and fiscal need factors.

The first step in this formula is to determine the *fiscal need factor* (FNF). The FNF is a three-year average of the sum of the local government aid (LGA), local levy and production tax revenues received by the community. Next, the local effort tax capacity rate equals the fiscal need factor per capita (FNFPC) divided by 17. If the FNFPC is greater than 350, the local effort tax capacity rate (LETCR) is 350 divided by 17 plus the excess over 350 divided by 15. The minimum

allowable LETCR is 8.16. The final step in this formula is to compute the *distribution index* (DI). The distribution index for a community equals its FNF minus LETCR times the adjusted net tax capacity divided by 100.

A distribution index is determined for all eligible communities. A percentage is determined by comparing the distribution index of a particular community to the total of distribution indexes for all eligible communities. This percentage is then multiplied by the amount of available municipal aid to determine an amount for each community. Prior to this calculation, the occupation tax grandfather amounts and special aid for the city of Kinney and township of White are subtracted from the total available to the municipal aid fund.

 $If \ FNFPC \le 350, LETCR = \underline{FNFPC} \\ 17$   $If \ \underline{FNFPC} > 350, LETCR^* = \underline{350} + (\underline{FNFPC} - 350) \\ 17 \qquad 15$   $DI = *(FNF \ minus \ LETCR) \ x \ \underline{Adjusted \ Net \ Tax \ capacity} \\ 100 \\ * \ Minimum \ allowable \ LETCR = 8.16$ 

The conditions necessary for a municipality to qualify for this aid are identical to the qualifications for the 66 percent taconite property tax relief listed under Subd. 6 (see page 9). The state laws governing Municipal Aid are M.S. 273.134, M.S. 298.28, Subd. 1, Clause 2, and M.S. 298.282. Distribution detail is *Figure 10*.

(b) and (c) - Additional money is allocated to cities and townships if more than 75 percent of the city's assessed valuation consisted of iron ore as of Jan. 2, 1980, or if more than 75 percent of the township's assessed valuation consisted of iron ore on Jan. 2, 1982. The distribution is calculated using certified levies, net tax capacities and population. Currently, only White Township and the city of Kinney qualify.

### M.S. 126C.48, Subd. 8 - Special Municipal Aid

Legislation passed in 2002 authorizes some cities and townships to receive aid from money allocated to their school districts for levy reduction to the extent that the levy reductions exceed the schools levy limitations.

### **Subd. 4 - School Districts**

(a) Seventeen and fifteen hundredths cents (17.15) per taxable ton was distributed in 2005 under (b) and (c) plus amount in paragraph (d).

### (b) Taconite School Fund (3.43 cents)

A total of 3.43 cents per taxable ton for each taconite company is allocated to school districts in which mining and concentrating occurs. If the mining and concentrating take place in separate districts, 40 percent is allocated to the location of mining and 60 percent to concentrating. In addition, if the mining occurs in more than one school district, the 40 percent portion is further split based on either a four-year average of production or a percentage of taconite reserves. If the concentrating function of a company takes place in more than one school district, the 60 percent portion is further split according to

hours worked in each district. The primary crusher, tailings basin and power plant owned by a taconite company are considered part of concentrating. When these are in different school districts from the plant, the hours-worked split is used. Distribution details in *Figure 11*.

### (c) Regular School Fund (13.72 cents)

A total of 13.72 cents per taxable ton is split among the 15 school districts in the Taconite Relief Area. Each school district receives the amount it was entitled to receive in 1975 from the taconite occupation tax (under M.S. 298.32). This amount may be increased or reduced by the percentage aid guarantee provisions of M.S. 298.225. The remaining amount in the fund is distributed using an index based on pupil units and tax capacities. Generally, districts with larger tax capacities per pupil unit tend to receive a proportionately smaller amount of this fund. Distribution detail is in *Figure 11*.

The index is calculated as follows: The pupil units for the prior school year are multiplied by the ratio of the average net tax capacity per pupil unit of all taconite districts to the adjusted net tax capacity per pupil unit of the district. Each district receives the portion of the distribution that its index bears to the sum of the indexes for all taconite school districts.

### (d) Taconite Referendum Fund (21.3 cents)

The Taconite Referendum Fund (TRF) receives an allocation of 21.3 cents per taxable ton. Taconite school districts qualify for an additional \$175 per pupil unit over and above state aids by passing a special levy referendum equal to 1.8 percent of net tax capacity. The pupil units used in the computation are the greater of the previous year or the 1983-84 school year units. On July 15, the TRF pays the difference between the local levy and \$175 per pupil unit. If any money remains in the fund, it is distributed to the Environmental Protection Fund (two-thirds) and the Northeast Minnesota Economic Protection Trust (one-third). Note: A district receiving money from the TRF must reserve the lesser of \$25 or the amount received per pupil unit (of the \$175 authorized) for early childhood programs or outcome-based learning programs. The commissioner of the Minnesota Department of Education must approve the outcome-based programs. Distribution detail is in Figure 11.

(e) Each school district is entitled to receive the amount it received in 1975 under 298.32 (Occupation Tax Grandfather).

### **Subd. 5 - Counties**

(a) The allocation of 26.05 cents per taxable ton to taconite counties (subject to adjustment by M.S. 298.225) is to be distributed under Subd. 5(b) through (d). The amounts listed in (b) and (d) are the statutory amounts prior to any adjustment by M.S. 298.225. Distribution detail is in *Figure* 13.

### (b) Taconite Counties with Mining or Concentrating

An amount of 20.525 cents per taxable ton is distributed to the county in which the taconite is mined or quarried or in which the concentrate is produced (split in the same manner as taconite cities and towns), less any amount distributed in Subd. 5(c). Distribution detail is in *Figure 13*.

### (c) Counties - Electric Power Plant

If an electric power plant owned by and providing the primary source of power for a taconite plant is located in a county other than the county in which the mining and concentrating processes are conducted, one cent of the 13 cents per ton (for that company) is distributed to the county in which the power plant is located. This one cent is not escalated but is subject to M.S. 298.225 adjustment with variable guarantee. Cook County continues to receive aid based on the former LTV power plant due to the guarantee provided by M.S. 298.225. For the 2005 production year, this amounted to \$87,662. The only company whose distribution is affected is the former LTV Steel, due to its power plant location at Taconite Harbor in Cook County. Its one cent per ton distribution for the 1983 base year was figured on 9,793,639 tons. This amount was carried forward from 1979 based on a previous guarantee. The current year M.S. 298.225 guarantee percentage is always applied.

### $$97,936 (1983 \text{ base}) \times 89.50908\% = $87,662$

There is also a transfer of \$20,165 from property tax relief to the county fund covered in Subd. 6 (b). Cook County receives a total of \$107,827 due to the LTV power plant (\$87,662 + \$20,165 = \$107,827). The \$20,165 amount is calculated: \$22,528 (1983 base) x 89.50908% = \$20,165.

### (d) Taconite County Road and Bridge

Each county receives a portion of the aid that is deposited in the County Road and Bridge Fund in the same manner as taconite cities and towns. The basic allocation is 5.525 cents per taxable ton subject to adjustment as in M.S. 298.225. Distribution detail is in *Figure 13*.

### Subd. 6 - Taconite Property Tax Relief

### (a) Taconite Property Tax Relief

The amount sent to this fund was set by the 2001 legislature at 33.9 cents per taxable ton for the 2002 production year. For the production year 2002 and subsequent years, the gross domestic product implicit price deflator will index it. The indexed amount was 37.33 cents per ton for the 2005 production year. The qualifications and distribution of taconite property tax relief are described in the following paragraphs.

The *Taconite Homestead Credit* reduces the tax paid by owners of certain properties located on the Mesabi and Vermillion ranges located within the taconite relief area. The properties receiving this credit are owner-occupied homes and owner-occupied farms. The tax on all the land

comprising the farm is used in determining the amount of credit for a farm.

If an owner-occupied home or farm is located in a city or town that contained at least 40 percent of its valuation as iron ore on May 1, 1941, or which had a taconite mine, processing plant, or electric generating facility on January 1, 1977, or currently has a taconite mine, processing plant, or electric generating facility, the taconite credit is 66 percent of the tax up to a maximum credit of \$315.10 for taxes payable in 2006.

If the property is not located in such a city or town, but is located in a school district containing such a city or town, the taconite credit is 57 percent of the tax up to a maximum credit of \$289.80.

The total amount of taconite property tax relief paid in each county and school district is listed in *Figure 7*. An example of the calculation is shown in *Figure 8*.

State laws governing taconite property tax relief are contained in M.S. 273.134 to M.S. 273.136 and M.S. 298.28, Subd. 6. This is guaranteed by the Northeast Minnesota Economic Protection Fund as stated in M.S. 298.293.

### b) Electric Power Plant Aid from Property Tax Relief

For any electric power plant located in another county, as described in 5(c), 0.1875, cent per taxable ton (cpt) from the Taconite Property Tax Relief account is paid to the **county**. The distribution is subject to the M.S. 298.225 variable guarantee. For the 2005 production year, \$20,165 was distributed, with the entire amount coming from the M.S. 298.225 guarantee (calculation details on page 9 under (c) counties).

### (c) Electric Power Plant Aid from Property Tax Relief

This subdivision allocates 0.4541 cent per LTV's taxable tonnage to the Cook County school district due to LTV's power plant in Cook County. The distribution is subject to the M.S. 298.225 guarantee at 31.2 percent or the variable rate, whichever is less. For the 2005 production year, \$21,087 was distributed. This is calculated by multiplying the 1983 base of \$67,586 x .312 = \$21,087.

### Subd. 7 — Iron Range Resources & Rehabilitation Board

An amount of 6.5 cents per taxable ton escalated by the Gross National Product Implicit Price Deflator is allocated to the Iron Range Resources and Rehabilitation Board (subject to M.S. 298.225 guarantee). The funds are used by the IRRRB for general operating expenses and community development grants.

### Subd. 8 — Range Association of Municipalities & Schools

This 0.2 (0.3 cpt payable in 2007) cent per taxable ton (subject to M.S. 298.225 guarantee) is paid to the Range Association of Municipalities and Schools (RAMS) to provide an area-wide approach to problems that demand coordinated and cooperative actions. All cities, towns and schools in the taconite and iron ore

mining area are included. This amount is subtracted from the Taconite Municipal Aid distribution in Subd. 3.

### Subd. 9 — Douglas J. Johnson Economic Protection Trust Fund

In addition to the amount provided in the remainder after all other distributions are completed, 3.35 cents per taxable ton is allocated to the Douglas J. Johnson Economic Protection Trust Fund for production year 1998 and thereafter.

### (a) Taconite Economic Development Fund

This subdivision is explained in detail on pages 24 and 26.

### Subd. 10 — Indexing

Beginning with distribution in 2000 (1999 production year), the amounts determined under Subd. 6, paragraph (a), Subd. 7 and Subd. 9 are increased in the same proportion as the increase in the implicit price deflator as provided in Section 298.24, Subd. 1.

### Subd. 11—Remainder

(a) After distributing all other aid, including school bond credits and payments, taconite railroad, and IRRRB payments, remainder is distributed of the two-thirds to the Taconite Environmental Protection Fund and one-third to the Douglas J. Johnson Economic Protection Trust Fund. The remainder includes interest earned on money on deposit by the counties. The amounts in (b) and (c) are taken from the initial amount prior to making the 1/3 - 2/3 distribution to the two funds.

### (b) Taconite Railroad

Until 1978, the taconite railroad gross earnings tax was distributed to local units of government based on a formula of 50 percent to school districts, 22 percent city or town, 22 percent county, and six percent state. The respective shares were further split based on miles of track in each government unit. Beginning in 1978, the distributions were frozen at the 1977 level and funded from production tax revenues. The total amount distributed in 2006 is \$2,482,454. Taconite railroad aids are not subject to the percentage reduction mandated for other aids by M.S. 298.225 and so remain constant from year to year. Beginning with the 2002 production year, the taconite railroad distribution to schools is reduced to 62 percent of the 1977 amount.

### (c) Occupation Tax Grandfather Amount to IRRRB

In 1978 and each year thereafter, the amount distributed to the IRRRB is the same as it received in 1977 from the distribution of the taconite and iron ore occupation taxes: \$1,252,520.

### **Additional Payments**

Although the following payments are not included in M.S. 298.28 or its subdivisions, they are subtracted prior to dividing the remainder described in Subd. 11.

These payments are listed in detail on page 17 and consist of

school bond payments to school districts within the taconite tax relief area and taconite assistance area. Most are funded 80 percent taconite and 20 percent local efforts.

In Laws 2005, Chapter 152, Article 1, Sec. 39 the legislature authorized the Commissioner of IRRRB to issue \$15,000,000 in revenue bonds to make grants to school districts in the taconite relief area or taconite assistance area. The bonds are to be used by the school districts to pay for health, safety and maintenance improvements. The bonds are funded in equal shares from the Taconite Environmental Protection Fund and the Douglas J. Johnson Economic Fund. Minor amendments were made by the 2006 legislature.

# Aid Guarantee (Minnesota Statute 298.225)

The recipients of the taconite production tax, provided in M.S. 298.28, Subds. 2 to 5, Subd. 6, paragraphs (b) and (c) and Subds. 7 and 8, are guaranteed to receive distributions equal to the amount distributed to them with respect to the 1983 production year, provided that production is not less than 42,000,000 taxable tons. If the production is less, the amount distributed from the fund is reduced proportionately by two percent per each 1,000,000 tons by which the taxable tons are less than 42,000,000 tons. For example, if the taxable tonnage (three-year average) is 39,800,000, then the proportionate reduction is 4.4 percent. This is calculated by multiplying two percent times 2.2 million tons. This aid guarantee is funded equally from the initial current year distributions to the Taconite Environmental Protection Fund and the Northeast Minnesota Economic Protection Fund. If the initial distributions are insufficient to fund the difference, the commissioner of the IRR makes the payments of any remaining difference from the capital of the Taconite Environmental Protection Fund and the Northeast Minnesota Economic Protection Trust Fund in equal proportions. The commissioner of the Minnesota Department of Revenue determines this. The aid payments covered by this variable guarantee are listed as follows:

- 1. 4.5 cents—City and Town Fund
- 12.3 cents—Taconite Municipal Aid
- 3. 6.5 cents—escalated to IRRRB
- 4. 0.2 cent—RAMS (0.3 cent in payable 2007)
- 5. 0.1875 cent—power plant transfer from Taconite Property Tax Relief Account to Cook County
- 6. 4.0 cents Mining Effects Fund (uses 1999 production year as base year)

The following funds are guaranteed at 75 percent or the variable guarantee, whichever is less:

- 1. 20.525 cents—Taconite County Fund
- 2. 5.525 cents—Taconite County Road and Bridge Fund

The following funds are guaranteed at 31.2 percent or the variable guarantee, whichever is less:

- 13.72 cents—Regular School Fund
- 2. 3.43 cents—Taconite School Fund
- 3. Taconite Referendum Fund
- 4. 0.5625 cent—power plant transfer from Taconite Property Tax Relief Account to School District 166, Cook County

The Taconite Property Tax Relief Account is not covered by M.S. 298.225, but is separately guaranteed by the Economic Protection Fund, as stated in M.S. 298.293.

### **Taconite Production Tax Distribution Calculation**

The taconite mining companies make the production tax payments directly to six counties (Cook, Lake, St. Louis, Itasca, Crow Wing and Aitkin) and the IRR. Each county auditor is responsible for making the taconite aid payments to the various jurisdictions within the county. St. Louis County was designated as fiscal agent for the taconite property tax relief account and issues taconite property tax relief checks to the other counties. The State of Minnesota also made a payment of \$0.22 cents per taxable ton (payable 2006). This money was added to the amount available for distribution.

The Minnesota Department of Revenue makes all computations regarding the amount paid by the companies, state and the aid payments due to cities, schools, townships and counties. Interest earnings on undistributed funds are remitted by the counties to the IRR.

The proceeds of the 2005 taconite production tax (payable 2006) are distributed by state law as follows (*all figures are cents per\_taxable ton*):

Subd. 2a	Taconite cities and towns	4.5
Subd. 2b	Taconite cities and towns (mining effects)	4.0
Subd. 3	Taconite municipal aid account	12.3
Subd. 4	School districts	
	(b) Taconite schools (mining and/or concentrating in the district)	3.43
	(c) School districts within the taconite relief area (distributed by formula)	13.72
	Basic school district total	17.15
	(d) Taconite Referendum Fund (formula amount	- see page 8)
Subd. 5	Counties	
	(b and c) Taconite counties (includes electric power plant)	20.52
	(d) Taconite counties road/bridge	5.52
	Counties total:	26.05
Subd. 6	Taconite property tax relief	
	(includes .75 cents for Cook County and Cook County schools)	33.9*
Subd. 7	IRRRB	6.5*
Subd. 8	Range Association of Municipalities and Schools	0.2
Subd. 9	Douglas J. Johnson Economic Protection Trust Fund	3.35
Subd. 9a	Taconite Economic Development Fund	30.1
Subd. 9b	Taconite Environmental Fund for use in Producer Grant & Loan Fund	5.0*
Subd. 10	Indexing provisions	
Subd. 11	Distribution of remainder	-
Taconite	unds are escalated using the Gross Domestic Product Implicit Price Deflator. After escalation, the Property Tax Relief was 37.33 cents, IRRRB was 7.45 cents, and the Northeastern Minnesota as 3.78 cents.	

# Douglas J. Johnson Economic Protection Trust Fund and Environmental Protection Fund

Period ending	Douglas J. Johnson Fund balance	Taconite Environmental Fund balance
June 30, 1991	42,004,602	4,997,728
June 30, 1992	48,840,406	8,538,918
June 30, 1993	54,084,189	1,459,629
June 30, 1994	57,633,818	1,411,886
June 30, 1995	61,596,404	4,034,811
June 30, 1996	66,451,967	3,638,011
June 30, 1997	61,901,073	4,440,733
June 30, 1998	61,863,771	4,709,999
June 30, 1999	71,863,771	5,003,671
June 30, 2000	78,602,904	4,632,476
June 30, 2001	81,880,819	3,680,925
June 30, 2002	79,621,545	1,079,868
June 30, 2003	84,572,870	7,868,073
June 30, 2004	86,298,384	6,709,194
June 30, 2005	83,433,221	15,691,497
June 30, 2006	80,394,959	9,234,489

Dougl	Douglas J. Johnson Fund Major Withdrawals									
February and May, 1987 Sept, 26, 1989 July 1, 1996 July 1, 2001 Various 2002 & Jan. 2003 Sept. 2004 Dec. 2004 Feb. 2006	.46 million 1.90 million 10.00 million .1 million 2.52 million 5.00 million 3.00 million \$6.488 million	M.S. 298.225 Property tax relief guarantee Producer grant program** Mining Effects Extension*** M.S. 298.225 Loan to Mesabi Nugget Loan to MN Steel Industries Loan to Mesabi Nugget								

<sup>\*</sup> This aid guarantee formula was revised by the 1984 Legislature so that further withdrawals should not be necessary except during serious iron ore industry depression.

The Taconite Area Environmental Protection Fund (TEPF), M.S. 298.223 and the Douglas J. Johnson Economic Protection Trust Fund (DJJ), formerly known as Northeast Minnesota Economic Protection Trust Fund, M.S. 298.291 through 298.294, were established by the 1977 Legislature. These two funds receive the remainder of the production tax revenues after all distributions are made according to M.S. 298.28. The remainder is split with one-third going to the DJJ and two-thirds to the TEPF.

The TEPF was created for the purpose of reclaiming, restoring and enhancing those areas of Minnesota that are adversely affected by environmentally damaging operations involved in mining and producing taconite and iron ore concentrate. The scope of activities includes local economic development projects. The Iron Range Resources commissioner administers the fund. The Iron Range Resources Board and the governor must approve projects.

The DJJ is somewhat different in that only interest and dividends earned by the fund may be spent before January 1, 2028. Expenditures from the principal may be made with approval from the Iron Range Resources Board for economic development projects.

<sup>\*\* 1996</sup> M.S. 298.2961

<sup>\*\*\*</sup> Section 20 of 2001 legislation amended M.S. 298.225 (aid guarantees) to extend payments for certain cities and townships.

### **Taconite Property Tax Relief**

The taconite homestead credits described on page 9 are administered by the county auditors. The amounts payable in 2004 are listed in Figure 7 below. Distribution is determined by the formula described on page 15. The amounts do not equal the total production tax allocated for property tax relief shown in the tables as collections or payments. The difference

is carried in the Taconite Property Tax Relief Fund balance with St. Louis County as fiscal agent. If the fund balance and production tax collections are not sufficient to make the payments, the deficit is made up from the Douglas J. Johnson Economic Protection Fund. The last time this occurred was in 1989.

Figure 6

Year payable	Payments into account*	Interest & other**	Payments out (by formula)	Balance December 31
1991	\$10,848,818	\$505,139	\$7,914,709	\$5,805,325
1992	10,891,942	411,356	8,308,617	8,800,006
1993	10,847,642	437,219	8,980,640	11,104,227
1994	11,783,383	712,838	11,136,577	12,463,871
1995	12,143,854	1,087,081	11,758,988	13,935,818
1996	13,055,526	1,080,173	11,600,147	16,471,370
1997	12,924,447	1,039,106	11,809,166	18,832,791
1998	13,555,273	1,416,146	11,269,163	22,535,047
1999	16,237,808	1,379,053	14,867,173	25,284,735
2000	16,078,849	2,040,283	15,041,042	28,362,825
2001	13,850,869	2,488,790	15,339,725	29,362,759
2002	10,293,022	5,552,323 ***	23,950,183****	19,209,484
2003	10,835,555	415,669	11,300,470	19,160,238
2004	16,119,076****	412,123	11,257,422	24,434,015
2005	13,567,734****	398,393	11,254,494	27,145,288
2006 Est.	14,800,000	420,000	26,000,000*****	16,365,000

Listed under year payable; therefore, 2005 payments result from 2004 production.

(Payable 2005)

- St. Louis County began as the fiscal agent in 1986. Note: It includes amounts of incorrect homestead claims repaid and other adjustments.
- Includes reimbursement from state for overpayment in Aitkin, Crosby-Ironton and Grand Rapids School Districts.
- \$10,857,566 of Special Municipal aid was also paid out of homestead credit funds as a one time payment.
- Includes \$4,940,000 from National bankruptcy settlement for 2004 & \$49,173 for United Taconite in 2005. The 2006 est. includes 14,700,000 extra in the payout for various public works projects.

Figure 7

			Tigute /			
Tacor	ite Pro	perty Ta	x Relief Fun	d Distri	bution	
Total listed by so	chool district	area	Total	l listed by co	unty area	
School district	Mobile home	Real property	County	Mobile home	Real property	Gra tot
166 - Cook County	775	462,354	(69) St. Louis	\$21,264	\$8,445,695	\$8,40
316 - Coleraine	3,196	835,778	(31) Itasca	4,618	1,200,598	1,20
319 - Nashwauk-Keewatin	1,422	364,820	(38) Lake	669	1,114,661	1,1
381 - Lake Superior	1,339	1,368,113	(16) Cook	775	462,354	40
695 - Chisholm	249	643,341	(36) Koochiching	4	3,916	
696 - Ely	1,163	578,366				
701 - Hibbing	9,605	1,817,228	Total:	\$27,330	\$11,227,224	\$11,2
706 - Virginia	975	1,034,346	(Payable 2005)			
712 - Mt. Iron-Buhl	3,391	458,654				
2142 - St. Louis County	2,877	1,845,692	Mobile homes are taxed of	•	her real estate in the	hat they
2154 - Eveleth-Gilbert	1,281	919,683	are assessed and taxed in	the same year.		
2711 - Mesabi East	1,057	898,849	The supplemental property revenue to Deer River (Ita			
Total	\$27,330	\$11,227,224	Crosby-Ironton and Grand	**		

The aid amounts in Figures 10, 11 and 13 do not include taconite property tax relief.

Grand total

\$8,466,959

1,205,216

1,115,330

\$11,254,554

463,129

3,920

production tax tables.

### **Taconite Residential Homestead Credit Examples**

### Taxes payable 2006

Gross tax computation	66% Example 1	66% Example 2
Total Market Value	\$30,000.00	\$70,000.00
2. Net Tax Capacity	\$300.00	\$700.00
3. Local Tax Rate	110.000%	110.000%
4. Net Tax Capacity Tax (2 x 3)	\$330.00	\$770.00
5. Referendum Tax Rate	0.09500%	0.09500%
6. Referendum (5 x 1)	\$28.50	\$66.50
7. Total Gross Tax (4 + 6)	\$358.50	\$836.50
Residential homestead market value credit computation		
8. Homestead Market Value Credit		
a) Initial Credit (1st \$76,000 of 1x0.40%: max. \$304)	\$120.00	\$280.00
b) Credit Phase Out (0.09% x (1-\$76,000))	\$0	\$0
c) Final Credit (8a-8b)	\$120.00	\$280.00
Final net tax and taconite credit computation		
9. Adjusted Gross Tax (7 - 8)	\$238.50	\$556.50
10. Taconite Credit (9 x 66%, \$315.10 maximum) *	\$157.41	\$315.10
11. Net Tax (9 - 10)	\$81.09	\$241.40

Gross tax computation 57%	6 Example 1	57% Example 2
1. Total Market Value	\$30,000.00	\$70,000.00
2. Net Tax Capacity	\$300.00	\$700.00
3. Local Tax Rate	. 110.000%	110.000%
4. Net Tax Capacity Tax (2 x 3)	\$330.00	\$770.00
5. Referendum Tax Rate	. 0.09500%	0.09500%
6. Referendum (5 x 1)	\$28.50	\$66.50
7. Total Gross Tax (4 + 6)	\$358.50	\$836.50
Residential homestead market value credit computation		
8. Homestead Market Value Credit		
a) Initial Credit (1st \$76,000 of 1 x 0.40%: max. \$304)	\$120.00	\$280.00
b) Credit Phase Out (0.09% x (1-\$76,000))	\$0	\$0
c) Final Credit (8a-8b)		\$280.00
Final net tax and taconite credit computation		
9. Adjusted Gross Tax (7 - 8)	\$238.50	\$556.50
10. Taconite Credit (9 x 57%, \$289.80 maximum) *		\$289.80
11. Net Tax (9-10)		\$266.70

<sup>\*</sup> Taconite credit can be less than \$10.

Figure 9

	Taconi	ite Producti	Production Tax Distribution*	ribution*		
Production year	2000	2001	2002	2003	2004	2005
City and township	\$1,925,473	\$1,881,213	\$1,827,187	\$1,858,302	\$2,045,317	\$2,047,900
Taconite municipal aid	6,351,449	\$6,047,128	5,773,656	5,843,362	6,453,011	6,454,084
Mining effects	1,468,445	1,617,671	1,580,353	1,607,243	1,766,911	1,769,593
School district — regular	1,970,471	1,903,309	0	1,399,421	1,524,414	1,512,883
School district fund	7,684,905	7,416,561	0	5,301,098	5,797,758	5,928,663
Taconite Referendum Fund	4,698,761	4,533,342	4,844,944	4,688,992	4,469,529	4,218,742
County	9,894,721	9,626,663	9,625,883	9,690,602	10,084,303	9,984,746
County road and bridge	2,613,261	2,541,344	2,541,361	2,558,701	2,663,977	2,637,217
Taconite Property Tax Relief	13,850,869	10,293,022	10,835,555	11,227,023	13,518,201	13,719,754
IRRRB (\$.03 Indexed)	2,840,770	2,760,975	2,655,112	2,724,158	3,033,394	3,071,150
Range Association of Municipalities and Schools	102,158	97,447	93,379	94,695	104,390	104,092
Taconite railroad (fixed)	2,821,677	2,821,677	1,375,519	2,482,454	2,482,454	2,482,454
IRRRB (fixed)	1,252,520	1,252,520	1,252,520	1,252,520	1,252,520	1,252,520
School bond payments	4,424,030	4,568,703	4,734,031	4,755,935	4,634,733	4,767,129
Taconite Environmental Protection Fund	7,910,648	6,842,730	6,171,626	7,009,851	9,929,923	9,417,968
Producer Grant & Loan Fund	I	I	I	I	3,115,619	3,098,810
Douglas J. Johnson Economic Protection Trust Fund	2,134,870	345,983	7,990,160	836,345	3,140,064	2,864,404
Taconite Economic Development Fund	5,992,728	9,223,714	9,425,759	9,771,605	11,684,231	11,520,660
Producer grants	1,835,557	1,480,932	1,531,259	I	I	I
Transfer from schools to cities**	I	ı	1	314,121	177,026	I
Balkan Township	I	I	100,000	I	ı	I
Total	\$79,773,313	\$75,254,934	\$72,358,304	\$73,416,428	\$87,422,758	\$86,852,769

\* The production tax is collected and distributed in the year following production. For example, the 2005 production tax was collected and distributed during 2006. \*\* This is excess school levy reduction money that will be used to reduce levies of cities and townships within the school district.

# Taconite Production Tax Distribution to Cities and Townships – 2006

(Based on 2005 production year tax revenues—not including Taconite Property Tax Relief dollars)

Name	4.5 cent mining & conc.	4.0 cent mining effects	Taconite railroad*	Taconite municipal aid	Total
COOK COUNTY					
Schroeder Township	\$9,541	\$-	\$47,700	\$0	\$57,241
CROW WING COUNTY					
Crosby	-	-	_	192,190	192,190
Ironton	-	-	_	42,787	42,787
Riverton	_	_	_	4,994	4,994
Trommald	_	_	_	3,443	3,443
Irondale Township	_	_	_	23,283	23,283
Rabbitt Lake Township	_	_	_	3,182	3,182
Wolford	_	-	_	0	0
ITASCA COUNTY					
Bovey	_	_	_	64,605	64,605
Calumet	_	-	_	36,578	36,578
Cohasset	_	_	_	0	0
Coleraine	-	-	_	93,425	93,425
Keewatin	49,960	64,835	_	129,547	244,342
Marble			_	61,083	61,083
Nashwauk	13,345	53,199	_	105,762	172,306
Taconite	_	-	_	28,394	28,394
Grand Rapids Township	-	_	_	32,282	32,282
Greenway Township	16,993	_	_	26,107	43,100
Iron Range Township	=	<del>-</del>	_	7,215	7,215
Lone Pine Township	5,567	28,473	_	2,524	36,564
Nashwauk Township	54,678	39,605	_	25,507	119,790
LAKE COUNTY	110 500		4.50.50.5	100.400	474 004
Silver Bay	119,633	_	152,706	199,482	471,821
Beaver Bay Township	4,898	-	12,565	0	17,463
Crystal Bay Township	_	-	6,951	_	6,951
Silver Creek Township	_	-	20,612	_	20,612
Stony River Township	_	_	19,943	_	19,943
ST. LOUIS COUNTY	12.501	77.454		170 204	260.240
Aurora	12,501	77,454	-	178,394	268,349
Babbitt	91,411	186,792	166,767	186,747	631,717
Biwabik	-	26,236	_	108,032	134,268
Buhl Chiahalan	_	39,434	_	98,522	137,956
Chisholm	_	69,129	_	499,819	568,948
Ely	52.402	- 0.4.7.66	_	279,073	279,073
Eveleth	53,402	94,766	_	380,937	529,105
Gilbert	47,459	51,977	_	207,326	306,762
Hibbing	486,237	239,908	150 152	1,473,527	2,199,672
Hoyt Lakes	231,216	85,473	152,153	259,898	728,740
Kinney	10,472	6,877	_	65,040**	82,389
Leonidas	4,310	1,429	_	8,518	14,257
McKinley	506.407	2,380	_	9,506	11,886
Mountain Iron	596,407	116,157	_	380,628	1,093,192
Virginia	30,022	355,904	_	841,065	1,226,991
Balkan Township	-	11,224	11.745	26,421	37,645
Bassett Township		5,157	11,745	24.200	16,902
Biwabik Township	0	24,872	_	24,280	49,152
Breitung Township	-	- 04.655	_	0	24.655
Clinton Township	-	24,655	_	_	24,655
Eagle's Nest Township	2 405	- 47.102	_	0	0 0 126
Fayal Township	2,495	47,192	_	37,449	87,136
Great Scott Township	17,204	15,543	_	17,435	50,182
McDavitt Township	98,062	10.770	_	19,152	117,214
Waasa Township	-	12,772	_	260.205***	12,772
White Township	20,898	67,996	_	260,205**	349,099
Wuori Township	71,189	20,154	_	9,720	101,063
Total	\$2,047,900	\$1,769,593	\$591,142	\$6,453,011	10,862,719
IVIAI	Ψ2,077,700	Ψ1,707,575	Ψυ/1,172	ψυ, του, υπ	10,002,/1

st Fixed amount based on 1977 Taconite railroad gross earnings tax distributions.

<sup>\*\*</sup> Includes amount from M.S. 298.28, Subd. 1, Clause (2) (b).

Indicates not eligible.

<sup>0</sup> Indicates eligible, but no payment at current valuation and production.

# Taconite Production Tax Distributions to School Districts - 2006

So	hool districts	\$.0343 Taconite School Fund	\$.1372 Regular School Fund	Taconite railroad	Taconite Referendum	Total
001	Aitkin	_	\$161,113	1	\$96,681	\$257,794
166	Cook County	\$21,087	56,428	\$264,977	0	342,492
182	Crosby-Ironton	_	203,334	_	77,906	281,240
316	Greenway	32,431	610,122	_	299,368	941,921
318	Grand Rapids	_	654,560	_	493,929	1,148,489
319	Nashwauk-Keewatin	109,465	283,668	_	145,670	538,803
381	Lake Superior	94,921	385,723	342,720	317,090	1,140,454
695	Chisholm	_	335,122	_	218,127	553,249
696	Ely	_	78,761	_	124,956	203,717
701	Hibbing	327,917	912,057	_	631,929	1,871,903
706	Virginia	80,591	556,117	_	345,877	982,585
712	Mtn. Iron-Buhl	466,449	364,649	_	219,592	1,050,690
2142	St. Louis County	125,956	464,421	284,841	519,244	1,394,462
2154	Eveleth-Gilbert	70,729	523,957	_	344,819	939,505
2711	Mesabi East	183,337	338,631	214,397	383,554	1,119,919
Totals	3	\$1,512,883	\$5,928,663	\$1,106,935	\$4,218,742	\$12,767,223

Figure 12

	Taconite Production Tax School Bond Payments					
	School districts	Year authorized <sup>1</sup>	Final payment year <sup>2</sup>	Payment <sup>5</sup>	Outstanding balance <sup>3</sup>	
166	Cook County <sup>4</sup>	1996	2016	\$504,607	\$4,438,000	
316	Greenway	1990	2009	64,797	196,581	
316	Greenway	1996	2008	44,068	204,000	
316	Greenway	2000	2019	156,356	1,568,000	
318	Grand Rapids	1996	2010	479,626	2,056,000	
381	Lake Superior	2000	2022	403,977	4,496,837	
695	Chisholm	1990	2005	268,160	0	
695	Chisholm	2000	2020	191,585	3,902,008	
696	Ely	1996	2015	70,270	528,000	
701	Hibbing	1996	2011	212,398	1,080,000	
706	Virginia	1996	2016	1,066,431	5,605,394	
712	Mt. Iron-Buhl	1998	2017	325,252	3,128,000	
2142	St. Louis County	1996	2005	319,580	0	
2154	Eveleth-Gilbert	1990	2009	404,000	168,026	
2154	Eveleth-Gilbert	1996	2017	195,038	2,524,000	
2711	Mesabi East	1996	2011	58,806	312,000	
Totals	<b>3:</b>			\$4,764,951	\$30,206,846	

<sup>1</sup> Legislative year in which taconite funding was enacted.

<sup>2</sup> Production year from which final bond payment will be deducted.

<sup>3</sup> Estimated portion of outstanding bond balance to be paid by taconite funds (not including interest).

<sup>4</sup> All taconite bonds funded at 80 percent taconite, 20 percent local effort, unless otherwise noted: Cook County - 1996, 70 percent.

<sup>5</sup> Payments for 2005 production year.

# **Taconite Production Tax Distribution** to Counties - 2006

### **Production year 2005**

(Does not include dollars from taconite property tax relief)

County	Regular county 13 cents	Road and bridge 3.5 cents	Taconite railroad	Total
Cook	\$ 107,827	_	\$187,190	\$ 295,017
Itasca	715,502	\$ 188,553	_	904,055
Lake	747,013	192,778	243,034	1,182,825
St. Louis	8,414,404	2,255,886	354,153	11,024,443
Total	\$9,984,746	\$2,637,217	\$784,377	\$13,406,340

Figure 14

# Taconite Production and Tax Revenue by Company

### **Production year 2005**

Company	Production Tons	Taxable Tonnage*	Production Tax Rate	Tax Assessed	Credits	Net Tax
Hibbing Taconite	8,147,611	8,006,519	\$2.137	\$ 17,109,931	\$0	\$17,109,931
Mittal Steel	2,558,197	2,636,614	2.137	5,634,444	0	5,634,444
Northshore	4,799,887	4,798,713	2.137	10,254,850	0	10,254,850
USS-Keetac	5,196,512	4,972,439	2.137	10,626,102	(1,441,904)	9,184,198
USS-Minntac	13,996,412	13,851,719	2.137	29,601,124	0	29,601,124
United Taconite	4,836,140	3,499,084	2.137	7,477,543	(717,640)	6,759,903
Total	39,534,759	37,765,088	\$2.137	\$80,703,994	(\$2,159,544)	\$78,544,450

<sup>\*</sup> The taxable tonnage is the average production of the current year and previous two years.

### 2005 Production by Product Type

		Pellets		С	hips and Fine	es	
Company	Acid	Flux	Partial flux*	Acid	Partial Flux*	Fines/ conc.	
Hibbing	_	_	8,147,611	-	1	_	8,147,611
Mittal Steel USA	_	2,558,197	_	-	_	_	2,558,197
Northshore	_	-	4,743,909	-	_	55,978	4,799,887
USS - Keetac	_	_	5,072,036	_	110,531	13,945	5,196,512
USS - Minntac	4,220,519	9,745,268	_	_	_	30,625	13,996,412
United Taconite	_	_	4,795,594	-	40,546	_	4,836,140
Total:	4,220,519	12,303,465	22,759,150	_	151,077	100,548	39,534,759

 Acid production:
 4,276,497

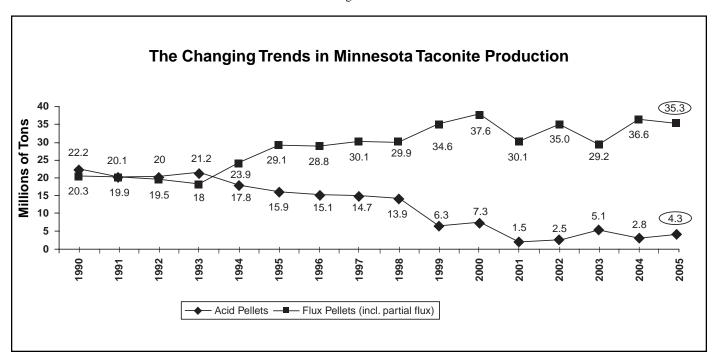
 Flux production:
 35,258,262

 Total
 39,534,759

Total pellets: 39,283,134 Total chips and fines: 251,625

**Grand total:** 39,534,759 (dry with flux subtracted)

Figure 16



<sup>\*</sup>Partial flux pellets contain less than two percent flux.

# Production Tax Rate History and Index Summary

Production	Statutory	Fe (iron)	Inflation	Total	TEDF	Producer
Year	,					Grants
1941	5.0 cents	0.5 cents	None	5.5 cents	0	0
1969-70	11.5 cents	0.5 cents	0 (WPI*)	12.0 cents	0	0
1971	15.5 cents	0.5 cents	0.4 (WPI) cents	16.4 cents	0	0
1972	18.5 cents	0.5 cents	1.3 (WPI) cents	20.3 cents	0	0
1973	20.5 cents	1.0 cents	2.8 (WPI) cents	24.3 cents	0	0
1974	20.5 cents	1.0 cents	8.2 (WPI) cents	29.7 cents	0	0
1975	60.5 cents	1.0 cents	13.4 (WPI) cents	74.9 cents	0	0
1976	60.5 cents	1.0 cents	15.5 (WPI) cents	76.5 cents	0	0
1977	125.0 cents	4.5 cents	0 (SMPI**) cents	129.5 cents	0	0
1978	125.0 cents	6.0 cents	8.9 (SMPI) cents	139.9 cents	0	0
1979	125.0 cents	6.0 cents	28.8 (SMPI) cents	159.8 cents	0	0
1980	125.0 cents	6.0 cents	42.2 (SMPI) cents	173.3 cents	0	0
1981	125.0 cents	6.0 cents	60.6 (SMPI) cents	191.6 cents	0	0
1982	125.0 cents	6.0 cents	76.8 (SMPI) cents	207.8 cents	0	0
1983	125.0 cents	6.0 cents	73.7 (SMPI) cents	204.7 cents	0	0
1984	125.0 cents	6.0 cents	79.7 (SMPI) cents	210.7 cents	0	0
1985	125.0 cents	3.0 cents	76.8 (SMPI) cents	204.8 cents	0	0
1986	190.0 cents	0	Frozen (IPD***)	190.0 cents	0	0
1987	190.0 cents	0	Frozen (IPD)	190.0 cents	0	0
1988	190.0 cents	0	Frozen (IPD)	190.0 cents	0	0
1989	190.0 cents	0	7.5 (IPD) cents	197.5 cents	0	0
1990	190.0 cents	0	♦7.5 (IPD) cents	197.5 cents	0	0
1991	190.0 cents	0	15.4 (IPD) cents	205.4 cents	0	0
1992	190.0 cents	0	◆15.4 (IPD) cents	205.4 cents	10.4 cents	0
1993	190.0 cents	0	◆15.4 (IPD) cents	205.4 cents	15.4 cents	0
1994	190.0 cents	0	◆15.4 (IPD) cents	205.4 cents	15.4 cents	0
1995	190.0 cents	0	◆15.4 (IPD) cents	205.4 cents	15.4 cents	0
1996	190.0 cents	0	19.4 (IPD) cents	209.4 cents	20.4 cents	0
1997	190.0 cents	0	24.1 (IPD) cents	214.1 cents	15.4 cents	5.0 cents
1998	190.0 cents	0	24.1 (IPD) cents	214.1 cents	15.4 cents	5.0 cents
1999	190.0 cents	0	24.1 (IPD) cents	214.1 - cents	15.4 cents	5.0 cents
2000	190.0 cents	0	27.3 (IPD) cents	217.3 - cents	15.4 cents	5.0 cents
2001	210.3 cents	0	0 (IPD) cents	210.3 - cents	30.1 cents	5.0 cents
2002	210.3 cents	0	0 (IPD) cents	210.3 - cents	30.1 cents	5.0 cents
2003	210.3 cents	0	0 (IPD) cents	210.3 - cents	30.1 cents	0.0 cents
2004	210.3 cents	0	3.4 (IPD) cents	213.7 - cents	30.1 cents	0.0 cents
2005	210.3 cents	0	3.4 (IPD) cents	213.7 - cents	30.1 cents	0.0 cents
2006	210.3 cents	0	10.0 (IPD) cents	220.3 - cents	30.1 cents	0.0 cents

<sup>\*</sup> Wholesale price index

<sup>\*\*</sup> Steel mill products index

<sup>\*\*\*</sup> Gross national product implicit price deflator, gross domestic implicit price deflator beginning in 2000.

<sup>•</sup> In years following 1989 and 1991 when the inflation index was unchanged, it was frozen by legislative action.

### **Taconite Produced and Production Tax Collected**

Year	Production tons (000's)	Production tax collected (000s)	Collected rate per production ton		
1959	8,414	528	0.063	* The 1977	law was the
1960	13,390	735	0.055	first to	apply the
1961	13,187	766	0.058		ax rate against
1962	14,526	842	0.058	_	s, the greater
1963	16,701	972	0.058		rrent year's
1964	18,505	1,075	0.058		or the three-
1965	19,004	1,104	0.058		of production
1966	21,677	1,257	0.058		xable tonnage
1967	24,311	1,427	0.059		The taxable
1968	30,269	1,782	0.059		1985 was the
1969	33,410	3,778	0.113		nage for 1984
1970	35,348	4,253	0.120		A three-year
1971	33,778	5,539	0.164		ised for 1986
1972	34,544	7,002	0.203	and beyond.	
1973	41,829	10,159	0.243		
1974	41,053	11,952	0.291	Taxable tons*	To
1975	40,809	30,347	0.744	(000's)	Tax rate per taxable ton
1976	40,575	30,857	0.760	(000 5)	taxable toli
1977	26,372	48,891	1.854	37,759	\$1.295
1978	49,545	69,394	1.401	49,614	1.399*
1979	55,333	88,485	1.599	55,373	1.598*
1980	43,060	87,179	2.025	50,296	1.733*
1981	49,369	99,018	2.006	51,799	1.916*
1982	23,445	80,305	3.425	38,624	2.078*
1983	25,173	67,341	2.675	33,302	2.047*
1984	35,689	64,514	1.876	35,689	2.107
1985	33,265	65,092	1.957	34,477	2.048
1986	25,451	48,658	1.912	31,468	1.900
1987	32,043	51,184	1.597	29,039	1.900
1988	39,485	57,402	1.454	32,326	1.900
1989	39,375	72,149	1.832	36,968	1.975
1990	42,522	78,930	1.856	40,461	1.975
1991	39,922	82,411	2.064	40,606	2.054
1992	38,850	82,035	2.112	40,431	2.054
1993	39,850	80,196	2.012	39,541	2.054
1993	41,677	81,500	1.956	40,126	2.054
1995	45,001	85,705	1.904	42,176	2.054
1995	43,874	90,513	2.063		2.034
				43,517	
1997	44,816	94,705	2.113	44,563	2.141
1998	44,324	94,268	2.126	44,338	2.141
1999	41,293	93,064	2.254	43,468	2.141
2000	37,785	79,773	2.111	36,711	2.173
2001	31,628	62,288	1.969	34,638	2.103
2002	37,512	64,405	1.717	35,575	2.103
2003	34,349	65,546	1.908	31,302	2.103
2004	39,411	79,263	2.011	37,091	2.137
2005	39,535	78,544	1.987	36,755	2.137

### **Direct Reduced Iron (DRI)**

The recent worldwide interest in direct reduced iron (DRI) has caused some taconite producers to explore the possibility of building a DRI plant in Minnesota. Recognizing this trend, the Legislature has taken action to encourage DRI production in Minnesota.

### **Reduced Production Tax Rate for DRI**

The first five years of a DRI plant's commercial production are subject to reduced tax rates. Commercial production is defined as more than 50,000 tons.

Years of	% of regular	Years of	% of regular
<u>operation</u>	<u>rate</u>	<u>operation</u>	<u>rate</u>
1	0%	4	50%
2	0%	5	75%
3	25%	6	100%

The taconite production tax rate for DRI is the regular rate plus an additional 3 cents per gross ton for each 1 percent that the iron content exceeds 72 percent when dried at 212 degrees Fahrenheit. Thus, at a base production tax rate for 2006 at \$2.203 per ton, the tax rate for 90 percent iron DRI would be \$2.743. The rate for 95 percent DRI would be \$2.893.

A number of economic development packages to build a DRI plant or a non-ferrous plant are offered by the State of Minnesota and Iron Range Resources (IRR) and the U.S. Government. These are detailed on the IRR page.

### **General Information**

Because it is subject to the taconite production tax, a DRI production plant and facilities is exempt from regular ad valorem property taxes. The taxable tonnage is based on a three-year production average. Pig iron is considered DRI for the purpose of production tax and incentives.

A steel plant or a non-ferrous (base or precious metal) mine or plant would be subject to ad valorem (property) taxes as would any other business. If a steel plant were in conjunction with DRI plant, the DRI portion would be subject to the taconite production tax, thus exempt from ad valorem (property) taxes.

The 2004 legislature authorized a streamlined environmental permitting procedure to allow a DRI plant to be built at the closed LTV site near Hoyt Lakes, and the IRR is engaged in negotiations concerning an economic incentive package.

## Electric Power Plant Personal Property Exemption (M.S. 272.027, Subd. 3)

Tools, implements and machinery of an electric generating facility are exempt if all the following requirements are met:

- 1. The electric generating facility has a capacity of at least 450 megawatts;
- 2. The electric generating facility is adjacent to a taconite mine direct reduction steel mill; and
- 3. The electric generating facility supplies more than 60 percent of its electricity in the prior year to the adjacent direct reduction plant and steel mill.

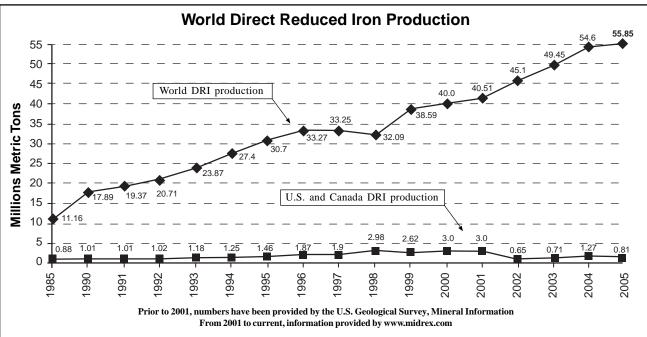


Figure 19

### Iron Range Resources and Rehabilitation Agency

Iron Range Resources is a unique Minnesota state agency charged with the economic development and diversification of a region in northeastern Minnesota defined by Minnesota Statute §273.134 as the Taconite Assistance Area (TAA), including all or parts of Cook, Lake, St. Louis, Itasca, Aitkin and Crow Wing Counties. Iron Range Resources was created in 1941 as part of a legislative compromise to limit ad valorem taxes on mining. It was funded from occupation taxes for its first 30 years. It is now funded by taconite production taxes, which are paid by mining companies in lieu of local property taxes. The agency receives no direct operational funding from the State of Minnesota General Fund. The production tax essentially replaces the local tax obligations that the taconite producers otherwise would have to local governments. That, coupled with the TAA's dependence on the taconite industry and the cyclical nature of the steel industry it serves, caused the State Legislature to create Iron Range Resources to serve northeastern Minnesota.

Iron Range Resources is headquartered in Eveleth. A commissioner, who is appointed by the governor, directs the agency. Effective July 1, 1999, the commissioner is advised by a board comprised of five state senators, appointed by the Senate majority leader, and five state representatives, appointed by the House speaker, a majority of whom must come from TAA districts. Three citizens from the TAA also are appointed, one each by the Senate majority leader, House speaker and governor.

While economic development of the TAA through loans and grants to businesses and local governments is Iron Range Resources' main focus, the agency also owns and operates two tourism facilities, Giants Ridge Golf and Ski Resort in the city of Biwabik, and Ironworld Discovery Center located in Chisholm. Giants Ridge operates two 18-hole championship golf courses and a winter sports area to standards that have earned national recognition. Giants Ridge offers 35 alpine ski runs, more than 60 km of cross-country ski trails and easy access to lakes, mountain bike trails and snowmobile trails.

Ironworld Discovery Center is a history museum that preserves the story of Iron Range mining and culture. Ironworld's museum, trolley operation and living history site are open seasonally while the Iron Range Research Center (library and archives) is open year around. Ironworld also is home to Iron Range Resources' Mineland Reclamation Program which undertakes safety, environmental and economic development projects on abandoned minelands of the pre-taconite era, often in cooperation with adjacent communities. In 2005, Mineland Reclamation will grow and plant 300,000 containerized seedlings on the Mesabi, Vermilion and Cuyuna iron ranges.

Iron Range Resources funds destination marketing activities in cooperation with many community and regional tourism partners in both the public and private sectors. The agency provides technical assistance to tourism development organizations to enhance tourism and quality of life.

Iron Range Resources also is helping to diversify Minnesota's iron mining industry by supporting the development of value-added iron and steel products and non-ferrous minerals. One of the latest developments is the Mesabi Nugget project Mesabi Nugget will produce 96 percent pure iron nuggets directly from iron ore, which then can be shipped to electric furnaces, basic oxygen furnaces and foundries to make steel, which would allow Minnesota to expand its iron ore customer base. Planning for a production-scale iron nugget plant at the Cliffs Erie site near Aurora-Hoyt Lakes will be completed in late 2006. Minnesota Steel, another value-added project, continues to move towards building a slab steel production facility in Itasca County near Nashwauk A \$1.7 million project to analyze, test market and promote taconite by-products for use in the Midwest aggregate industry is underway as well.

Iron Range Resources also is enthusiastic about the possibilities non-ferrous minerals development holds for Minnesota. The deposits that show the greatest commercial potential are PolyMet's NorthMet Project, Teck Cominco's Mesaba Project and the Lehman Exploration and Franconia Minerals Birch Lake Project. Although Teck Cominco announced that their Mesaba Project in Minnesota is on hold, they continue to hold their mineral leases in Minnesota. Each of these deposits are potential copper, nickel, and precious metals commercial projects that will require additional financing, exploration and mineral processing development.

For fiscal year 2007, the Iron Range Resources Board has approved an operating budget of \$24,992,370 to deliver the projects, programs and activities previously mentioned. The agency proposes to do so with a budgeted complement of 55 full-time employees as well as a number of temporary and seasonal personnel.

Iron Range Resources also assists the taconite industry, including \$113,178,915 made available since 1993 to the Minnesota taconite producers for investments in new equipment, facilities and research. This is made possible through the rebate of production taxes from the Taconite Economic Development Fund (TEDF, Minnesota Statute §298.227). In 2001, the Legislature made the TEDF permanent and increased the distribution by 14.7-cents per ton to 30.1-cents beginning in 2002.

The agency has provided an additional \$46,389,561 since 1993 to the taconite producers through its Taconite Assistance Program, Producer Grant Program (PGP, Minnesota Statute §298.2961) and other assistance. This amount includes \$10 million appropriated in 1996 from the Douglas J. Johnson Trust Fund for the PGP through which Iron Range Resources provided grants to taconite producers for environmentally unique reclamation projects and facility improvements.

During 1993-2006, Iron Range Resources has reinvested a total of \$157,318,476 in the Minnesota taconite industry through the above programs. These dollars have leveraged \$180 million from the producers to undertake projects totaling \$329 million.

### **FY 07 Iron Range Resources Budget**

(As approved by the Iron Range Resources Board on June 15, 2006)

Source of funds:	All accounts <sup>1</sup>	Board <sup>2</sup>	TEPF <sup>3</sup>	$\mathbf{DJJ}^{4}$	Supp tax <sup>5</sup>	IRP Funds <sup>6</sup>
Unobligated Operating Reserve In	\$8,425,410	\$2,692,770	\$1,736,624	\$3,996,015		
Taconite Production Taxes	13,741,638	4,323,670	9,417,968			
Investment Earnings	3,549,710	389,153	1,265,725	1,887,958		\$6,873
Loan Revenues	1,667,032	41,836	1,203,723	1,625,196		\$0,673
Facilities Revenue	5,467,514	5,345,522		121,992		
Occupation Tax Region III	566,476	3,3 13,322		121,552	566,476	
Total - Current Year Revenues	24,992,370	10,100,181	10,683,693	3,635,147	566,476	6,873
Total Resources Available	33,417,780	12,792,951	12,420,317	7,631,162	566,476	·
	, ,	, ,	, ,	, ,	,	,
Budgeted uses of funds:	All accounts	Board	TEPF	DJJ	Supp tax	IRP Funds
Daugeted upon of runant		2001	1221	200	Supp tun	
Administrative Services	2,517,709	2,113,309	404,400			
Attorney General Services	382,772	244,063		138,709		
Marketing, Communications &						
<b>External Affairs</b>	868,700		868,700			
Development Strategies	1,755,630		490,068	1,265,562		
Facilities						
Giants Ridge Golf & Ski Resort	7,059,529	7,059,529				
Ironworld Discovery Center	1,936,068		1,936,068			
Ironworld Endowment Interest	301,947		301,947			
Programs						
Operating Projects	2,600,000	825,000	1,775,000			
Region III Carlton/Koochiching Count	ies 566,476	·			566,476	
Projects						
Development Projects	7,003,539	1,050,000	5,953,539			
Total Budgeted Uses of Funds	24,992,370	11,291,901	11,729,722	1,404,271	566,476	0
Development Projects Fund	7,000,000	1,500,000		5,500,000		
	All Accounts	Board	TEPF	DJJ	Supp tax	IRP Funds

- 1) FY 2007 is for the period July 1, 2006 through June 30, 2007.
- 2) Board is an amount appropriated to Iron Range Resources from production tax, page 10, subd. 7 and subd. 11 (c), page 10.
- 3) TEPF is the Taconite Area Environmental Protection Fund, page 13.
- 4) DJJ is the Douglas J. Johnson Economic Protection Trust Fund, page 13.
- 5) Supplemental Tax is an amount appropriated from Occupation Tax for Koochiching and Carlton Counties, page 28.
- 6) In FY 2002, the Business and Community Development Program was awarded a 1 percent, \$750,000 federal loan through the U.S. Department of Agriculture Intermediary Relending Program (IRP) to help finance economic development projects in the agency's service area.

# **Taconite Economic Development Fund Distribution to** Northeast Minnesota Taconite Producers\*

Payable 1993 through 2006 (on 1992 through 2005 production) Summary

Company	1993 - 2005	2006 project description	2006 Amount	Total per company
United Taconite <sup>(1)</sup> (former EVTAC Mining)	\$9,125,076	Pending	\$1,042,043	\$10,167,119
Hibbing Taconite Company	\$19,555,967	Pending	\$2,409,962	\$21,965,929
Mittal Steel USA Minorca Mine (fomer Ispat Inland Mining Company)	\$7,441,829	Pending	\$793,621	\$8,235,450
LTV Steel Mining Company	\$11,361,981	Facility permanently closed in January 2001	0	\$11,361,981
U. S. Steel - Keewatin Taconite <sup>(2)</sup> (former National Steel Pellet Company)	\$10,249,553	Pending	\$1,568,718	\$11,818,271
Northshore	\$9,968,333	Pending	\$1,504,225	\$11,472,558
U.S. Steel - Minntac	\$33,955,516	Pending	\$4,202,091	\$38,157,607
Totals	\$101,658,255		\$11,520,660	\$113,178,915**

15.4 cpt in 1998, 1999, 2000 & 2001 15.4 cpt in 1994,1995 & 1996 20.4 cpt in 1997 10.4 cpt in 1993

30.1 cpt in 2002 & thereafter

Note: cpt = cents per ton

\* In accordance with M.S. 298.227.

A brief explanation of the TEDF is included on page 5.

\$11,251,799

Chips and fines credit:

Total:

30.1 cpt:

\$11,520,660

\*\* Figure includes amounts pending

©2004 TEDF amount reduced \$208,333 to \$1,289,110 and 2005 TEDF amount reduced \$252,854 to \$1,374,096 (1)2004 TEDF amount reduced \$14,083 to \$33,997 and 2005 TEDF amount reduced \$202,163 to \$922,583

	Тас	Faconite Industry	ustry Investments 1993 through 2006	1993 through	2006	
	Company	Taconite Assistance Program	Taconite Economic Development Fund	Producer Grant Program	Other assistance	Total
<u> </u>	EVTAC Mining (former EVTAC Mining)	\$2,000,000	\$10,167,119	\$2,263,294	\$1,500,000	\$15,930,413
	Hibbing Taconite Company	2,000,000	\$21,965,929	\$4,026,531	\$1,000,000	\$28,992,460
	Mittal Steel USA Minorca Mine (former Ispat Mining Company)	2,000,000	\$8,235,450	\$1,328,226		\$11,563,676
	LTV Steel Mining Company (Permanently closed in January 2001)	2,000,000	\$11,361,981	\$2,675,966		\$16,037,947
	U.S. Steel - Keewatin Taconite (former National Steel Pellet Company)	2,000,000	\$11,818,271	\$2,327,192	\$6,173,375	\$22,318,838
	Northshore Mining Company	2,000,000	\$11,472,558	\$2,033,805		\$15,506,363
	U.S. Steel - Minntac	2,000,000	\$38,157,607	\$6,811,172	\$2,250,000	\$157,318,476
	Grand total \$157	\$157,318,476*				

\* Figure includes amounts pending.

### **Occupation Tax on Taconite and Iron Ore**

### (Minnesota Statute 298.01 — 298.18)

The Minnesota Constitution mandates that the state impose an occupation tax on the business of mining. In order to meet this constitutional requirement, the occupation tax is generally computed in accordance with the Minnesota corporate franchise (income) tax. The AMT for occupation tax was repealed in 2006. Transition provisions allow for unused AMT credit amounts against occupation tax due after December 31, 2005.

The occupation tax is paid in lieu of the corporate franchise tax; therefore, mining companies are exempt from corporate income tax.

### **Changes in Apportionment**

In 2006 the legislature amended Minnesota Statutes Section 298.01, subdivision 3 to define all sales, wherever originated, as Minnesota sales. So 100 percent (75-12.5-12.5) of net income is assigned to Minnesota. The rate was changed from 9.8 percent to 2.45 percent. This change results in no additional tax and is effective for tax years beginning after December 31, 2005.

### **Occupation Tax Return**

The starting value of the occupation tax is the mine value, determined by the commissioner of the Minnesota Department of Revenue and published in the annual *Occupation Tax Directive*.

Generally, occupation tax is determined in the same manner as the corporate franchise tax imposed by M.S. Section 290.02 but there are two exceptions:

- 1) The tax is *nonunitary* because it applies only to the Minnesota mine and plant.
- 2) Mining companies are allowed percentage depletion.

The occupation tax applies to both ferrous and nonferrous minerals, including not only taconite and iron ore, but other minerals such as gold, silver, copper, nickel and titanium. The occupation tax due date is May 1 of the following year but companies may choose a seven-month extension to file.

Readers with questions about the occupation tax mine value or how the return is prepared are invited to contact the Minnesota Department of Revenue, Minerals Tax Office, Eveleth.

### Mine Value

The procedure to determine any change in mine value was developed by the Minnesota Department of Revenue and representatives from the taconite industry. The procedure used since December 1990 is:

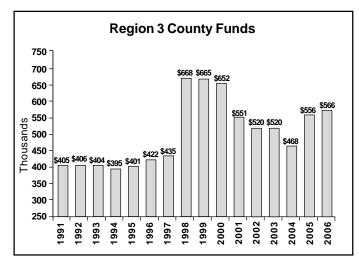
- Seventy-five percent of the change in mine value is based on the change in the Steel Mill Products Index (SMPI) from June of the previous year to June of the current year; and
- 2) Twenty-five percent of the change in mine value reflects the actual transaction prices of taconite pellets sold in nonequity sales.

A copy of the *Final Directive* and backup for 2005 are on the following two pages. They show how the value per Fe (iron) unit is determined.

### **Occupation Tax Distribution**

All occupation tax revenue (per MS 298.17) is credited to the general fund. Of this amount 10% is used for the general support of the University of Minnesota and four-ninths of 90% is used for elementary and secondary schools. (10% to university + 40% to schools + 50% remaining)

Region 3: An amount equal to one and one-half cents per taxable taconite ton is appropriated from the occupation tax to the IRRR for counties in Region 3 not qualifying for taconite property tax relief. Only Carlton and Koochiching counties qualify. These funds must be used to provide economic or environmental loans or grants. The amount distributed in 2006 was \$566,476 based on 37,765,088 taxable tons produced in 2005. Prior to 1998, the amount distributed was based on one cent per taxable ton. If the remaining 50 percent is insufficient to equal the 1-1/2 cents per ton after the constitional distribution to education, the remainder to the two counties is reduced.



### **Final Directive - 2005 Occupation Tax**

Basic data for preparing 2005 occupation tax reports

### **Taconite**

The starting point for occupation tax is the mine value, such as the value of taconite pellets *after* beneficiation or processing, but *prior* to any stockpiling, transportation, marketing and marine insurance, loading or unloading costs.

**Dry basis reporting.** The production tonnage for both occupation tax and production tax must be reported on a dry basis. The reported weights and analysis must correspond. For example, the weighing and sampling *must* take place at or near the same location. No moisture addition or drying should occur between the points of sampling and weighing. Weighing at a location removed from the point of sampling may be used with approval and verification of the Minnesota Department of Revenue.

**Non-arms-length transactions.** When taconite pellets, chips or concentrate are used by the producer or disposed of or sold in a *non-arms-length transaction*, the mine value must be determined using the values below.

Non-arms-length transactions include, but are not limited to, any sales or shipments to: 1) any steel producer having any ownership interest in the selling or shipping company, or 2) any steel producer affiliated or associated with any firm having any ownership or other financial interest in the selling or shipping company.

**Non-equity (arms-length) transactions.** When taconite (pellets or concentrate) is sold by the producer in a non-equity or armslength transaction, the mine value (for occupation tax purposes) must be either: 1) the actual sales price (f.o.b. mine); *or* 2) the mine value as determined using the prices below.

The mining company may elect either option, but *once it selects* an option, it must continue to use that option for all arms-length transactions.

Taconite producers with nonequity sales since 1990 have made their election. Only those with first-time nonequity sales in 2005 may select the actual sales price option for the first time. Any request for a change in the option elected must receive approval from the Minnesota Department of Revenue. Transactions must meet the definition of non-equity (arms-length) transactions previously defined.

**Flux Pellets.** Any company utilizing the *production tax weight* reduction for flux additives must use the flux pellet value for that production. The fluxed pellet production weight must include the weight of the flux additive for occupation tax purposes only.

Chips, Fines and Concentrate. A separate mine value for pellet chips (fines) and concentrate is used. The value of acid pellet chips or concentrate is 75 percent of the value of acid pellets. Flux pellet chips or concentrate is valued at 75 percent of the producers' flux pellet value. In order to qualify for this lower mine value, pellet chips must qualify for the Taconite Economic Development Fund. The chips or concentrate can be stockpiled or shipped, but the chips cannot be commingled with or shipped with regular pellets. All production or shipments not meeting this definition must be valued at the appropriate higher pellet value.

Taconite Values					
Pellet price per Fe (iron) unit (per dry gross ton) for the period Jan. l, 2005 through Dec. 31, 2005:  Taconite product  Mine value					
•					
Acid pellets Pellet chips (fines) and concentrate	\$0.7102 per iron unit 75% of acid or fluxed pellet price				
Flux Pellets – partial flux $(.1\% - 1.99\% \text{ flux})^*$ $\$0.7102 + \$0.0155 = \$0.7257$					
Flux Pellets – partial flux $(.1\% - 1.99\% \text{ flux})^*$ $50.7102 + 50.0155 = 50.7257$ Flux $(2.00\% \text{ and higher flux})^*$ $50.7102 + 50.0155 \text{ per iron unit for each } 1\% \text{ flux}$					
<b>Example</b> : Pellet with 4.8% flux in f	inished pellet: 4.0 x \$0.0155 = \$0.062				
Mine value: \$0.710	02+ \$0.062 = \$0.7722				

<sup>\*</sup> The percentage of flux in the pellets for occupation tax purposes will be as determined by the formula for the production tax flux credit.

# Backup 2005 Data to Final Directive 2005 Occupation Tax Report

### Backup data

### **Final Directive**

The 1990 agreement between the taconite producers and the Minnesota Department of Revenue provided that any change in mine value would be determined by two factors:

- 1. the change in the Steel Mill Products Index (SMPI) from June of the prior year to June of the current year (75 percent); and
- 2. the change in the actual selling price of non-equity sales (25 percent).

The directive was determined using the final adjusted June 2004 SMPI (147.0) and final, adjusted June 2005 SMPI (156.3). The nonequity sales factor was developed from completed reports provided by the taconite producers and steel companies making nonequity sales and/or purchases of taconite pellets.

### Acid Pellets — How Value is Determined

The mine value of acid pellets is determined by the change in the SMPI between June 2004 and June 2005 and the non-equity sales per dry gross ton Fe (iron) unit. The price of all non-equity pellet sales is converted to an acid sales price.

Steel Mill Products Index (SMPI)										
June, 2004 SMPI (Final	<i>'</i>	2004 Mine Value	\$0.62617							
June, 2005 SMPI (Final	) 156.3	2005 SMPI % of 2004 Va	ılue x <u>106.327</u> %							
156.3 ÷147.0 =	106.327%	2005 SMPI Factor	\$0.66579							

Non-equity Sales										
Weighted average all pellet sales price		Weighted average Il pellet sales price per long ton		Weighted average all pellet sales dry Fe (iron) analysis		Weighted average sales price per Fe (iron) unit				
\$512,358,220 9,273,842 Tons sold	=	\$55.25	÷	65.505	=	\$0.84345				

Acid Pellet Mine Value									
SMPI Nonequity sales	0.66579   x 75% = 0.49934 0.84345   x 25% = 0.21086 0.7102	2005 acid pellet mine value \$0.7102 per Fe (iron) unit							

### Flux Pellets - How to Determine Value

The value of flux pellets is determined by the amount of flux in the finished pellet as determined for production tax purposes.

**Partial flux** - Pellets with 1.99 percent or less flux will be valued at \$0.0155 per Fe (iron) unit higher than acid pellets:

\$0.7102 + \$0.0155 = \$0.7257

*Flux* -Pellets containing two percent flux or more will be valued at \$.0155 per Fe (iron) unit *per each* one percent of flux in the finished pellet. Percentages are: 2% – 2.99%; 3% – 3.99%, etc.

Percent (%) flux in finished pellet (4.8%)\*

4.0 x \$.0155

\*(From page 1 - Production Tax Report) rounded down to the closest percent, for example, 4.82% rounded to 4%.

The Mine Value of Flux Pellets (4.82% Flux) is: \$0.7102 + \$0.062 = \$0.7722 per Fe (iron) unit.

### **Mine Value - Chips and Concentrates**

A pellet chip and concentrate value is included for companies selling pellet chips or concentrate. Acid chips or concentrate is valued at 75 percent of the acid pellet price. Flux chips or concentrate is valued at 75 percent of the flux pellet value. Concentrate sold or shipped without being processed into pellets uses the same value as chips.

Figure 23

# Occupation Tax Mine Value-Taconite (Historical Summary)

Year	Acid pellet price per Fe unit	<b>;</b>	Percent Fe		Lake Erie value per ton	Less transportation		Mine value
1965	\$0.25200	X	65.00%	=	\$16.38	\$3.64	=	\$12.740
1970	0.26600	X	65.00%	=	17.29	4.05	=	13.240
1975	0.46020	X	65.00%	=	29.91	6.83	=	23.080
1980	0.72890	X	65.00%	=	47.38	10.70	=	36.680
1982-1984	0.86900	X	65.00%	=	56.49	12.69	=	43.800
1985-1987	0.72500	X	65.00%	=	47.13	13.07	=	34.060

Vacu		Acid pellet pric	Flux Flux pellet price				Perc	ent Fe	Mine value			
Year		per Fe unit		premium		per Fe unit		Acid	Flux		Acid	Flux
1987-1989	Acid	\$0.37344					X	65		=	\$24.27	
	Flux (1%)					\$.38888	X		62	=		\$24.11
1990-1992*	Acid	0.42000					X	65		=	27.30	
	Flux (4%)	0.42000	+	.062	=	.48200	X		62	=		29.884
1994	Acid	0.43900					X	65		=	28.535	
	Flux (4%)	0.43900	+	.062	=	.50100	X		62	=		31.062
1996	Acid	0.46400					X	65		=	30.16	
	Flux (4%)	0.46400	+	.062	=	.52600	X		62	=		32.612
1998	Acid	0.47400					X	65		=	30.81	
	Flux (4%)	0.47400	+	.062	=	.53600	X		62	=		33.23
1999	Acid	0.44800					X	65		=	29.12	
	Flux (4%)	0.44800	+	.062	=	.51000	X		62	=		31.62
2000	Acid	0.46600					X	65		=	30.29	
	Flux (4%)	0.46600	+	.062	=	.52800	X		62	=		32.74
2001	Acid	0.44000					X	65		=	28.60	
	Flux (4%)	0.44000	+	.062	=	.50200	X		62	=		31.12
2002	Acid	0.45735					X	65		=	29.73	
	Flux (4%)	0.45735	+	.062	=	.51935	X		62	=		32.20
2003	Acid	0.47315					X	65		=	30.75	
	Flux (4%)	0.47315	+	.062	=	.53515	X		62	=		33.18
2004	Acid	0.62617					X	65		=	40.70	
	Flux (4%)	0.62617	+	.062	=	.68817	X		62	=		42.67
2005	Acid	0.7102					x	65		=	46.16	
	Flux (4%)	0.7102	+	.062	=	.7722	X		62	=		47.88

<sup>\*</sup> Beginning in 1991, the value of flux pellets was modified to \$.0155 per each one percent flux in the pellets. A lower value of 75 percent of the pellet price is allowed for chips and fines.

### **Occupation Tax Mine Value and Occupation Tax Paid**

### **Production year**

Company	Emplo 2004	oyment 2005	2005 tons produced	2005 mine value	Occupation tax paid <sup>1</sup> (preliminary)
Taconite:					
Hibbing Taconite Mittal Steel Northshore USS-Keetac USS-Minntac United Taconite	681 342 489 373 1,179 380	664 335 500 386 1,243 440	8,170,672 2,705,649 4,818,350 5,223,827 14,427,550 4,856,437	395,142,838 133,330,324 226,435,852 238,629,994 695,465,730 224,739,042	1,525,000 240,000 25,000 0 4,000,000* 770,000
Taconite totals	3,444	3,568	40,202,485	\$1,913,743,780	\$6,560,000
Natural ore:	0	0	0	\$0	\$0
Natural ore totals	0	0	0	\$0	\$0
Grand total	3,444	3,568	40,202,485	\$1,913,743,780	\$6,560,000

<sup>1</sup> An automatic seven-month extension is granted if 90 percent of the tax is paid May 1. The exact tax liability for the year will not be known until December 1.

Figure 25

Occupation Tax Paid by Company											
Taconite	1998 (000's)	1999 (000's)	2000 (000,s)	2001 (000's)	2002 (000's)	2003 (000's)	2004 (000's)	2005 (000's)			
Hibbing Tac	\$466	\$39	\$309	\$0	\$0	\$7	\$1,141	1,525			
Mittal	0	30	0	0	15	35	124	240			
National Steel*	0	18	0	0	26	0	0	0			
Northshore	71	75	0	0	0	0	41	25			
United Tac	0	0	0	0	0	0	354	770			
USS - Minntac	1,612	1,144	1,032	0	1,300	1,400	3,104	4,000**			
USS - Keetac	0	0	0	0	0	0	147	4,000			
Taconite total	\$2,197	\$1,183	\$1,341	\$0	\$1,341	\$1,442	\$4,911	\$6,560			
Natural ore	1998	1998	2000	2001	2002	2003	2004	2005			
Auburn	\$87	0	168	60	0	0	0	0			
Natural ore total	\$87	\$0	\$168	\$60	\$0	\$0	\$0	\$0			
Total tax paid	\$2,284	1,183	\$1,509	\$60	\$1,341	\$1,442	\$4,911	\$6,560			

<sup>\*</sup>The former National Steel is now USS-Keewatin Taconite (Keetac).

<sup>\*</sup> This amount includes both Minntac and Keewatin Taconite.

<sup>\*\*</sup> USS-Minntac & USS-Keetac file a combined return.

# Reconciliation of Occupation Tax and Production Tax Tonnages - 2005\*

		Acid pelle	ts, chips, and fines		
Company  Northshore USS-Minntac Subtotal	Gross natural tons 55,978 4,328,500 4,384,478	Less: moisture 0.00% 2.49%	Occupation tax production tons (dry weight) 55,978 4,220,519 4,276,497	Less: flux  0 0 0	Production tax production tons 55,978 4,220,519 4,276,497
		Flux pelle	ts, chips, and fines	1	
Hibbing Mittal Steel USA Northshore USS-Keetac USS-Minntac United Taconite Subtotal	8,255,257 2,760,867 4,762,372 5,295,894 10,435,718 4,932,168 36,442,276	1.02% 2.00% 0.00% 1.36% 2.19% 1.54%	8,170,672 2,705,649 4,762,372 5,223,827 10,207,031 4,856,437 35,925,988	(23,061) (147,452) (18,463) (27,315) (431,138) (20,297) (667,726)	8,147,611 2,558,197 4,743,909 5,196,512 9,775,893 4,836,140 35,258,262
		Total pro	duction summary	_	
Acid Flux	4,384,478 36,442,276		4,276,497 35,925,437	0 (667,726)	4,276,497 35,258,262
Totals:	40,826,754		40,202,485	(667,726)	39,534,759

<sup>\*</sup> The taconite production tax and the occupation tax use different production tonnages. This table is a reconciliation showing the total production for each company, *including* flux and moisture and *excluding* flux and moisture.

This was the actual production. Tons are combined total of pellets, chips and fines.

Figure 27

# **Crude Ore Mined**

Company	2001	2002	2003	2004	2005
EVTAC Hibbing	13,449,311 22,458,384	13,283,572 26,415,447	4,757,441 28,138,485	0 29,393,678	0 29,774,201
Mittal Steel USA	8,211,395	8,319,510	8,239,770	8,514,334	8,661,460
LTV National	0 16,836,232	0 19,068,584	0 6,341,785	0	0
Northshore	8,603,443	12,129,604	14,124,206	13,927,252	13,784,964
USS-Keetac USS-Minntac	0 45,303,626	0 50,902,144	9,663,022 49,423,806	18,943,162 51,952,504	18,777,399 49,842,750
United Taconite	0	0	438,980	13,397,820	14,697,390
Totals:	114,862,391	130,118,861	121,127,495	136,128,750	135,538,164

# Occupation Tax Collected on Iron Ore and Taconite Production

	Iron	ore	Taco	onite	Tot	als
Year	Tons produced (000s)	Occupation tax (000s)	Tons produced (000s)	Occupation tax (000s)	Tons produced (000s)	Occupation tax (000s)
1960	44,042	\$20,655	13,390	\$638	57,432	\$21,293
1965	33,462	15,646	19,004	1,740	52,466	17,386
1967	25,480	12,646	24,311	1,611	49,791	14,257
1969	22,511	10,968	33,410	2,285	55,921	13,253
1970	21,172	9,278	35,348	3,161	56,520	12,439
1972	14,439	6,376	34,554	3,659	48,993	10,035
1973	17,941	8,836	41,829	6,824	59,770	15,660
1974	17,654	9,698	41,053	10,092	58,707	19,790
1975	10,227	5,038	40,809	18,955	51,036	23,993
1976	9,494	6,480	40,575	18,270	50,069	24,750
1977	4,647	2,641	26,372	3,190	31,019	5,831
1978	5,905	3,937	49,545	19,266	55,450	23,203
1979	4,230	2,663	55,333	23,856	59,563	26,519
1980	2,221	1,000	43,060	13,808*	45,281	14,808
1981	1,664	1,232	49,369	11,372*	51,033	12,604
1982	789	719	23,445	0*	24,234	719
1983	851	499	25,173	2,386*	26,024	2,885
1984	850	442	35,689	10,606*	36,539	11,048
1985	1,465	394	33,265	4,070*	34,730	4,464
1986	1,122	343	25,451	5,866*	26,573	6,209
1987	1,403	789	32,109	5,356	33,512	6,145
1988	743	294	39,772	2,993	40,515	3,287
1989	603	160	39,882	350	40,485	510
1990	417	11	42,522**	2,057	43,593	2,068
1991	406	32	39,922**	2,008	40,328	2,040
1992	528	38	38,850**	1,551	39,956	1,589
1993	145	0	40,485**	1,709	40,630	1,709
1994	318	22	42,448**	2,302	42,766	2,324
1995	349	87	45,857**	3,072	46,206	3,159
1996	441	176	44,711**	2,460	45,152	2,636
1997	501	213	45,688**	2,508	46,007	2,721
1998	392	87	45,196**	2,152	45,588	2,238
1999	235	0	42,156**	1,183	42,391	1,183
2000	400	168	45,762**	1,341	46,162	1,509
2001	150	56	32,360**	0	32,510	56
2002	161	0	38,313**	1,341	38,473	1,341
2003	0	0	34,935	1,442	34,935	1,442
2004	0	0	40,178	4,911	40,178	4,911
2005	0	0	40,202	6,560	40,202	6,560
	•	e provisions of MS				

<sup>\*</sup> Actual tax collected as adjusted by the provisions of M.S. 298.40. For additional information, see the 1991 *Minnesota Mining Tax Guide* or contact the Minnesota Department of Revenue, Minerals Tax Office, Eveleth.

<sup>\*\*</sup> Refer to Figure 26 — Beginning with 1990 production, the Minnesota Department of Revenue changed from natural weight to dry weight.

Figure 29

	Occupation tax paid	0.12	0.39	0.44	0.32	0.26	0.14	0.45	0.84	0.30	0.26	0.17	0.08	0.01	0.05	0.05	0.04	0.04	0.05	0.07	90.0	90.0	0.05	0.03	0.03	00.00	0.04	0.04	0.14	0.16	
	Taxable value of production	0.03	5.03	6.17	4.31	4.84	(5.37)	2.88	10.63	2.41	3.69	0.76	(0.61)	(2.97)	(0.76)	(1.17)	(1.99)	(0.21)	0.38	2.63	(0.83)	0.89	1.25	(1.57)	(0.86)	(4.09)	2.18	(0.37)	8.95	68.6	
es	Royalty	1111	1.11	1.32	1.44	1.71	2.08	1.83	1.69	1.65	1.50	1.28	1.18	1.16	1.13	1.16	1.29	1.08	1.09	1.22	1.27	1.18	1.19	1.19	1.32	1.25	1.11	1.24	1.52	2.17	
Averag	Admin. and misc. expense	1 37	 80 I	1.30	1.52	2.15	4.4	4.82	4.53	4.40	4.48	3.38	2.73	3.02	3.01	3.53	4.28	4.05	3.76	3.71	4.02	3.91	3.90	3.96	3.55	4.88	3.24	3.73	4.35	4.67	
port A	Sales and use tax paid	0.28	0.20	0.23	0.21	0.19	0.27	0.19	0.20	0.19	0.22	0.18	0.19	0.23	0.26	0.27	0.27	0.27	0.27	0.25	0.27	0.22	0.03	80.0	0.12	0.09	0.07	0.08	0.04	0.11	
ax Re	Taconite & property tax paid	75.0	0.25	0.25	0:30	0.27	0.42	0.37	0.27	0.29	0.32	1.68	1.52	1.83	1.93	2.10	2.10	1.94	1.94	1.85	2.04	2.04	2.03	2.11	2.13	2.35	1.92*	1.72	2.00	1.91	
pation T	Ferron B	1 42	1.42	1.76	2.01	2.16	2.21	1.49	2.00	1.57	06.0	0.56	0.86	1.08	1.08	1.36	1.43	1.26	1.58	1.56	1.68	1.82	1.64	1.62	1.62	1.15	1.27	1.05	0.94	1.24	
Occu		4 82	4 10	4.26	5.03	5.52	6.23	4.95	4.23	4.24	4.32	3.28	3.56	4.16	4.51	4.67	4.49	4.49	4.71	4.70	5.28	4.95	4.94	5.42	4.98	5.88	5.16	5.74	90.9	89.9	
dustry	Cost of beneficiation <sup>3</sup>	17 37	14.73	16.09	20.87	20.99	31.01	26.62	19.85	19.29	18.47	15.60	14.90	15.90	16.29	16.84	17.00	16.09	16.43	16.62	18.01	17.50	17.58	18.17	19.14	19.25	16.74	16.11	18.30	20.94	
Taconite Industry Occupation Tax Report Averages	Transportation <sup>2</sup>	8 13	27.8	9.93	10.68	13.31	12.66	13.03	13.08	13.06	13.02	0.05																		ı	
Ta	Average value <sup>1</sup>	34.83	37.08	41.31	46.37	51.11	53.95	56.19	56.48	47.10	47.14	26.77	24.33	24.42	27.44	28.75	28.86	28.98	30.14	32.53	31.75	32.50	32.69	31.02	32.03	30.75	31.68	33.37	42.15	47.60	
	Tons produced (000 tons)	24372	49 545	55,333	43,060	49,369	23,445	25,173	35,689	33,265	24,017	32,109	39,786	39,882	43,176	40,619	39,428	40,485	42,448	45,857	44,618	45,659	45,196	42,125	45,762	32,291	38,313	34,935	40,178	40,202	
	Year	1977	1978	1979	1980	1981	1982	1983	1984	1985	1986	1987	1988	1989	1990	1991	1992	1993	1994	1995	1996	1997	1998	1999	2000	2001	2002	2003	2004	2005	

This average value will not match the values on Figure 24, because this is an average of all taconite produced (acid, flux, chips, concentrate).

Transportation consists of the rail and lake transportation allowance and marketing and marine insurance from the occupation tax directives through April 30, 1987.

Cost of beneficiation includes beneficiation labor, supplies, depreciation, interest, and miscellaneous, Figure 30.

Cost of mining is the total mining labor, mining supplies and depreciation, Figure 30.

For 1990 and later, the information on the above table comes from the Production Cost Summary Information Report (based on the pre-1990 Occupation Tax Report). Occupation Tax Report no longer provides this detail.

# Taconite Industry Occupation Tax Report Average Cost Per Ton

# Beneficiation

Year	Tons produced (000 tons)	Beneficiation labor (000s)	Per ton	Beneficiation supplies (000s)	Per ton	Beneficiation depr. and int. (000s)	Per ton	Beneficiation/ miscellaneous per ton	Total beneficiation per ton
1986	24,017	64,990	2.71	259,928	10.82	116,637	4.86	60.0	18.47
1988	39,786	90,047	2.26	389,070	9.78	109,732	2.76	0.10	14.90
1990	43,176	116,305	2.69	471,931	10.93	110,641	2.56	0.10	16.29
1992	39,428	137,850	3.50	412,429	10.46	101,392	2.57	0.47	17.00
1994	42,448	123,354	2.91	469,106	11.05	98,752	2.33	0.15	16.43
1996	44,618	151,535	3.40	545,974	12.24	97,451	2.18	0.20	18.01
1998	45,196	152,743	3.38	552,479	12.22	84,750	1.86	0.10	17.58
1999	42,125	140,787	3.34	532,013	12.63	88,746	2.11	0.10	18.17
2000	45,762	159,066	3.48	628,526	13.74	79,856	1.75	0.18	19.14
2001	32,291	102,021	3.16	434,459	13.46	75,445	2.34	0.30	19.25
2002	38,313	102,497	2.68	457,091	11.93	72,639	1.90	0.24	16.74
2003	34,935	89,851	2.57	396,029	11.34	58,627	1.68	0.52	16.11
2004	40,178	101,019	2.51	541,982	13.49	63,834	1.59	0.71	18.30
2005	40,202	106,520	2.65	621,453	15.46	63,565	1.58	1.26	20.94

# Mining

Year	Tons produced (000s)	Mining labor (000s)	Perton	Mining supplies (000s)	Perton	Cost of mining	Mining depreciation (per ton)	Total mining costs per ton
1986	24,017	39,162	1.63	43,290	1.80	3.43	0.88	4.32
1988	39,786	55,238	1.39	67,491	1.70	3.08	0.47	3.56
1990	43,176	70,770	1.64	105,330	2.44	4.08	0.43	4.51
1992	39,428	75,363	1.91	87,287	2.21	4.13	0.36	4.49
1994	42,448	81,778	1.93	101,974	2.40	4.33	0.38	4.71
1996	44,618	83,441	1.87	131,305	2.94	4.81	0.46	5.28
1998	45,196	81,703	1.81	127,659	2.83	4.63	0.31	4.94
1999	42,125	78,321	1.86	132,620	3.15	5.01	0.42	5.42
2000	45,762	72,608	1.58	140,198	3.06	4.65	0.33	4.98
2001	32,291	61,996	1.92	113,732	3.52	5.44	0.43	5.88
2002	38,313	68,142	1.78	113,560	2.96	4.74	0.42	5.16
2003	34,935	61,008	1.75	123,612	3.54	5.28	0.45	5.74
2004	40,178	82,485	2.05	142,550	3.55	5.60	0.46	90.9
2002	40,202	74,735	1.86	170,292	4.23	60.9	0.59	89.9

For 1990 and later, the information on this table is based on the Production Cost Summary Information Report (from the pre-1990 Occupation Tax Report).

# **Income Tax Withholding on Mining and Exploration Royalty**

#### (Minnesota Statute 290.923)

Income tax withholding is a 6.25-percent tax assessed on exploration and/or mining royalty income. This section defines royalty, identifies who must pay the tax, and outlines the statutory requirements of both the royalty payer and the royalty recipient. Also included is the royalty cost by company per ton of pellets produced (*Figure 32*) and the industry-wide cumulative total royalty paid and income tax withholding (*Figure 31*).

Royalty is defined as any amount (in money or value of property) received by any person having any right, title or interest in or to any tract of land in Minnesota for permission to explore, mine, take out or remove ore. Ores subject to withholding are iron, taconite, and other minerals (copper, nickel, gold, etc.) subject to the net proceeds tax. Royalties may include rents, bonus payments, and non-recoverable lease payments.

#### Withholding Income Tax on Royalties

All payers of mining or exploration royalties are required to withhold and remit an income tax of 6.25 percent on royalties paid for use of Minnesota lands (effective Jan. 1, 2001). **Note:** This does not include royalties paid to partnerships, S corporations and C corporations. Royalties paid to these entities should not have income tax withheld. See below for information on royalties paid to trusts.

Royalty payers have the option of reporting royalty withholding with their regular wage/salary withholding, or reporting it under a separate Minnesota tax ID number used for royalty withholding only. If you choose to report royalty withholding separately, you must first register for a separate ID number. Go to the department's website at www.taxes.state.mn.us and register for an ID number online or call 651-282-5225. Then, file your royalty withholding returns separately from your wage/salary withholding. All withholding returns must be filed electronically through the department's e-File Minnesota system. Go to the department's website for more information.

**Federal Form W-4.** Royalty payers must have all new employees complete federal Form W-4 to determine their federal and Minnesota withholding allowances. For Minnesota, employees may claim up to, but not more than, the number of federal allowances they claim.

Keep all W-4 forms in your records.

If they choose the same number of federal and Minnesota withholding allowances, only one W-4 form is necessary. If they claim fewer Minnesota withholding allowances than federal allowances, they must complete a second W-4 form listing the Minnesota allowances (write "Minnesota Only" across the top of the Minnesota allowances form). If the employee does not provide a completed W-4 before the first wage payment, withhold tax as if he or she is single with no withholding allowances.

You are not required to verify the number of withholding allowances claimed by each employee. You should honor each W-4 form unless we notify you that it is not valid.

You must, however, send the department a copy of any W-4 form on which:

- an employee claims more than 10 withholding allowances;
- an employee claims to be exempt from Minnesota withhold ing and you reasonably expect the wages to exceed \$200 per week, unless he or she has completed Form MWR, Reciprocity Exemption/Affidavit of Residency; or
- you believe an employee is not entitled to the number of exemptions he or she claimed.

Send required W-4 copies to: Minnesota Revenue, 612 Pierce St., Eveleth. MN 55734-1611.

If you don't send us a copy of Form W-4 when required, you are subject to a \$50 penalty for each required certificate you do not send. An employee who knowingly files an incorrect W-4 form will be subject to a \$500 penalty for each incorrect certificate filed.

**Federal Form 1099 MISC.** Royalty payers must also provide each royalty recipient with a federal Form 1099 MISC by January 31 for royalties paid during the previous year. Follow the federal requirements to issue 1099s to persons to whom you made payments. Enter MN in the "State" space, and fill in the amount of Minnesota income tax withheld for that royalty recipient during the year.

Mail the 1099s by March 1 to: Minnesota Revenue, Mail Station 1173, St. Paul, MN 55146-1173. Also mail a copy to: Minnesota Revenue, 612 Pierce St., Eveleth, MN 55734-1611.

Magnetic Media Reporting. Royalty payers who are required to send federal W-2 wage detail and 1099 information on magnetic media are required to submit that information to Minnesota on magnetic media as well. Use Social Security Administration (SSA) Publication (MMREF-1), IRS Publication 1220, and the department's Fact Sheet 2 to prepare your magnetic media for Minnesota. Minnesota accepts returns on magnetic media allowed by the federal government, except reel-to-reel tapes and cartridges.

#### **Royalties Paid to Trusts**

Simple trusts (i.e., trusts that distribute all royalty income to their beneficiaries) are exempt from withholding on royalties unless they elect to have tax withheld by the royalty payer. If the trust elects to have tax withheld, it must notify the royalty payer of its decision by providing the payer with a federal W-4 form. If the trust chooses tax-exempt status, the trust becomes the "royalty payer" and is responsible for withholding tax from its beneficiaries as well as complying with all withholding tax requirements, including:

- Informing beneficiaries of the requirements to withhold tax and providing them with W-4 forms;
- Providing beneficiaries with 1099 MISC forms each year by January 31 for royalties received the previous year; and
- Filing all required withholding returns electronically with the State of Minnesota.

#### **Royalty Recipients**

Individuals who had no Minnesota income tax liability in the preceding year and reasonably expect to have no liability for the current year are exempt from the withholding tax. Nonresident individuals will not incur a Minnesota income tax liability for 2006 and are not required to file a Minnesota individual income tax return if their Minnesota assignable gross income is less than \$8,450. A W-4 exemption certificate must be filed with the royalty payer so that Minnesota income tax will not be withheld from the royalties received.

If tax is incorrectly withheld by the royalty payer, the royalty recipient must file a Minnesota income tax return, M-1NR, to obtain a refund. Royalty recipients *are not* eligible to use percentage depletion on their individual income tax returns.

#### **Ouestions**

Questions should be directed to the Minnesota Department of Revenue, Minerals Tax Office, Eveleth.

An instruction booklet, *Minnesota Income Tax Withholding*, is available on the department's website. Although the booklet is designed for withholding on Minnesota wages, the general filing requirements also pertain to royalty withholding.

#### **Royalty Tables**

The royalty costs per ton beginning in 1975 to the present are shown in *Figure 33*.

Figure 31

	ty Paid and Income Tax V faconite, natural ore and othe	
Year	Royalty paid	Income tax withheld
1996	\$53,751,312	\$452,575
1997	\$53,902,838	\$582,936
1998	\$52,945,700	\$446,258
1999	\$49,904,447	\$493,350
2000	\$54,225,938	\$414,658
2001	\$45,448,947	\$265,587
2002	\$37,903,733	\$142,422
2003	\$45,173,508	\$216,629
2004	\$56,726,329	\$214,962
2005	\$77,298,269	\$332,015

Royalties paid to the state on state-managed mineral lands are not subject to withholding tax. However, these revenues are allocated by law primarily for educational purposes.

The Minnesota Department of Natural Resources manages stateowned mineral rights for the permanent school fund, permanent university fund, and taxing districts throughout the state. Interest and dividends from the permanent school fund are distributed to school districts throughout the state. Interest and dividends from the permanent university fund are split between a scholarship account for students at the University of Minnesota and for minerals research conducted by the Natural Resources Research Institute. Revenue from mining on tax forfeited lands is split between the state's general fund (20 percent) and local taxing districts (80 percent). From the 80 percent distributed to local taxing districts, 3/9 of the revenue goes to the county, 4/9 to the school district and 2/9 to the township or city where the mining occurs.

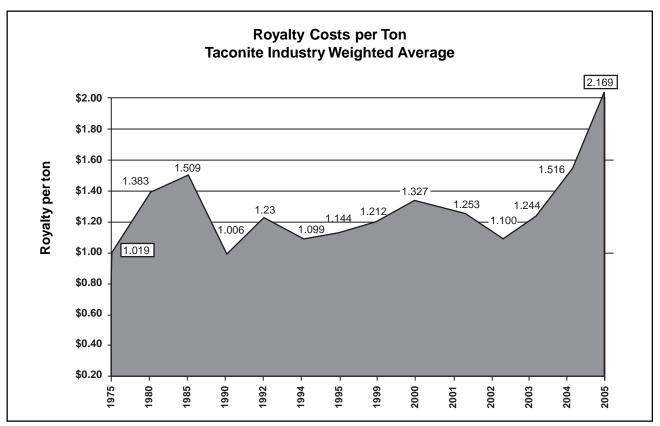
For more information, contact the Transactions Section, Lands and Minerals Division, DNR, in St. Paul (see address and phone information before the table of contents).

Figure 32

Average	e Ro	yalty	Cos	t Pei	Ton	of P	ellet	s Pro	oduc	ed	
	1980	1985	1990	1995	1999	2000	2001	2002	2003	2004	2005
Industry Production (millions of tons) Eveleth/EVTAC*** Hibbing***	42.9 3.578 0.398	33.3 2.621 0.772	43.2 1.644 0.805	45.9 1.416 1.495	41.3 1.742 1.608	44.9 1.986 1.561	32.2 1.733 1.867	38.3 1.287 1.338	34.9 NA 1.492	39.4 NA 1.631	40.2 NA 2.045
Minorca (Ispat) National Reserve/Northshore**	1.212 1.525 2.82	1.801 2.001 3.087	1.396 2.041 1.35	0.810 1.606 1.472	0.920 0.985 1.611	0.997 0.943 1.690	1.055 1.064 1.459	1.056 0.943 1.614	1.097 1.114 1.716	1.298 0 2.659	1.819 0 5.481
United Taconite  USS – Minntac  USS – Keewatin	- 0.288 -	0.334	0.239	0.397	- 0.754 -	- 0.948 -	- 0.840 -	0.844	- 0.990 1.217	1.333 1.180 1.463	1.724 1.498 1.740
Industry Average – Weighted Arithmetic	1.383 1.673	1.509 1.857	1.006 1.252	1.144 1.249	1.212 1.287	1.327 1.394	1.253 1.336	1.100 1.180	1.244 1.271	1.516 1.594	2.169 2.384

<sup>\*\*</sup> Reserve's/Northshore's royalty costs per ton are based primarily on shipments, not production.

Figure 33



<sup>\*\*\*</sup> Royalty stated on a calendar year (cash) basis with overrides to partners subtracted since 1980. Tonnages used are a dry basis, which began in 1990.

# Sales and Use Tax Taconite and Iron Ore

#### (Minnesota Statute 297A)

The general Minnesota sales and use tax is a broad-based tax on consumer expenditures. The tax is imposed on the sale of tangible personal property or services to the final consumer. A number of exemptions reduce the size of the actual sales and use tax base. In addition, different tax rates apply to several products. The current sales tax rate is 6.5 percent.

Sales and use taxes are essentially identical taxation of tangible personal property. Sales tax is assessed by the seller at the time of the sale. Use tax is paid by the purchaser or user when no sales tax is paid at the time of the sale.

#### **Industrial Production Exemption**

The industrial production exemption, M.S. 297A.25, Subd. 9, allows industry to exempt items from sales and use tax that are used or consumed in the production of personal property intended to be sold ultimately at retail, whether or not the item used becomes an ingredient or constituent part of the property produced. Items included in the exemption are chemicals, fuels, petroleum products, lubricants, packaging materials, electricity, gas, and steam. Explosives, a major item for the mining industry, are exempt under the chemical classification. Note: A fact sheet, *Taconite and Iron Mining, number 147*, is available on the department's website.

The 1971 Minnesota legislature approved the production materials exemption (M.S. 297A.25, Subd. 15) exclusively for the taconite mining industry. This statute allows an exemption from sales tax on grinding rods, grinding balls, and mill liners that are substantially consumed in the production of taconite. During the process, this material is added to, and becomes a part of, the product processed. For the purpose of the exemption, the term *mill* includes all facilities used to reduce and process ore.

In 1974, the Minnesota legislature amended the industrial production exemption (M.S. 297A.25, Subd. 9) to cover accessory tools. The accessory tool exemption is available to all manufacturing-type businesses. The legislature, in defining what qualifies as an accessory tool, set three standards that must be met: 1) an item must be separate and detachable; 2) it must have a direct effect on the product; and 3) it must have a useful life of fewer than twelve months. In mining, shovel dipper teeth, shovel bucket lip and lower wing shrouds, cat and grader blade cutting edges, drill bits and reamers qualify for this exemption.

The 1994 legislature expanded the law to exempt materials, including chemicals, fuels and electricity purchased by persons engaged in industrial production to treat production process waste.

Beginning July 1, 2001, all sales and use tax information must be filed electronically over the Internet (www.taxes.state.mn.us) or by phone (1-800-570-3329).

#### **Capital Equipment Refund**

If you buy or lease qualifying capital equipment or replacement capital equipment for use in Minnesota, you are eligible for a refund of all, or a part of, the Minnesota and any local sales or use tax paid.

Capital equipment means machinery and equipment used by the purchaser or lessee primarily for manufacturing, fabricating, mining, or refining a product to be sold ultimately at retail. Both purchasers and lessees of capital equipment are eligible for a full refund of the sales or use tax.

Replacement capital equipment means machinery and equipment to replace qualifying capital equipment; repair and replacement parts, accessories and upgrades to qualifying equipment; foundations for qualifying equipment; and special purpose buildings. Beginning July 1, 1998, purchases or leases of replacement capital equipment are eligible for a **full** refund of the sales and use tax paid.

You must pay sales tax when you buy or lease capital or replacement capital equipment. If the seller does not charge you sales tax, you must report and pay use tax on the equipment. To get a refund of sales or use tax paid, you must file a capital equipment refund claim, Form ST-11. You may file no more than two capital equipment refund claims in a calendar year.

A claim must be filed within three and one-half years from the due date of the return, or within one year of the date of an order assessing liability (if the liability has been paid in full), whichever is longer.

Capital equipment is not the same as capitalized assets. Items capitalized for accounting purposes do not automatically qualify as capital equipment. Items that you expense for accounting purposes, such as leased equipment, may be considered capital equipment for refund purposes.

Capital equipment does not include:

- Agriculture, aquaculture, and logging equipment; or
- Motor vehicles taxed under Minnesota Statutes, section 297B (vehicles for road use).

#### **Electronic Funds Transfer**

Companies with a sales and use tax liability of \$120,000 per fiscal year (July 1 through June 30) are required to remit the tax using electronic funds transfer (EFT). The due date for remitting the tax is the 14th of the month following the month of the sale. The return must be filed by the 25th of the month.

If actual amounts are not available by the 14th of the month, an estimate of the net amount to be paid may be remitted by using one of the following options:

- 100 percent of the previous month's sales and use tax;
- 100 percent of the tax paid in the same month of the previous year; or
- 95 percent of the actual amount.

The balance is due on the 25 of the month. You must also make this payment electronically. If there is an overpayment of tax, the Department of Revenue will issue a refund. Do not take credit on any other return for an overpayment.

Voluntary EFT payers are companies not required to file electronically but elect to do so. The returns and payments are due on the 20 of the month following the filing month. If you are required to pay any business tax to the Department of Revenue by EFT, you must pay all business taxes by EFT.

Effective for returns due after 1994, the June estimated payment will only be required from those who are required to pay by EFT. Filers who are not required to pay electronically are no longer required to file an estimated June return. All filers required to pay electronically must make an estimated payment for their June tax liabilities. The estimate must be 75 percent of the June liability and must be made two business days before June 30.

Figure 34

	Use	Tax Paid	
Year	Use tax	Refund claims*	Net use tax
1990	\$13,127,042	\$104,173	\$13,022,869
1991	11,860,378	475,098	11,385,280
1992	11,702,398	447,370	11,255,028
1993	11,991,300	328,139	11,663,161
1994	14,200,022	1,063,242	13,136,780
1995	15,929,989	1,435,835	14,494,154
1996	16,821,715	4,841,228	11,980,487
1997	18,535,506	6,615,055	11,920,451
1998	17,361,851	9,175,324	8,186,527
1999	16,806,784	12,394,610	4,412,174
2000	18,829,904	12,698,510	6,131,394
2001	14,123,142	15,775,844	(1,652,702)
2002	13,694,774	12,850,487	844,287
2003	12,435,693	11,238,116	1,197,577
2004	17,139,316	8,624,502	8,514,814
2005	20,219,218	12,393,334	7,825,884

<sup>\*</sup> These are capital equipment refund claims allowed, not including interest, for new or expanding businesses and for repair and replacement parts.

## **Capital Equipment Exemptions and Refunds**

Title	Company responsibility	Refund procedure
Industrial Production Exemption M.S. 297A.25, Subd. 9	File Exemption Certificate (ST-3) or Direct Pay Permit with vendor	No tax collected
Taconite Production Material Exemption* M.S. 297A.25, Subd. 15	File Exemption Certificate (ST-3) or Direct Pay Permit with vendor	No tax collected
Capital Equipment Exemption (refund) M.S. 297A.01, Subd. 16 (definition) M.S. 297A.25, Subd. 42	Must pay the sales tax or assess use tax	File for 6.5% refund on Form ST-11
Replacement Capital Equipment (refund) (Taconite mining company only )* M.S. 297A.01, Subd. 16F	Must pay the sales tax or assess use tax	File for 6.5% refund on Form ST-11
Replacement Equipment (refund) M.S. 297A.01, Subd. 20 (definition) M.S. 297A.02, Subd. 5 (imposition of tax)	Must pay the sales tax or assess use tax	File for 6.5% refund on Form ST-11
Minerals Production Facilities Exemption M.S. 297A.2573 (refund)	Must pay the sales tax or assess use tax	File for 6.5% refund on Form ST-11

# What is the Mineral Production Facilities Exemption?

The Mineral Production Facilities exemption was enacted by the 1994 legislature and says that the purchase of materials to construct *any* of the following types of facilities is exempt. This includes materials to construct buildings to house the equipment even though the buildings, when completed, become real property.

 A value-added iron products plant that may be either a new plant or facilities incorporated into an existing facility that produces iron upgraded to a minimum of 75 percent iron content or any iron alloy with a minimum metallic content of 90 percent.

- 2. A facility used for the manufacture of fluxed taconite pellets.
- 3. A new capital project that has a total cost of more than \$40,000,000 that is directly related to production, cost or quality at an existing taconite facility that does not qualify under 1 or 2, above.
- 4. A new mine or mineral processing plant for any mineral subject to the net proceeds tax.

<sup>\*</sup> The sections above apply only to taconite mines and plants, not to any other mine or plant.

# Aggregate Material Sales and Use Tax

#### (Minnesota Statute 297A)

Aggregate material is nonmetallic natural mineral aggregate including, but not limited to, sand; silica sand; gravel; stone; boulders; and crushed and uncrushed rock, including landscape rock, rip-rap, crushed granite and crushed limestone.

#### **Industrial Production Exemption**

Aggregate producers are allowed to make purchases exempt from sales or use tax if the purchases are used or consumed in the production of personal property intended to be sold ultimately at retail. This includes chemicals, fuels, petroleum products, lubricants, gas and electricity.

#### **Capital Equipment Refund**

New or used original or replacement capital equipment, repair, replacement and spare parts, accessories, special purpose buildings and foundations for capital equipment qualify for the capital equipment refund of the 6.5 percent sales tax paid.

#### **Aggregate Materials Sales**

#### **Sales to Contractors**

**Taxable:** Generally, purchases of aggregate by a contractor are taxable since it will be used as an improvement to real property. This requires that the contractor deliver and spread the aggregate in such a way that no further leveling is required by the purchaser. This includes situations where it is leveled while being unloaded from the back of a moving truck without the use of any other equipment. Delivery charges are also taxable.

**Nontaxable:** The purchase of aggregate by a contractor from a pit owner for resale is exempt from sales tax if the contractor provides the pit owner with a completed exemption certificate, Form ST3. A retail sale by a contractor involves only the dumping of aggregate; no leveling, spreading, or further action by the contractor is provided. The contractor must charge sales tax to the end user of the aggregate. **Effective Jan. 1, 2002, all delivery charges are subject to sales tax.** 

#### Sales to Townships

Purchases by townships of aggregate, machinery, equipment and accessories **used exclusively for road and bridge maintenance** are exempt from sales tax. Charges to deliver gravel to a township are also exempt. Purchases of aggregate, machinery, equipment and accessories used for parking lots, playgrounds, trails, etc., are subject to sales tax. Also, all culverts, bridge decking or railing, structural steel and any road surfaces, such as asphalt, concrete or chloride are subject to sales tax.

#### Sales to Cities, Counties or Special Taxing Districts

All sales of aggregate to cities, counties or special taxing districts are subject to sales tax when they are used by these entities, unless they will be resold in the same form. No exemption is

allowed for purchases used for road and bridge maintenance.

#### Aggregate Pit Owned by a Government Unit

If a pit is owned or leased by a government unit, aggregate removed for its own use **is not subject to sales tax**. However, all aggregate sold to others is subject to sales tax, unless the purchaser provides an exemption certificate.

#### **Aggregate Crushing and Screening**

Screening and crushing of aggregate is fabrication labor subject to sales tax. Fabrication labor is the making or creating of a new product or altering an existing product into a new or changed product, even when the customer provides the materials to be screened or crushed.

#### Sales Tax on Purchases: Ready-Mix Concrete Producers

**Nontaxable Purchases:** The purchase of aggregate by a readymix concrete producer to be used in making the product is exempt from sales tax if the producer provides a completed exemption certificate (ST3) to the aggregate seller. Ready-mix concrete producers are not classified as contractors.

**Nontaxable Purchases:** If a ready-mix producer makes retail sales of aggregate, the aggregate may be purchased exempt from sales tax if they provide a completed exemption certificate (ST3) to the aggregate seller.

#### Sales Tax on Purchases: Bituminous Producers

**Taxable Purchases:** All purchases of aggregate are taxable if the bituminous producer is primarily a contractor (makes and installs the product).\*

**Exempt Purchases:** If a bituminous producer is primarily a retailer and makes retail sales of bituminous product (does not include installation), the purchase of the aggregate is exempt from sales tax provided the retailer provides a completed resale exemption certificate (ST3) to the aggregate seller.

Note: If the bituminous producer is a contractor-retailer, it must decide which function constitutes at least 50 percent of the business. If the producer is primarily a contractor, it must pay sales tax on all purchases. If the producer is primarily a retailer, it may purchase aggregate exempt from sales tax if a completed exemption certificate (ST3) is provided to the aggregate seller.

\* Purchases by a contractor while acting as a purchasing agent for exempt entities may be purchased without paying sales tax only if the contractor has a written agreement with the exempt entity. This written agreement must contain certain criteria. For more information regarding purchasing agreement criteria, contact the Department of Revenue.

# Ad Valorem Tax on Auxiliary Mining Lands for Taconite Operations

#### (Minnesota Statute 272.01)

Lands and structures actively used for taconite production are exempt from the ad valorem tax and are subject to the production tax *in lieu* of property tax. Actively used lands include the plant site, mining pit, stockpiles, tailings pond and water reservoirs. Also included are lands stripped and ready for mining, but not lands merely cleared of trees. Exemptions are granted on a parcel basis to the nearest five acres. It is important to note that this exemption applies only to the ad valorem tax on the land and buildings and **not to the unmined taconite tax** described on the following page. Lands adjacent to these facilities, commonly referred to as auxiliary mining lands, are subject to assessment of ad valorem tax administered by the county.

The county assessor is responsible for estimating the market value of auxiliary mining lands and classifying them into one of several property classifications established by Minnesota law. The two most common property classifications used on auxiliary mining lands are industrial and timber. In general, lands in close proximity to active taconite operations are assigned the industrial classification while those further away are classified as timber. The classification of property is covered in M.S. 273.13.

Each property classification has a legislatively set percentage called the class rate that is multiplied by the assessor's estimated market value (EMV) to calculate tax capacity. For payable 2006

taxes, the class rate for timber is 1.00 percent of the estimated market value. For the industrial classification, there are two class rates: 1.50 percent for the first \$150,000 of the EMV and 2.0 percent for the value over \$150,000.

Property taxes are calculated by multiplying a property's tax capacity times the tax extension rate for the jurisdiction where it is located. Tax extension rates are determined by county, local government and school district spending. In St. Louis County within the mining area for taxes payable in 2006, they range from a low of approximately 83 percent to a high of approximately 235 percent. In addition, the market value times the referendum rate must be added to the tax determined above if there is a referendum in the taxing district. For industrial class property, the state general tax rate of 50.827 percent applies in addition to the local tax rate.

The following schedule provides for adjustments in both the valuations and classifications of auxiliary mining lands located on the iron formation versus off-formation lands as well as further refinements based on the proximity of these lands to active mining operations. It outlines valuation adjustments to be made on excess lands where they are located as market conditions and/or Minnesota statutes dictate (see below). This schedule was updated based on market conditions for the 2006 assessment.

St. Louis County	Mining Land Assessm	nent Schedule
1. Iron formation land	Value (\$/acre)	Classification
A. Land within ¼ mile of active pit     B. Excess land (more than ¼ mile from mining activity or outside)	\$1000	Industrial
<ul><li>15-year pit limit).</li><li>1. Undisturbed</li><li>2. Disturbed</li><li>a. Stockpiles</li><li>b. Abandoned Pits</li></ul>	same as other private land 75% of other private land 50% of other private land	Timber or current use Timber or current use Timber or current use
2. Off-formation land		
A. Land within ¼ mile of mining activity	\$700	Industrial
B. Excess Land 1. Undistrurbed 2. Tailings Ponds	Same as other private land	Timber or current use
<ul><li>a. Stockpiles</li><li>b. Tailings Ponds</li></ul>	75% of other private land 30% of other private land	Timber or current use Timber or current use

### **Ad Valorem Tax on Unmined Taconite**

#### (Minnesota Statute 298.26)

A tax not exceeding \$15 per acre may be assessed on the taconite or iron sulfides in any 40-acre tract from which the production of iron ore concentrate is less than 1,000 tons.

The heading in the statute is somewhat misleading since it refers to a *Tax on Unmined Iron Ore or Iron Sulfides*. The tax clearly applies to unmined taconite and has been administered in that manner. The term "iron ore" does not refer to high-grade natural ore in this instance.

The tax, as presently administered, applies to all iron formation lands on the Mesabi Range. The statutory exemption administered by the county assessor provides that in any year in which at least 1,000 tons of iron ore concentrates are produced from a 40-acre tract or government lot, the tract or lot are exempt from the unmined taconite tax. The county assessors have also exempted actual platted townsites that are occupied.

The iron formation lands on the Mesabi Range are divided into two categories by the Minnesota Department of Revenue. This is done through the evaluation of exploration drill hole data submitted by the mining companies.

The categories are:

- 1) Lands that are underlain by magnetic taconite of sufficient quantity and grade to be currently economic: They are considered to be economic taconite and are given a market value of \$500 per acre.
- 2) Lands either not believed or not known to be underlain by magnetic taconite of current economic quantity, quality and grade: They are considered to be uneconomic taconite and are given a market value of \$25 per acre.

To be classified as economic taconite, category 1, the taconite must pass the following criteria:

- contain more than 16 percent magnetic iron with the Davis tube test;
- contain less than 10 percent concentrate silica (SiO<sub>2</sub>) with the Davis tube test;
- have a 15- to 25-foot minimum mining thickness; and
- have a stripping ratio of less than four-to-one (waste/ concentrate), calculated as follows:

C) 
$$Ore(ft.) \times 2.5 = Equiv. Ft.$$
  
3 Concentrate

Stripping Ratio 
$$= \underline{A + B}$$

If the material fails any of the above criteria, then it is considered to be *uneconomic* taconite and classified as category 2. Some lands may also be considered as uneconomic due to environmental restrictions.

For taxes payable in 2006, the tax is calculated by multiplying the market value for the parcel of land by the 2.00 percent class rate to obtain the tax capacity. The special rate on the first \$150,000 of market value that applies to class 3 commercial/industrial property does not apply to to class 5 unmined taconite. This is then multiplied by the local tax rate plus the state general property tax rate of 50.827 percent for taxes payable in 2006. In addition, if a referendum is present, the referendum rate is multiplied by the full market value (not tax capacity). *Note: call your county auditor for more information*.

Figure 35

## **Unmined Taconite Tax Paid**

#### (Year payable)

County	1999	2000	2001	2002	2003	2004	2005	2006
Itasca St. Louis	\$ 0 402,543	\$ 0 401,764	\$ 0 397,428	\$ 0 316,140	\$ 0 317,033	\$ 0 300,173	\$ 0 273,601	\$ 0 261,687
Totals	\$402,543	\$401,764	\$397,428	\$316,140	\$317,033	\$300,173	\$273,601	\$261,687

## **Ad Valorem Tax on Unmined Natural Iron Ore**

#### (Minnesota Statutes 272.03, 273.02, 273.12, 273.13, 273.165, 273.1104)

Since 1909, Minnesota's natural iron ore reserves have been estimated and assessed by the state for ad valorem tax purposes. The actual ad valorem tax levy is set by the county, the school district and the local township or municipality. The county auditor collects the tax levy.

A Minnesota Supreme Court decision in 1936 established the present worth of future profits method for valuing the iron ore reserves. This is accomplished through the use of a complex formula known as the Hoskold Formula. The formula takes into account ore prices and all the various cost factors in determining the value of the unmined ore.

Each year, the Minnesota Department of Revenue uses a five-year average for allowable costs taken from the occupation tax report. A five-year average of the Lake Erie iron ore market value is also used. These averages are used to help reduce fluctuation of value due to sudden cost/price changes.

The following expenses are allowed as deductions from the Lake Erie market value on the computation of present worth, which is known as the Hoskold Formula:

- 1a. Mining, normal costs Freight and marine insurance 1b. Mining, special costs 7. Marketing expense Beneficiation Social Security tax\* Miscellaneous (property tax, medical ins., etc. Ad valorem tax (by formula) Development (future) 10. Occupation tax Plant and equipment (future) 11. Federal income tax Plant 12. Interest on development
- \* Since 1987, Social Security tax has been included under miscellaneous.

and working capital

These twelve allowable expense items are deducted from the Lake Erie market value to give the estimated future income (per ton). Note that although royalty is allowable as an occupation tax deduction, it is not allowable on Minnesota's ad valorem tax.

The present worth is then determined by multiplying the estimated future income (per ton) by the Hoskold Factor. The department presently allows a 12 percent risk rate and 6 percent safe rate that yields the .33971 Hoskold factor when used with a 20-year life. A 20-year life has been used since 1968 as representative of the remaining life of Minnesota's natural iron ore reserves. The resulting value is considered the market value by the Minnesota Department of Revenue.

The term "class rate" was introduced for taxes payable in 1990. For 2002 and thereafter, this rate is reduced to 2.0 percent.

The tax capacity is the product of the class rate and the market value. The product of the market value and class rate must then be multiplied by the local tax rate plus the state general property tax rate to determine the tax. In addition, the market value times the referendum rate must be added if there is a referendum in the taxing district.

Local tax rates are a function of county, local government, and school district spending. In addition, a statewide general property tax levy applies to most types of property with the exception of agricultural and homestead properties. For example, for taxes payable in 2006, tax rates ranged from a low of approximately 83 percent to a high of approximately 235 percent (not including the state general property tax rate of 50.827 percent) in St. Louis County. The follwing class rates were in effect through 2006:

#### **CLASS RATES**

Payable 1995	4.60%
Payable 1996	4.60%
Payable 1997	4.60%
Payable 1998	4.00%
Payable 1999	3.50%
Payable 2000	3.40%
Payable 2001	3.40%
Payable 2002	2.00%
Payable 2003	2.00%
Payable 2004	2.00%
Payable 2005	2.00%
Payable 2006	2.00%
Payable 2007	2.00%

The special rate on the first \$150,000 of market value that applies to class 3 commercial/industrial property does not apply to unmined iron ore that are class 5 properties.

The Minnesota Department of Revenue has tried to maintain all ores on the tax rolls, including the uneconomic, underground and unavailable classifications. A schedule of minimum rates was established in 1963 and revised in 1974, 1986, 1988, 1992 and 1999. The market values for iron ores that do not show a value with the Hoskold Formula are determined from the schedule of minimum rates. The table on the following page lists the current schedule of minimum rates. Most of the iron ore value remaining today was determined using the schedule of minimum rates.

N	linimum Rates	
Ore classification	Market value	/ton (cents)
	Itasca and St. Louis Counties	Crow Wing County
Wash Ore Concentrate (OPC)	12.0	6.0
Heavy Media Concentrate (HMC)	9.0	4.5
Low Grade (OPPRC)	3.0	1.5
Underground unecon	nomic (Stripping ratio greater tha	n 5 to 1)
Underground Concentrate > 60% Fe (UGC)	2.4	1.2
Underground Concentrate < 60% Fe (UGC)	1.8	0.9
Underground Heavy Media (UGHM)	1.5	0.75
Low grade (UGPRC)	0.9	0.45
Low grade (UGR)	0.9	0.45

Open pit ores with too high of a cost to show a value with the Hoskold Formula are assigned minimum values from the open pit classification. Underground and uneconomic ores with stripping ratios exceeding five-to-one are assigned minimum values from underground uneconomic classification.

Beginning with the 1999 assessment, the minimum rates for determining market values in Crow Wing County were reduced by 50 percent. This simply recognizes that the potential for mining iron ore is substantially less in Crow Wing County than on the Mesabi Range in St. Louis or Itasca counties.

Figure 37

	Iro	on Ore A	d Valorem	Tax Pay	able	
Year	Market	<b>.</b>	Year o	estimated tax j	payable	m . 1
assessed	value	Payable	Crow Wing	Itasca	St. Louis	Total
1991	3,401,700	1992	18,966	45,019	429,850	493,835
1992	5,785,900	1993	19,600	46,000	276,300	341,900
1993	5,476,900	1994	20,900	47,400	254,600	322,900
1994	5,071,600	1995	14,000	34,800	262,400	311,200
1995	4,823,000	1996	12,100	32,600	237,600	282,300
1996	4,448,800	1997	10,900	34,900	226,200	272,000
1997	4,175,400	1998	10,400	23,500	244,900	278,800
1998	4,020,900	1999	8,200	18,900	188,100	215,200
1999	3,781,800	2000	4,200	20,200	181,800	206,200
2000	3,765,800	2001	3,900	18,600	159,400	181,900
2001	3,637,400	2002	3,500	17,600	147,200	168,300
2002	2,720,400	2003	3,500	16,900	107,200	127,600
2003	2,734,200	2004	3,300	15,400	101,600	120,300
2004	2,529,200	2005	2,700	14,100	87,300	104,100
2005	2,355,700	2006	2,700	13,300	77,400	93,400
2006	2,350,100	2007				

A notice of the market value of unmined ore shall be sent to each person subject to the tax and to each taxing district affected on or before May 1st (M.S. 273.1104).

According to the provisions of M.S. 273.1104, a public hearing to review the valuations of unmined iron ore must be held on the first secular day following May 20. This hearing provides an opportunity for mining company and taxing district representatives to formally protest any of the ore estimates or valuation procedures they believe to be incorrect.

In addition, current conditions and future trends in the iron ore industry are discussed. Iron ore ad valorem taxes are expected to continue their long decline as remaining economic deposits are mined or allowed to go tax forfeit. Reserves in old flooded pits converted to recreational use are classified as underground, low-grade recreational (UGR).

## **Ad Valorem Tax on Taconite Railroads**

#### (Minnesota Statute 270.80 - 270.88)

have been included in the definitions of common carrier railroads yield a Minnesota taxable value. and were assessed and taxed on an ad valorem basis according to Minnesota law. LTV and Northshore were the only railroads classified as taconite railroads. Since the 2003 assessment Northshore Mining is the only operating railroad.

The Minnesota Department of Revenue developed rules over \$10,000. governing the valuation of railroad operating property. The rules have been in effect since 1979 when common carrier railroads went off the gross earnings tax. Each railroad is required to file an annual report containing the necessary information.

For taconite railroads, this involves calculating a weighted cost taconite railroad market values. indicator of value allowing for depreciation and obsolescence.

Beginning with the Jan. 2, 1989 assessment, taconite railroads Personal property is then deducted from the net cost indicator to

This value is then apportioned to the various taxing districts where the taconite railroad owns property. The amount of value each taxing district receives is based on an apportionment formula involving three factors: land, miles of track and the cost of buildings

After the market value is apportioned to each taxing district, the value is equalized with the other commercial and industrial property on a county-wide basis using an estimated median commercial and industrial sales ratio. A commercial and industrial The valuation process utilizes the unit value concept of appraisal. ratio is developed for each county and applied to that county's

Figure 38

1	aconite Ra	ailroad Ad \	Valorem Ta	x Assesse	d
Year payable	Assessed	St. Louis County	Lake County	Cook County	Total tax
1990	1989	\$105,167	\$156,675	\$5,037	\$266,879
1991	1990	112,800	145,573	5,319	263,692
1992	1991	53,409	80,720	5,064	139,193
1993	1992	38,454	99,919	4,706	143,079
1994	1993	48,655	87,248	4,938	140,841
1995	1994	78,281	140,300	14,454	233,034
1996	1995	64,516	116,143	14,456	195,115
1997	1996	49,283	61,107	13,292	123,682
1998	1997	46,250	66,114	10,330	122,694
1999	1998	43,891	68,874	8,648	121,413
2000	1999	42,340	65,444	8,542	116,326
2001	2000	35,467	64,295	8,500	108,262
2002	2001	27,323	37,336	7,202	71,861
2003	2002	6,746	17,890	0	24,636
2004	2003	4,519	15,964	0	20,483
2005	2004	3,896	13,312	0	17,208
2006	2005	3,366	10,921	0	14,287

## **Ad Valorem Tax on Severed Mineral Interest**

(Minnesota Statutes 272.039, 272.04, 273.165)

#### **Definition**

Severed mineral interests are those separately owned from the title to surface interests in real estate. Severed mineral interests are taxed under Minnesota law at 40 cents per acre per year times the fractional interest owned. The minimum tax on any mineral interest (usually 40-acre tracts or government lots) regardless of the fractional interest owned, is \$3.20 per tract. No tax is due on mineral interests taxed under other laws relating to the taxation of minerals, such as unmined taconite or iron ore, or mineral interests exempt from taxation under constitutional or related statutory provisions.

Ownership of a specific mineral or group of minerals, such as energy minerals or precious metals rather than an actual *fractional interest* of all the minerals, does not constitute a fractional interest. Thus, if one individual reserved all minerals except gas, oil and hydrocarbons, and a second entity reserved the hydrocarbons, each owner would be subject to the full 40 cents per acre tax.

The severed mineral tax is a property tax that is levied by local taxing authorities in the same manner as other local property taxes. Proceeds from the tax are distributed in this manner: 80 percent is returned by the county to local taxing districts where the property is located in the same proportion that the local tax rate of each taxing district bears to the total surface tax rate in the area; and 20 percent to the Indian Business Loan Account in the state treasury for business loans made to Indians by the Department of Employment and Economic Development.

The Registration and taxation of severed mineral interests is a county function. Severed mineral interests are registered with the county recorder in the county where the interest is located. The county auditor sends a tax statement similar to any other real estate interest. The tax is normally collected in two increments payable in May and October. If the tax is less than \$50, the taxpayer is required to pay in full with the May payment.

#### Nonpayment Penalty: Forfeiture

The eventual penalty for not paying the tax is forfeiture. Policies vary somewhat among counties. Specific questions about the tax, interest or penalties should be directed to the county recorder and auditor in the county where the minerals are located.

#### Tax Imposed

The tax on severed mineral interests was enacted in 1973 as part of an act that required owners to file a document with the county recorder where the interests were located describing the mineral interest and asserting an ownership claim to the minerals. The purpose of this requirement was to *identify and clarify the obscure and divided ownership conditions of severed mineral interests in this state* (M.S. 93.52). Failure to record severed mineral interests within time limits established by the law results in forfeiture to the state (M.S. 93.55).

#### **History of Litigation**

In 1979, the Minnesota Supreme Court ruled that the tax, the recording requirements and the penalty of forfeiture for failing to timely record were constitutional, but also ruled that forfeiture procedures were unconstitutional for lack of sufficient notice and opportunity for hearing. This decision is cited as Contos, Burlington Northern, Inc. U.S. Steel, et al. v. Herbst, Commissioner of Natural Resources, Korda, St. Louis County Auditor, Roemer, Commissioner of Revenue, and the Minnesota Chippewa Tribe, et al., 278 N.W. 2d 732 (1979). The U.S. Supreme Court refused to hear an appeal requested by the plaintiffs. Shortly after this decision, the legislature amended the law to require notice to the last owner of record and a court hearing before a forfeiture for failure to timely record becomes complete. Under these requirements, court orders have been obtained by the state in several counties declaring the forfeiture of particular severed mineral interests to be complete and giving title to the state.

Figure 39

	Tax Collection	and Distribution	
Period ending	80% retained by local government	20% payment to Indian Business Loan Account	Total collections of affected counties
Dec. 31, 1997	517,268	129,317	646,585
Dec. 31, 1998	470,472	117,618	588,090
Dec. 31, 1999	606,560	151,640	758,200
Dec. 31, 2000	468,068	117,017	585,085
Dec. 31, 2001	201,952	50,488	252,440
Dec. 31, 2002	707,716	176,929	884,645
Dec. 31, 2003	461,456	115,364	576,820
Dec. 31, 2004	342,468	85,617	428,085
Dec. 31, 2005	542,524	135,631	678,155

In 1988, the legislature amended the law to allow the commissioner of the Minnesota Department of Natural Resources to lease unregistered severed mineral interests before entry of the court order determining the forfeiture to be complete. However, mining may not commence under such a lease until the court determines that the forfeiture is complete.

In a 1983 case, the Minnesota Supreme Court ruled that severed mineral interests owned by the Federal Land Bank of St. Paul were exempt from the state severed mineral tax under a federal law exempting Land Bank real estate from local property taxes. The U.S. Supreme Court denied a petition by the State of Minnesota to review the case.

#### **DNR** Lease

If someone buys a DNR mining lease of 3 or more years duration, the severed mineral interest tax of 40 cents per acre applies. More detail is available on page 50 (5th paragraph) under Ad Valorem Tax.

#### **Indian Business Loan Account**

The 20 percent portion of the severed mineral interest tax that is allocated to the Indian Loan Program is reported by the county auditors on the *Severed Mineral Interest Return*. Normally, the form is submitted twice each year to correspond with payment of property taxes.

The money deposited in the severed mineral interest account is distributed to the Indian Loan Program at the end of each month.

A copy of the Severed Mineral Interest Return form is below:

Figure 40

#### MINNESOTA - REVENUE

#### SEVERED MINERAL INTEREST RETURN

County:	Minnesota tax ID:	
Contact person:	Daytime phone:	<del></del>
Year:		
Period (Circle One): January to June	July to December	
You must file this return each quarter to report 20 day of the following month. You must particularly Minnesota Relay (TTY) 711.	•	collect. <b>Returns are due on or before the</b> you have any questions, call 651-556-4721 or
Severed Mineral Interest		
Total Severed Mineral Interest of	collected	1
• Multiply line 1 by 80% (.80)		2
• Subtract line 2 from line 1. <b>Th</b>	is is the state's share of the ta	<b>nx</b> 3
Mail to: Minnesota Revenue, Mail Station 33. Send your payment with this return.	31, St. Paul, MN 55146-3331.	

#### **Department of Revenue**

The processing and payment of the severed mineral interest tax is handled by the Special Taxes Division of the Minnesota Department of Revenue. Phone: (651) 556–4721.

#### **Loan Program**

The Indian Business Loan Program is administered by the Department of Employment and Economic Development, 500 Metro Square, 121 7th Place East, St. Paul, MN 55101. Phone: (651) 297–1170.

## Taxes on Other Mining and /or Exploration

This section will identify and explain the taxes that apply to the exploration and/or mining of materials other than iron ore.

Figure 41 identifies each tax by statute number and references each of them in this publication.

Base Metals
Copper, Nickel,
Lead, Zinc, Titanium

*Precious Metals*Gold, Silver,
Platinum Group

Energy Minerals

Coal, Oil, Gas,

Uranium

Figure 41

Index of Other	Mining/Exploration Taxe	es
Tax	Current laws	Mining Tax Guide Page No.
Ad valorem tax (smelter and plant facilities only)	M.S. 272 and 273	Page 51
Net Proceeds tax	M.S. 298.015-298.018 — 2%	Page 52
Occupation tax	M.S. 298.01 — 9.8%	Pages 28 and 53
Sales and Use tax	M.S. 297A — 6.5%	Pages 40 and 53
Severed Mineral Interest	M.S. 272.039, 272.04, 273.165	Page 49
Withholding tax on royalty payments	M.S. 290.923 — 6.25%	Pages 37 and 53

#### **Ad Valorem Tax (M.S. 272-273)**

The 1991 legislature amended the definition of real property in M.S. 272.03, Subd. 1, (c)(i), to specifically *exclude* mine shafts, tunnels, and other underground openings used to extract ores and minerals taxed under Chapter 298. The tax on ore reserves, other than taconite and iron ore, was specifically removed in 1987, M.S. 273.12, 1987, c. 268, art. 957. The exemption was further clarified by 2005 legislature in M.S. 272.02, Subd. 73, Par. (b). Companies mining any of the minerals listed are subject to property tax like other businesses, such as taxation of land and building values.

Machinery such as pumps, motors, grinding mills, etc., is considered personal property and *not subject to ad valorem tax*. In 2005 the St. Louis County assessor indicated that new large buildings were typically valued at \$26 to \$32 per square foot for ad valorem tax purposes. Storage buildings could be assessed as low as \$10 or \$14 per square foot. Tax rates are set by the county, local communities and school districts according to state law, and the tax is administered and collected by the county. There is also a statewide property tax levy set by the legislature which applies to commercial-industrial and some other types of property.

Minnesota's property taxes are computed as follows:

For commercial and industrial property, the assessor's estimated market value is multiplied by a class rate to obtain gross tax capacity. See class rate chart. The first \$150,000 of value is 1.5 percent while a 2 percent rate applies over \$150,000. To determine the tax, the product of the market value and class rate must be multiplied by the local tax rate plus the 50.287 percent state general property tax rate for taxes payable in 2006. In St. Louis County, where the majority of Minnesota's mining industry is located, the local tax rates payable in 2006 varied from a low of 83 percent to a high of approximately 235 percent. If a referendum

A list of recent rates follows:

	CLASS RATES	S
	Over \$150,000	First \$150,000
Payable 1998	4.00%	2.70%
Payable 2000	3.40%	2.40%
Payable 2002	2.00%	1.50%
Payable 2003	2.00%	1.50%
Payable 2004	2.00%	1.50%
Payable 2005	2.00%	1.50%
Payable 2006	2.00%	1.50%

tax is passed, the referendum rate times the full market value must be added.

Special policies issued by the Minnesota Department of Natural Resources (DNR) apply to metallic mineral leases (Minn. Rules, parts 6125.0100 - .0700). The Commissioner of Revenue has advised all county auditors and assessors that leases issued by the DNR constitute a taxable interest in real estate (M.S. 272.01, Subd. 2[a] and [b]). The taxes are to be assessed and collected as personal property taxes and do not become a lien against the real property. The commissioner further advised that when activities under the leases during the initial years are limited to **exploration**, the tax should not exceed the severed minerals interest tax. For all taxes levied in 1994 and thereafter, the tax should not exceed 40 cents per acre while the lease activities constitute exploration. Specific leases may vary, but the tax is to be determined based on the number of acres made available to the lessee and the fractional interest, if any, that is leased.

Contact the DNR, Minerals Division, to determine the status of activities under any state metallic minerals lease.

#### Net Proceeds Tax (M.S. 298.015-298.018)

A tax equal to 2 percent of the net proceeds from mining in Minnesota applies to all mineral and energy resources except sand, silica sand, gravel, building stone, all clays, crushed rock, limestone, granite, dimension stone, horticultural peat, soil, iron ore and taconite. Net proceeds are the gross proceeds from mining less allowable deductions. The net proceeds tax has been in effect since 1987 and is due on June 15 of the year succeeding the calendar year of the report.

Additional information is available from the Minnesota Department of Revenue, Minerals Tax Office, Eveleth.

#### **Gross Proceeds**

- 1) If the minerals are sold in an arms-length transaction, the gross proceeds are the proceeds from the sale.
- 2) If the minerals are used by the taxpayer or disposed of in a non-arms-length transaction, such as shipments to a whollyowned smelter or transactions between affiliated companies, the gross proceeds are determined as follows:
  - a) Prices are determined using the average annual price in the Engineering and Mining Journal. If there is no average annual price for the mineral, then an arithmetic average of the monthly or weekly prices published in the Engineering and Mining Journal is used. For minerals not listed in the Journal, another recognized published price as determined by the Commissioner of Revenue will be used; and
  - b) the price as determined above is multiplied by the amount of the mineral credited or paid by the smelter. Any special smelter charges included in this price are deducted. The resulting amounts are the gross proceeds for tax calculation.

#### **Net Proceeds**

The net proceeds tax was designed to apply to mining and beneficiation, generally to the point of a saleable product. In the case of some hydrometallurgical processes, the saleable product may be a refined metal.

Net proceeds are gross proceeds less certain deductions. Not all expenses, however, are allowed as deductions. The following is a comprehensive list of unallowable deductions and allowable deductions:

#### **Unallowable Deductions Include:**

- sales, marketing, and interest expense;
- insurance and tax expense not specifically allowed;
- administrative expense outside Minnesota;
- research expense prior to production;
- reserve for reclamation costs after production ends; and
- royalty expense, depletion allowances, and the cost of mining land.

#### **Allowable Deductions**

Certain ordinary and necessary expenses actually paid for mining, production, processing, beneficiation, smelting or refining are allowed as deductions:

- labor, including wages, salaries, fringe benefits, unemployment and Workers' Compensation insurance;
- operating equipment and supplies, including sales and use tax paid. Cost of machinery, equipment, and supplies of a capital nature is deductible as depreciation expense only, per Section 167 of the Internal Revenue Code;
- transportation of minerals, if the expense is included in the sales price;
- administrative expense inside Minnesota;
- exploration, research, or development expense in Minnesota is deductible in the year paid;
- exploration and development expense in Minnesota incurred prior to production must be capitalized and deducted on a straight-line basis over the first five years of production;
- reclamation costs paid in a year of production.

The carryback or carryforward of deductions is not allowed.

#### **Distribution**

The net proceeds tax on minerals and energy resources mined or extracted within the taconite tax relief area must be distributed according to the formula provided by M.S. 298.018. Tax paid on minerals and energy resources mined outside the taconite tax relief area is deposited in the state general fund. A summary of M.S. 298.018 distribution is listed:

- 5 percent to the city or town where the minerals are mined or extracted
- (2) 10 percent to the Municipal Aid Account
- (3) 10 percent to the school district where mining or extraction occurred
- (4) 20 percent to the Regular School Fund (13.72 cents)
- (5) 20 percent to the county where mining or extraction occurred
- (6) 20 percent to Taconite Property Tax Relief, using St. Louis County as fiscal agent
- (7) 5 percent to the IRRRB
- (8) Five percent to the Douglas J. Johnson Economic Protection Trust Fund
- (9) 5 percent to the Taconite Environmental Protection Fund The proceeds must be distributed on July 15.

#### **Economic Development Incentives**

Various grants and loans have been available in the past for mineral development projects, although budget considerations in 2003 and 2004 have reduced the number available. Anyone comtemplating a new operation should consult with the IRR.

# Occupation Tax-Corporate Income Tax (M.S. 298.01)

All mining companies, ferrous or non-ferrous, are subject to the Minnesota Occupation tax. Please refer to page 28 for a general overview of recent changes to the occupation tax on taconite and iron ore.

Although gross income for tax is calculated differently for nonferrous minerals, the sections "Changes in Apportionment" and "Occupation Tax Return" apply to all mining. Also note that the alternative minimum tax was repealed for mining after December 31, 2005.

For more information about the occupation tax, contact the Minnesota Department of Revenue, Minerals Tax Office, Eveleth.

#### Withholding Tax on Royalty (M.S. 290.923)

Beginning Jan. 1, 2001, all persons or companies paying royalties are required to withhold Minnesota income tax from royalty payments (6.25 percent) and remit the withholding tax and applicable information to the Minnesota Department of Revenue. See the section on *Income Tax Withholding on Mining and Exploration Royalty*, page 37.

#### Sales and Use Tax (M.S. 297A)

All firms involved in the mining or processing of minerals are subject to the 6.5 percent sales and use tax on all purchases, except those qualifying for the industrial production exemption. This exemption covers items that are used or consumed in the production of *tangible* personal property to be ultimately sold at retail. Classification of items included in this exemption are chemicals, fuels, petroleum products, lubricants, packing materials, electricity, gas and steam. Explosives, a major expense for mining, are exempt under the chemical classifications. Any new mining and/or processing facility would qualify for a refund of the 6.5 percent sales or use tax paid on capital equipment used to manufacture, fabricate, mine or refine tangible personal property ultimately sold at retail. For more information, see page 40 and contact the Minnesota Department of Revenue, Minerals Tax Office, Eveleth.

The specific exemption of mill liners applies only to the taconite industry. Purchases of liners or lining materials by other mining operations would be subject to sale and use tax unless they qualify for the industrial production exemption.

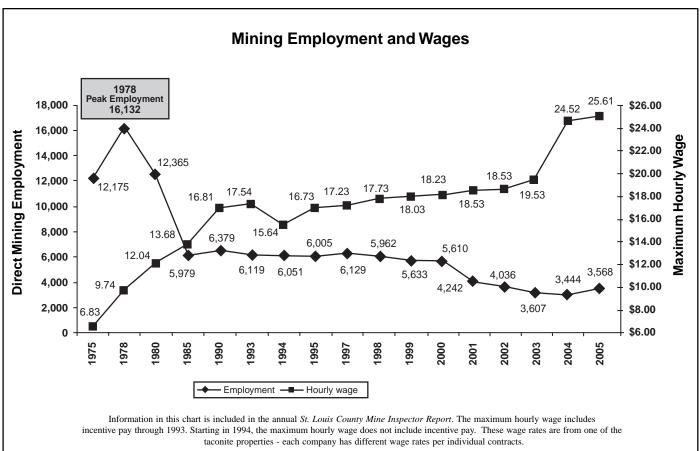


Figure 42

## **Glossary of Terms**

- **Acid pellets** Taconite pellets comprised of iron, oxygen and silica held together by a binder such as bentonite (clay) or peridor (organic).
- **Agglomeration** The term describing the preparation and heat treatment used to prepare iron ore pellets or other iron ore products for shipment and use in a blast furnace.
- **Arms-length transaction** A sale of iron ore or pellets representing a true free market transaction when the buyer normally does not have an ownership or other special relationship with the seller.
- **BOF** Basic oxygen furnace A steel-making furnace invented in Austria. It began to replace open hearth furnaces in the 1960s. It is currently the standard furnace used by the integrated steel producers in the United States.
- **Beneficiation** The process of improving the grade by removing impurities through concentrating or other preparation for smelting, such as drying, gravity, flotation or magnetic separation. In taconite operations, this includes the first stage of magnetic separation and converting the concentrate into taconite pellets for use in making steel.
- **Concentrate** The finely ground iron-bearing particles that remain after separation from silica and other impurities.
- **DRI** Direct reduced iron A relatively pure form of iron (usually 90 percent + Fe), which is produced by heating iron ore in a furnace or kiln with a reducing agent such as certain gases or coal.
- **Dry weight** The weight of iron ore or pellets excluding moisture. For pellets, the dry weight is normally 1 to 2 percent less than the natural weight.
- **EF, EAF** Electric Arc Furnace A furnace in which an electric current is passed through the charge. These furnaces are much smaller than the conventional BOFs used by the integrated steel producers.
- **Economic Protection Fund** Often referred to as the 2002 Fund—A portion of taconite production tax revenues is allocated to this fund with the idea that it would be used after the year 2002 to diversify and stabilize the long-range economy of the Iron Range.

**Fe unit** — Commonly referred to as an iron unit. An iron unit is a term of measurement denoting one ton containing 1 percent iron. Iron ore and taconite produced in the United States is measured in long tons (see definition). One long ton of taconite containing 65 percent iron also contains 65 *long ton* iron units.

Historically, this measurement was and is used for the selling price quoted in cents per iron unit. One example is a currently published price of acid pellets FOB mine at 37.344 cents per dry gross ton iron unit *or* \$.37344 per iron unit.

- **Fiduciary** An individual or organization holding something in trust for another. Sales tax collection, for example, establishes a fiduciary relationship between the collector and the State of Minnesota.
- Flux pellets Taconite pellets containing limestone or another basic flux additive. Flux pellets eliminate the need to add limestone in the blast furnace, improving productivity and quality. Adding flux reduces the iron content of a pellet. Flux pellets, as used in this guide, mean pellets containing 2 percent or more limestone or other flux.
- **Partial flux pellets** Flux pellets containing 1.99 percent or less limestone or other flux additive.
- Gross National Product Implicit Price Deflator (GNPIPD) An index maintained by the U.S. Department of Commerce measuring inflation in the overall economy. The taconite production tax rate is adjusted annually based on the change in this index.
- **Integrated steel producer** Term used to describe older steel companies that produce steel by starting with raw iron ore, reducing it to molten iron in a blast furnace, and producing steel with a BOF, open hearth, or electric furnace.
- **Lake Erie value** The traditional and quoted price of iron ore from the earliest days of iron ore mining in Minnesota and Michigan. This price per iron unit included delivery, mainly rail and lake transportation, from the mine to a Lake Erie port.

This was the starting point for occupation tax since its 1921 beginning. It was the standard method of pricing domestic iron ore and taconite for occupation tax until the mid-1980s (see Mine Value).

**Long ton** — The standard unit of weighing for iron ore and taconite in the United States. A long ton is 2,240 pounds.

- **M.S. 298.225** A Minnesota statute (law) guaranteeing the taconite production tax aids received by municipalities, counties, schools and the IRR. The aid levels are adjusted according to a sliding scale based on production levels.
- **Metric ton** Standard unit for weighing iron ore and taconite in most areas of the world. A metric ton equals 1,000 kilograms or 2,204.6 pounds.
- **Mine value** The value of iron or pellets at the mine. This became the starting point for occupation tax in 1987. This value per iron unit *does not* include any rail or lake transportation beyond the mine.
- **Mini mill** A small steel mill using an electric furnace that produces steel from scrap iron.
- **Natural ore** Iron ore that can be fed to a blast furnace with less complicated processing than taconite requires. Natural ore typically contains 50 percent +Fe (iron) in its natural state.
- **Natural weight** The weight of iron ore or pellets including moisture.
- **Net proceeds tax** A tax equal to 2 percent of net proceeds from mining. Net proceeds are determined by subtracting certain basic deductions such as labor, equipment, supplies and depreciation from gross proceeds or sales.
- **Non-equity sales** See Arms-length transaction.
- **Open hearth** An obsolete steel making furnace still used in some Eastern European and Third World countries. No open hearth furnaces are presently operating in the United States.
- **Pellet chip** Broken pellets often cannot be sold as pellets and instead are sold at a reduced price for sinter plants and other uses. For occupation tax purposes, chips are defined as *individual shipments or stockpiles containing at least 85* percent of pellet chips smaller than one-fourth inch. Such chips cannot be shipped or commingled with regular pellets.

For occupation tax purposes, pellet chips are valued at 75 percent of the value of the unbroken pellets.

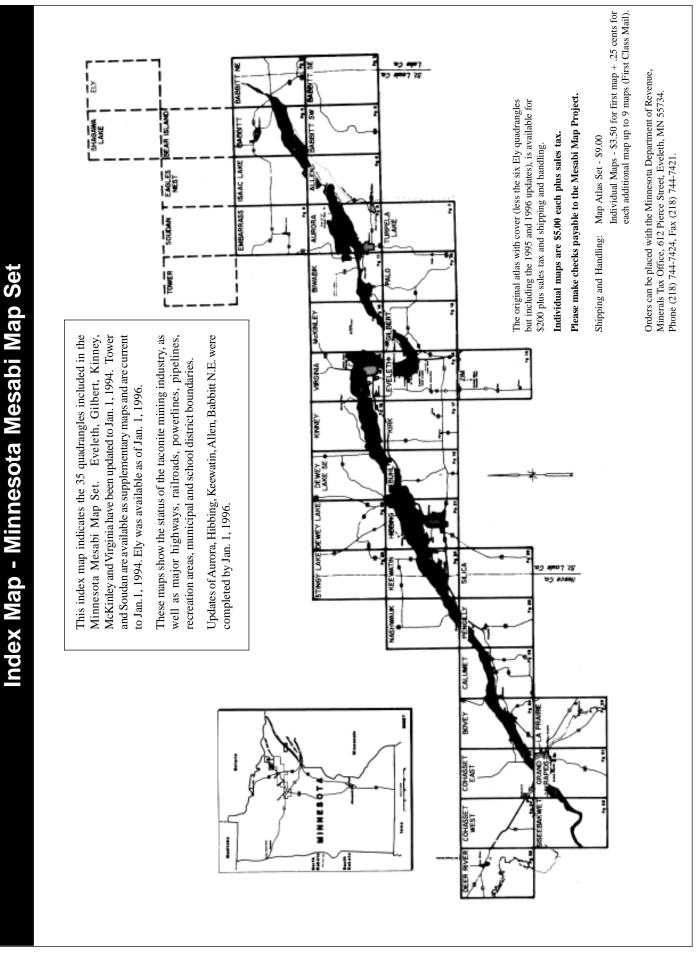
**Percentage depletion** — A taxable income *deduction* representing a return on capital investment on a *wasting* asset subject to a gradual reduction in reserves. This deduction applies to income derived from various mining or oil and gas properties. For iron ore, the *deduction* is a flat percentage of 15 percent of income from the iron ore only mined on a specific property. This deduction, however, cannot exceed 50 percent of taxable income from the property computed without the depletion deduction.

- Range Association of Municipalities and Schools (RAMS) An association representing all Iron Range cities, towns and schools receiving any funding from the taconite production tax. An office is maintained in Buhl, Minn.
- **Region 3** Koochiching, Itasca, Aitkin, Carlton, St. Louis, Lake and Cook counties.
- **Royalty** Any amount (money or value of property) received for granting permission to explore, mine, take out or remove ore.
- **Short ton** Standard for weighing many commodities in the United States. It equals 2,000 pounds.
- **Steel Mill Products Index (SMPI)** A United States government index tracking the actual selling price of all steel products in the United States. This index is published monthly by the U.S. Department of Labor. It is part of the formula used to determine a mine value for occupation tax purposes each year.
- **Taconite** Taconite is defined in Minnesota statutes as ferruginous chert or ferruginous slate in the form of compact, siliceous rock in which the iron oxide is so finely disseminated that substantially all of the iron-bearing particles are smaller than 20 mesh.

It is not merchantable in its natural state, and it cannot be made mechantable by simple methods of beneficiation involving only crushing, jigging, washing and drying.

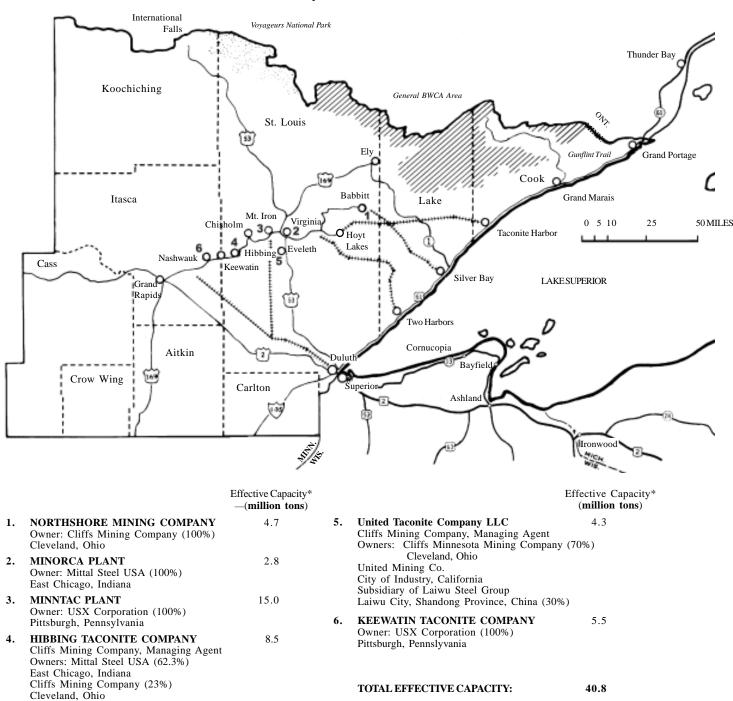
- **Tailing** Small rock particles containing little or no iron, which are separated during various stages of crushing, grinding, and concentration. Most of the separation is done with magnetic separators. Silica is the main mineral constituent of tailings.
- **Taxable tons** The *three-year average* of the current and prior two years production. The taconite production tax is based on taxable tons. The weight is on a dry basis without any flux additives.

	Mining Industry Tax Calendar	ax Calendar	
January	February	March	April
- Ad Valorem Tax Reports mailed to companies (January - February) 15 Form MT-11, Taconite and Semi-Taconite Tax Report mailed to companies with memorandum 31 Form MW-1, Minnesota Employers Quarterly Withholding Return Due  Sales and use tax  - Electronic funds transfers (all months) 14 Payments must be made 25 Return mailed to St. Paul, MN	1 Taconite Production Tax Report due from companies 15 Taconite production tax determinations mailed to companies  - Printout listing 100% production tax payment sent to county auditors  - School bond payment schedule mailed to liasca, Lake and St. Louis counties  - Notice of taconite production tax aids mailed to recipients  24 Taconite production tax payment (50%) due in county offices by electronic fund transfer counties (collected February 24)  25 Distribution of taconite production tax by counties (collected February 24)  28 Form MW-6, Minnesota Annual Reconciliation of Income Tax Withheld due  28 Royalty/Withholding Tax Paid Report,  MT2-RW, due	1 Taconite Municipal Aid amounts mailed to cities or to RAMS	1 Owner or lessee of mineral rights submits specific data on drill hole logs and lab tests during previous year for unmined taconite tax  15 Ad valorem tax present worth estimates mailed to companies  30 Form MW-1, Minnesota Employers Quarterly Withholding Return due
Nay.	June	July	August
1 Occupation tax return and payment due 15 First half of property tax on taconite railroad property due to counties 20 Ad valorem tax hearing held on first business day after May 20th 31 Production Cost Summary Tax Report (goldenrod form) due	30 Ad valorem tax final adjustments to property equalization sheets mailed to county assessors	1 Comissioner of Revenue certifies amount of Taconite Municipal Aid to municipality 15 Taconite referendum distribution to school districts of taconite production tax made by the counties 31 Form MW-1, Minnesota Employers Quarterly Withholding Return due	1 Form MW-5 and payment of income tax withheld due at varying times each month depending on amount of tax due, i.e.: eight-month period or monthly  24 Taconite production tax payment (remaining 50%) due in county offices by electronic fund transfer.  25 Distribution of taconite production tax by counties (collected August 24)
September	October	November	December
15 Taconite Municipal Aid account funds distributed by counties  - Minnesota Mining Tax Guide available  - October 10th estimate forms mailed to companies	10 Taconite production tax estimates due from companies 15 Second half of property tax on taconite railroad property due to counties 31 Form MW-1, Minnesota Employers Quarterly Withholding Return due	1 Letters sent to six counties and the IRRRA to verify their electronic funds transfer data	Minerals Tax Office submits Unmined Taconite Tax Reports to county assessors     Production tax forms mailed to companies     Occupation tax forms mailed to companies     Companies     MT2-RW, mailed to companies



# Map of Northeastern Minnesota

# Taconite Company Locations Ownership and General Information



Effective capacity is the annual production capacity in natural long tons (including flux) that can be sustained under normal operating conditions.

The ownership percentages shown are the ultimate percentages controlled by parent steel and mining companies. In some instances, various other partnerships and subsidiaries are listed on legal corporate documents.

Steel Company of Canada, Ltd. (Stelco) (14.7%)

Hamilton, Ontario