m TOURISM MATTERS

LEISURE AND HOSPITALITY INDUSTRY

2021	Tourism	Facts	by i	County
ZUZ1	Iourism	racts	Dy '	County

2021 Tourism F	-acts by County	,	Private Sector				
County	Gross Sales	State Sales Tax	Employment				
MINNEAPOLIS-ST. PAUL AREA							
Anoka	\$699,620,740	\$45,871,201	11,859				
Carver	\$231,626,587	\$15,109,126	4,020				
Chisago	\$85,661,387	\$5,535,937	1,552				
Dakota	\$1,044,857,047	\$68,016,805	16,586				
Hennepin	\$4,652,444,144	\$296,020,355	63,522				
Isanti	\$51,550,896	\$3,493,568	1,043				
Ramsey	\$2,239,027,880	\$142,660,942	23,284				
Scott	\$440,481,650	\$24,865,606	5,767				
Washington	\$657,512,771	\$43,355,355	10,794				
Wright	\$242,006,699	\$15,882,819	4,661				
Region Total	\$10,344,789,801	\$660,811,714	143,088				
NORTHEAST R	EGION						
Carlton	\$68,132,855	\$4,446,872	1,022				
Cook	\$86,995,490	\$5,727,017	805				
Itasca	\$94,196,313	\$5,998,496	1,437				
Kanabec	\$20,486,556	\$1,396,721	329				
Koochiching	\$37,229,177	\$2,394,424	579				
Lake	\$48,169,050	\$3,133,447	733				
Pine	\$65,852,053	\$3,582,564	957				
St. Louis	\$599,485,092	\$39,349,710	9,950				
Region Total	\$1,020,546,586	\$66,029,251	15,812				
SOUTHERN RE	GION						
Big Stone	\$6,661,491	\$484,329	110				
Blue Earth	\$214,942,891	\$13,835,498	4,002				
Brown	\$43,889,085	\$2,866,216	1,063				
Chippewa	\$18,229,157	\$1,253,734	352				
Cottonwood	\$14,646,338	\$969,489	333				
Dodge	\$12,821,999	\$884,319	407				
Faribault	\$10,885,051	\$707,787	245				
Fillmore	\$23,395,749	\$1,630,999	552				
Freeborn Goodhue	\$50,266,946 \$104,886,646	\$3,350,708	1,066 1,886				
Houston	\$17,284,427	\$6,314,088 \$1,084,359	368				
Jackson	\$11,239,333	\$744,303	232				
Lac qui Parle	\$6,004,901	\$433,017	100				
Le Sueur	\$36,931,706	\$2,289,960	508				
Lincoln	\$5,007,063	\$336,279	94				
Lyon	\$61,727,111	\$3,999,167	985				
Martin	\$45,869,140	\$3,029,170	795				
Mower	\$59,979,242	\$3,925,455	1,064				
Murray	\$7,635,659	\$532,946	139				
Nicollet	\$42,127,978	\$2,867,768	914				
Nobles	\$33,702,823	\$2,299,144	642				
Olmsted	\$495,733,277	\$32,225,110	8,351				
Pipestone	\$11,832,603	\$823,554	273				
Redwood Renville	\$23,565,911	\$1,627,501	355 227				
Rice	\$10,761,705 \$133,148,835	\$758,822 \$7,670,422	2,162				
Rock	\$133,148,835	\$814,385	2,162				
Sibley	\$10,122,133	\$710,197	204				
Steele	\$72,880,398	\$4,876,697	1,422				
Swift	\$9,765,684	\$681,464	217				
Traverse	\$1,961,858	\$134,858	NA				
Wabasha	\$32,110,352	\$2,174,501	585				
Waseca	\$21,580,591	\$1,428,838	418				
Watonwan	\$8,953,452	\$602,555	244				
Winona	\$100,818,866	\$6,301,921	2,180				

County	Gross Sales	State Sales Tax	Private Sector Employment				
CENTRAL REGION							
Aitkin	\$30,472,194	\$2,116,498	603				
Benton	\$59,915,608	\$3,923,264	1,123				
Crow Wing	\$303,097,741	\$18,483,949	4,104				
Douglas	\$113,330,756	\$7,511,520	2,070				
Grant	\$3,591,415	\$232,508	NA				
Kandiyohi	\$109,362,283	\$6,957,638	1,692				
McLeod	\$53,158,951	\$3,585,601	1,095				
Meeker	\$19,022,741	\$1,321,326	426				
Mille Lacs	\$65,897,473	\$3,807,973	911				
Morrison	\$54,407,054	\$3,701,107	1,009				
Otter Tail	\$116,958,752	\$7,661,269	1,986				
Pope	\$18,924,492	\$1,288,046	320				
Sherburne	\$132,996,572	\$8,716,541	2,384				
Stearns	\$354,069,575	\$23,285,537	6,236				
Stevens	\$13,331,176	\$901,545	329				
Todd	\$22,421,131	\$1,516,674	398				
Wadena	\$23,093,510	\$1,326,680	353				
Region Total	\$1,494,051,424	\$96,337,676	25,039				
NORTHWEST R	NORTHWEST REGION						
Becker	\$87,546,396	\$5,742,995	1,647				
Beltrami	\$160,574,220	\$8,407,473	2,080				
Cass	\$146,855,689	\$9,341,606	1,755				
Clay	\$90,487,341	\$5,990,307	1,786				
Clearwater	\$7,387,875	\$518,309	154				
Hubbard	\$46,636,878	\$3,195,475	817				
Kittson	\$2,718,201	\$175,460	42				
Lake of the Woods	\$51,956,780	\$2,613,272	504				
Mahnomen	\$13,022,808	\$888,027	101				
Marshall	\$5,438,526	\$403,377	102				
Norman	\$3,575,991	\$243,108	62				
Pennington	\$32,391,166	\$2,177,838	530				
Polk	\$51,824,714	\$3,279,033	853				
Red Lake	\$2,560,469	\$193,630	94				
Roseau	\$24,850,825	\$1,563,929	398				
Wilkin	\$3,819,401	\$283,819	64				
Region Total	\$731,547,280	\$45,017,658	10,989				
MINNESOTA TOTAL	\$15,673,137,825	\$997,616,138	228,860				

WHY TOURISM MATTERS TO MINNESOTA

DAILY SALES IMPACT

\$43 million in average daily sales at Minnesota leisure and hospitality businesses (2021)

BENEFITS ALL MINNESOTANS

Tourism spending saves each Minnesota household \$625 per year in taxes (2017)

CREATES JOBS

Minnesota tourism accounted for 9.5% of private-sector employment and \$5.9 billion in wages (2022)



227

39,927

Scan to receive more county data or visit tourismmatters.org



\$15,797,962

\$635,734

\$115,305,294

Yellow Medicine

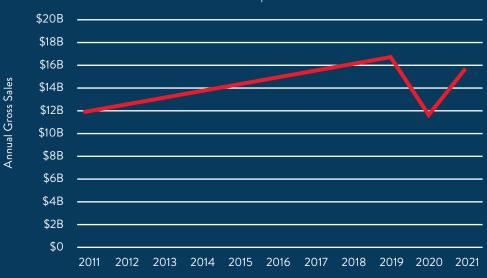
ne and U.S. Bureau of Labor Statistics Quarterly Census of Employment and Wages (QCEW), Longwoods 2021 Visitor Volume Study, Tourism Econ

m TOURISM MATTERS

TOURISM IS A VITAL PART OF MINNESOTA'S ECONOMY

Minnesota L&H Industry Gross Sales Trend

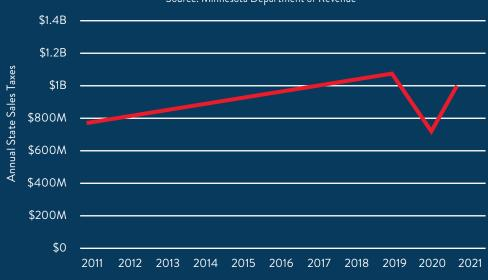
Source: Minnesota Department of Revenue





Minnesota L&H Industry State Sales Tax Trend

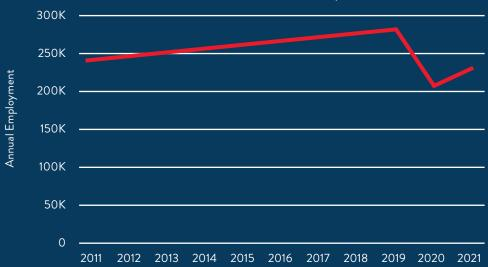
Source: Minnesota Department of Revenue





Minnesota L&H Employment Trend

Source: U.S. Bureau of Labor Statistics QCEW





tourismmatters.org

