Senate Counsel, Research, and Fiscal Analysis

G-17 State Capitol 75 Rev. Dr. Martin Luther King, Jr. Blvd. St. Paul, MN 55155-1606 (651) 296-4791 FAX: (651) 296-7747 Jo Anne Zoff Sellner Director

Senate

State of Minnesota

H.F. No. 997/S.F. No. 985 - Burns Township Branch Bank

Author: Senator Carrie L. Ruud

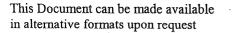
Prepared by: Christopher B. Stang, Senate Counsel (651/296-0539)

Date: March 17, 2005

Section 1 permits a bank that has its main office in the city of Pine River to open a branch bank in Burns Township (Anoka County). Legislative action is required for a bank to open a branch in a township. Requires the establishment of this branch to go through the usual Department of Commerce procedures for approval of a new branch, except where those procedures are inconsistent with this bill. Requires approval of the Burns Town Board in order for this bill to become effective.

CBS:cs

02/10/05



State of Minnesota

Printed 67 Page No.

HOUSE OF REPRESENTATIVES

EIGHTY-FOURTH SESSION

HOUSE FILE NO. 997

February 14, 2005

1

Authored by Howes and Hackbarth

The bill was read for the first time and referred to the Committee on Commerce and Financial Institutions March 10, 2005

Committee Recommendation and Adoption of Report: To Pass and placed on the Consent Calendar Read Second Time

A bill for an act

2 3 4	relating to financial institutions; authorizing a detached facility in Burns Township under certain conditions.
5	BE IT ENACTED BY THE LEGISLATURE OF THE STATE OF MINNESOTA:
6	Section 1. [BURNS TOWNSHIP; DETACHED BANKING FACILITY.]
7	(a) With prior approval of the commissioner of commerce, a
8	bank operating its principal office in the city of Pine River
9	may establish and maintain not more than one detached facility
10	in Burns Township. A bank desiring to establish such a detached
11	facility must follow the approval procedure prescribed in
12	Minnesota Statutes, section 47.54. The establishment of a
13	detached facility under this section is subject to Minnesota
14	Statutes, sections 47.51 to 47.57, except to the extent those
15	sections are inconsistent with this section.
16	(b) Paragraph (a) is effective the day after compliance by
17	the governing body of Burns Township with Minnesota Statutes,
18	section 645.021, subdivision 3.



19800 NOWTHEN BLVD NW ANOKA, MN 55303

> Phone: 763/441-1347 Fax: 763/441-7013

> > ويسترقب فالمتحاط والمراجع

January 11, 2005

Representative Tom Hackbarth 409 State Office Building 100 Rev. Dr. Martin Luther King Jr. Blvd St. Paul, MN 55155

RE: Burns Township Branch Bank Enabling Leislation

Dear Representative Hackbarth:

Charles H. Nelson appeared before our township board on Tuesday, January 11, 2005 and indicated he is going to request that you sponsor an enabling bill to allow any bank to open a branch office in Burns Township.

The town board of Burns Township strongly supports passage of this enabling bill and feel it would be very beneficial to the township.

Sincerely,

Randy Bettinger

Burns Township Chairman

[SENATEE] nk SH

SH0997R

1 Senator Scheid from the Committee on Commerce, to which was 2 referred

3 **H.F. No. 997:** A bill for an act relating to financial 4 institutions; authorizing a detached facility in Burns Township 5 under certain conditions.

6 Reports the same back with the recommendation that the bill 7 do pass and be placed on the Consent Calendar. Report adopted.

8

9

10

11 12

13 14

cheid. (Committee Chair)

Senate Counsel, Research, and Fiscal Analysis

G-17 State Capitol 75 Rev. Dr. Martin Luther King, Jr. Blvd. St. Paul, MN 55155-1606 (651) 296-4791 FAX: (651) 296-7747 Jo Anne Zoff Sellner Director

Senate State of Minnesota

S.F. No. 1459 - School Employee Health Insurance Pool

Author: Senator Don Betzold

Prepared by: Christopher B. Stang, Senate Counsel (651/296-0539)

Date: March 17, 2005

Section 1 establishes the school employee insurance plan.

Subdivision 1 defines the terms "eligible employee" and "eligible employer." An eligible employer is a school district or a related entity listed in the definition.

Subdivision 2 creates a board to create and administer the health insurance pool. The board would be a public corporation subject to chapter 317A, except as otherwise provided. The state is not liable for the obligations of the corporation. The board expires if coverage is not offered by December 15, 2008.

Subdivision 3 provides that the board has 14 members: seven appointed by school employee unions and seven appointed by the Minnesota School Boards Association. Requires that initial appointments to the board be made by August 1, 2005. Provides that board members are eligible for reimbursement of expenses on the same basis as members of other staterelated boards. Requires the board to arrange for ways of resolving disputes within the board to avoid deadlocks. Requires the board to establish governance requirements.

Subdivision 4 requires that the health coverage be available to all eligible employees of eligible employers and that eligible employers provide health coverage only through the pool. Requires the board to offer more than one health plan and allows the board to establish more than one tier of premium rates for a plan. Permits geographic variations. Requires plans to comply with specified health insurance laws and provide the optimal combination of coverage, cost, choice, and stability. The plans offered must be approved by the Commissioner of Commerce. Requires claims reserves, stabilization reserves, reinsurance, and other features to achieve stability and solvency. Permits the board to decide whether the

health plans should be fully insured, self-insured, or some combination. Requires the health plans to include disease management and consumer education, including wellness programs, and measures to encourage wise use of health coverage. Requires health plans providing coverage to employees of eligible employers within two years prior to the effective date of this section to provide to the board, on request, specified aggregate claims data.

Subdivision 5 requires the board to report to the Legislature by January 15, 2007, on final design for the pool. Legislative changes needed to ensure conformance with specified health insurance laws must be included in the report.

Subdivision 6 requires periodic reporting by the board to the Legislature summarizing and evaluating performance of the pool.

Section 2 provides an appropriation of an unspecified amount from the general fund as a loan for start-up costs. Requires that the loan be repaid to the general fund over ten years beginning in the 2008 fiscal year.

CBS:cs

01/19/05

1

[REVISOR] XX/DI 05-1724

Senators Betzold; Johnson, D.E.; Scheid; Jungbauer and Kleis introduced--S.F. No. 1459: Referred to the Committee on Commerce.

A bill for an act

A: N.] Section: <u>Ace</u>
section:
lce
the
fined
ection
36D.01;
<u>ln</u>
as
nder
on
001
on
wise
the
tion.

[REVISOR] XX/DI 05-1724 01/19/05 School Employee Insurance Pool as described in this section. 1 (c) If the board does not offer coverage by December 15, 2 2008, the board expires and this section expires on that date. 3 Subd. 3. [BOARD OF DIRECTORS.] (a) The School Employee 4 Insurance Board consists of: 5 (1) seven members representing exclusive representatives of 6 eligible employees, appointed by exclusive representatives, as 7 8 provided in paragraph (b); and 9 (2) seven members representing eligible employers, appointed by the Minnesota School Boards Association. 10 (b) The seven members of the board who represent statewide 11 affiliates of exclusive representatives of eligible employees 12 are appointed as follows: four members appointed by Education 13 14 Minnesota and one member each appointed by the Service Employees 15 International Union, the Minnesota School Employees Association, 16 and American Federation of State, County, and Municipal 17 Employees. 18 (c) Appointing authorities must make their initial 19 appointments no later than August 1, 2005, by filing a notice of 20 the appointment with the commissioner of commerce. Notices of 21 subsequent appointments must be filed with the board. An entity 22 entitled to appoint a board member may replace the board member 23 at any time. 24 (d) Board members are eligible for compensation and expense 25 reimbursement under section 15.0575, subdivision 3. 26 (e) The board must arrange for one or more methods of 27 dispute resolution so as to minimize the possibility of 28 deadlocks. 29 (f) The board shall establish governance requirements, 30 including staggered terms, term limits, quorum, a plan of 31 operation, and audit provisions. 32 Subd. 4. [DESIGN AND NATURE OF PLAN.] (a) Health coverage 33 offered through the Minnesota School Employee Insurance Pool 34 shall be made available by the board to all eligible employees of eligible employers, as defined in subdivision 1. 35 (b) If an eligible employer provides health coverage or 36

Section 1

[REVISOR] XX/DI 05-1724 01/19/05 money to purchase health coverage to eligible employees, the 1 2 coverage must be provided or purchased only through the health plans offered by the board. 3 (c) The board must offer more than one health plan and may 4 5 establish more than one tier of premium rates for any specific 6 plan. Plans and premium rates may vary across geographic regions established by the board. The health plans must comply 7 8 with chapters 62A, 62J, 62M, and 62Q, and must provide the optimal combination of coverage, cost, choice, and stability in 9 the judgment of the board. All health plans offered must be 10 approved by the commissioner of commerce. 11 12 (d) The board must include claims reserves, stabilization

13 reserves, reinsurance, and other features that, in the judgment
14 of the board, will result in long-term stability and solvency of
15 the health plans offered.

16 (e) The board may determine whether the health plans should
17 be fully insured through a health carrier licensed in this
18 state, self-insured, or a combination of those two alternatives.
19 (f) The health plans must include disease management and
20 consumer education, including wellness programs and measures
21 encouraging the wise use of health coverage, to the extent
22 determined to be appropriate by the board.

(h) Upon request of the board, health plans that are
providing or have provided coverage to employees of eligible
employers within two years prior to the effective date of this
section, shall provide to the board at no charge nonidentifiable
aggregate claims data for that coverage. The information must
include data relating to employee group benefit sets,
demographics, and claims experience. Notwithstanding section

30 <u>13.203</u>, Minnesota service cooperatives must also comply with 31 this paragraph.

32 <u>Subd. 5.</u> [REPORT.] <u>The board shall report to the</u> 33 <u>legislature by January 15, 2007, on a final design for the pool</u> 34 <u>that complies with subdivision 4 and on governance requirements</u> 35 <u>for the board, including staggered terms, term limits, quorum,</u> 36 and a plan of operation and audit provisions. The report must

01/19/05

[REVISOR] XX/DI 05-1724

. 1	include any legislative changes necessary to ensure conformance
2	with chapters 62A, 62J, 62M, and 62Q.
3	Subd. 6. [PERIODIC EVALUATION.] (a) Beginning January 15,
4	2008, and for the next two years, the board must submit an
5	annual report to the commissioner of commerce and the
6	legislature, in compliance with sections 3.195 and 3.197,
7	summarizing and evaluating the performance of the pool during
8	the previous year of operation.
9	(b) Beginning in 2011 and in each odd-numbered year
10	thereafter, the board must submit to the legislature a biennial
11	report summarizing and evaluating the performance of the pool
12	during the preceding two fiscal years.
13	Sec. 2. [APPROPRIATION; LOAN.]
14	\$ is appropriated from the general fund to the
15	commissioner of commerce as a loan for start-up costs to the
16	Minnesota School Employee Insurance Board. The Minnesota School
17	Employee Insurance Board must repay the loan to the general fund
18	in ten equal installments paid at the end of each fiscal year,
1 9	beginning with the 2008 fiscal year.

STATEWIDE HEALTH SURANCE FOR SCHOOL EMPLOYEES Why is it important?

School districts are finding it impossible to continue to offer reasonable health insurance coverage to employees. Double-digit increases in health insurance costs will continue without reforming the system, and will only expand this problem.

Statewide health insurance for school employees, HF 517 and SF 1459, is smart public policy that will bring about reform and efficiency in how school districts offer health insurance coverage to employees. It will:

- Save millions of dollars, while providing a long-term, locallycontrolled solution to the health insurance crisis confronting school districts;
- Curtail the skyrocketing growth in health-insurance premiums; and
- Allow school districts to continue to offer cost-effective, quality health care coverage to employees.


Statewide Health Insurance for School Employees is supported by AFSCME, AFL-CIO, MSEA and SEIU. Contact Jan Alswager, manager of government relations, at 651-292-4890 or jan.alswager@ educationminnesota.org for more information.



An organization of 70,000 educators doing what it takes to help students succeed.

41 Sherburne Avenue, St. Paul, MN 55103-2196 651-227-9541 | 800-652-9073 | FAX 651-292-4802 www.educationminnesota.org

Education Minnesota is an affiliate of the American Federation of Teachers, National Education Association and AFL-CIO.



Statewide Health Insurance for School Employees

Smart public polic

- Reform health insuran for school employees
- Provide more efficie

What is the problem?

- School districts and their employees are confronted with double-digit increases in health care coverage.
- Runaway costs are consuming school districts' revenues and employees' incomes.
- School districts and employees are being forced to reduce or even eliminate insurance coverage.
- Without the necessary reforms in this bill, all of these problems will continue to get worse.





STATEWIDE HEALTH INSURANCE FOR SCHOOL EMPLOYEES *What is it?*

HF 517 and SF 1459 are bills designed to create a statewide health insurance program for all school district employees and their families. The legislation is built on the state's own feasibility study that established the viability of the concept and estimated cost savings of approximately \$223 million over the first six years of implementation.

The authors are Rep. Greg Davids (R-Preston) and Sen. Don Betzold (D-Fridley).

STATEWIDE HEALTH INSURANCE FOR SCHOOL EMPLOYEES What does the legislation do?

In short, the statewide health-insurance legislation would:

- Establish a risk pool of about 200,000 individuals, which would reform the current approach to health care coverage for school employees and generate significant cost savings. This will:
 - o Spread the costs of catastrophic claims across a much larger population;
 - o Reduce the likelihood of spikes in insurance premiums.
- Create a labor-management committee, with equal representation between labor and management, to develop and oversee all aspects of the program. This will:
 - o Provide continued local control through district and union negotiations. Individual school districts and the union will still determine which plan to offer, how much the district will contribute toward the premiums, and who is eligible for insurance.

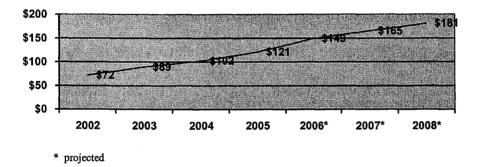


H.F. 517/S.F. 1459 School Health Care Purchasing Pool

The Minnesota Chamber of Commerce opposes H.F. 517/S.F. 1459 which creates a mandatory statewide teacher health care pool. The Chamber has several concerns with this legislation.

 It shifts costs of the Minnesota Comprehensive Health Association (MCHA) and premium taxes to the 30% of small employers, individuals and farmers who purchase insurance in the fully insured private market. Under this plan schools would no longer pay health care taxes. According to the Milliman report, 36 percent of the projected savings in this pool are the direct result of this cost shift. This bill would lower the collections of MCHA by \$7.3 million in school year 2006/2007 and \$7.9 million in 2007/2008. In 1997, the MCHA assessment was \$37 million dollars with 35% of the market paying into the program. In 2004, the assessment was \$102 million with 30% of the market paying the bill. This bill would reduce the number paying into the MCHA program to 24 percent. As the following chart indicates, the MCHA program is growing significantly. In 2004, the MCHA assessment overtook the provider tax as the largest of the health care taxes, accounting for 2.1 percent of premium.





The projected savings to the school health plan in HMO and indemnity premium taxes is estimated to be \$6.5 million in school year 2006/2007 and \$7.1 million in 2007/2008. The indemnity portion of the premium taxes is paid into the general fund, thus creating a hole in the general fund.

2. Several of the assumptions that are used to arrive at this pool producing savings are flawed and are not available to other types of pooling or other arrangements in the market. The attachment point of \$500,000 for stop loss is unrealistically high. Similar attachment points for pools for small and medium sized employers are around \$75,000. The reserve requirements proposed are significantly less that what would be approved in a private purchasing pool. Such assumptions could affect the stability of the pool and could open the state to liability issues if this pool were to fail.

3

of Commerce

MN Chamber

FORMULA HISTORY

	Act	tual State Fundin	a	Increase ove	er Previous Year	Anticipateo <u>on CF</u>	d Fundi Pl Incre	-	Formula <u>Gap</u>
School Year	Statutory Formula Allowance	Roll-ins Excluded (a)	Net Formula Allowance	Dollar Amount	Percent	National CPI (b)		Inflation Adjusted Allowance	
1991-92	\$3,050		\$3,050						
1992-93	\$3,050		\$3,050	\$0	0.0%	3.0%		\$3,141	\$91
1993-94	\$3,050		\$3,050	\$0	0.0%	2.5%		\$3,220	\$170
1994-95	\$3,150	\$100	\$3,050	\$0	0.0%	3.0%		\$3,318	\$268
1995-96	\$3,205	\$100	\$3,105	\$55	1.8%	2.8%		\$3,409	\$304
1996-97	\$3,505	\$400	\$3,105	\$0	0.0%	2.3%		\$3,487	\$382
1997-98	\$3,581	\$400	\$3,181	\$76	2.4%	1.7%		\$3,546	\$365
1998-99	\$3,530	\$270	\$3,260	\$79	2.5%	2.0%		\$3,616	\$356
1999-00	\$3,740	\$313	\$3,427	\$167	5.1%	3.7%		\$3,750	\$323
2000-01	\$3,964	\$380	\$3,584	\$157	4.6%	3.2%		\$3,872	\$288
2001-02	\$4,068	\$380	\$3,688	\$104	2.9%	1.1%		\$3,914	\$226
2002-03	\$4,601	\$809	\$3,792	\$104	2.8%	2.1%		\$3,996	\$204
2003-04	\$4,601	\$809	\$3,792	\$0	0.0%	3.3%		\$4,128	\$336
2004-05	\$4,601	\$809	\$3,792	\$0	0.0%	2.7%	est	\$4,239	\$447
2005-06	\$4,601	\$809	\$3,792	\$0	0.0%	2.3%	est	\$4,337	\$545
2006-07	\$4,601	\$809	\$3,792	\$0	0.0%	1.6%	est	\$4,406	\$614

(a) Roll-ins excluded:

\$100 for referendum conversion from 1994-95 through present. For districts that already had

\$100 in referendum revenue this was a roll-in. For districts that did not this was new revenue.

\$130 for training and experience from 1996-97 through 1997-98.

\$170 for transportation from 1996-97 through present.

\$43 for grad standards from 1999-00 through present.

\$67 for district cooperation for 2000-01 through present.

\$415 for conversion of referendum revenue for present. For districts that already had \$415 in referendum revenue this was a roll-in. For districts that did not this was new revenue.

\$14 for assurance of mastery for present.

(b) Source: Bureau of Labor Statistics, Consumer Price Index for all urban consumers (CPI-U). Updated July 2004. Represents percent CPI changed from June to June for fiscal year. The 2004 inflation estimate was recently increased to 2.7% (thus changing the previous gap from \$422 to \$447).

5

Exhibit 20.4 Pool Trant il Rating Projection by Region All premiums are per member per month and adjusted to Prototype Plan 1 design.

Region 1

							Contraction of the local division of the loc	Region 1						1				
1 1			Year 1				Yee	r2			and delete a delete the second state	11		Year 4				
		Reg'i Avg				Reg'l Avg	Reg'i Avg			Premium Avg:				Premium Avg: Bracket Avg:				
			\$272.38			\$306.01	\$301.39			\$335.30	\$321.72			\$354.54	\$353.02			
	Average		ype Plan 1 Prem		Pool Prem	Trended	Transition	Trans Prem	Trans Prem vs	Trended Yr 2	Transition	Trans Prem	Trans Prem vs	Trended Yr 3	Transition	Trans Prem	Trans Prem va	
District	Members	Curr. Struct.	Mand. Pool	Pool vs Curr	Vs Reg'i Avg	Yr 1 Pool Prem	Bracket Prem	Va Reg'l Avg	Trended Yr 1	Trans Prem	S 273.55	Vs Reg'l Avg -15.0%	Trended Yr 2 10.4%	Trans Prem \$ 301.45	Bracket Prem	Vs Reg'l Avg	Trended Yr 3 11.6%	
STEPHEN-ARGYLE CENTRALPUBLIC SCHOO	48			0.05%	-36.1%	\$ 195.67		-26.1%	13.8%						•	-4.7%		
BADGER ISD #676	51	192.41	192.51	0.05%	-29.3%	216.29	246.09	-18.3%	13.8%	273.77	289.82	-9.9%	5.9%	319.38	336.44	-4.7%		
MAHNOMEN PUBLIC SCHOOL	328	199.18	199.28	0.05%	-26.8%	223.89	254.74	-15.5%	13.8%	283.40	289.82 289.82	-9.9%	2.3%	319.38	336.44	-4.7%	5.3%	
LAPORTE ISD #306	68	216.35	216.46	0.05%	-20.5%	243.20	257.35	-14.6%	5.8%	286.30		-9.9%	1.2% 1.2%	319.38	336.44	-4.7%		
GREENBUSH - MIDDLE RIVERPUBLIC SCHOO	135	216.97	217.09	0.05%	-20.3%	243.90	257.35	-14.6%	5.5%	286.30 286.30	289.82 289.82	-9.9% -9.9%	1.2%	319.38 319.38	336.44 336.44	-4.7% -4.7%		
KITTSON CENTRAL SCHOOL	165	221.21	221.33	0.05%	-18.7%	248.66	257.35	-14.6%	3.5%	286.30	289.82	-9.9%	1.2%	319.38	336.44			
KELLIHER PUBLIC SCHOOL	116	221.27	221.39	0.05%	-18.7%	248.73	257.35	-14.6%	3.5%		289.82		1.2%	319.38		-4.7%		
WARREN - ALVARADO - OSLOPUBLIC SCHOU	225	222.95	223.07	0.05%	-18.1%	250.62	257.35	-14.6%	2.7%	286.30		-9.9%	1.2%	319.38	336.44	-4.7%		
FERTILE-BELTRAMI SCHOOL	115	223.62	223.74	0.05%	-17.9%	251.38	257.35	-14.6%	2.4%	286.30	289.82	-9.9%	1.2%		336.44	-4.7%		
LANCASTER PUBLIC SCHOOL	64	227.09	227.21	0.05%	-16.6%	255.27	257.35	-14.6%	0.8%	286.30	289.82	-9.9%		319.38	336.44	-4.7%		
DETROIT LAKES ISD #22	689	228.19	228.31	0.05%	-16.2%	256.51	257.35	-14.6%	0.3%	286.30	289.82	-9.9%	1.2%	319.38	336.44	-4.7%	5.39	
HAWLEY PS DIST #150	156	229.52	229.64	0.05%	-15.7%	258.00	257.35	-14.6%	-0.3%	286.30	289.82	-9.9%	1.2%	319.38	336.44	-4.7%		
CAMPBELL-TINTAH SCHOOLISD #852	36	230.18	230.31	0.05%	-15.4%	258.75	257.35	-14.6%	-0.5%	286.30	289.82	-9.9%	1.2%	319.38	336.44	-4.7%		
ROSEAU PUBLIC SCHOOL	340	230.39	230.51	0.05%	-15.4%	258.98	257.35	-14.6%	-0.6%	286.30	289.82	-9.9%	1.2%	319.38	336.44	-4.7%		
BARNESVILLE ISD #146	147	232.49	232.61	0.05%	-14.6%	261.34	257.35	-14.6%	-1.5%	286.30	289.82	-9.9%	1.2%	319.38	336.44	-4.7%		
OKLEE PUBLIC SCHOOL	76	232.97	233.09	0.05%	-14.4%	261.88	257.35	-14.6%	-1.7%	286.30	289.82	-9.9%	1.2%	319.38	336.44	-4.7%		
CLEARBROOK-GONVICKHIGH SCHOOL	140	234.14	234.26	0.05%	-14.0%	263.20	257.35	-14.6%	-2.2%	286.30	289.82	-9.9%	1.2%	319.38	336.44	-4.7%		
ADA-BORUP PUBLIC SCHOOL	192	235.87	236.00	0.05%	-13.4%	265.14	257.35	-14.6%	-2.9%	286.30	289.82	-9.9%	1.2%	319.38	336.44	-4.7%		
FRAZEE-VERGAS ISD #23	253	237.15	237.28	0.05%	-12.9%	266.58	257.35	-14.6%	-3.5%	286.30	289.82	-9.9%	1.2%	319.38	336.44	-4.7%		
NORMAN COUNTY EAST	84	240.47	240.60	0.05%	-11.7%	270.32	257.35	-14.6%	-4.8%	286.30	289.82	-9.9%	1.2%	319.38	336.44	-4.7%		
ROTHSAY ISD #850	57	249.50	249.63	0.05%	-8.3%	280.46	280.06	-7.1%	-0.1%	311.56	305.92	-4.9%	-1.8%	337.13	336.44	-4.7%		
LAKE PARK-AUDUBON SCHOOLS	157	250.14	250.27	0.05%	-8.1%	281.18	280.06	-7.1%	-0.4%	311.56	305.92	-4.9%	-1.8%	337.13	336.44	-4.7%		
WAUBUN, WHITE EARTH, OGEMASCHOOL DIS	216	250.66	250.80	0.05%	-7.9%	281.77	280.06	-7.1%	-0.6%	311.56	305.92	-4.9%	-1.8%	337.13	336.44	-4.7%	-0.29	
RED LAKE INDEPENDENTSCHOOL DISTRICT	704	254.09	254.22	0.05%	-6.7%	285.62	280.06	-7.1%	-1.9%	311.56	305.92	-4.9%	-1.8%	337.13	336.44	-4.7%	-0.29	
GOODRIDGE PUBLIC SCHOOL	62	257.81	257.95	0.05%	-5.3%	269.61	280.06	-7.1%	-3.4%	311.56	305.92	-4.9%	-1.8%	337.13	336.44	-4.7%	-0.29	
WIN-E-MAC DIST#2609	69	261.85	261.99	0.05%	-3.8%	294.35	280.06	-7.1%	-4.9%	311.56	305.92	-4.9%	-1.8%	337.13	336.44	-4.7%		
THIEF RIVER FALLSPUBLIC SCHOOL	404	262.07	262.21	0.05%	-3.7%	294.59	302.77	0.5%	2.8%	336.83	322.02	0.1%	-4.4%	354.87	354.15	0.3%	-0.29	
DILWORTH-GLYNDON-FELTONSCHOOLS	228	265.28	265.43	0.05%	-2.6%	298.21	302.77	0.5%	1.5%	336.83	322.02	0.1%	-4.4%	354.87	354.15	0.3%	-0.29	
BAGLEY PUBLIC SCHOOL	242	266.11	266.26	0.05%	-2.2%	299.14	302.77	0.5%	1.2%	336.83	322.02	0.1%	-4.4%	354.87	354,15	0.3%	-0.29	
GRYGLA PUBLIC SCHOOL	62	268.15	268.29	0.05%	-1.5%	301.42	302.77	0.5%	0.4%	336.83	322.02	0.1%	-4.4%	354.87	354.15	0.3%	-0.29	
MOORHEAD PUBLIC SCHOOLISD # 152	1,235	269.20	269.35	0.05%	-1.1%	302.61	302.77	0.5%	0.1%	336.83	322.02	0.1%	-4.4%	354.87	354.15	0.3%	-0.29	
ULEN-HITTERDAL PSDISTRICT #914	87	273.54	273.69	0.05%	0.5%	307.49	302.77	0.5%	-1.5%	336.83	322.02	0.1%	-4.4%	354.87	354.15	0.3%	-0.29	
BLACKDUCK PUBLIC SCHOOL	237	278.31	278.46	0.05%	2.2%	312.85	302.77	0.5%	-3.2%	336.83	322.02	0.1%	-4.4%	354.87	354.15	0.3%	-0.29	
CLIMAX-SHELLY ISD #592	42	291.37	291.53	0.05%	7.0%	327.53	325.47	8.0%	-0.6%	362.09	354.23	10.1%	-2.2%	390.36	371.86	5.3%	-4.79	
INDEPENDENT SCHOOLDISTRICT #593	382	294.47	294.63	0.05%	8.2%	331.01	325.47	8.0%	-1.7%	362.09	354.23	10.1%	-2.2%	390.36	371.86	5.3%	-4.79	
FISHER PUBLIC SCHOOL	57	296.58	296.74	0.05%	8.9%	333.39	325.47	8.0%	-2.4%	362.09	354.23	10.1%	-2.2%	390.36	371.86	5.3%	-4.79	
PLUMMER SCHOOL DIST 628	50	300.61	300.77	0.05%	10.4%	337.91	325.47	8.0%	-3.7%	362.09	354.23	10.1%	-2.2%	390.36	371.86	5.3%	-4.79	
WARROAD PUBLIC SCHOOL	392	306.01	306.18	0.05%	12.4%	343.99	348.18	15.5%	1.2%	387.35	354.23	10.1%	-8.6%	390.36	371.86	5.3%	-4.79	
FOSSTON PUBLIC SCHOOL	159	311.64	311.80	0.05%	14.5%	350.31	348.18	15.5%	-0.6%	387.35	354.23	10.1%	-8.6%	390.36	371.86	5.3%	-4.79	
BEMIDJI AREA SCHOOL	1,360	314.53	314.69	0.05%	15.5%	353.56	348.18	15.5%	-1.5%	387.35	354.23	10.1%	-8.6%	390.36	371.86	5.3%	-4.79	
BRECKENRIDGE ISD #846SCHOOLS	259	315.07	315.24	0.05%	15.7%	354.17	348.18	15.5%	-1.7%	387.35	354.23	10.1%	-8.6%	390.36	371.86	5.3%	-4.79	
NEVIS PUBLIC SCHOOLSISD #308	119	319.72	319.89	0.05%	17.4%	359.39	348.18	15.5%	-3.1%	387.35	354.23	10.1%	-8.6%	390.36	371.86	5.3%	-4.79	
EAST GRAND FORKS PUBLICSCHOOL	342	321.39	321.56	0.05%	18.1%	361.28	348.18	15.5%	-3.6%	387.35	354.23	10.1%	-8.6%	390.36	371.86	5.3%	-4.79	
LAKE OF THE WOODS SCHOOL	149	332.93	333.11	0.05%	22.3%	374.25	348.18	15.5%	-7.0%	387.35	354.23	10.1%	-8.6%	390.36	371.86	5.3%	-4.79	
MARSHALL COUNTY CENTRAL-ISD # 441	96	345.61	345.80	0.05%	27.0%	388.51	348.18	15.5%	-10.4%	387.35	354.23	10.1%	-8.6%	390.36	371.86	5.3%	-4.79	
NORMAN COUNTY WESTDISTRICT #2527	66	357.59	357.78	0.05%	31.4%	401.96	348.18	15.5%	-13.4%	387.35	354.23	10.1%	-8.6%	390.36	371.86	5.3%	-4.79	
PARK RAPIDS ISD 309	450	373.25	373.45	0.05%	37.1%	419.57	352.85	17.1%	-15.9%	392.55	354.23	10.1%	-9.8%	390.36	371.86	5.3%	-4.79	
TRI COUNTY ISD #2358	55	394.50	394.71	0.05%	44.9%	443.46	372.94	23.7%	-15.9%	414.90	354.23	10.1%	-14.6%	390.36	371.86	5.3%	-4.79	

Region 2																		
							Year 2				Yes	r3		Year 4				
			Adj Average:			Adj Average:	Bracket Avg:			Premium Avg:	Bracket Avg:			Premium Avg:	Bracket Avg:			
			\$305.36			\$343.07	\$340.49			\$378.79	\$365.63			\$402.92	\$406.63			
	Average Prototype Plan 1 Premium Pool Prem							Trans Prem	Trans Prem va	Trended Yr 2	Transition	Trans Prem	Trans Prem vs	Trended Yr 3	Transition	Trans Prem	Trans Prem va	
District	Membera	Curr. Struct.	Mand. Pool	Pool vs Curr	Va Reg'l Avg	Yr 1 Pool Prem	Bracket Prem	Va Reg'i Avg	Trended Yr 1	Trans Prem	Bracket Prem	Va Reg'i Avg	Trended Yr 2	Trans Prem	Bracket Prem	Vs Reg'l Avg	Trended Yr 3	
PINE CITY ISD	387	\$ 171.56	\$ 171.66	0.05%	-43.8%	\$ 192.86	\$ 219.43	-35.6%	13.8%	\$ 244.11	\$ 269.62	-26.3%	10.4%	\$ 297.12	\$ 341.32	-16.1%	14.99	
GRAND RAPIDS PUBLIC SCHOOLS	1,402	190.52	186.31	-2.21%	-39.0%	209.32	239.08	-29.8%	14.2%	265.98	293.73	-19.7%	10.4%	323.69	372.01	-8.5%	14.9%	
HINCKLEY-FINLAYSONISD #2165	277	207.29	207.40	0.05%	-32.1%	233.02	265.12	-22.1%	13.8%	294.95	322.51	-11.8%	9.3%	355.40	382.36	-6.0%	7.6%	
LITTLE FORK-BIG FALLSISD #362	88	218.44	218.56	0.05%	-28.4%	245.55	279.38	-17.9%	13.8%	310.82	322.51	-11.8%	3.8%	355.40	382.36	-6.0%	7.6%	

Exhibit 20.4
Pool Transitional Rating Projection by Region
All premiums are per member per month and adjusted to Prototype Plan 1 design.

OGILVIE ISD #333	156	232.40	232.53	0.05%	-23.9%	261.24	288.52	-15.3%	10.4%	320.97	322.51	-11.8%	0.5%	355.40	382.36	-6.0%	7.6%
SOUTH KOOCHICHINGRAINY RIVER ISD 363	137	236.64	236.76	0.05%	-22.5%	266.00	288.52	-15.3%	8.5%	320.97	322.51	-11.8%	0.5%	355.40	382.36	-6.0%	7.6%
CROMWELL WRIGHT ISD 95	81	244.09	244.22	0.05%	-20.0%	274.38	288.52	-15.3%	5.2%	320.97	322.51	-11.8%	0.5%	355.40	382.36	-6.0%	7.6%
NORTHLAND LEARNINGCENTER #6076	17	245.51	245.64	0.05%	-19.6%	275.98	288.52	-15.3%	4.5%	320.97	322.51	-11.8%	0.5%	355.40	382.36	-6.0%	7.6%
HILL CITY ISD #2	54	245.65	245.79	0.05%	-19.5%	276.14	288.52	-15.3%	4.5%	320.97	322.51	-11.8%	0.5%	355.40	382.36	-6.0%	7.6%
MCGREGOR PUBLIC SCHOOL	217	248.40	248.53	0.05%	-18.6%	279.23	288.52	-15.3%	3.3%	320.97	322.51	-11.8%	0.5%	355.40	382.36	-6.0%	7.6%
CARLTON ISD #93	197	258.84	258.98	0.05%	-15.2%	290.96	288.52	-15.3%	-0.8%	320.97	322.51	-11.8%	0.5%	355.40	382.36	-6.0%	7.6%
VIRGINIA ISD #706	549	269.02	269.16	0.05%	-11.9%	302.40	288.52	-15.3%	-4.6%	320.97	322.51	-11.8%	0.5%	355.40	382.36	-6.0%	7.6%
COOK COUNTY INDEPENDENTSCHOOL DIST	190	274.22	274.37	0.05%	-10.2%	308.25	313.97	-7.8%	1.9%	349.30	340.42	-6.9%	-2.5%	375.15	382.36	-6.0%	1.9%
NASHWAUK-KEEWATINISD #319	201	278.90	279.05	0.05%	-8.6%	313.51	313.97	-7.8%	0.1%	349.30	340.42	-6.9%	-2.5%	375.15	382.36	-6.0%	1.9%
EAST CENTRAL SCHOOLSDISTRICT #2580	221	279.58	279.73	0.05%	-8.4%	314.27	313.97	-7.8%	-0.1%	349.30	340.42	-6.9%	-2.5%	375.15	382.36	-6.0%	1.9%
MOOSE LAKE ISD #97	188	284.15	284.30	0.05%	-6.9%	319.41	313.97	-7.8%	-1.7%	349.30	340.42	-6.9%	-2.5%	375.15	382.36	-6.0%	1.9%
IND SCHOOL DISTRICT #99ESKO PUBLIC SC	257	292.83	292.99	0.05%	-4.1%	329.17	313.97	-7.8%	-4.6%	349.30	340.42	-6.9%	-2.5%	375.15	382.36	-6.0%	1.9%
HERMANTOWN ISD #700	482	294.55	294.71	0.05%	-3.5%	331.10	339.43	-0.3%	2.5%	377.62	358.34	-2.0%	-5.1%	394.89	402.48	-1.0%	1.9%
WRENSHALL ISD #100	75	299.43	299.59	0.05%	-1.9%	336.59	339.43	-0.3%	0.8%	377.62	358.34	-2.0%	-5.1%	394.89	402.48	-1.0%	1.9%
INDEPENDENT SCHOOLDISTRICT 704	467	301.64	301.80	0.05%	-1.2%	339.08	339.43	-0.3%	0.1%	377.62	358.34	-2.0%	-5.1%	394.89	402.48	-1.0%	1.9%
HIBBING ISD #701	988	304.52	297.80	-2.21%	-2.5%	334.58	340.74	0.1%	1.8%	379.07	358.30	-2.0%	-5.6%	394.84	402.66	-1.0%	2.0%
INTERNATIONAL FALLSISD #361	476	305.50	305.66	0.05%	0.1%	343.41	339.43	-0.3%	-1.2%	377.62	358.34	-2.0%	-5.1%	394.89	402.48	-1.0%	1.9%
NETT LAKE ISD #707	34	311.35	311.51	0.05%	2.0%	349.99	339.43	-0.3%	-3.0%	377.62	358.34	-2.0%	-5.1%	394.89	402.48	-1.0%	1.9%
Coleraine ISD #316	646	319.60	315.95	-1.14%	3.5%	354.97	346.08	1.6%	-2.5%	385.01	376.19	2.9%	-2.3%	414.56	423.24	4.1%	2.1%
MESABI EAST ISD #2711	509	333.43	326.07	-2.21%	6.8%	366.34	366.29	7.6%	0.0%	407.50	394.13	7.8%	-3.3%	434.33	422.80	4.0%	-2.7%
MORA ISD #332	407	336.82	337.00	0.05%	10.4%	378.62	364.89	7.2%	-3.6%	405.94	394.17	7.8%	-2.9%	434.38	422.61	3.9%	-2.7%
Duluth - ISD 0709	4,124	336.89	329.27	-2.26%	7.8%	369.94	365.46	7.3%	-1.2%	406.57	393.90	7.7%	-3.1%	434.07	422.58	3.9%	-2.6%
BARNUM ISD #91	156	338.33	338.52	0.05%	10.9%	380.32	364.89	7.2%	-4.1%	405.94	394.17	7.8%	-2.9%	434.38	422.61	3.9%	-2.7%
ELY ISD 696	271	344.23	344.42	0.05%	12.8%	386.95	390.35	14.6%	0.9%	434.26	394.17	7.8%	-9.2%	434.38	422.61	3.9%	-2.7%
FLOODWOOD ISD #698	62	349.64	349.82	0.05%	14.6%	393.03	390.35	14.6%	-0.7%	434.26	394.17	7.8%	-9.2%	434.38	422.61	3.9%	-2.7%
EVELETH-GILBERT PSISD #2154	406	351.23	351.42	0.05%	15.1%	394.82	390.35	14.6%	-1.1%	434.26	394.17	7.8%	-9.2%	434.38	422.61	3.9%	-2.7%
CLOQUET INDEPENDENTSCHOOL DISTRICT	628	354.25	354.44	0.05%	16.1%	398.21	390.35	14.6%	-2.0%	434.26	394.17	7.8%	-9.2%	434.38	422.61	3.9%	-2.7%
DEER RIVER ISD #317	213	357.29	357.48	0.05%	17.1%	401.63	390.35	14.6%	-2.8%	434.26	394.17	7.8%	-9.2%	434.38	422.61	3.9%	-2.7%
CHISHOLM ISD #695	342	361.18	361.38	0.05%	18.3%	406.01	390.35	14.6%	-3.9%	434.26	394.17	7.8%	-9.2%	434.38	422.61	3.9%	-2.7%
LAKE SUPERIOR SCHOOLSISD #381	273	364.85	365.05	0.05%	19.5%	410.13	390.35	14.6%	-4.8%	434.26	394.17	7.8%	-9.2%	434.38	422.61	3.9%	-2.7%
AITKIN INDEPENDENT SCHOOLDISTRICT #1	313	369.11	369.31	0.05%	20.9%	414.92	390.35	14.6%	-5.9%	434.26 ·	394.17	7.8%	-9.2%	434.38	422.61	3.9%	-2.7%
ST LOUIS COUNTY ISD #2142BOARD OF EDL	964	383.40	383.61	0.05%	25.6%	430.99	390.35	14.6%	-9.4%	434.26	394.17	7.8%	-9.2%	434.38	422.61	3.9%	-2.7%
MT IRON-BUHL ISD 712	222	413.52	413.74	0.05%	35.5%	464.84	390.92	14.8%	-15.9%	434.90	394.17	7.8%	-9.4%	434.38	422.61	3.9%	-2.7%

							Ye	ar 2	1		Yes	¥8		Year 4				
			Adj Average:			Adj Average:	Bracket Avg:			Premium Avg:	Bracket Avg:			Premium Avg:	Bracket Avg:			
			\$259.49			\$291.53	\$290.65			\$323.35	\$309.69			\$341.28	\$341.63			
	Average	Proto	xtype Plan 1 Prer	nium	Pool Prem	Trended	Transition	Trans Prem	Trans Prem va	Trended Yr 2	Transition	Trans Prem	Trans Prem ve	Trended Yr 3	Transition	Trans Prem	Trans Prem	
District	Members	Curr. Struct.	Mand. Pool	Pool vs Curr	Va Reg'i Avg	Yr 1 Pool Prem	Bracket Prem	Va Reg'i Avg	Trended Yr 1	Trans Prem	Bracket Prem	Vs Reg'i Avg	Trended Yr 2	Trans Prem	Bracket Prem	Vs Reg'l Avg	Trended Yr	
PILLAGER ISD #116	149	\$ 187.44	\$ 187.54	0.05%	-27.7%	\$ 210.70	\$ 239.73	-17.5%	13.8%	\$ 266.70	\$ 279.50	-9.7%	4.8%	\$ 308.01	\$ 323.87	-5.2%	5.	
RAINERD ISD #181	2,196	192.87	188.61	-2.21%	-27.3%	211.90	242.03	-16.7%	14.2%	269.26	279.46	-9.8%	3.8%	307.97	324.01	-5.2%	5.	
SLE ISD #473	127	196.62	196.72	0.05%	-24.2%	221.02	245.17	-15.6%	10.9%	272.75	279.50	-9.7%	2.5%	308.01	323.87	-5.2%	5.1	
BIG LAKE ISD #727	606	199.22	199.32	0.05%	-23.2%	223.94	245.17	-15.6%	9.5%	272.75	279.50	-9.7%	2.5%	308.01	323.87	-5.2%	5.1	
HENNING PUBLIC SCHOOL	110	202.17	202.28	0.05%	-22.0%	227.26	245.17	-15.6%	7.9%	272.75	279.50	-9.7%	2.5%	308.01	323.87	-5.2%	5.1	
SHBY PUBLIC SCHOOL	54	208.27	208.38	0.05%	-19.7%	234.12	245.17	-15.6%	4.7%	272.75	279.50	-9.7%	2.5%	308.01	323.87	-5.2%	5.1	
PINE RIVER/BACKUS SCHOOLS	216	212.10	212.21	0.05%	-18.2%	238.42	245.17	-15.6%	2.8%	272.75	279.50	-9.7%	2.5%	308.01	323.87	-5.2%	5.1	
MAPLE LAKE ISD # 881	210	213.43	213.55	0.05%	-17.7%	239.92	245.17	-15.6%	2.2%	272.75	279.50	-9.7%	2.5%	308.01	323.87	-5.2%	5.1	
VANSVILLE ISD #208	52	219.78	219.90	0.05%	-15.3%	247.06	245.17	-15.6%	-0.8%	272.75	279.50	-9.7%	2.5%	308.01	323.87	-5.2%	5.1	
ROWERVILLE INDEPENDENTSCHOOL DIST	151	224.47	224.59	0.05%	-13.4%	252.33	245.17	-15.6%	-2.8%	272.75	279.50	-9.7%	2.5%	308.01	323.87	-5.2%	5.1	
ECKER ISD #726DISTRICT NO. 726	525	230.15	230.27	0.05%	-11.3%	258.71	245.17	-15.6%	-5.2%	272.75	279.50	-9.7%	2.5%	308.01	323.87	-5.2%	5.1	
DASSEL-COKATOPUBLIC SCHOOL	503	231.13	231.25	0.05%	-10.9%	259.81	266.81	-8.2%	2.7%	296.82	279.50	-9.7%	-5.8%	308.01	323.87	-5.2%	5.1	
ELGRADE-BROOTEN-ELROSASCHOOLS	265	232.38	232.50	0.05%	-10.4%	261.22	266.81	-8.2%	2.1%	296.82	279.50	-9.7%	-5.8%	308.01	323.87	-5.2%	5.1	
ELANO INDEPENDENT SCHOOLDISTRICT #	421	232.49	232.62	0.05%	-10.4%	261.34	266.81	-8.2%	2.1%	296.82	279.50	-9.7%	-5.8%	308.01	323.87	-5.2%	5.1	
NONTICELLO ISD #882	1,028	234.29	234.41	0.05%	-9.7%	263.36	266.81	-8.2%	1.3%	296.82	279.50	-9.7%	-5.8%	308.01	323.87	-5.2%	5.1	
ERGUS FALLS PSISD #544	711	235.00	235.12	0.05%	-9.4%	264.16	266.81	-8.2%	1.0%	296.82	279.50	-9.7%	-5.8%	308.01	323.87	-5.2%	5.1	
BRANDON PUBLIC SCHOOL	47	247.46	247.60	0.05%	-4.6%	278.17	266.81	-8.2%	-4.1%	296.82	279.50	-9.7%	-5.8%	308.01	323.87	-5.2%	5.1	
AMBRIDGE/ISANTI ISD #911	1,109	248.02	248.15	0.05%	-4.4%	278.80	266.81	-8.2%	-4.3%	296.82	279.50	-9.7%	-5.8%	308.01	323.87	-5.2%	5.1	
WANVILLE PUBLIC SCHOOLDISTRICT #46	120	249.75	249.89	0.05%	-3.7%	280.75	288.44	-0.8%	2.7%	320.89	310.55	0.3%	-3.2%	342.23	340.91	-0.2%	-0.4	
ROSBY IRONTON ISD #182	402	250.32	250.46	0.05%	-3.5%	281.39	288.44	-0.8%	2.5%	320.89	310.55	0.3%	-3.2%	342.23	340.91	-0.2%	-0.4	
VEST CENTRAL AREA SCHOOLS	247	250.39	250.53	0.05%	-3.5%	281.47	288.44	-0.8%	2.5%	320.89	310.55	0.3%	-3.2%	342.23	340.91	-0.2%	-0.4	
NDEPENDENT SCHOOLDISTRICT #118-REMI	155	250.43	250.56	0.05%	-3.4%	281.51	268.44	-0.8%	2.5%	320.89	310.55	0.3%	-3.2%	342.23	340.91	-0.2%	-0.4	
T MICHAEL-ALBERTVILLEISD #885	576	252.70	252.84	0.05%	-2.6%	284.06	288.44	-0.8%	1.5%	320.89	310.55	0.3%	-3.2%	342.23	340.91	-0.2%	-0.4	
INDERWOOD PUBLIC SCHOOL	103	252.96	253.10	0.05%	-2.5%	284.36	288.44	-0.8%	1.4%	320.89	310.55	0.3%	-3.2%	342.23	340.91	-0.2%	-0.4	
ST CLOUD ISD #742	2,290	252.97	253.10	0.05%	-2.5%	284.36	268.44	-0.8%	1.4%	320.89	310.55	0.3%	-3.2%	342.23	340.91	-0.2%	-0.4	
IORTH BRANCH ISD	805	253.05	253.18	0.05%	-2.4%		288.44	-0.8%	1.4%	320.89	310.55	0.3%	-3.2%	342.23	340.91	-0.2%		
														-				
21)													(
							· 1											

Exhibit 20.4
Pool Transfer Del Rating Projection by Region
All premiums are per member wer month and adjusted to Prototype Plan 1 design.

ſ

WHEATON PUBLIC SCHOOLS	129	253.16	253.30	0.05%	-2.4%	284.58	288.44	-0.8%	1.4%	320.89	310.55	0.3%	-3.2%	342.23	340.91	-0.2%	-0.4%
CHISAGO LAKES ISD #2144	792	253.20	253.33	0.05%	-2.4%	284.62	268.44	-0.8%	1.3%	320.89	310.55	0.3%	-3.2%	342.23	340.91	-0.2%	-0.4%
ELK RIVER INDEPENDENTSCHOOL DISTRICI	1.950	255.04	255.17	0.05%	-1.7%	286.69	288.44	-0.8%	0.6%	320.89	310.55	0.3%	-3.2%	342.23	340.91	-0.2%	-0.4%
NEW YORK MILLS PS	192	255.50	255.64	0.05%	-1.5%	287.21	288.44	-0.8%	0.4%	320.89	310.55	0.3%	-3.2%	342.23	340.91	-0.2%	-0.4%
Upsala Area Schools	74	257.47	248.40	-3.53%	-4.3%	279.07	268.39	-7.7%	-3.8%	298.59	279.01	-9.9%	-6.6%	307.46	324.04	-5.1%	6.4%
OSAKIS ISD #213	137	258.83	258.96	0.05%	-0.2%	290.95	288.44	-0.8%	-0.9%	320.89	310.55	0.3%	-3.2%	342.23	340.91	-0.2%	-0.4%
PERHAMDENT PUBLIC SCHOOL	500	259.72	259.86	0.05%	0.1%	291.95	288.44	-0.8%	-1.2%	320.89	310.55	0.3%	-3.2%	342.23	340.91	-0.2%	-0.4%
WALKER-AKELEY-HACKENSACKISD #113	146	260.79	260.93	0.05%	0.6%	293.16	288.44	-0.8%	-1.6%	320.89	310.55	0.3%	-3.2%	342.23	340.91	-0.2%	-0.4%
FOLEY ISD #51	357	262.17	262.31	0.05%	1.1%	294.70	288.44	-0.8%	-2.1%	320.89	310.55	0.3%	-3.2%	342.23	340.91	-0.2%	-0.4%
	917	263.43	263.57	0.05%	1.6%	296.12	288.44	-0.6%	-2.6%	320.89	310.55	0.3%	-3.2%	342.23	340.91	-0.2%	-0.4%
ALEXANDRIA PUBLIC SCHOOLSADMINISTRA	243	263.87	264.01	0.05%	1.7%	296.61	288.44	-0.6%	-2.8%	320.89	310.55	0.3%	-3.2%	342.23	340.91	-0.2%	-0.4%
MORRIS PUBLIC SCHOOL		267.10	267.24	0.05%	3.0%	300.25	288.44	-0.8%	-3.9%	320.69	310.55	0.3%	-3.2%	342.23	340.91	-0.2%	-0.4%
SAUK CENTRE INDEPENDENTSCHOOL DIST	231		267.71	0.05%				-0.8%	-3.9%	320.89	310.55	0.3%	-3.2%	342.23	340.91	-0.2%	-0.4%
MILACA ISD #912	301	267.57		0.05%	3.2% 3.7%	300.77 302.18	288.44		1	320.89	310.55	0.3%	-3,2%	342.23	340.91	-0.2%	-0.4%
STAPLES-MOTLEY ISD 2170	255	268.82	268.96				288.44	-0.8%	-4.5%		326.08	5.3%	-5.5%	342.23	340.91	-0.2% 4.8%	-0.4%
PEQUOT LAKES ISD #166	151	270.59	270.73	0.05%	4.3%	304.17	310.07	6.7%	1.9%	344.95		5.3%	-5.5%	359.34			-0.4%
BUFFALO ISD #877	1,075	271.16	271.30	0.05%	4.6%	304.81	310.07	6.7%	1.7%	344.95	326.08				357,96	4.8%	-0.4%
PIERZ ISD	263	271.31	271.46	0.05%	4.6%	304.98	310.07	6.7%	1.7%	344.95	326.08	5.3%	-5.5%	359.34	357.96	4.8%	
MENAHGA PUBLIC SCHOOLDISTRICT #821	195	271.43	271.57	0.05%	4.7%	305.11	310.07	6.7%	1.6%	344.95	326.08	5.3%	-5.5%	359.34	357.96	4.8%	-0.4%
HANCOCK PUBLIC SCHOOLS	61	271.44	271.58	0.05%	4.7%	305.12	310.07	6.7%	1.6%	344.95	326.08	5.3%	-5.5%	359.34	357.96	4.8%	-0.4%
LONG PRAIRIE/GREY EAGLEPUBLIC SCHOOL	312	274.79	274.93	0.05%	6.0%	308.89	310.07	6.7%	0.4%	344.95	326.08	5.3%	-5.5%	359.34	357.96	4.8%	-0.4%
HOWARD LAKE-WAVERLY-WINSTED ISD	193	277.94	278.09	0.05%	7.2%	312.43	310.07	6.7%	-0.8%	344.95	326.08	5.3%	-5.6%	359.34	357.96	4.8%	-0.4%
CHOKIO ALBERTA ISD #771	71	281.32	281.47	0.05%	8.5%	316.24	310.07	6.7%	-1.9%	344.95	326.08	5.3%	-5.5%	359.34	357,96	4.8%	-0.4%
PELICAN RAPIDS SCHOOL	261	282.75	282.90	0.05%	9.0%	317.84	310.07	6.7%	-2.4%	344.95	326.08	5.3%	-5.5%	359.34	357.96	4.8%	-0.4%
LITTLE FALLS COMMUNITYSCHOOL DISTRIC	667	284.00	284.15	0.05%	9.5%	319.24	310.07	6.7%	-2.9%	344.95	326.08	5.3%	-5.6%	359.34	357.96	4.8%	-0.4%
BATTLE LAKE ISD 542	94	284.02	284.17	0.05%	9.5%	319.27	310.07	6.7%	-2.9%	344.95	326.08	5.3%	-5.5%	359.34	357,96	4.8%	-0.4%
SARTELL-ST STEPHENISD #748	553	287.39	287.54	0.05%	10.8%	323.05	310.07	6.7%	-4.0%	344.95	326.08	5.3%	-5.5%	359.34	357.96	4.8%	-0.4%
MELROSE ISD	314	288.59	288.75	0.05%	11.3%	324.41	331.70	14.1%	2.2%	369.02	341.61	10.3%	-7.4%	376.45	357.96	4.8%	-4,9%
ALBANY AREA SCHOOLSDISTRICT #745	285	289.61	289.76	0.05%	11.7%	325.55	331.70	14.1%	1.9%	369.02	341.61	10.3%	-7.4%	376.45	357.96	4.8%	-4.9%
ANNANDALE ISD 876	328	290.47	290.62	0.05%	12.0%	326.52	331.70	14.1%	1.6%	369.02	341.61	10.3%	-7.4%	376.45	357.96	4.8%	-4.9%
Royalton - ISD 0485	76	292.88	286.26	-2.26%	10.3%	321.61	310.55	6.6%	-3.4%	345.49	325.85	5.2%	-5.7%	359.09	357.94	4.8%	-0.3%
PRINCETON ISD #477	579	295.73	295.88	0.05%	14.0%	332.43	331.70	14.1%	-0.2%	369.02	341.61	10.3%	-7.4%	376.45	357.96	4.8%	-4.9%
MINNEWASKA SCHOOLDIST 2149	381	296.09	296.25	0.05%	14.2%	332.84	331.70	14.1%	-0.3%	369.02	341.61	10.3%	-7.4%	376.45	357.96	4.8%	-4.9%
BROWNS VALLEY SCHOOL	51	298.39	298.55	0.05%	15.1%	335.42	331.70	14.1%	-1.1%	369.02	341.61	10.3%	-7.4%	376.45	357.96	4.8%	-4.9%
St Cloud School District	1,201	301.25	290.63	-3.53%	12.0%	326.52	333.68	14.8%	2.2%	371.22	341.01	10.1%	-8.1%	375.79	358.15	4.8%	-4.79
VERNDALE ISD #818	49	305.27	305.43	0.05%	17.7%	343.16	331.70	14.1%	-3.3%	369.02	341.61	10.3%	-7.4%	376.45	357.96	4.8%	-4.99
COLD SPRING INDEPENDENTSCHOOL DISTF	568	305.65	305.81	0.05%	17.9%	343.58	331.70	14.1%	-3.5%	369.02	341.61	10.3%	-7.4%	376.45	357.96	4.8%	-4.9%
ONAMIA ISD #480	65	307.84	308.00	0.05%	18.7%	346.04	331.70	14.1%	-4.1%	369.02	341.61	10.3%	-7.4%	376.45	357.96	4.8%	-4.99
PARKERS PRAIRIE ISD #547	155	326.24	326.41	0.05%	25.8%	366.72	331.70	14.1%	-9.5%	369.02	341.61	10.3%	-7.4%	376.45	357.96	4.8%	-4,99
BERTHA-HEWITT PUBLICSCHOOL	37	329.83	330.01	0.05%	27.2%	370.76	331.70	14.1%	-10.5%	369.02	341.61	10.3%	-7.4%	376.45	357.96	4.8%	-4,99
KIMBALL ISD #739	109	329.95	330.12	0.05%	27.2%	370.89	331.70	14.1%	-10.6%	369.02	341.61	10.3%	-7.4%	376.45	357.96	4.8%	-4.99
Cass Lake-Bena - ISD 0115	79	337.29	329.66	-2.26%	27.0%	370.38	332.22	14.3%	-10.3%	369.59	341.37	10.2%	-7.6%	376.19	357.94	4.8%	-4.99
RUSH CITY INDEPENDENTSCHOOL DISTRIC	177	338.48	338.66	0.05%	30.5%	380.48	331.70	14.1%	-12.8%	369.02	341.61	10.3%	-7.4%	376.45	357.96	4.8%	-4,99
PAYNESVILLE AREA HEALTH (IGNORE THIS	209	340.38	340.57	0.05%	31.2%	382.63	331.70	14.1%	-13.3%	369.02	341.61	10.3%	-7.4%	376.45	357.96	4.8%	-4.99
FRESHWATER ED DIST #6004	203	344.66	344.85	0.05%	32.9%	387.44	331.70	14.1%	-14.4%	369.02	341.61	10.3%	-7.4%	376.45	357.96	4.8%	-4.99
BRAHAM INDEPENDENT SCHOOLDISTRICT	162	350.50	350.68	0.05%	35.1%	393.99	331.70	14.1%	-15.8%	369.02	341.61	10.3%	-7.4%	376.45	357.96	4.8%	-4.99
HOLDINGFORD ISD #738	193	351.87	352.06	0.05%	35.7%	395.54	332.64	14.1%	-15.9%	370.06	341.61	10.3%	-7.7%	376.45	357.96	4.8%	-4.99
		351.98	352.06	-2.26%	32.6%	386.50	332.64	14.4%	-15.9%	369.59	341.37	10.3%	-7.6%	376.40	357.96	4.8%	-4.99
Onamia - ISD 0480	104 369	351.96	344.02	-2.26%	32.6%		332.22	14.3% 15.6%	-14.0%	369.59	341.37	10.2%	-7.0%	376.19	357.94	4.8%	-4.9%
Sauk Repids-Rice - ISD 0047			355.20			399.07				373.94 397.71	341.37	10.2%	-14.1%	376.19	357,94		-4.95 -4.99
HERMAN ISD #264	45	378.17		0.05%	45.8%	425.10	357.50	23.0%	-15.9%							4.8%	
WADENA-DEER CREEKSCHOOL DIST 2155	237	400.64	400.86	0.05%	54.5%	450.37	378.75	30.3%	-15.9%	421.35	343.97	11.1%	-18.4%	379.06	357.96	4.8%	-5.69

Region 4																	
							Yø	ar 2				w1			Yea	r4	
			Adj Average:			Adj Average:	Bracket Avg:			Premium Avg:	Bracket Avg:			Premium Avg:	Bracket Avg:		
			\$280.13			\$314.72	\$313.36			\$348.62	\$328.81			\$362.35	\$360.20		
	Average	Prote	otype Plan 1 Pres	nium	Pool Prem	Trended	Transition	Trans Prem	Trans Prem vs	Tranded Yr 2	Transition	Trans Prem	Trans Prem vs	Trended Yr 3	Transition	Trans Prem	Trans Prem va
District	Members	Curr. Struct.	Mand, Pool	Pool vs Curr	Vs Reg'l Avg	Yr 1 Pool Prem	Bracket Prem	Vo Reg'i Avg	Trended Yr 1	Trans Prem	Brecket Prem	Va Reg'i Avg	Trended Yr 2	Trans Prem	Bracket Prem	Vs Reg'i Avg	Trended Yr 3
WATERTOWN-MAYER ISD 111	222	\$ 212.18	\$ 212.30	0.05%	-24.2%	\$ 238.52	\$ 264.67	-15.5%	11.0%	\$ 294.45	\$ 301.34	-8.4%	2.3%	\$ 332.07	\$ 343.86	-4.5%	3.5'
STILLWATER ISD 834	2,755	213.42	213.54	0.05%	-23.8%	239.91	264.67	-15.5%	10.3%	294.45	301.34	-8.4%	2.3%	332.07	343.86	-4.5%	3.5'
White Bear Lake Sch Dist #624	2,584	220.68	212.90	-3.53%	-24.0%	239.20	266.25	-15.0%	11.3%	296.20	300.81	-8.5%	1.6%	331.49	344.04	-4.5%	3.8
Eden Prairie - ISD 0272	1,942	228.54	223.37	-2.26%	-20.3%	250.96	265.09	-15.4%	5.6%	294.91	301.12	-8.4%			343.84	-4.5%	5 3.6
BELLE PLAINE ISD #716	289	230.65	230.78	0.05%	-17.6%	259.28	264.67	-15.5%	2.1%	294.45	301.34	-8.4%		ſ	343.86	-4.5%	
WACONIA IND SCHOOL DISTCORPORATE HE	510	232.75	232.87	0.05%	-16.9%	261.63	264.67	-15.5%	1.2%	294.45	301.34	-0.4%		1	343.66	-4.5%	
Mahtomedi School Dist No. 832	628	233.53	225.30	-3.53%	-19.6%	253.12	266.25	-15.0%	5.2%	296.20	300.81	-8.5%			344.04	-4.5%	
HASTINGS ISD #200	1,214	239.60	239.73	0.05%	-14.4%	269.34	264.67	-15.5%	-1.7%	294.45	301.34	-0.4%		332.07	343.86	-4.5%	
Chaska Indepen Schl Dist #112	1,140	240.15	231.68	-3.53%	-17.3%	260.30	266.25	-15.0%	2.3%	296.20	300.81	-8.5%	1.6%	331.49	344.04	-4.5%	3.8'

 $\langle \ddots \rangle$

Exhibit 20.4 Pool Transitional Rating Projection by Region All premiums are per member per month and adjusted to Prototype Plan 1 design.

Robbinsdale ISD #281 3,575 242.79 240.02 -11.4% -14.3% 269.66 269.86 -13.9% 0.1% 300.22 301.28 -8.4% 0.4% 332.01 344.37 -4.4 Anoka-Hennepin - ISD 0011 8,782 252.21 258.46 2.48% -7.7% 290.38 289.12 -7.7% -0.4% 321.65 301.28 -8.4% -6.3% 332.01 343.99 -4.5 ISD 196 ROSEMOUNTAPPLE VALLEY, EAGAN 5,659 253.89 254.02 0.05% -9.3% 285.39 288.03 -8.1% 0.9% 320.43 301.34 -8.4% -6.0% 332.07 343.86 -4.5 LAKEVILLE ISD #194 1,870 254.55 254.68 0.05% -9.1% 286.14 288.03 -8.1% 0.7% 320.43 301.34 -8.4% -6.0% 332.07 343.86 -4.5	3.6% 3.5% 3.5% 3.5%
ISD 196 ROSEMOUNTAPPLE VALLEY, EAGAN 5,659 253.89 254.02 0.05% 9.3% 285.39 288.03 8.1% 0.9% 320.43 301.34 8.4% 6.0% 332.07 343.86 4.5 LAKEVILLE ISD #194 1,870 254.55 254.68 0.05% 9.1% 286.14 288.03 8.1% 0.7% 320.43 301.34 8.4% 6.0% 332.07 343.86 4.5	3.5% 3.5% 3.5%
LAKEVILLE ISD #194 1,870 254.55 254.68 0.05% -9.1% 286.14 288.03 -8.1% 0.7% 320.43 301.34 -8.4% -6.0% 332.07 343.86 -4.5	3.5% 3.5%
	3.5%
ROCKFORD ISD #883 262 255.37 265.51 0.05% +8.8% 287.06 288.03 +8.1% 0.3% 320.43 301.34 +8.4% -6.0% 332.07 343.86 4.5	3 5%
NORTH ST PAUL, MAPLEWOOD, OAKDALE IS 3,491 257.40 257.53 0.05% -8.1% 289.34 288.03 -8.1% -0.5% 320.43 301.34 -8.4% -6.0% 332.07 343.86 -4.5	
NORWOOD/YOUNG AMERICAISD #108 283 264.35 264.49 0.05% -5.6% 297.15 288.03 -8.1% -3.1% 320.43 301.34 -8.4% -6.0% 332.07 343.86 -4.5	3.5%
BURNSVILLE ISD #191 3,342 265.86 266.01 0.05% -5.0% 298.86 288.03 -8.1% -3.6% 320.43 301.34 -8.4% -6.0% 332.07 343.86 -4.5	3.5%
Forest Lake - ISD 0831 1,488 266.17 260.15 -2.26% -7.1% 292.28 288.48 -7.9% -1.3% 320.93 301.12 -8.4% -6.2% 331.84 343.84 -4.5	3.6%
St Paul Public Schools 10,523 266.91 257.50 -3.53% -8.1% 289.30 289.74 -7.5% 0.2% 322.34 300.81 -8.5% -6.7% 331.49 344.04 -4.5	3.8%
St Francis Isd #15 1,165 269.55 260.04 -3.53% -7.2% 292.16 289.74 -7.5% -0.8% 322.34 300.81 -8.5% -6.7% 331.49 344.04 -4.5	3.8%
Intermediate District 287 762 272.89 263.27 -3.53% -6.0% 295.79 289.74 -7.5% -2.0% 322.34 300.81 -8.5% -6.7% 331.49 344.04 -4.5	3.8%
Northeast Metropolitan isd 916 895 273.25 263.62 -3.53% -5.9% 296.17 289.74 -7.5% -2.2% 322.34 300.61 -8.5% -6.7% 331.49 344.04 -4.5	3.8%
Centennial Sch District #12 1,077 281.75 271.82 -3.53% -3.0% 305.39 313.24 0.0% 2.6% 348.47 334.23 1.6% -4.1% 368.32 362.15 0.5	-1.7%
Westonka Public Sch. isd #277 495 283.13 273.15 -3.53% -2.5% 306.89 313.24 0.0% 2.1% 348.47 334.23 1.6% -4.1% 368.32 362.15 0.5	-1.7%
PRIOR LAKE IND SCHOOLDIST 907 283.32 283.47 0.05% 1.2% 318.48 311.38 -0.6% -2.2% 346.41 334.82 1.8% -3.3% 368.97 361.96 0.5	-1.9%
Osseo School District #279 2,551 284.49 274.46 -3.53% -2.0% 308.36 313.24 0.0% 1.6% 348.47 334.23 1.6% -4.1% 368.32 362.15 0.5	-1.7%
Wayzata 2,142 288.76 303.43 5.08% 8.3% 340.91 335.49 7.1% -1.6% 373.23 351.06 6.8% -5.9% 386.87 379.81 5.4	-1.8%
South Washington County School 3,060 288.81 278.63 -3.53% -0.5% 313.04 313.24 0.0% 0.1% 348.47 334.23 1.6% -4.1% 368.32 362.15 0.5	-1.7%
ROSEVILLE ISD #623 2,051 292.14 292.30 0.05% 4.3% 328.40 334.74 6.8% 1.9% 372.39 351.56 6.9% 5.6% 387.42 380.05 5.5	-1.9%
Minnetonka 1,492 302.55 317.93 5.08% 13.5% 357.19 358.90 14.5% 0.5% 399.27 367.78 11.9% -7.9% 405.29 379.81 5.4	-6.3%
Spring Lk Park School Dist 935 306.76 295.94 -3.53% 5.6% 332.49 336.73 7.5% 1.3% 374.61 350.94 6.7% -6.3% 386.74 380.26 5.6	-1.7%
Intermediate School Dist #917 199 308.64 297.76 -3.53% 6.3% 334.53 336.73 7.5% 0.7% 374.61 350.94 6.7% -6.3% 386.74 380.26 5.6	-1.7%
FRIDLEY ISD #14 661 310.01 310.18 0.05% 10.7% 348.49 334.74 6.8% -3.9% 372.39 351.56 6.9% -5.6% 387.42 380.05 5.5	-1.9%
Moundsview School Dist #621 2,875 310.76 299.81 -3.53% 7.0% 336.83 336.73 7.5% 0.0% 374.61 350.94 6.7% -6.3% 386.74 380.26 5.6	-1.7%
Hopkins 1,769 311.15 326.96 5.08% 16.7% 367.34 358.90 14.5% -2.3% 399.27 367.78 11.9% -7.9% 405.29 379.81 5.4	-6.3%
JORDAN PUBLIC SCHOOLS 217 311.86 312.03 0.05% 11.4% 350.57 358.09 14.3% 2.1% 398.37 368.30 12.0% -7.5% 405.87 380.05 5.5	-6.4%
SHAKOPEE ISD #720 753 312.49 312.66 0.05% 11.6% 351.27 358.09 14.3% 1.9% 398.37 368.30 12.0% -7.5% 405.87 380.05 5.5	-6.4%
Bloomington + ISD 0271 2,828 312.66 305.59 -2.26% 9.1% 343.33 335.26 7.0% -2.4% 372.97 351.31 6.8% -5.8% 387.15 380.03 5.5	-1.8%
ST ANTHONY - NEW BRIGHTONISD #282 353 312.76 312.93 0.05% 11.7% 351.67 358.09 14.3% 1.9% 398.37 368.30 12.0% -7.5% 405.87 380.05 5.5	-6.4%
Intermediate - ISD 0917 185 316.20 309.04 -2.26% 10.3% 347.21 335.26 7.0% -3.4% 372.97 351.31 6.8% -5.8% 387.15 380.03 5.5	-1.8%
FARMINGTON ISD 192 793 317.04 317.21 0.05% 13.2% 356.39 358.09 14.3% 0.5% 398.37 368.30 12.0% -7.5% 405.87 380.05 5.5	-6.4%
Edina ISD 0273 1,521 318.40 311.19 -2.26% 11.1% 349.63 335.26 7.0% -4.1% 372.97 351.31 6.8% -5.8% 387.15 380.03 5.5	-1.8%
SPECIAL SCH DIST #6ADMINISTRATIVE CEN 909 319.05 319.22 0.05% 14.0% 358.65 358.09 14.3% -0.2% 398.37 368.30 12.0% -7.5% 405.87 380.05 5.5	-6.4%
St Louis Park School District 1,334 320.37 309.08 -3.53% 10.3% 347.25 336.73 7.5% -3.0% 374.61 350.94 6.7% -6.3% 386.74 380.26 5.6	-1.7%
Minneepolis - ISD 0001-03 13,659 320.89 313.63 -2.26% 12.0% 352.37 358.65 14.4% 1.8% 398.99 368.04 11.9% -7.8% 405.58 380.03 5.5	-6.3%
COLUMBIA HEIGHTS ISD #13 660 335.37 335.54 0.05% 19.8% 376.98 358.09 14.3% -5.0% 398.37 368.30 12.0% -7.5% 405.87 380.05 5.5	-6.4%
Wayzala ISD 0284 30 341.20 333.48 -2.26% 19.0% 374.67 358.65 14.4% -4.3% 398.99 368.04 11.9% -7.8% 405.58 380.03 5.5	-6.3%
RICHFIELD ISD #280 955 346.48 346.67 0.05% 23.8% 389.48 358.09 14.3% -8.1% 398.37 368.30 12.0% -7.5% 405.87 380.05 5.5	-6.4%
Inver Grv Hts Sch Dist #199 831 346.60 334.38 -3.53% 19.4% 375.68 360.22 15.0% -4.1% 400.75 367.65 11.8% -8.3% 405.15 380.26 5.6°	-6.1%
Orono School Districi #278 423 355.89 343.34 -3.53% 22.6% 385.74 360.22 15.0% -6.6% 400.75 367.65 11.8% -8.3% 405.15 380.26 5.6%	-6.1%
Intermediate - ISD 0287 602 362.03 353.84 -2.26% 26.3% 397.54 358.65 14.4% -9.8% 398.99 368.04 11.9% -7.8% 405.58 380.03 5.5	-6.3%
Osseo Area - ISD 0279 2,273 362.38 354.18 -2.26% 26.4% 397.92 358.65 14.4% -9.9% 398.99 368.04 11.9% -7.6% 405.58 390.03 5.5	-6.3%
Brooklyn Center - ISD 0286 314 368.03 359.71 -2.26% 28.4% 404.13 358.65 14.4% -11.3% 398.99 368.04 11.9% -7.8% 405.58 380.03 5.5	-6.3%
West St. Paul Schools #197 1,035 378.21 364.87 -3.53% 30.3% 409.94 360.22 15.0% -12.1% 400.75 367.65 11.8% -8.3% 405.15 380.26 5.6°	-6.1%
Saint Paul ISD #625 939 414.61 409.88 -1.14% 46.3% 460.50 394.85 26.0% -14.3% 439.27 368.23 12.0% -16.2% 405.79 380.62 5.7'	-6.2%
RANDOLPH ISD #195 83 452.71 452.95 0.05% 61.7% 508.89 427.96 36.6% -15.9% 476.11 388.67 18.2% -18.4% 428.32 380.05 5.5%	-11.3%

	Region 5																
							Ye Ye	w2	· · ·		Ya	w3	1.1.1.1.1.1.1.1.1.1.1.1.1.1.1.1.1.1.1.	Year 4			
			Adj Average:			Adj Average:	Bracket Avg:			Premium Avg:	Bracket Avg:			Premium Avg:	Bracket Avg:		
			\$279.01			\$313.47	\$308.12			\$342.78	\$330.97			\$364.72	\$364.55		
	Avaraga	Proto	type Plan 1 Pres	nium	Pool Prem	Trended	Transition	Trans Prem	Trans Prem vs	Trended Yr 2	Transition	Trans Prem	Trans Prem vs	Trended Yr 3	Transition	Trans Prem	Trans Prem vs
District	Members	Curr. Struct.	Mand. Pool	Pool va Curr	Vs Reg'l Avg	Yr 1 Pool Prem	Bracket Prem	Vs Reg'l Avg	Trended Vr 1	Trans Prem	Bracket Prem	Vs Reg'i Avg	Trended Yr 2	Trans Prem	Bracket Prem	Vs Reg'l Avg	Tranded Yr 3
BENSON PUBLIC SCHOOL	234	\$ 174.89	\$ 174.98	0.05%	-37.3%	\$ 196.59	\$ 223.68	-27.4%	13.8%	\$ 248.84	\$ 274.84	-17.0%	10.4%	\$ 302.87	\$ 346.11	-5.1%	14.39
SLEEPY EYE ISD #84	129	212.93	213.04	0.05%	-23.6%	239.35	263.62	-14.4%	10.1%	293.28	296.29	-10.5%	1.0%	326.51	346.11	-5.1%	6.0%
LAKEVIEW ISD #2167	138	223.35	223.47	0.05%	-19.9%	251.06	263.62	-14.4%	5.0%	293.28	296.29	-10.5%	1.0%	326.51	346.11	-5.1%	6.09
REDWOOD FALLS ISD #2897	292	223.91	224.03	0.05%	-19.7%	251.69	263.62	-14.4%	4.7%	293.28	296.29	-10.5%	1.0%	326.51	346.11	-5.1%	6.09
MONTEVIDEO PUBLIC SCHOOLS	404	224.04	224.16	0.05%	-19.7%	251.85	263.62	-14.4%	4.7%	293.28	296.29	-10.5%	1.0%	326.51	346.11	-5.1%	6.09
RED ROCK CENTRALISD #2884	155	224.65	224.77	0.05%	-19.4%	252.53	263.62	-14.4%	4.4%	293.28	296.29	-10.5%	1.0%	326.51	346.11	-5.1%	6.0%
CEDAR MOUNTAIN ISD 2754	87	225.56	225.68	0.05%	-19.1%	253.55	263.62	-14.4%	4.0%	293.28	296.29	-10.5%	1.0%	326.51	346.11	-5.1%	6.0%
NEW PRAGUE ISD #721	672	226.66	226.78	0.05%	-18.7%	254.78	263.62	-14.4%	3.5%	293.28	296.29	-10.5%	1.0%	326.51	346.11	-5.1%	6.0%
WINDOM PUBLIC SCHOOL	243	227.03	227.15	0.05%	-18.6%	255.20	263.62	-14.4%	3.3%	293.28	296.29	-10.5%	1.0%	326.51	346.11	-5.1%	6.0%
LESTER PRAIRIEPUBLIC SCHOOL	104	229.31	229.43	0.05%	-17.8%	257.76	263.62	-14.4%	2.3%	293.28	296.29	-10.5%	1.0%	326.51	346.11	-5.1%	6.0%
LUVERNE INDEPENDENTSCHOOL DISTRICT	324	229.44	229.57	0.05%	-17.7%	257.92	263.62	-14.4%	2.2%	293.28	296.29	-10.5%	1.0%	326.51	346.11	-5.1%	6.05
CLEVELAND ISD #391	111	229.44	229.57	0.05%	-17.7%	257.92	263.62	-14.4%	2.2%	293.28	296.29	-10.5%	1.0%	326.51	346.11	-5.1%	6.0
LE CENTER ISD #392	219	231.00	231.12	0.05%	-17.2%	259.66	263.62	-14.4%	1.5%	293.28	296.29	-10.5%	1.0%	326.51	346.11	-5.1%	6.04

()

	Exhibit 20.4
Pool Transher B	Rating Projection by Region
	onth and adjusted to Prototype Plan 1 design.
_	

: :

					-												
WESTBROOK/WALNUT GROVEISD 2898	118	233.25	233.38	0.05%	-16.4%	262.20	263.62	-14.4%	0.5%	293.28	296.29	-10.5%	1.0%	326.51	346.11	-5.1%	6.0%
JANESVILLE-WALDORFPEMBERTON	200	233.29	233.42	0.05%	-16.3%	262.24	263.62	-14.4%	0.5%	293.28	296.29	-10.5%	1.0%	326.51	346.11	-5.1%	6.0%
HILLS BEAVER CREEKPUBLIC SCHOOL	59	234.63	234.76	0.05%	-15.9%	263,75	263.62	-14.4%	0.0%	293.28	296.29	-10.5%	1.0%	326.51	346.11	-5.1%	6.0%
HENDRICKS PUBLIC SCHOOL	44	235.03	235.16	0.05%	-15.7%	264.20	263.62	-14.4%	-0.2%	293.28	296.29	-10.5%	1.0%	326.51	346.11	-5.1%	6.0%
LAC QUI PARLEVALLEY HIGH SCHOOL	284	236.47	236.60	0.05%	-15.2%	265.82	263.62	-14.4%	-0.8%	293.28	296.29	-10.5%	1.0%	326.51	346.11	-5.1%	6.0%
McLeod West - ISD 2887	167	237.75	232.37	-2.26%	-16.7%	261.07	264.03	-14.3%	1.1%	293.73	296.08	-10.5%	0.8%	326.28	346.09	-5.1%	6.1%
BLUE EARTH AREA SCHOOLSISD #2860	334	239.82	239.94	0.05%	-14.0%	269.58	263.62	-14.4%	-2.2%	293.28	296.29	-10.5%	1.0%	326.51	346.11	-5.1%	6.0%
MOUNTAIN LAKE INDEPENDENTSCHOOL DIS	112	240.26	240.39	0.05%	-13.8%	270.07	263.62	-14.4%	-2.4%	293.28	296.29	-10.5%	1.0%	326.51	346.11	-5.1%	6.0% 6.0%
NICOLLET PUBLIC SCHOOL	68	242.80	242.93	0.05%	-12.9%	272.93	263.62	-14.4%	-3.4%	293.28	296.29	-10.5%	1.0% 1.0%	326.51	346.11	-5.1%	6.0%
CLINTON-GRACEVILLE-BEARDSLEY PUBLIC	183	243.93	244.07	0.05%	-12.5%	274.21	263.62	-14.4%	-3.9%	293.28	296.29	-10.5%	1.0%	326.51	346.11	-5.1%	6.0%
WASECA PUBLIC SCHOOL	808	244.35	244.48	0.05%	-12.4%	274.67	263.62	-14.4%	-4.0%	293.28	296.29 296.29	-10.5% -10.5%	1.0%	326.51 326.51	346.11 346.11	-5.1% -5.1%	6.0%
SIOUX VALLEY-BREWSTERROUND LAKE	76	245.33	245.46	0.05%	-12.0%	275.78	263.62	-14.4%	-4.4%	293.28	296.29	-10.5%	1.0%	326.51	346.11	-5.1%	6.0%
FULDA ISD #505	157	245.45	245.58	0.05%	-12.0%	275.91	263.62	-14.4%	-4.5%	293.28 293.28	296.29	-10.5%	1.0%	326.51	346.11	-5.1%	6.0%
NEW ULM PUBLIC SCHOOL	722	247.45	247.58	0.05%	-11.3%	278.16	263.62	-14.4%	-5.2%	255.20	312.75	-10.5%	-2.0%	344.65	346.11	-5.1%	0.4%
LYND PUBLIC SCHOOL	21	249.17	249.30	0.05%	-10.6%	280.09	286.88 286.88	-6.9% -6.9%	2.4% 2.0%	319.16	312.75	-5.5%	-2.0%	344.65	346.11	-5.1%	0.4%
BUTTERFIELD PUBLIC SCHOOL	66	250.31	250.45	0.05%	-10.2%	281,38			1.4%	319.16	312.75	-5.5%	-2.0%	344.65	346.11	-5.1%	0.4%
TRACY ISD 417	176	251.71	251.85	0.05% 0.05%	-9.7%	282.95 288.08	286.88	-6.9% -6.9%	-0.4%	319.16	312.75	-5.5%	-2.0%	344.65	346.11	-5.1%	0.4%
GFW PUBLIC SCHOOLS	217	256.28	256.41		-8.1%		286.88		-1.1%	319.16	312.75	-5.5%	-2.0%	344.65	346.11	-5.1%	0.4%
NEW LONDON-SPICER SCHOOLS	447	258.15	258.29	0.05%	-7.4%	290.19	286.88	-6.9%	-2.6%	319.16	312.75	-5.5%	-2.0%	344.65	346.11	-5.1%	0.4%
LAKE BENTON ISD #404	28	262.04	262.18	0.05%	-6.0%	294.56	286.88	-6.9%	-2.8%	319.16	312.75	-5.5%	-2.0%	344.65	346.11	-5.1%	0.4%
WATERVILLE-ELYSIANISD 395	246	262.54	262.68	0.05%	-5.9%	295.12	286.88	-6.9%	-3.2%	319.16	312.75	-5.5%	-2.0%	344.65	346.11	-5.1%	0.4%
RENVILLE CO WESTDIST #2890	214	263.77	263,91	0.05%	-5.4%	296.50 296.50	286.88 286.88	-6.9% -6.9%	-3.2%	319.16	312.75	-5.6%	-2.0%	344.65	346.11	-5.1%	0.4%
MARTIN COUNTY WEST SCHOOL	299	263.77	263.91 269.62	0.05% 0.05%	-5.4%	302.91	200.00	-0.5%	2.4%	345.03	329.21	-0.5%	-4.6%	362.79	364.33	-0.1%	0.4%
SPRINGFIELD SCHOOLSISD #85	163	269.47		0.05%	-3.4% -2.9%	304.31	310.14	0.7%	1.9%	345.03	329.21	-0.5%	-4.6%	362.79	364.33	-0.1%	0.4%
B.O.L.D ISD #2534	261	270.71	270.86	0.05%	-2.9%	307.14	310.14	0.7%	1.0%	345.03	329.21	-0.5%	-4.6%	362.79	364.33	-0.1%	0.4%
WABASSO SCHOOL DISTRICT	100	273.23	273.38 274.85	0.05%	-1.5%	308.80	310.14	0.7%	0.4%	345.03	329.21	-0.5%	-4.6%	362.79	364.33	-0.1%	0.4%
ST JAMES PUBLIC SCHOOL	396	274.70		0.05%	-0.9%	310.77	310.14	0.7%	-0.2%	345.03	329.21	-0.5%	-4.6%	362.79	364.33	-0.1%	0.4%
COMFREY PUBLIC SCHOOL	25 391	276.46 279.77	276.61 279.92	0.05%	0.3%	314,49	310.14	0.7%	-1.4%	345.03	329.21	-0.5%	-4.6%	362.79	364.33	-0.1%	0.4%
LITCHFIELD ISD 465	391	279.77	279.92	0.05%	0.5%	314,99	310.14	0.7%	-1.5%	345.03	329.21	-0.5%	-4.6%	362.79	364.33	-0.1%	0.4%
UNITED SOUTHCENTRAL SCHOOLS MADELIA PUBLIC SCHOOL	149	283.21	283.37	0.05%	1.6%	318.36	310.14	0.7%	-2.6%	345.03	329.21	-0.5%	-4.6%	362.79	364.33	-0.1%	0.4%
EDEN VALLEY WATKINS ISD	181	284.62	284.77	0.05%	2.1%	319.94	310.14	0.7%	-3.1%	345.03	329.21	-0.5%	-4.6%	362.79	364.33	-0.1%	0.4%
WORTHINGTON ISD #518	758	287.59	287.75	0.05%	3.1%	323.28	310.14	0.7%	-4.1%	345.03	329.21	-0.5%	-4.6%	362.79	364.33	-0.1%	0.4%
MILROY ISD #635	37	289.59	289.75	0.05%	3.8%	325.53	333.40	8.2%	2.4%	370.91	362.13	9.4%	-2.4%	399.07	382.55	4.9%	-4.1%
SIBLEY EAST SCHOOLS	316	293.38	293.54	0.05%	5.2%	329.79	333.40	8.2%	1.1%	370.91	362.13	9.4%	-2.4%	399.07	382.55	4.9%	-4.1%
TRUMAN ISD #458	73	293.70	293.86	0.05%	5.3%	330.15	333.40	8.2%	1.0%	370.91	362.13	9.4%	-2.4%	399.07	382.55	4.9%	-4.1%
JACKSON COUNTY CENTRALISD 2895	282	294.63	294.79	0.05%	5.7%	331.20	333.40	8.2%	0.7%	370.91	362.13	9.4%	-2.4%	399.07	382.55	4.9%	-4.1%
CANBY PUBLIC SCHOOL	143	295.60	295,76	0.05%	6.0%	332.29	333.40	8.2%	0.3%	370.91	362.13	9.4%	-2.4%	399.07	382.55	4.9%	-4.1%
MURRAY COUNTY CENTRALSCHOOL ISD #2	199	295.81	295.97	0.05%	6.1%	332.52	333.40	8.2%	0.3%	370.91	362.13	9.4%	-2.4%	399.07	382.55	4.9%	-4.1%
MARSHALL PUBLIC SCHOOL	561	296.30	296.46	0.05%	6.3%	333.07	333.40	8.2%	0.1%	370.91	362.13	9.4%	-2.4%	399.07	382.55	4.9%	-4.1%
DAWSON PUBLIC SCHOOL	127	298.42	298.58	0.05%	7.0%	335.45	333.40	8.2%	-0.6%	370.91	362.13	9.4%	-2.4%	399.07	382.55	4.9%	-4.1%
LE SUEUR-HENDERSON PUBLICSCHOOLS IS	399	302.95	303.11	0.05%	8.6%	340.55	333.40	8.2%	-2.1%	370.91	362.13	9.4%	-2.4%	399.07	382.55	4.9%	-4.1%
MANKATO ISD #77	1,321	303.36	303.52	0.05%	0.8%	341.00	333.40	8.2%	-2.2%	370.91	362.13	9.4%	-2.4%	399.07	382.55	4.9%	-4.1%
MONTGOMERY - LONSDALEPUBLIC SCHOOL	288	309.33	309,49	0.05%	10.9%	347.71	333.40	8.2%	-4.1%	370.91	362.13	9.4%	-2.4%	399.07	382.65	4.9%	-4.1%
LINCOLN HI ISD #403	73	310.66	310.83	0.05%	11.4%	349.21	356.66	15.8%	2.1%	396.79	362.13	9.4%	-8.7%	399.07	382.55	4.9%	-4.1%
KERKHOVEN, MURDOCKSUNBURG ISD #775	130	311.28	311.45	0.05%	11.6%	349.91	356.66	15.8%	1.9%	396.79	362.13	9.4%	-8.7%	399.07	382.55	4.9%	-4.1%
EDGERTON SCHOOL DISTRICT	87	313.52	313.69	0.05%	12.4%	352.43	356.66	15.8%	1.2%	396.79	362.13	9.4%	-8.7%	399.07	382.55	4.9%	-4.1%
GLENCOE-SILVER LAKEPUBLIC SCHOOL	384	315.51	315.68	0.05%	13.1%	354.66	356.66	15.6%	0.6%	396.79	362.13	9.4%	-8.7%	399.07	382.55	4.9%	-4.1% -4.1%
WILLMAR PUBLIC SCHOOLCENTRAL OFFICE	1,110	317.50	317.67	0.05%	13.9%	356.90	356.66	15.8%	-0.1%	396.79	362.13	9.4%	-8.7%	399.07	382.55	4.9%	-4.1%
MACCRAY SCHOOL	225	320.04	320,21	0.05%	14.8%	359.76	356.66	15.8%	-0.9%	396.79	362.13	9.4% 9.4%	-8.7% -8.7%	399.07 399.07	382.55 382.55	4.9% 4.9%	-4.1%
LAKE CRYSTAL WELLCOMEMEMORIAL ARE/	162	321.40	321.57	0.05%	15.3%	361.28	356.66	15.8%	-1.3%	396.79	362.13	9.4%	-8.7%	399.07	382.55	4.9%	-4.1%
ST PETER PUBLIC SCHOOL	569	322.60	322.77	0.05%	15.7%	362.63	356.66	15.8%	-1.6%	396.79 296 70	362.13 362.13	9.4% 9.4%	-8.7%	399.07	382.55	4.9%	-4.1%-
ACGC PUBLIC SCHOOL #2396DISTRICT OFFI	212	324.73	324.90	0.05%	16.4%	365.03	356.66	15.8%	-2.3%	396.79	362.13	9.4% 9.4%	-8.7%	399.07	382.55	4.9%	-4.1%
YELLOW MEDICINE EASTISD #2190	231	327.72 330.83	327.90 331.00	0.05% 0.05%	17.5% 18.6%	368.39 371.88	356.66 356.66	15.8%	-3.2% -4.1%	396.79 396.79	362.13	9.4%	-8.7%	399.07	382.55	4.9%	-4.1%
ELLSWORTH PUBLIC SCHOOL	12			0.05%		371.88 382.29	356.66 356.66	15.8% 15.8%	-4.1%	396.79 396.79	362.13	9.4% 9.4%	-8.7%	399.07	382.55	4,9%	-4.1%
MAPLE RIVER SCHOOLDISTRICT #2135	169 394	340.0B 349.29	340.26 357.93	2.48%	22.0% 28.3%	402.14	356.66	15.8%	-11.0%	398.29	362.07	9.4%	-9.1%	399.00	382.69	5.0%	-4.1%
Hutchinson - ISD 0423	394 59		358.58	2.48%	28.3%	402.14	356.66	15.8%	-11.0%	396.79	362.13	9.4%	-8.7%	399.07	382.55	4.9%	-4.1%
GRANADA HUNTLEYEAST CHAIN ISD #2536 FAIRMONT AREASCHOOL DISTRICT	59 437	358.39 377.86	358.56	0.05%	35.5%	402.87 424.75	356.66	15.9%	-15.9%	397.39	362.13	9.4%	-8.9%	399.07	382.55	4.9%	-4.1%
ORTONVILLE ISD #62	43/	472.27	472.52	0.05%	69.4%	530.88	446.45	44.9%	-15.9%	496.68	405.47	22.5%	-18.4%	446.82	362.55	4.9%	-14.4%
ST CLAIR SCHOOLS ISD #75	37	624.69	625.02	0.05%	124.0%	702.21	590.54	91.7%	-15.9%	656.98	536.33	62.0%	-18.4%	591.03	501.83	37.7%	-15.1%
	37	06.1.00		4.00 M			000.04										

		Region 6						
		Year 2			Year 8		Year 4	
Adj Average;	Adj Average:	Bracket Avg:		Premium Avg:	Bracket Avg:	Premium A	vg: Bracket Avg:	
\$307.23	\$345.18	\$341.62		\$380.05	\$368.79	\$406.41	\$410.85	
Average Prototype Plan 1 Premium Pool Prem	Trended	Transition Trans Prem	Trans Prem ve	Trended Yr 2	Transition Trans Prem Trans	Prem vs Tranded Yr	r 3 Transition Trans Prem Tran	is Prem vs

 $e^{q^{\mu}(z_{m})} \sim_{i}$

Exhibit 20.4 Pool Transitional Rating Projection by Region All premiums are per member per month and adjusted to Prototype Plan 1 design.

District	Members	Curr. Struct.	Mand. Pool	Pool vs Curr	Vs Reg'l Avg	Yr 1 Pool Prem	Bracket Prem	Vs Reg'i Avg	Trended Yr 1	Trans Prem	Bracket Prem	Va Reg'i Avg	Trended Yr 2	Trans Prem	Brackst Prem	Vs Reg'i Avg	Trended Yr 3
Root River Education District	12	\$ 197.09	\$ 190.14	-3.53%	-38.1%	\$ 213.62	\$ 244.50	-28.4%	14.5%	\$ 272.01	\$ 299.90	-18.7%	10.3%	\$ 330.49	\$ 378.16	-8.0%	14.4%
RUSHFORD PETERSONISD #239	235	202.88	202.99	0.05%	-33.9%	228.05	259.48	-24.0%	13.8%	288.67	318.83	-13.5%	10.4%	351.35	377.96	-8.0%	7.6%
LEWISTON ISD #857	211	214.29	214.40	0.05%	-30.2%	240.88	274.07	-19.8%	13.8%	304.90	328.51	-10.9%	7.7%	362.02	397.85	-3.2%	9.9%
DOVER-EYOTAPUBLIC SCHOOL	145	216.70	216.82	0.05%	-29.4%	243.60	277.16	-18.9%	13.8%	308.34	328.51	-10.9%	6.5%	362.02	397.85	-3.2%	9.9%
GLENVILLE-EMMONS SCHOOLSISD #2886	140	228.81	228.93	0.05%	-25.5%	257.20	290.29	-15.0%	12.9%	322.94	328.51	-10.9%	1.7%	362.02	397.85	-3.2%	9.9%
SPRING GROVEPUBLIC SCHOOL	103	243.18	243.31	0.05%	-20.8%	273.36	290.29	-15.0%	6.2%	322.94	328.51	-10.9%	1.7%	362.02	397.85	-3.2%	9.9%
NORTHFIELD PUBLIC SCHOOL	908	249.26	249.39	0.05%	-18.8%	280.19	290.29	-15.0%	3.6%	322.94	328.51	-10.9%	1.7%	362.02	397.85	-3.2%	9.9%
WABASHA-KELLOGG ISD #811	220	251.19	251.32	0.05%	-18.2%	282.36	290.29	-15.0%	2.8%	322.94	328.51	-10.9%	1.7%	362.02	397.85	-3.2%	9.9%
OWATONNA PUBLIC SCHOOL	1,340	256.58	250.92	-2.21%	-18.3%	281.91	291.40	-14.7%	3.4%	324.18	328.47	-10.9%	1.3%	361.97	398.03	-3.1%	10.0%
LAKE CITY ISD #813	291	263.88	264.02	0.05%	-14.1%	296.63	290.29	-15.0%	-2.1%	322.94	328.51	-10.9%	1.7%	362.02	397.85	-3.2%	9.9%
Goodhue	109	269.48	236.38	-12.28%	-23.1%	265.57	316.16	-7.5%	19.1%	351.73	329.30	-10.7%	-6.4%	362.89	395.56	-3.7%	9.0%
CANNON FALLS ISD #252	361	269.90	270.04	0.05%	-12.1%	303.39	290.29	-15.0%	-4.3%	322.94	328.51	-10.9%	1.7%	362.02	397.85	-3.2%	9.9%
GRAND MEADOW ISD #495	98	271.92	272.07	0.05%	-11.4%	305.67	290.29	-15.0%	-5.0%	322.94	328.51	-10.9%	1.7%	362.02	397.85	-3.2%	9.9%
LEROY OSTRANDERPUBLIC SCHOOL	110	272.37	272.52	0.05%	-11.3%	306.18	290.29	-15.0%	-5.2%	322.94	328.51	-10.9%	1.7%	362.02	397.85	-3.2%	9.9%
MEDFORD ISD #763	110	279.59	279.74	0.05%	-8.9%	314.29	315.90	-7.5%	0.5%	351.44	328.51	-10.9%	-6.5%	362.02	397.85	-3.2%	9.9%
SOUTHLAND ISD #500	110	288.13	288.28	0.05%	-6.2%	323.88	315.90	-7.5%	-2.5%	351.44	328.51	-10.9%	-6.5%	362.02	397.85	-3.2%	9.9%
Austin	1,099	294.28	313.54	6.55%	2.1%	352.27	341.89	0.1%	-2.9%	380.35	364.15	-1.3%	-4.3%	401.29	417.16	1.5%	4.0%
MABEL CANTON ISD #238	98	304.02	304.18	0.05%	-1.0%	341.75	341.51	0.0%	-0.1%	379.93	365.01	-1.0%	-3.9%	402.24	417.75	1.7%	3.9%
FILLMORE CENTRAL SCHOOLS	164	304.48	304.64	0.05%	-0.8%	342.26	341.51	0.0%	-0.2%	379.93	365.01	-1.0%	-3.9%	402.24	417.75	1.7%	3.9%
Rochester	3,281	305.48	325.48	6.55%	5.9%	365.67	367.53	7.6%	0.5%	408.88	400.56	8.6%	-2.0%	441.42	417.16	1.5%	-5.5%
PLAINVIEW ISD #810	185	307.26	307.42	0.05%	0.1%	345.39	341.51	0.0%	-1.1%	379.93	365.01	-1.0%	-3.9%	402.24	417.75	1.7%	3.9%
LA CRESCENT/HOKAH ISD	377	312.35	312.52	0.05%	1.7%	351.12	341.51	0.0%	-2.7%	379.93	365.01	-1.0%	-3.9%	402.24	417.75	1.7%	3.9%
WINONA ISD #861	927	314.96	315.13	0.05%	2.6%	354.05	341.51	0.0%	-3.5%	379.93	365.01	-1.0%	-3.9%	402.24	417.75	1.7%	3.9%
ZUMBROTA-MAZEPPA ISD	230	318.92	319.09	0.05%	3.9%	358.50	367.13	7.5%	2.4%	408.43	383.26	3.9%	-6.2%	422.35	417.75	1.7%	-1.1%
ALDEN ISD #242	43	319.32	319.49	0.05%	4.0%	358.95	367.13	7.5%	2.3%	408.43	383.26	3.9%	-6.2%	422.35	417.75	1.7%	-1.1%
LYLE ISD	58	319.37	319.54	0.05%	4.0%	359.00	367.13	7.5%	2.3%	408.43	383.26	3.9%	-6.2%	422.35	417.75	1.7%	-1.1%
FARIBAULT ISD #656	889	328.77	328.95	0.05%	7.1%	369.57	367.13	7.5%	-0.7%	408.43	383.26	3.9%	-6.2%	422.35	417.75	1.7%	-1.1%
Red Wing	798	341.48	363.83	6.55%	18.4%	408.76	393.17	15.1%	-3.8%	437.41	400.56	8.6%	-8.4%	441.42	417.16	1.5%	-5.5%
KINGSLAND PUBLIC SCHOOLS	196	347.90	348.08	0.05%	13.3%	391.07	392.74	15.0%	0.4%	436.92	401.51	8.9%	-8.1%	442.46	417.75	1.7%	-5.6%
BLOOMING PRAIRIEPUBLIC SCHOOL	209	350.95	351.13	0.05%	14.3%	394.50	392.74	15.0%	-0.4%	436.92	401.51	8.9%	-8.1%	442.46	417.75	1.7%	-5.6%
CHOSEN VALLEYPUBLIC SCHOOL	97	373.43	373.63	0.05%	21.6%	419.78	392.74	15.0%	-6.4%	436.92	401.51	8.9%	-8.1%	442.46	417.75	1.7%	-5.6%
ALBERT LEA ISD	791	401.17	401.39	0.05%	30.6%	450.96	392.74	15.0%	-12.9%	436.92	401.51	8.9%	-8.1%	442.46	417.75	1.7%	-5.6%
Caledonia	191	467.41	414.81	-11.25%	35.0%	466.04	398.35	16.6%	-14.5%	443.16	401.34	8.8%	-9.4%	442.27	418.15	1.8%	-5.5%

(

CAPITOLA/ert!

Statewide Health Insurance

A smart way to protect health care coverage for educators and their families

Education Minnesota is working in the interest of its members to create a long-term solution to the current health care crisis. This plan will save <u>millions of dollars</u>, which will help ease the financial crunch for our school districts.

Call or e-mail your local legislator and tell them statewide health insurance is smart public policy that will:

- Help contain skyrocketing health care costs;
- <u>Minimize</u> the impact of catastrophic medical claims for school districts through a 200,000-person risk pool;
- Make it more feasible for school districts to offer fair and ongoing health care coverage to employees ?

Contact information for legislators can be found in the Policy/Politics section of Education Minnesota On-Line Community. www.educationminnesota.org

Govern 6. Arassroots Advocate Program

Education Minnesota Government Relations Department 651-227-9541 | 800-652-9073 FAX 651-292-4815 41 Sherburne Avenue, St. Paul, MN 55103-2196 www.educationminnesota.org

Jan Alswager, *Manager* Cheryl Furrer, *Legislative Action Specialist* Lisa Nentl-Bloom, *Organizing Specialist*

Brandon Rettke, Political Action Specialist Jay Armstrong, Political Organizing Specialist



WHERE IN THE BILL 3

Hopkins School District

Human Resources

To: Senate Committee Members

From: Nik Lightfoot, Ed. D. Human Resources Administrator

Date: March 17, 2005

Re: Hopkins Health Insurance Experience

Over the past years, the Hopkins School District has taken the initiative to provide employees with a health insurance plan that provides strong coverage and minimizes the dramatic premium increases experienced by other private and public agencies.

Through a series of partnerships, negotiations, plan changes, and education, Hopkins experienced a 7.5% increase in premiums for the 2003-2004 school year, a 0% increase in premiums for the 2004-2005 school year, and a 0% increase for the 2005-2006 school year. In comparison, market rate increases were near a 10% local and 18% national trend.

Steps the Hopkins District has taken to manage the premium increase include:

- Moving to a self-insured plan from a fully insured plan (the local administration of the plan is handled through an insurance committee that is comprised of union stewards and district benefit, human resources, and business services administrators).
- Adopting a high deductible plan design (The employee was responsible for the first \$1,500.00-2,500 of medical costs from their own pocket which was off-set by a negotiated VEBA, voluntary employee benefit account, HRA of \$750.00).
- Negotiating with local bargaining units and creating a partnership that would minimize the employee out-of-pocket risk associated with high deductible plans (The VEBA amounts are determined at the bargaining table).
- Educating employees about the use of Flexible spending dollars, VEBA dollars, and the ability to grow VEBA accounts through managing health care decisions employees make.
- Monitoring the administrative, claim, and pharmacy costs associated with the self-insurance fund.

- Partnering with our insurance broker, CBIZ, and health educators, Health Providers Network, to provide employees with educational experiences that train them on the health benefits covered under the plans and the information needed to make wise health care choices in the present market.
- Conducting Health Risk Assessments to determine educational materials and promotional programs that target the population's health risks and form a preventative measure that ultimately will help reduce claims and rehabilitation expenses.

Results of the Hopkins plan include:

- Low premium increases.
- A significant migration of employees to the high deductible plan (The plan began in 2001 and as of this month, we have 74% of the members on the high deductible plan).
- VEBA accounts that continue to grow (We now have over 70% of the high deductible participants who have VEBA balances higher than their maximum outof-pocket expenses in a given year).
- A healthy VEBA total that allows the employer to reduce administrative costs by using the interest earned from the VEBA account to pay administrative expenses.
- More consumer driven options are entering into the insurance committee discussions (This month the committee is looking at how to better inform members about therapy class pharmacy products that could cut claims another 100,000 a year).
- Wellness initiatives with partners in the District and outside of the District that can serve as an additional preventative measure.
- A healthy self-insurance reserve account that allows Hopkins to maintain low premium increases (this fund balance continues to maintain itself and even grow).
- A sense of satisfaction between labor and management that together we have created a vehicle to address a concern that other organizations have yet to address.
- A sense of pride in the ability to place dollars in other areas and not have to absorb 10 to 20% increases in health insurance premiums or pass this cost along to employees.

Losses likely to occur if we are forced to move to a state mandated plan

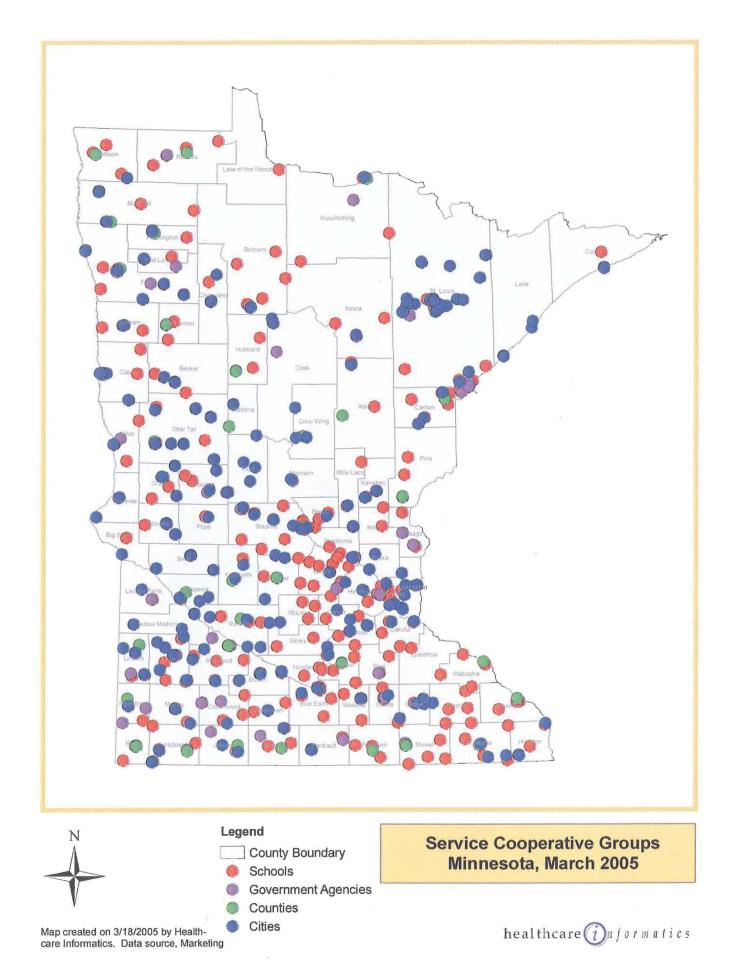
- More restrictive options at the bargaining table.
- Inability to have a direct benefit for wellness activities (There is no incentive to participate in wellness activities if it has no impact on local heath care premiums or out of pocket expenses).
- Loss of creative plan designs that are better designed to the local population's need rather than the aggregate of the whole.
- Increase in premium costs due to absorbing the risks associated with those groups who have not established efforts to minimize claims.

- No control over the resources the employer places into health care—Presently, we have a collective group determining how to best use the reserve dollars to target the needs of the District and best deliver services with reserve dollars and wellness purchases.
- Possible loss of VEBA plans.
- Total cost of a fully insured plan would increase Hopkins premiums
- Administrative costs would increase as the ability to negotiate those costs as reserves increase would no longer be a possibility.
- Loss of employee ownership in the District plan.


With careful and cooperative planning, the Hopkins efforts have created a good model. The model allows for a successful program and brings the employer and employee units into a cooperative effort to manage, administrate, and support employee benefits. Employees who receive the benefits become consumers in a process that allows them to take ownership of their health care decisions. It also places them in an opportune position to learn more about reducing risks to financially benefit themselves and their dependents.

A mandatory state-wide program will impact Districts that have taken the initiative to manage health care costs by placing the burden on their reserves to buy down the increase in premium that self-insured Districts have been able to manage by having built reserves over time. This action takes the success of those who have managed the system well and asks them to bear an unfair burden of supporting a larger population that has not managed to stay on top of this issue. It also deprives local organizations of the ability gain control of a locally developed plan that meets member needs.

The Hopkins plan proves that with planning and collaboration there are other models to consider before rushing to a mandatory system that asks those who are successful to bear the burden for those who have not been. I would request that legislative members consider the impact to successful programs if this bill becomes law. An ability for Districts to opt out of the plan would help establish a provision that would cause successful districts such as Hopkins no harm.



Reach for the Stars 2004-2005 Catalogue of Programs and Activities



Center for Academic Excellence

a catalyst for educational excellence . . .second to none

The Center for Academic Excellence supports and recognizes high levels of academic achievement for all students.

- Challenging students to stretch, achieve and innovate.
- Supporting schools to learn, to improve, and to achieve results.
- Enabling K-12 policy and business leaders to support high expectations for school and student achievement.

Reach for the Stars was printed by Lifetouch and distributed with partnership by the Minnesota Service Cooperatives, MESPA, MSBA, the Department of Education, and others.

Center for Academic Excellence 1610 Commerce Drive North Mankato, MN 56003 *Phone:* 763-807-4628 or 507-389-2461 *Email:* cae@mncae.org *Website:* www.mncae.org



Academic League Council

Arlene Bush Janet Cardle Robert Cavanna Doug Deragisch William Dunn Wayne Haapoja Elaine Hagen Mark Koenig Orville Lindquist Peter Noll Carmen Peters Patrick Pribyl Dave Stead Beverly Sullivan

Strategic Partners

AMSD Minnesota Council for Quality MASSP MN Department of Education MN Service Cooperatives MN School Boards Assoc. MN Elem. School Principals Assoc. South Central Service Cooperative TIES

Board of Directors MAEF

Jennifer Anderson Jim Bartholomew Debra L. Bowers, Ph.D. Christopher Burns Arlene Bush Jane Chronister Linda Garrett-Johnson Harvey Hietala Susan Holderness Jory Isakson Mary Mackbee Kathleen Maloney Lynette Olson Dr. Gary Schnellert **Beverly Sullivan Emily Acosta Thompson** Dr. Mary Ann Nelson

Center for Academic Excellence

1667 Snelling Avenue North • St. Paul, MN 55108 612.999.7341 • Fax: 651.999.7342 • maef@mnaef.org • www.mnaef.org

Dear Colleagues,

Reach for the Stars is your guide to academic enrichment programs and activities that will supplement classroom learning, and broaden or increase student performance. The catalog features information about three types of programs, available on a statewide basis in Minnesota, that complement classroom teaching and learning: Challenges and Competitions, Classroom Enrichment, and Awards and Recognitions. The programs cover a wide range of subject areas, and grade levels from kindergarten through adult. Whether embedded within your classroom curricula, or offered outside of the school day or week, these programs will help students discover and develop their interests, passions and talents, and help schools and communities support and integrate programs for students to stretch their abilities, learn new skills, and reach new heights in learning.

With about 100 active programs included in the catalog, we hope, and believe, that you will find one or more programs that will help your school or district, and your students and their parents, meet their expectations, and local, state or federal academic goals. Also, these are the types of programs and activities that will be reported as part of the latest version of the state Department of Education's report card on schools.

At the website for the Center for Academic Excellence and the Minnesota Academic Excellence Foundation, www.mnaef.org, *Reach for the Stars* will be periodically updated with new information sent to us by program providers and made available in popular electronic formats. Also, many of the program and activity providers in *Reach for the Stars* have websites where they will post their updated information, particularly their schedule of events.

The *Reach for the Stars* catalog is compiled by the staff of the Center for Academic Excellence, working in conjunction with the volunteer members of the Academic League Council and the Minnesota Academic Excellence Foundation (MAEF). Distribution is facilitated through an expanded partnership that includes several statewide and regional education organizations and associations (as noted elsewhere in this catalog). The printing of *Reach for the Stars*, and its distribution to our partnering organizations, is made possible through a generous contribution by *Lifetouch*. Preparation of the catalog, and its updates, is supported in part by the Affiliate Members of the Academic League Council. Finally, our thanks go to the hundreds of volunteers, organizations and program providers whose combined efforts result in tens of thousands of Minnesota students enjoying challenging, stimulating and entertaining academic enrichment opportunities!

Best wishes for a great academic year,

Dr. Les Martisko Executive Director

Vayne Haye


Wayne Hayes Vice President, Program Services

P.S.: We welcome comments and suggestions-let us know how we can be more helpful!

Table of Contents

Academic Decathlon	4	Minnesota Thinking Cap Quiz Bowl	14
Academic Triathlon Challenger/Cross Trainer	4	MN Business Professionals of America	15
Academic Triathlon Futures	4	MN Business Venture (MBV)	15
Academic Triathlon Venture	4	MN DECA	15
Achievement Awards in Writing	4	MN FCCLA	15
American Legion Auxiliary Girls State	5	MN FFA	16
American Legion Boys State	5	MN Future Problem Solving	16
American Mathematics Competitions-8	5	MN Junior HS Math League	16
American Mathematics Competitions-10 & 12	5	MN Mathematics League	16
Annual Kids Plus Conference	6	MN SC Cyber Knowledge	16
Christopher Columbus Awards	6	MN Scholastic Arts Exhibition	16
Civil War Preservation Trust Poster & Essay Contest	6	MN State Geographers Fair	17
Civil War Teacher Institute	6	MN State HS Mathematics League	17
Classroom Plus	6	MN Student Inventors Congress	17
Classroom Success! (formerly Classroom Quality)	7	Mock Trial Program	17
Close Up Study Programs	7	MSHSL 1-Act Play	17
Concordia Language Villages	, 7	MSHSL Debate	17
Continental Math League	7	MSHSL Music	18
Current Events Challenge	8	MSHSL Speech	18
Destination ImagiNation	8	MSHSL Visual Arts	18
Economics Challenge	8	National Current Events League	18
Federal Reserve Essay Contest	8	National Geographic Bee	18
Festival Quijote	9	National Geography Challenge	18
FIRST LEGO® League	9	National History Day in Minnesota	19
Gathering of Champions	9	National Language Arts League	19
Germanfest (Deutsches Fest)	9	National Science League	19
Global Food Challenge	10	National Social Studies League	19
Governor's Scholars	10	National Spanish Exam	20
ITCEP-Math Enrichment Summer Institute	10	Nobel Conference XL	20
ITCEP-Saturday Morning Math Enrichment Programs	10	Project Citizen	20
Jostens Renaissance	10	Promising Young Writers Program	20
Junior Engineering (JETS)	10	Scholars of Distinction in Applied Human Geography	20
Junior Science/Humanities Symposium (MAS)	11	Scholars of Distinction in Science	21
Kids Philosophy Slam	11	School Chess Association	21
Knowledge Bowl Competition – Jr. High	11	SkillsUSA Minnesota	21
Knowledge Bowl Competition – Sr. High	11	Stock Market Game	21
Knowledge Master Open	11	Super Mileage Challenge	22
Lettering for Excellence	12	TEAMS	22
LifeSmarts	12	Teens, Crime and the Community	22
MAS Science Bowl	12	The Humphrey Forum	22
MAS State Science Fair	12	Toshiba/NSTA ExploraVision Awards	22
Math Masters	12	U of M Talented Youth Math Program	22
Math Olympiads for Elementary & Middle Schools	12	U.S. National Chemistry Olympiad	23
MATHCOUNTS	12	U.S. Senate Youth program	23
Midwest Talent Search/MTS for Young Students (MTSY)	13	Walker Art Resource Centers	23
Mindworks	13	We the People	23 23
Minnesota Agriculture in the Classroom	13	WordMasters Challenge for Grades 3-8	23
Minnesota Junior Duck Stamp Program	13	WordMasters Challenge for Grades 9-12	23
Minnesota Junior Duck Stamp Program Minnesota Science Olympiad (HS)	14	YMCA Model United Nations	23 24
	14	YMCA Youth in Government	24 24
Minnesota Science Olympiad (JHS)	14		24

Reach for the Stars Academic League Challenges, Awards, and Enrichment Activities



■ Academic Decathlon Program category: Challenges & Competitions Grades 9 -12 A national scholastic competition designed to stimulate intellectual

growth and encourage greater respect for knowledge. The format includes students with A, B and C grade-point averages competing in ten curricular areas. Competitions range from local scrimmages to national contests. Academic skills: Recall, problem-solving, critical thinking. Program provider: South Central Service Cooperative Contact information

Website: http://www.mnscsc.org/student_outreach/mnad/ad.html E-mail: wkn@frontiernet.net

Telephone: (507) 389-1076 or (952) 873-3052 *Fax:* (507) 389-1772

Mailing address:

Wanda Nielsen South Central Service Cooperative 1610 Commerce Dr. North Mankato, Minnesota 56003

Academic Triathlon Challenger/Cross Trainer

Program category: Challenges & Competitions Grades 5–6, Challenger Division; Grades 7–8, Cross–Trainer Division.

Five-member teams compete in three round robins, plus Regional and State Tournaments, during which they participate in three separate contests: They write and perform a play; they face other teams in a fast-paced, buzzerdriven contest of academic knowledge; and they face at least three, 10-minute creative problem-solving challenges. Combined point total of the three events determines the winner. Samples of the challenges are available on the web or by mail. Registration form available online.

Academic skills: Problem-solving, creative dramatics, cooperation.

Fees and deadlines: \$225 for first team; \$195 additional teams. Contact information

Website: www.academictriathlon.org

E-mail: HomeofUSAT@aol.com

Telephone: (952) 934-1438 *Fax:* (952) 934-1438

Mailing address:

Peggy Sheldon P.O. Box 1765 Minnetonka, Minnesota 55345

Academic Triathlon Futures

Program category: Challenges & Competitions Grades 3–4

Self-contained, reusable kits for classroom enrichment or after-school use. Two sets of challenges per order. \$59.95 for sets 1&2; \$49.95 for sets 3&4. Academic skills: Problem-solving, creative dramatics, cooperation.

Contact information

Website: www.academictriathlon.org

E-mail: HomeofUSAT@aol.com

 Telephone: (952) 934-1438
 Fax: (952) 934-1438

 Mailing address:
 Peggy Sheldon

 P.O. Box 1765
 Minnetonka, Minnesota 55345

Academic Triathlon Venture

Program category: Challenges & Competitions Grades 9–12

The Venture Division is not available at this time. Academic skills: Problem-solving, creative dramatics, cooperation.

Contact information

 Website:
 www.academictriathlon.org

 E-mail:
 HomeofUSAT@aol.com

 Telephone:
 (952)
 934-1438

 Mailing address:
 Peggy Sheldon

 PO. Box 1765
 Minnetonka, Minnesota 55345

Achievement Awards in Writing

Program category: Awards & Recognitions Grade 11

Academic skills: Writing, creativity, critical thinking. Contact information

Website: www.ncte.org/about/awards/student/aa *E-mail:* aa@ncte.org

Telephone: (217) 278-3634

Mailing address: Mill 1111

Millie Davis 1111 W. Kenyon Road Urbana, Illinois 61801



American Legion Auxiliary Girls State

Program categories: Conferences & Institutes, Leadership Development

Grade 11

The program is a practical application of Americanism and good citizenship. The purpose is to provide citizenship training for young women to afford an opportunity to live together as self-governing citizens; and to inform about the duties, privileges, rights, and responsibilities of American lizenship.

Academic skills: Cooperation, problem-solving, critical thinking. Program provider: American Legion Auxiliary

Fees and deadlines: Fees paid by American Legion Auxiliary Units (local chapters).

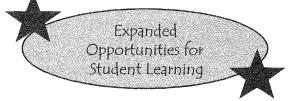
Contact information

Website: http://www.legion-aux.org/programs/docs/gstate/gstate. html

E-mail: deptoffice@mnala.org

Telephone: (651) 224-7634Fax: (651) 224-5243Mailing address:Eleanor JohnsonState Veterans Service Building

20 W. 12th St. St. Paul, Minnesota 55155



American Legion Boys State

Program categories: Conferences & Institutes, Leadership Development

Grade 11

(-)

Legion Boys State is a practical training program in local and state government in which selected boys participate in actual learning experiences. We attempt to (1) illustrate to the boys the principles of representative form of government, (2) arouse an enduring interest in governmental affairs.

Academic skills: Critical thinking, creativity. Program provider: American Legion Boys State

Fees and deadlines: Fees and transportation paid by sponsoring American Legion Post. Applications accepted on first-come, firstserved basis.

Contact information

E-mail: http://www.mnboysstate.org/html/information.html *E-mail:* information@mnboysstate.org *Telephone:* (651) 291-1800

Mailing address: State Veterans Service Building 20 West 12th St., Room 300A St. Paul, Minnesota 55155

American Mathematics Competitions–8 (AMC–8)

Program category: Challenges & Competitions Grades 6–8

The AMC 8 is a 25-question, 40-minute multiple choice examination in junior high school (middle school) mathematics designed to promote the development and enhancement of mathematics problem-solving skills. The examination provides an opportunity to apply the concepts taught at the junior high level to problems which not only range from easy to difficult but also cover a wide range of applications. Many problems are designed to challenge students and to offer problem-solving experiences beyond those provided in most junior high school mathematics classes. Calculators are allowed.

Academic skills: Problem-solving.

Program provider: American Mathematics Competitions Fees and deadlines: R=\$25, E=\$10 per 10 students. Contact information

Website: www.unl.edu/amc

E-mail: amcinfo@unl.edu

Telephone: (402) 472-2257

Mailing address:

American Mathematics Competitions 1740 Vine St. Lincoln, Nebraska 68588-0658

American Mathematics Competitions–10&12 (AMC–10 & AMC–12)

Program category: Challenges & Competitions AMC-10: Grades 9-10; AMC-12: 11-12 These exams are 25-question, 75-minute examinations covering high school mathematics, excluding calculus for the AMC 12 exams and subject matter considered normal for 9th and 10th grades for the AMC-10 exams. There are national, state and local awards for high-scoring students. Academic skills: Problem-solving. Program provider: Macalester College Fees and deadlines: Registration by 12/15, \$32; by 1/10, \$42; by 1/25 \$52. Exams are on Feb. 1 and Feb. 16. **Contact** information Website: www.unl.edu/amc E-mail: mathleague@macalester.edu Telephone: (651) 696-6475 Fax: (651) 696-6492 Mailing address: **Cristine Scarlett** Macalester College

1600 Grand Ave. St. Paul, Minnesota 55105

KEY

Affiliate Member E - Events(s), IE - International Event LE - Local Event, NE - National Event R - Registration, RE - Regional Event SE - State

Annual Kids Plus Conference

Program category: Conferences & Institutes Program provider: Northland Foundation Contact information Website: http://www.northlandfdn.org/kidsplus.html E-mail: lynn@northlandfdn.org Telephone: (218) 723-4040 Mailing address: Lynn Haglin

Lynn Haglin Northland Foundation 202 W. Superior St., Suite 610 Duluth, Minnesota 55802

Christopher Columbus Awards

(formerly Bayer/NSF Community Innovation) *Program category: Challenges & Competitions* Grades 6–8

Thanks to the Christopher Columbus Fellowship Foundation, the eight finalist teams in the Christopher Columbus Awards will enjoy six days filled with excitement, fun, friends and discovery. That's what National Championship Week is all about. But for one team, it's something more. Awarded to the finalist team that best demonstrates its enterprising spirit and resourcefulness, the \$25,000 Columbus Foundation Community Grant will help the team turn its great concept into a feasible solution to its community problem. For that team, National Championship Week is just the first stop in a year-long adventure.

Program provider: Christopher Columbus Fellowship Foundation Contact information

Website: http://www.christophercolumbusawards.com/intro.htm; www.columbusfdn.org

E-mail: judithmscolumbus@cs.com

Telephone: (315) 258-0090Fax: (315) 258-0093Mailing address:Christopher Columbus Fellowship Found.

110 Genesee Street, Suite 390 Auburn, New York 13021

Civil War Preservation Trust Poster & Essay Contest

Program category: Challenges & Competitions Grades 4–12

Posters and essays that explain why Civil War battlefields should be preserved. Focus on preservation, heritage, and American history.

Academic skills: Social sciences, creativity. Program provider: Civil War Preservation Trust Fees and deadlines: No fees; entries by May 2005. **Contact information** *Website:* www.civilwar.org *E-mail:* jrosenberry@civilwar.org *Telephone:* (888) 606-1400 *Fax:* (888) 606-1416 *Mailing address:* Jennifer Rosenberry Civil War Preservation Trust 11 Public Square, Suite 200 Hagerstown, MD 21740

Civil War Teacher Institute

Program category: Conferences & Institutes Grades 3-College Teachers of students in K-12 learn hands-on, exciting methods to teach about the Civil War. Academic skills: Teacher training program. Program provider: Civil War Preservation Trust Fees and deadlines: No fee. R: June 2005; responsible for lodging. **Contact information** Website: www.civilwar.org E-mail: jrosenberry@civilwar.org Telephone: (888) 606-1400 Fax: (888) 606-1416 Mailing address: Jennifer Rosenberry **Civil War Preservation Trust** 11 Public Square, Suite 200

(

Hagerstown, MD 21740

Classroom Plus

Program category: Classroom Enrichment Grades 4–12; especially 9–12

Through BestPrep's Classroom Plus program, teachers expand learning opportunities for students by bringing business and education together. The program staff coordinates volunteer speakers and tours to supplement business and economics curricula. More than 700 speakers across Minnesota bring their expertise into the classroom to fit each teacher's individual needs, providing flexibility while accomplishing the teacher's objectives. Tours of metro area businesses are also coordinated.

Academic skills: Critical thinking. Curriculum: business, communication, economics. Program provider: BestPrep Fees and deadlines: Call for fees & schedule. Contact information Website: www.bestprep.org

E-mail: ejennings@bestprep.org

Telephone: (612) 337-5252

Mailing address: Beth

Beth Jennings BestPrep 400 N. 1st St., Suite 102 Minneapolis, Minnesota 55401



6

KEY Affiliate Member E - Events(s), IE - International Event F - Local Event NE - National Event

LE - Local Event, NE - National Event R - Registration, RE - Regional Event SE - State



Classroom Success!

(formerly Classroom Quality) Program category: Classroom Enrichment Grades 1–12 Program for students to learn and use

quality tools and other methods to become more engaged in their own learning and to work with their teachers to plan, solve problems, and evaluate classroom activities. Workshop iz vailable for teachers.

Program provider: Center for Academic Excellence Fees and deadlines: Call or e-mail for current fees and materials, or to schedule a workshop. Contact information

Website: www.mnaef.org *E-mail:* maef@mnaef.org

Telephone: (651) 999-7341

Mailing address:

Center for Academic Excellence 1667 Snelling Avenue North St. Paul, MN 55108-2131

Close Up Study Programs Program category: Classroom Enrichment Grades 6–12

Close Up offers intensive, week-long learning adventures in Washington, DC and Honolulu, HI for middle school and high school students. Teachers participate for free ith a minimum number of students. Many of Close Up's curriculum components meet or exceed state and national history and social studies standards. Academic skills: Critical thinking, creativity, cooperation,

American history and governmental studies.Program provider: Close Up FoundationCall for fees. R is rolling; program runs Nov. - June.Contact informationWebsite: www.closeup.orgE-mail: outreach@closeup.orgTelephone: (800) 256-7387Fax: (703) 706-3625Mailing address:Rachel Gilman44 Canal Center PlazaAlexandria, Virginia 22314



Close Up Study Program Participants on location in Washington, D.C.



Concordia Language Villages
Program category: Classroom Enrichment
Ages 7–18

The Villages are one-, two-, or four-week summer programs that immerse young people in another language and culture:

Chinese, Danish, English, Finnish, French, German, Italian, Japanese, Korean, Norwegian, Russian, Spanish, and Swedish. There are also three- and four-day academic year programs in French, German, and Spanish. Academic skills: World language proficiency, global citizenship, recall, problem-solving, critical thinking, creativity, cooperation. Program provider: Concordia Language Villages Fees and deadlines: Call for fees and dates. **Contact information** Website: www.ConcordiaLanguageVillages.org *E-mail:* clv@cord.edu Telephone: (800) 222-4750 Fax: (218) 299-3807 Mailing address: Alex Loehrer 901 S. Eighth St. Moorhead, Minnesota 56562



Continental Math League

Program category: Challenges & Competitions Grades 2–9

This program is designed both to maximize student opportunities to participate and to improve students' problem-solving skills. Students compete in their own schools with others at the same grade levels across the U.S. Activities can be held during regular class time. Math books also available.

Academic skills: Calculus, HS computer science contest. Problem-solving, critical thinking. Program provider: Continental Math League Fees and deadlines: Grades 2-3: \$65 per team, Grades 4-9: \$75 first team & \$65 additional teams. R: October 12, 2004. Contact information Website: www.continentalmathleague.hostrack.com E-mail: CMLeague@optonline.net Telephone: (631) 584-2016 Fax: (631) 584-6627 Mailing address: Joseph Quartararo CML P.O. Box 2196

St. James, New York 11780

Current Events Challenge

Program category: Challenges & Competitions Grades 5–12

For 32 weeks of the school year, teachers who subscribe go online and download the weekly edition that highlights the news, sports and entertainment from the week. Teachers also receive two comprehensive semester tests to be used to measure the effectiveness of the program and complete instructions on the recommended implementation.

Academic skills: Critical thinking skills, citizenship, geographic knowledge.

Fees and deadlines: \$50/yr for new subscribers; \$100/yr subsequent year. September-May.

Contact information

Website: www.currenteventschallenge.com *E-mail:* rja5558@traversenet.com

Telephone: (320) 563-8423 Mailing address: Russe

Russell Armstrong 6375 County Road 7 Wheaton, Minnesota 56296



Destination ImagiNation

Program category: Challenges & Competitions Grades K-College Destination ImagiNation is an

international program that teaches life skills and expands imaginations through team-based creative problem solving. Teams of five to seven students perform their solutions to one of five team challenges of a technical, scientific or artistic nature. Teams are also given an "instant" challenge at tournaments. Eight regional tournaments statewide. Academic skills: Problem-solving, critical thinking, creativity, cooperation, improvisation, research, teamwork. Program provider: Intermediate District 287 Fees and deadlines: For fee information, please check the Destination ImagiNation website. **Contact information** Website: www.mndi.org; www.destinationimagination.org E-mail: karen.karbo@int287.k12.mn.us Telephone: (763) 550-7212 Fax: (763) 550-7356 Mailing address: Karen Karbo Intermediate Dist. #287 1820 Xenium Lane

Plymouth, Minnesota 55441



Program category: Challenges & Competitions Grades 9–12

Students compete individually and as a team answering multiple-choice questions on microeconomics, macroeconomics, and international economics. After the third round of written tests (15 questions per topic), the top two teams compete head-to-head in a lightening "buzzer" round. The winning team advances to regional, state, and national competitions. Teams compete in three divisions: small school large school, and advanced placement. Location in a division is determined by the length and nature of the economics class in which students are enrolled.

Academic skills: Recall, problem-solving, critical thinking. Program Provider: Dept. of Applied Economics Fees and deadlines: No fee, but transportation to the competition site is required. Transportation is paid to regional and national competitions.

Contact information

Website: www.mcee.umn.edu

E-mail: jprouty@apec.umn.edu *Telephone:* (612) 625-3727

Mailing address:

Claudia Parliament Dept. of Applied Economics 1994 Buford Ave. St. Paul, Minnesota 55108-6040

Fax: (612) 625-3186

Federal Reserve Essay Contest

Program category: Challenges & Competitions Grades 11–12

The essay topic for this economic education contest provides an opportunity for teachers and students in the Ninth Federal Reserve District to study issues concerning economics, banking and the Federal Reserve.

Academic skills: Problem-solving, critical thinking, writing, creativity.

Program provider: Federal Reserve Bank of MN

Fees and deadlines: No fees. Essays and student entry forms due by March 18, 2005. RE: April 29, 2005.

Contact information

Mailing address:

Website: www.minneapolisfed.org/econed/essay

E-mail: Joseph.Mahon@mpls.frb.org

Telephone: (612) 204-5254 Fax: (612) 204-5273


Joseph Mahon Federal Reserve Bank - Mpls. P.O. Box 291 Minneapolis, Minnesota 55480-0291



"DImaginators" from Highland Catholic School in St. Paul, Middle Level competitiors in ViDI Adventure.

KEY

■Affiliate Member E - Events(s), IE - International Event LE - Local Event, NE - National Event R - Registration, RE - Regional Event SE - State



Past Federal Reserve Essay Contest competitors from Edina High School.

Gathering of Champions

Program category: Awards & Recognitions Grades K-12

An annual event to celebrate academic excellence and to honor outstanding K-

12 students as Academic All-Stars. The top two percent of students from Minnesota classrooms or schools, as selected by their teachers, academic coaches or school officials, are eligible for recognition.

Program provider: Center for Academic Excellence Fees and deadlines: No fees. Contact information Website: www.mnaef.org E-mail: maef@mnaef.org Telephone: (651) 999-7341

Mailing address:

Center for Academic Excellence 1667 Snelling Avenue North St. Paul, MN 55108-2131

Festival Quijote

Program category: Challenges & Competitions

Grades 9-12 Spanish students

Fees and deadlines: Registration is \$5.00 per student. Students who competed in the National Spanish Exam need not pay an additional fee to participate in this festival.

Contact information

E-mail: sherrie.jarama@district196.org *Telephone:* (651) 683-6969, ext. 8838 *Mailing address:* Sherrie Jarama

Eastview High School 6200 140th Street West Apple Valley, Minnesota 55124

FIRST LEGO® League

Program category: Challenges & Competitions Grades 4–9 (ages 9–14) FIRST LEGO® League (FLL) is a worldwide program for 9-14 year-old kids created through a partnership between

FIRST (For Inspiration and Recognition of Science and Technology) and the LEGO Company. FLL helps kids discover the fun in science and technology using real-world context and hands-on experimentation.

Academic skills: Problem-solving, critical thinking, creativity, cooperation.

Program provider: FIRST

Fees and deadlines: Please visit the website at http://www.usfirst. org .

Contact information Website: www.usfirst.org

E-mail: filteams@usfirst.org *Telephone:* (800) 871-8326 *Mailing address:* FIRST

rst.org -8326 Fax: (603) 666-3907 FIRST 200 Bedford St. Manchester, NH 03101



2003 Gathering of Champions at Camp Snoopy.

Germanfest (Deutsches Fest)

Program category: Challenges & CompetitionsGrades 9–12Academic skills: Knowledge of German culture, use of Germanlanguage.Contact informationTelephone: (507) 646-3233Fax: (507) 646-3732Mailing address:Paul SchonsGerman Dept., University of St. ThomasMail #4054, 2115 Summit Ave.St. Paul, Minnesota 55105

Global Food Challenge

Program category: Challenges & Competitions Grades 9-12

There are two curricula in which students can purse enter a challenge: "Basic Economics of World Food Markets" and "The Economics of Food Security: Policies to Address Famine, Hunger, and Malnutrition." There are guides for both the teacher and student to follow. The student selects the challenge activity and follows the student guide to create an entry. Awards are presented to first, second, and third places for each curriculum.

Academic Skills: Researching, problem-solving, critical thinking, writing.

Program Provider: Dept. of Applied Economics

Fees and deadlines: There are no fees. Workshops for teachers are held in the fall at no cost to provide training in each curriculum. Contact information

Website: www.mcee.umn.edu

E-mail: jprouty@apec.umn.edu

Telephone: (612) 625-3727 F

Mailing address:

-3727 Fax: (612) 625-3186 Claudia Parliament Dept. of Applied Economics

1994 Buford Ave. St. Paul, Minnesota 55108-6040

Governor's Scholars

Grades 11-12

The Governor's Scholars program currently is not available. The curriculum, for students in grades 11 & 12, is available to classroom teachers for a fee.


Academic skills: Leadership, critical thinking, creativity. Program provider: Center for Academic Excellence Contact information

Website: www.mnaef.org

E-mail: maef@mnaef.org

Telephone: (651) 999-7341

Mailing address: Center for Academic Excellence 1667 Snelling Avenue North St. Paul, MN 55108-2131



The U of MN's ITCEP-Saturday Morning Math Enrichment Programs puts innovative angles on mathematics.

ITCEP - Math Enrichment Summer Institute

Program category: Classroom Enrichment Grades 5–12

The Institute of Technology Center for Education Programs (ITCEP) offers enrichment programs for students entering grades 5-12 during the summer. These programs take students beyond the standard classroom curriculum and encourage them to explore mathematics and science from different perspectives.

Academic skills: Critical thinking, problem-solving. Fees and deadlines: For fees and calendar dates call ITCEP at (612) 625-2861 or check out the website.

Contact information

Website: http://www.itcep.umn.edu/summer/

E-mail: itcep@umn.edu

Telephone: (612) 625-2861Fax: (612) 625-0844Mailing address:Alexandra Janosek4 Vincent Hall, UM206 Church St. SEMinneapolis, Minnesota 55455

ITCEP - Saturday Morning Math Enrichment Programs

Program category: Classroom Enrichment Grades 3–12

The Institute of Technology Center for Educational Programs (ITCEP) offers enrichment programs for grades 3-12 during the school year. The primary objective of these programs is to offer innovative activities focused on a variety of mathematics topics that go beyond the classroom.

Academic skills: Critical thinking, problem-solving. Fees and deadlines: For fees and calendar dates call ITCEP at (612) 625-2861 or check out the website. **Contact information** *Website:* http://www.itcep.umn.edu/enrich/ *E-mail:* itcep@umn.edu *Telephone:* (612) 625-2861 *Fax:* (612) 625-0844 *Mailing address:* Alexandra Janosek 4 Vincent Hall, UM 206 Church St. SE Minneapolis, Minnesota 55455

Jostens Renaissance

Program category: Awards & RecognitionsGrades K–12Academic skills: Problem-solving, critical thinking, creativity,
demonstration performance.Program provider: Jostens RenaissanceContact informationWebsite: http://www.jostens.com/renaissance/index.aspTelephone: (800) 624-5534Mailing address:Jostens Renaissance5501 Norman Center Drive
Minneapolis, Minnesota 55437

Junior Engineering (JETS)

 Program category: Challenges & Competitions

 Contact information

 Website: www.jets.org

 E-mail: info@jets.org

 Telephone: (703) 548-5387
 Fax: (703) 548-0769

 Mailing address:
 Junior Engineering (JETS)

 1420 King Street, Suite 405

 Alexandria, Virginia 22314

(i)

Junior Science/Humanities Symposium (MAS)

Program category: Challenges & Competitions Grades 8–12

Poster and paper presentation of research of a particular science project or problem.

Academic skills: Problem-solving, critical thinking, creativity. Program provider: MN Academy of Science Contact information

Website: http://www.mnacadsci.org/Events/JSHS/jshsHome.asp E-mail: contact@mnacadsci.org

Telephone: (952) 545-6789 *Fax:* (952) 545-6336

Mailing address:

Tamara Hauser MN Academy of Science 10001 Wayzata Blvd., Suite 140 Minnetonka, Minnesota 55305

Kids Philosophy Slam

Program category: Challenges & Competitions Grades K–12

A philosophical competition designed to make philosophy and creative thinking accessible for kids of all ages and abilities. Students K-12 respond to a philosophical topic posed nationwide through artwork, poetry, music and essays. More than \$5,000 in prizes. Topic for Kids Philosophy Slam to be announced September 2004 at www.philosophyslam.org. Academic skills: Creativity, critical thinking.

Fees and deadlines: R: September 1, 2004 - February 8, 2005; NE: May 2005.

Contact information

Website: www.philosophyslam.org E-mail: info@philosophyslam.org Telephone: (507) 467-0107 Mailing address: John Davis P.O. Box 406

P.O. Box 406 Lanesboro, Minnesota 55949

Knowledge Bowl Competition - Jr. High *Program category: Challenges & Competitions* Grades 7–8

Junior High Knowledge Bowl is an interdisciplinary academic contest for junior high school students. Teams of students answer questions in a variety of academic areas. Academic skills: Recall, critical thinking, cooperation, problemsolving.

Program provider: Lake Country Service Cooperative Fees and deadlines: Fees and dates vary by region. (Knowledge Bowl Competition - Jr. High Continued) Contact information Website: www.lcsc.org E-mail: sdenio@lcsc.org Telephone: (218) 739-3273 Mailing address: Sue DeNio Lake Country Service Cooperative 1001 E. Mount Faith

Fergus Falls, Minnesota 56537

Knowledge Bowl Competition - Sr. High

Program category: Challenges & Competitions Grades 9–12

Senior High Knowledge Bowl is an interdisciplinary academic contest. Students work in teams of four to answer questions in a variety of academic areas. Students can compete for state championships.

Academic skills: Recall, critical thinking, cooperation, problemsolving.

Program provider: Lake Country Service Cooperative Fees and deadlines: Fees and dates vary by region.

Contact information

Website: www.lcsc.org

E-mail: sdenio@lcsc.org

Telephone: (218) 739-3273

Mailing address:

Sue DeNio Lake Country Service Cooperative 1001 E. Mount Faith Fergus Falls, Minnesota 56537

Knowledge Master Open

Program category: Challenges & Competitions Grades 5–12

The Knowledge Master Open scholastic competition is designed to stimulate enthusiasm for learning and recognition for academic achievement. The contest runs on classroom computers to give all students the opportunity to compete in a major academic event without the expense of traveling to a central site. Last year, more than 37,000 students at more than 3000 schools across the country vied for top scores based upon the accuracy and speed of their answers to multiplechoice questions covering the full range of curriculum.

Academic skills: Recall, critical thinking.

Program provider: Academic Hallmarks

Fees and deadlines: HS/JH/MS: Fall 2004, \$38; spring 2005, \$38; combined fall/spring entry, \$58. 5th/6th grade: winter 2005, \$34; spring 2005, \$34; combined winter/spring entry, \$56.

Contact information

11

Website: www.greatauk.com

E-mail: kmo@greatauk.com

Telephone: (800) 321-9218 Mailing address: Bob Sa

Bob Sauer Academic Hallmarks P.O. Box 998 Durango, Colorado 81302

Fax: (970) 247-0997

Lettering for Excellence

Program category: Awards & Recognitions

This program is currently not available.

Program provider: Center for Academic Excellence

Mailing address: Center for Academic Excellence 1667 Snelling Avenue North St. Paul, MN 55108-2131

LifeSmarts

Program category: Challenges & Competitions Grades 9–12

LifeSmarts is a fun, game-show style competition that rewards students in grades 9-12 for their consumer knowledge. Curriculum materials help integrate LifeSmarts into the classroom.

Academic skills: Problem-solving, critical thinking, recall, cooperation.

Program provider: Better Business Bureau of MN & ND Fees and deadlines: Free online competition, which generally takes place between late September and January. (Check the LifeSmarts website for dates.) In-person state competitions take place between November 1 and March 15 each school year. The regional and national competitions are generally held in April in a major city.

Contact information

Website: www.lifesmarts.org E-mail: bgrieman@bbbmnd.org Telephone: 651-695-2459 or toll free 1-888-646-6222 Fax: 651-699-7665 Mailing address: Barb Grieman

Barb Grieman Better Business Bureau of MN & ND 2706 Gannon Road St Paul, Minnesota 55116

MAS Science Bowl

Program category: Challenges & Competitions Grades 9–12

A high-spirited event, the Science Bowl gives exceptional students a chance to "show what you know" and get acquainted with others who share similar interests. Academic skills: Recall, cooperation, problem-solving, critical

thinking. Program provider: MN Academy of Science

Contact information

Website: http://www.mnacadsci.org/Events/Bowl/sbHome.asp *E-mail:* contact@mnacadsci.org

Telephone: (952) 545-6789 *Fax:* (952) 545-6336

Mailing address: Tamara Hauser

MN Academy of Science 10001 Wayzata Blvd., Ste. 140 Minnetonka, Minnesota 55305

MAS State Science Fair

Program category: Challenges & Competitions Grades 4–12

The Minnesota Academy of Science State Fair is an annual event that showcases Minnesota's best and brightest students in the field of science.

Academic skills: Problem-solving, critical thinking, creativity, cooperation.

Program provider: MN Academy of Science Contact information

Contact million mation

Website: http://www.mnacadsci.org/Events/Fair/sfHome.asp *E-mail:* contact@mnacadsci.org

Telephone: (952) 545-6789

Tamara Hauser MN Academy of Science 10001 Wayzata Blvd., Ste. 140 Minnetonka, Minnesota 55305

Fax: (952) 545-6336

ĺ

Math Masters

Mailing address:

Program category: Challenges & Competitions Grades 5–6

Students compete as individuals and in teams of five to complete written, timed math tests. There are eight rounds of competition in all. Students are recognized with plaques, medallions and ribbons for the fact drill round, for the individual rounds and for the team competition.

Academic skills: Recall, problem-solving, critical thinking, cooperation.

Fees and deadlines: \$70 per team. 2005 event dates: Sixth grade events will be held on March 18 and 19, 2005. Fifth grade events will be held on May 6 and 7, 2005.

Contact information

12

Website: www.mathmastersmn.org

E-mail: mathmasters@austin.k12.mn.us

 Telephone: (507) 437-9366
 Fax: (507) 437-6838

 Mailing address:
 Peggy Benzkofer

 301 NW 3rd St.
 Peggy St.

Austin, Minnesota 55912

Math Olympiads for Elementary & Middle Schools

Program category: Challenges & CompetitionsGrades 4–6, 7–8Academic skills: Problem-solving, critical thinking, creativity.Contact informationWebsite: www.moems.orgE-mail: moes@i-2000.comTelephone: (866) 781-2411Fax: (516) 785-6640Mailing address:John Lufrano2154 Bellmore Ave.Bellmore, New York 11710-5645

MATHCOUNTS

Program category: Challenges & Competitions Grades 6–8

MATHCOUNTS is a combination coaching and competition program promoting student interest in mathematics by making math as challenging, exciting and prestigious as a school sport. MATHCOUNTS provides "School Handbook" and other materials to teachers who use these materials to coach students as part of in-class instruction or an xtracurricular activity. Classroom participation is followed by chapter, state and national competitions. Academic skills: Recall, problem-solving, critical thinking, creativity, cooperation. Program provider: MN Society of Prof. Engineers Fees: Team of 4-\$80; individual-\$20; Title I Schools: \$40 per team; individual-\$10 **Contact information** Website: www.mnspe.org/mathcounts *E-mail:* kjamieson@mnspe.org *Telephone:* (651) 457-2347 Fax: (651) 457-6631 Mailing address: Katie Jamieson Suite 206, 20 East Thompson Avenue St. Paul, Minnesota 55118

Midwest Talent Search/MTS for Young Students (MTSY)

Program category: Classroom Enrichment Grades 3–8

MTSY is an opportunity for out-of-level testing. Participants who qualify are eligible to take the ACT or SAT.

Academic skills: Recall, problem-solving, critical thinking, writing.

Contact information

 Website: http://www.ctd.northwestern.edu:16080/mts/

 E-mail: bkeilt@splkpark.k12.mn.us

 Telephone: (763) 695-6686

 Mailing address:
 Bill Keilty

 Spring Lake Park High School

 8001 Able St.

 Spring Lake Park, Minnesota 55432



Mindworks

Program category: Classroom Enrichment Grades 1–12

A forum for students to offer their observations and insights on one or more questions posted for each month of the school year. Excerpts from essays are published monthly, in addition to a story summarizing what that month's contributors said. Academic skills: Problem-solving, critical thinking, creativity.

Program provider: Star Tribune

Fees and deadlines: None.

Contact information

Website: General information: http://www.startribune.com/ mindworks/ Submission information: http://www.startribune. com/stories/401/646960.html

E-mail: mindworks@startribune.com

Telephone: (612) 673-4409

Mailing address: Maria Elena Baca Star Tribune 425 Portland Ave. S. Minneapolis, Minnesota 55488

Minnesota Agriculture in the Classroom

Program category: Classroom Enrichment Grades K–16

This program increases "agricultural literacy" and supports the integration of agriculture and the food system across K-16. Both student and teacher resources available, including the popular student Minnesota AgMag Series, Commodity Cards, "ag-tivities"/lessons and teacher education. A solid pre-service program for college methods classes is now in place. Updated Food for Thought geography curriculum will be available fall of 2004. Teacher workshops now being offered for the MN Project Food, Land and People. 55-lesson "Resources for Learning" teacher handbook. For workshop information, contact Susan Anderson (phone: 507-641-8338 or e-mail: sandband@rconnect.com).

Academic skills: Problem-solving, critical thinking, creativity, cooperation.

Fees and deadlines: No fees for classroom materials and the preservice workshops. A small workshop fee applies to Project Food, Land and People workshops (participants receive 6 CEUs).

Contact information

Website: www.mda.state.mn.us/maitc (state) and www.

agclassroom.org (national) *E-mail:* alan.withers@state.mn.us

Telephone: (651) 296-6688 *Fax:* (651) 296-7386

Mailing address:

ress: Al Withers, MN Department of Agriculture Dept. of Agriculture

90 West Plato Blvd.

St. Paul, Minnesota 55107

MN Ag in the Classroom: 7th grade science teaher Scott Feigel helps students with a science-based agriculture unit.

MInnesota Junior Duck Stamp Program

Program categories: Awards & Recognitions, Classroom Enrichment (Waterfowl conservation curriculum and art contest)

Grades K-12

This conservation program is designed to teach students about waterfowl and their habitat through an art and science-based curriculum. The program is available to school children in grades K-12, home school, and individual students. The program is modeled after the Federal Duck Stamp Program and gives students an opportunity to create a design for a stamp. Students paint a North American duck, goose, or swan and submit it for competition. Every participant receives a certificate. The Best-of-Show winner moves onto the National Junior Duck Stamp Competition. One hundred state winners are honored at a gala ceremony where each receives a ribbon and award. Call for brochure and entry form.

Academic skills: Art, science, creativity, interdisciplinary. Program provider: MN Valley Nat'l Wildlife Refuge Fees and deadlines: No fee; entries postmarked by March 15, 2005. State and national events.

Mara Lundeen

Contact information

Website: http://midwest.fws.gov/minnesotavalley/

E-mail: mara_lundeen@fws.gov

Telephone: (952) 858-0710 *Fax:* (612) 725-3279

Mailing address:

MN Valley National Wildlife Refuge 3815 American Blvd. E. Bloomington, Minnesota 55425

Minnesota Science Olympiad (High School) Program category: Challenges & Competitions Grades 9–12

55 challenges and competitions. Regional, state, and national tourneys. Coach's manual available upon request. Academic skills: Problem-solving, critical thinking,

demonstration performance.

Fees and deadlines: \$110/team of 15. Contact information

Website:

http://www.mnacadsci.org/Events/Olympiad/soHome.asp *E-mail:* Michael.Huberty@moundsviewschools.org *Telephone:* (651) 768-4522 Fax: (651) 768-4567 *Mailing address:* Bob Schumacher Woodbury Junior High

1425 School Dr. Woodbury, Minnesota 55125-2104

Education specialist Susan Anderson partners with MN Ag in the Classroom to offer pre-service and in-service workshops focusing on helping teachers integrate agriculture into their curriculum.

Minnesota Science Olympiad (JHS)

Program category: Challenges & Competitions Grades 6–9

55 challenges and competitions. Regional, state, and national tourneys. Coach's manual available upon request. Academic skills: Problem-solving, critical thinking, demonstration performance, state and national standards. Fees and deadlines: \$110/team of 15.

Contact information

Website: www.sowashco.k12.mn.us/scienceolympiad *E-mail:* bschumac@sowashco.k12.mn.us *Telephone:* 651-768-4522 *Fax:* 651-768-4567 *Mailing address:* Bob Schumacher

annig and 055.

Bob Schumacher Woodbury Junior High 1425 School Dr. Woodbury, Minnesota 55125-2104

Minnesota Thinking Cap Quiz Bowl

Program category: Challenges & Competitions Grades 5–6, 7–8.

A fun, scholastic in-school computer team competition. The tests are self-scoring, computer contests of 100 multiplechoice questions. Areas covered include math, geography, government, sports, spelling, science, literature, English, history, general information and just plain fun trivia. The number of students per team is up to the teacher and schools may form as many teams as desired. Two chances to answer correctly are given. Points are awarded based on how fast teams answer as well as on accuracy. Therefore, teams who do well usually are teams who can come up with a consensus answer quickly. An adult is needed to monitor but no adult help can be given. Online team competition also is 100 questions covering a wide variety of topics.


Academic skills: Cooperation, speed and accuracy of facts. Entry cost is \$33. 5th/6th grade contest November 17, 2004; 7th/8th grade contest December 7, 2004; national online 7th/8th grade contest April 18 - 29th.

Contact information

14

Website: www.thinkingcapquizbowl.com *E-mail:* contact@thinkingcapquizbowl.com *Telephone:* (515) 278-5097 *Mailing address:* Shirley Kimble

4220 Park Hill Circle Urbandale, Iowa 50322



MN Business Professionals of America

Program categories: Challenges & Competitions, Leadership Development

Grades 9-12

The mission of Business Professionals of America is to contribute to the preparation of a world-class work force through the advancement of leadership, citizenship, academic, and technological career skills for business and office students. Combines school-based and work-based arning.

Academic skills: Leadership, problem-solving, critical thinking. Contact information

Detroit Lakes, Minnesota 56501

 Website:
 www.mnbpa.com

 E-mail:
 jackie@tekstar.com

 Telephone:
 (218)
 847-5355

 Mailing address:
 Jackie Schiller

 21576 NE Pickerel Lake Dr.

MN Business Venture (MBV)

Program category: Conferences & Institutes Grades 9–12

MBV is ideal for students dreaming of starting their own business, searching for career direction, heading off for college or just eager to get into the workforce. Students spend a week during the summer on a college campus developing leadership, teamwork and communication skills as well as important business experience. MBV helps students develop a pareer focus and plan, build their résumé and reference pool, and hone real-life skills they can use for the rest of their lives.

Academic skills: Problem-solving, critical thinking, creativity, cooperation, business and entrepreneurship.

Program provider: BestPrep

Fees and deadlines: Call for fees and schedule. R: Spring 2005; SE: July 2005.

Contact information

Website: www.bestprep.org

E-mail: ahanson@bestprep.org

Telephone: (612) 337-5252 *Fax:* (612) 337-5256

Mailing address:

Andrea Hanson BestPrep 400 N. 1st St., Suite 102 Minneapolis, Minnesota 55401-1361



FCCLA: Jamaican students unload the MN FCCLA state service project's collection of donated school supplies for the schools in Jamaica. More than 22,000 school supply items and used equipment have been sent to Jamaica's schools and libraries by MN FCCLA.

MN DECA

Program categories: Challenges & Competitions, Leadership Development

Grades 9-12

DECA is a school-to-work student organization which provides marketing related activities and leadership development. It combines school-based and work-based learning, focusing on careers in marketing, management, and entrepreneurship. Competition is in occupational skills, leadership, and management.

Academic skills: Leadership, management skills, civic consciousness, job responsibility, motivation.

Contact information

Website: www.mndeca.com

E-mail: jackie@tekstar.com

Telephone: (218) 847-5355Fax: (218) 846-9119Mailing address:Jackie Schiller

21576 NE Pickerel Lake Dr. Detroit Lakes, Minnesota 56501

MN FCCLA

Program categories: Challenges & Competitions, Leadership Development

Grades 4–12

MN FCCLA provides a comprehensive program for grades 4-12 including leadership, 45 STAR event competitions, STOP the violence, service projects, a co-curricular focus on family, child development, money management, family communication, teen issues, career exploration, and community issues at local, regional, state and national levels. Nationally affiliated with Family, Career and Community Leaders of America (FCCLA).

Academic skills: Problem-solving, leadership development, peer education, critical thinking, creativity, cooperation, public speaking.

Fees and deadlines: Please call (651) 582-8302.

Contact information

15

Website: www.fccla.umn.edu

E-mail: wendy.ambrose@state.mn.us

Telephone: 651-582-8269 or 651-582-8302 Fax: 651-582-8484

Mailing address: Wendy Ambrose Attn: Wendy Ambrose-MN FCCLA Dept. of Education 1500 Hwy. 36 W.

Roseville, Minnesota 55113-4266



MN FFA

Program categories: Challenges & Competitions, Leadership Development Grades 9–12

Academic skills: Communications, leadership, decision-making skills.

Program provider: MDE, Lifework Development

Contact information

Website: www.ffa.umn.edu

E-mail: jim.ertl@state.mn.us *Telephone:* (651) 582-8347 *Mailing address:* James I

 James Ertl MDE, Lifework Development 1500 Hwy. 36 W. Roseville, Minnesota 55113

Fax: (651) 582-8492

MN Future Problem Solving

Program category: Challenges & Competitions Grades 4–12

Problem-solving skills, and critical and creative thinking skills, are taught both in the classroom and as an extracurricular activity. There are three competitions each year: region, state, and international. There are five components: team competition, individual competition, scenario writing, community problem solving, and action based problem-solving, which is non-competitive.

Academic skills: Problem-solving, critical thinking, creativity. Contact information

Website: www.mnfpsp.org E-mail: alcheryl@acegroup.cc Telephone: 507-482-6867 Mailing address: Cheryl W

Cheryl Whitesitt County Road 18 P.O. Box 8 Brownsville, Minnesota 55919

MN Junior HS Math League

Program category: Challenges & Competitions Grades 7–9

Academic skills: Problem-solving, critical thinking, creativity. Contact information Website: http://members.aol.com/mathleague/ E-mail: mathleague@aol.com Telephone: (763) 572-1568 Mailing address: Marlys Henke

4429 - 2 1/2 St NE Minneapolis, Minnesota 55421

KEY

MAffiliate Member E - Events(s), IE - International Event LE - Local Event, NE - National Event R - Registration, RE - Regional Event SE - State

MN Mathematics League

 Program category: Challenges & Competitions

 Grades 4–12
 Academic skills: Problem-solving, critical thinking, creativity.

 Contact information
 Telephone: (651) 631-2136

 Mailing address:
 Arnie Cutler

 P.O. Box 120418
 New Brighton, Minnesota 55112

())

MN SC Cyber Knowledge

Program category: Challenges & Competitions Grades 7–12

Cyber Knowledge is a statewide student Internet competition. Participation is exclusively done on the World Wide Web. The teams of students, grades 7-12, retrieve their questions from, and submit their answers to, the Cyber Knowledge web site at: http://www.cyberknowledge.org. Three state winners are recognized and receive trophies. Three winners from each of the participating nine regions are recognized and are given plaques. For more information, contact Pat Anderson at 218-739-3273.

Academic skills: Inquiry, computer. Program provider: Lake Country Service Cooperative Contact information Website: www.lcsc.org E-mail: pata@lcsc.org Telephone: (218) 739-3273 Fax: (218) 739-2459 Mailing address: Pat Anderson

Lake Country Service Cooperative 1001 E. Mount Faith Fergus Falls, Minnesota 56537

MN Scholastic Arts Exhibition

Program category: Awards & Recognitions Grades 7–12

Minnesota high school students, grade 7-12, are invited to enter a juried art exhibition. Award winners are recognized and honored at an award ceremony and reception. This activity is under the national umbrella of Scholastics, Inc. (NYC), and regionally sponsored by the Minneapolis College of Art and Design.

Academic skills: Critical thinking, creativity, problem-solving Program provider: Mpls. College of Art & Design Fees and deadlines: \$35 - teacher/10 students; \$15 - senior portfolio. R: Dec. 11-13, 2004. Exhibition: Jan. 22-Feb. 13, 2005; AW Feb. 12, 2005 **Contact information** *Website:* www.mcad.edu *E-mail:* judith_rae@mn.mcad.edu *Telephone:* (612) 874-3688 *Fax:* (612) 874-2689 *Mailing address:* Judith Sarah Rae Minneapolis College of Art & Design 2501 Stevens Ave. S.

Minneapolis, Minnesota 55404

MN State Geographers Fair

Program category: Awards & Recognitions

Grades K–8 Academic skills: Geography, visual arts, cooperation, creativity. Program provider: Macalester College

Contact information

Website: www.macalester.edu/geography/mage/studen *E-mail:* mage@macalester

Telephone: (651) 696-6731

Jane Conlon Macalester College 1600 Grand Ave. St. Paul, Minnesota 55105

MN State HS Mathematics League

Program category: Challenges & Competitions Grades 9–12

Schools send students to five meets in their geographic region with both individual and team competitions. Standings by geographic region, with both individual and team competitions. Top teams in geographic regions and top 50 scoring students participate in a state tournament. Top individuals in state are invited to join the All-Star Team that represents Minnesota in a national competition. Awards and scholarships are given to individuals and teams.

Academic skills: Problem-solving, critical thinking, cooperation. Program provider: Macalester College

Cees and deadlines: \$500 per school; R: May 1, 2004-October 15, 004.

Contact information

 Website: www.macalester.edu/mathleague

 E-mail: mathleague@macalester.edu

 Telephone: (651) 696-6475
 Fax: (651) 696-6492

 Mailing address:
 Cristine Scarlett

 Macalester College
 1600 Grand Ave.

 St. Paul, Minnesota 55105



Mock Trial Program Program category: Challenges & Competitions Grades 9–12

This program gives students an insider's look at the American legal system, while helping them develop strong critical thinking, communication and teamwork skills. A volunteer attorney works with each team of 8-12 students to prepare for simulated trials held in actual courtrooms around the state. Academic skills: Critical thinking, communication, cooperation. Program provider: MN Law-Related Education Fees and deadlines: \$225 per team; R: Oct 2004; LE: Jan.-Feb. 2005; SE: March 2005; NE: Charlotte, NC May 2005. **Contact** information Website: http://www2.mnbar.org/mocktrial/index.htm *E-mail:* lwilde@mnbar.org Telephone: (612) 333-1183 or (800) 882-6722 Fax: (612) 333-4927 Mailing address: Lisa B. Wilde MN State Bar Association 600 Nicollet Mall, #380 Minneapolis, Minnesota 55402

MSHSL 1-Act Play

 Program category: Challenges & Competitions

 Grades 10–12
 See Fine Arts Rules and Polices manual available on the

 MSHSL web site at www.mshsl.org .
 Program provider: MSHSL

 Contact information
 Website: www.mshsl.org

 E-mail: kmerkle@mshsl.org
 Fax: (763) 569-0484

 Telephone: (763) 569-0484
 Fax: (763) 569-0499

 Mailing address:
 Kevin Merkle

 MSHSL
 2100 Freeway Blvd.

 Brooklyn Center, Minnesota 55430

MN Student Inventors Congress

Program category: Challenges & Competitions Grades K–12

MSIC is a creative problem-solving activity, in which students identify a real-life problem, then research and implement a solution. Regional events January-April, State Event 2nd weekend in June.

ogram provider: MN Service Cooperatives, individual school districts.

Fees: RE only, none for SE. *E-mail:* martensk@hickorytech.net *Telephone:* (507) 931-1509 or (507) 351-4218 *Mailing Address:* Kate Martens 36201 Boyd Drive

Kate Martens 36201 Boyd Drive St. Peter, MN 56082

MSHSL Debate

 Program category: Challenges & Competitions

 Grades 10–12
 See Fine Arts Rules and Polices manual available on the

 MSHSL web site at www.mshsl.org .
 Program provider: MSHSL

 Contact information
 Website: www.mshsl.org

 E-mail: jredman@mshsl.org
 Fax: (763) 569-0484

 Telephone: (763) 569-0484
 Fax: (763) 569-0499

 Mailing address:
 Jody Redman

 MSHSL
 2100 Freeway Blvd.

 Brooklyn Center, Minnesota 55430

MSHSL Music

 Program category: Challenges & Competitions

 Grades 10–12
 See Fine Arts Rules and Polices manual available on the

 MSHSL web site at www.mshsl.org .
 Program provider: MSHSL

 Contact information
 Website: www.mshsl.org

 Website: www.mshsl.org
 E-mail: kmerkle@mshsl.org

 Telephone: (763) 569-0484
 Fax: (763) 569-0499

 Mailing address:
 Kevin Merkle

 MSHSL
 2100 Freeway Blvd.

 Brooklyn Center, Minnesota 55430

National Current Events League

Program category: Challenges & Competitions Grades 4–12

Current events competition - 4 meets per year. Academic skills: Recall, critical thinking. Program provider: National Current Events League Fees and deadlines: \$60 for 1 team; \$40 additional teams; R: October 12, 2004. Contact information Website: http://www.continentalmathleague.hostrack.com/ E-mail: CMLeague@optonline.net Telephone: (631) 584-2016 Fax: (631) 584-6627 Mailing address: Joseph Quartararo P.O. Box 2196

St. James, New York 11780-0605

MSHSL Speech

 Program category: Challenges & Competitions

 Grades 10–12
 See Fine Arts Rules and Polices manual available on the

 MSHSL web site at www.mshsl.org .
 Program provider: MSHSL

 Contact information
 Website: www.mshsl.org

 E-mail: jredman@mshsl.org
 Fax: (763) 569-0484

 Telephone: (763) 569-0484
 Fax: (763) 569-0499

 Mailing address:
 Jody Redman

 MSHSL
 2100 Freeway Blvd.

 Brooklyn Center, Minnesota 55430

MSHSL Visual Arts

 Program category: Challenges & Competitions

 Grades 10–12
 See Fine Arts Rules and Polices manual available on the

 MSHSL web site at www.mshsl.org .
 Program provider: MSHSL

 Contact information
 Website: www.mshsl.org

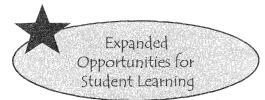
 E-mail: kmerkle@mshsl.org
 Fax: (763) 569-0484

 Telephone: (763) 569-0484
 Fax: (763) 569-0499

 Mailing address:
 Kevin Merkle

 MSHSL
 2100 Freeway Blvd.

 Brooklyn Center, Minnesota 55430



National Geographic Bee

Program category: Challenges & Competitions Grades 4–8

The National Geographic Bee is a nationwide outreach program of the National Geographic Society. It is a classroom and school-based competition. First place prize is \$25,000 college scholarship with additional prizes including scholarships and cash. Principals of eligible schools must register their schools to participate. Academic skills: Recall, interpret, analyze. Program provider: National Geographic Bee Fees and deadlines: \$50 school registration fee submitted with letter from principal on school letterhead.

Contact information

18

 Website:
 www.nationalgeographic.com/geographybee

 Telephone:
 (202)
 828-6659

 Mailing address:
 National Geographic Society

1145 17th St. NW Washington, D.C. 20036-4688

National Geography Challenge **Program category: Challenges & Competitions** Grades 2-12 National geography contest that takes place in the classroom. Five levels: grade 2, grades 3-4, 5-6, 7-9, 10-12. Academic skills: Recall, critical thinking. Program provider: National Geography Challenge Fees and deadlines: One team \$70, additional teams \$45; R: Oct. 2004-Feb. 2005; Event: April 18-29, 2005. **Contact** information Website: http://www.continentalmathleague.hostrack.com/ E-mail: CMLeague@optonline.net Telephone: (631) 584-2016 Fax: (631) 584-6627 Mailing address: Joseph Quartararo P.O. Box 2196

St. James, New York 11780

National History Day in Minnesota Program category: Challenges & Competitions

Grades 6–12

History Day is a fair of papers, exhibits, documentaries and performances developed around an annual theme, which for 2005 is "Communication in History: The Key to Understanding." The program focuses on academic research, analysis and creativity. State winners are eligible for the national contest.

Jademic skills: Critical thinking, creativity, demonstration
performance, information analysis.Program provider: MN Historical Society
Fees and deadlines: \$5-\$10 per student; RE: March-April; SE:
May 1, 2005 at the U of MN.Contact information
Website: www.mnhs.org/historyday
E-mail: historyday@mnhs.org
Telephone: (651) 297-3870
Milling address:Tim Hoogland
MN Historical Society
345 W. Kellogg Blvd.
St. Paul, Minnesota 55102

National Science League

Program category: Challenges & Competitions Grades 2–12

National science contest that takes place in the classroom. Five levels: grade 2, grades 3-4, 5-6, 7-9, 10-12. Questions based on both factual knowledge and understanding of scientific concepts and processes.

Academic skills: Recall, critical thinking. Program provider: National Science League Fees and deadlines: \$95 2 teams; \$45 additional teams; R: Oct. 2004-Feb. 2005; Event: April 18-29, 2005. Contact information Website: http://www.continentalmathleague.hostrack.com/ E-mail: CMLeague@optonline.net Telephone: (631) 584-2016 Fax: (631) 584-6627 Mailing address: Joseph Quartararo P.O. Box 2196 St. James, New York 11780



History Day: Minnesota's national finalists pose for a team picture at the 2003 National History Day in College Park, Maryland.

National Language Arts League Program category: Challenges & Competitions

Grades 2–12 National language arts contest that takes place in the classroom. Five levels: grade 2, grades 3-4, 5-6, 7-9, 10-12. Questions based on spelling, vocabulary, reading comprehension, analogies and grammar.

Academic skills: Recall, critical thinking. Program provider: National Language Arts League Fees and deadlines: \$95 2 teams; \$45 additional teams; R: Ctober 2004-Feb. 2005; Event April 18-29, 2005.

 Website: http://www.continentalmathleague.hostrack.com/

 E-mail: CMLeague@optonline.net

 Telephone: (631) 584-2016
 Fax: (631) 584-6627

 Mailing address:
 Joseph Quartararo

 P.O. Box 2196
 St. James, New York 11780

National Social Studies League

Program category: Challenges & Competitions Grades 2–12

National social studies contest that takes place in the classroom. Five levels: Grade 2, 3-4, 5-6, 7-9, 10-12. Questions based on American studies, Geography, Government and World History.

Academic skills: Recall, critical thinking. Program provider: National Social Studies League Fees and deadlines: \$95 2 teams; \$45 additional teams; R: Oct. 2004-Feb. 2005; Event: April 18-29, 2005. Contact information Website: http://www.continentalmathleague.hostrack.com/ E-mail: CMLeague@optonline.net Telephone: (631) 584-2016 Fax: (631) 584-6627 Mailing address: Joseph Quartararo P.O. Box 2196

St. James, New York 11780

National Spanish Exam

Program category: Challenges & Competitions The entry fee is \$5.00 per student. Teachers whose students compete must be paid members of the AATSP and AATSP-MN, prior to December 1, 2004. Program provider: Eagan High School Contact information *E-mail:* Jean.Schuster@district196.org Telephone: (651) 683-6969 ext. 6603

Mailing address: Jean Schuster

Jean Schuster Eagan High School 4185 Braddock Trail Eagan, MN 55123

Nobel Conference XL

Program category: Conferences & Institutes Ages: High school to adult

This Nobel Conference focuses on the emerging science of gerontology, a relatively new field remarkable because of the diverse backgrounds of the people who work in it - from molecular biologists, to demographers, to economists, to physicians, to caregivers, to public policy activists. Certain basic biological processes occur in normal aging, but current research is causing reevaluation of attitudes, opportunities, and challenges related to aging in the 21st century.

Academic skills: Creativity, critical thinking.

Program provider: Gustavus Adolphus College

Fees and deadlines: High School delegation = \$60 (up to 20 tickets).

Contact information

 Website:
 www.gustavus.edu/nobel

 E-mail:
 publicrelations@gustavus.edu

 Telephone:
 (507) 933-7520
 Fax: 507-933-6147

 Mailing address:
 Dean Wahlund

 Gustavus Adolphus College
 800 W. College Ave.

 St. Peter, Minnesota 56082
 St. Peter, Minnesota 56082

Project Citizen

Program category: Challenges & Competitions Grades 6–9

Contact information

 Website: http://civicallyspeaking.org/projectcitizen/index.html

 E-mail: vjohnson@civicallyspeaking.org

 Telephone: (612) 624-8112
 Fax: (612) 624-6905

 Mailing address:
 Victoria Newcome Johnson

 MN Center for Comm. Legal Education, 104 Humanities Education Center

987 East Ivy Avenue Minneapolis, Minnesota 55455



2003 Gathering of Champions at Camp Snoopy.

Promising Young Writers Program

Program category: Challenges & Competitions Grade 8

The Promising Young Writers Program was established to stimulate and recognize students' writing talents and to emphasize the importance of writing skills among eighthgrade students. Students who are eighth-graders in the 2004-2005 academic school year are eligible to be nominated for the Promising Young Writers program. Students must be nominated by their teachers. All nominees from the 11 same school must have the same nominating teacher. One nominee per form. To request the complete brochure by mail, including the 2005 impromptu topic and address information on state coordinators, send request to: pyw@ncte.org . The National Associations of Secondary School Principals http:// dsa.principals.org/scaa has placed the program on the NASSP National Advisory List of Contests and Activities for 2004-2005.

Academic skills: Writing, creativity, critical thinking. Entries and fees (\$5 per student) must be received by NCTE on or before January 14, 2005.

Contact information

Website: http://www.ncte.org/about/awards/student/pyw *E-mail:* pyw@ncte.org

Telephone: (217) 278-3608

Mailing address: NCTE

1111 W. Kenyon Road Urbana, Illinois 61801

3)

Scholars of Distinction in Applied Human Geography

Program category: Challenges & Competitions Grades 9–12

Academic skills: Social sciences, problem-solving, critical thinking.

Program provider: MAGE Office-Macalester College Contact information

Telephone: (651) 696-6475

20

Mailing address: Dr. David Lanegran Macalester College 1600 Grand Avenue St. Paul, Minnesota 55105



Scholars of Distinction in Science

Program category: Awards & Recognitions Grades 9–12

The Scholar of Distinction in Science is given to high school students who have exceeded the requirements for graduation standards in the sciences. The Scholar of Distinction in Science recognizes students who have acquired a substantive base of scientific knowledge that reflects a broad and effective integration of scientific content and principles

Wirross several disciplines, can place science and technology within the contexts of society and history, and can effectively use scientific principles and methods to advance research in particular areas of science or to identify and address significant current issues confronting society.

Program provider: Intermediate School District 287 Fees and deadlines: No fees.

Contact information

Website: www.mnacadsci.org/Events/SOD/sodHome.asp; www. int287.k12.mn.us/gifted

E-mail: kmnewell@int287.k12.mn.us

Mailing address: Karen Newell

Intermediate School District 287 District Service Ctr, 1820 Xenium Lane N. Plymouth, Minnesota 55441



Expanded Opportunities for Student Learning



School Chess Association

Program category: Challenges & Competitions Grades K–12

In existence since 1969, the School Chess Association sponsors tournaments, matches, instruction, camps and other activities. The season culminates in an annual state tournament for K-6 students. (The Minnesota Chess Association conducts a state tournament for 7-12 students.) Students learn a lifetime activity. School Chess Association has widened its mission to include summer chess camp and helping schools to include a chess club in their buildings. Academic skills: Problem-solving, critical and analytical thinking.

Program provider: School Chess Association

Fees and deadlines: Call for fees and dates, or check their pebsite, www.schoolchess.org, for more information.

Website: www.schoolchess.org E-mail: larry@schoolchess.org Telephone: (763) 593-1168 Mailing address: Lawrence D. Lampbert 5901 Laurel Av., #134 Golden Valley, Minnesota 55416

SkillsUSA Minnesota

Program categories: Challenges & Competitions, Leadership Development

Grades 9–12

SkillsUSA Minnesota Championships is a hands-on competitive events conference covering more than 77 different skills and leadership competitions. All competitions are planned and implemented by business and industry partners to choose the best entry-level employee in the particular skillsarea, or the best leadership abilities in academic and employment skill areas. Competitiors who win in a contest are are offered the opportunity to represent Minnesota at the National SkillsUSA Championships. Academic skills: Problem-solving, cooperation, critical thinking, leadership skills. Program provider: E.D., SkillsUSA Minnesota Fees and deadlines: State & Nationals membership dues: \$13.00; Conference registration fee: \$60.00. **Contact** information Website: www.mnskillsusa.org *E-mail:* mnskills@att.net Telephone: 763-560-1932 Fax: 763-560-1936 Mailing address: Jennifer Polz P.O. Box 29286

Minneapolis, Minnesota 55429

Stock Market Game

Program category: Challenges & Competitions Grades 4–12

Designed to teach more than just business and math, this motivational tool is used to teach social studies, language arts, life skills, and economics. Students' skills grow as they meet the challenge of learning about the stock market and the world of finance.

Academic skills: Cooperation, problem-solving, critical thinking. Program provider: BestPrep Fees and deadlines: \$18 per team; R: Sept. & Jan.; SE (State

Competition) Events fall and spring. Contact information

Website: www.stockmarketgame.org

E-mail: smg@bestprep.org

Telephone: (612) 337-5252

Mailing address: Bonn

21

Fax: (612) 337-5256

Bonnie Vagasky BestPrep 400 N. 1st St., Suite 102 Minneapolis, Minnesota 55401

KEY

■Affiliate Member E - Events(s), IE - International Event LE - Local Event, NE - National Event R - Registration, RE - Regional Event SE - State

Super Mileage Challenge

Program category: Challenges & Competitions Ages 15–18

This program joins classroom learning with imagination, ingenuity, and teamwork to produce the most fuel-efficient vehicle. Ideas are tempered with calculation to produce optimum design. Students are in charge of this project from the vehicle's conception to planning, fabrication and testing.

Academic skills: Creativity.

Fees and deadlines: Call for fees and dates. Contact information Website: http://www.mtea.net/ E-mail: pkeeney@isd12.org

Telephone: (763) 792-5594 Mailing address: Paul 1

Paul Keeney Centennial Middle School 399 Elm Street Lino Lakes, Minnesota 55014

TEAMS

Program category: Challenges & Competitions Grades 9–12

TEAMS is a one-day, two-part competition. Students learn how the math and science concepts they are learning are applied to real world problems. TEAMS encourages team cooperation and group effort with up to eight students per team.

Academic skills: Problem-solving, critical thinking, cooperation. Fees and deadlines: Call for fees and schedule.

Contact information

Website: http://www.jets.org/programs/teams.cfm *E-mail:*

Telephone: (320) 634-4561Fax: 703-548-0769Mailing address:Dale Wegner

114 W. Minnesota Ave. Glenwood, Minnesota 56334

Teens, Crime and the Community

Program category: Challenges & Competitions Grades 6–12

Program provider: McNamara Alumni Center Contact information

Website: http://www.civicallyspeaking.org/tcc.html *E-mail:*

Telephone: (612) 624-8112 Mailing address: Victo

Fax: (612) 624-6905

Victoria Newcome Johnson MN Center for Comm. Legal Education 104 Humanities Education Center 987 East Ivy Avenue Minneapolis, Minnesota 55455



The Humphrey Forum

Program category: Classroom Enrichment

Grades 4–12

Academic skills: Group discussion, cooperation.

Fees and deadlines: No fees.

Contact information

Website: http://www.hhh.umn.edu/humphrey-forum/1home.htm *E-mail:*

Telephone: (612) 624-5799 Mailing address: Steve Muse

5799 Fax: (612) 625-3513 Steve Sandell Museum Lessons 301 19th Avenue South Minneapolis, Minnesota 55455

(h)

Ô

Toshiba/NSTA ExploraVision Awards

Program category: Challenges & Competitions Grades K–3,4–6,7–9,10–12

ExploraVision is a competition for all students in grades K-12 enrolled full-time in a public, private or home school. It is designed to encourage students to combine their imagination with their knowledge of science and technology to explore visions of the future. Teams of students select a technology, research how it works and why it was invented, and then project how that technology may change in the future. They must then identify what breakthroughs are required for their vision to become a reality and describe the positive and negative consequences of their technology on society. Academic skills: Problem-solving, critical thinking, creativity, cooperation.

Program provider: Toshiba/NSTA Explora Vision ExploraVision 2005 Entries are due at NSTA headquarters February 1, 2005. Contact information Website: http://www.exploravision.org/

E-mail: exploravision@nsta.org *Telephone:* 1-800-EXPLOR9 *Mailing address:* Toshiba/NSTA Explora Vision 1840 Wilson Blvd. Arlington, Virginia 22201-3000

U of M Talented Youth Math Program

Program category: Classroom Enrichment Grades 5–12

An accelerated math program, UMTYMP has two components: A two-year high school component covering Algebra I and II, Geometry, and Math Analysis; and a threeyear college component starting with two years of honors Calculus.

Academic skills: Analytic ability, mathematical skills. Fees and deadlines: Entrance exams in early April. \$65 test fee, \$650-\$700 class fee. Contact ITCEP for more information. **Contact information**

Website: www.itcep.umn.edu/umtymp/

E-mail: itcep@umn.edu

Telephone: (612) 625-2861 *Mailing address:* Jo Ste

22

2861 *Fax:* (612) 625-0844 Jo Steffens 4 Vincent Hall/U of M 206 Church St. SE Minneapolis, Minnesota 55455

U.S. National Chemistry Olympiad

Program category: Challenges & Competitions Grades 9-12

USNCO is a recognition program that identifies outstanding high school chemistry students. It is sponsored by the American Chemical Society. More than 10,000 students participate in a series of qualifying events to select the four representatives of the U.S. to the International Chemistry Olympiad.

rejutademic skills: Problem-solving, chemistry and mathematical skills.

Program provider: American Chemical Society

Fees and deadlines: No fees. LE: March; NE: April; AW: June; IE: July (Location changes every year).

Contact information

Website: www.chemistry.org (go to the educators & students link, then choose "Chemistry Olympiad" under the High School section)

E-mail: c_hernandez@acs.org

Telephone: (202) 872-6169 Fax: (202) 833-7732

Mailing address:

Cecilia Hernandez American Chemical Society 1155 16th St. NW, Room 834 Washington, D.C. 20036

U.S. Senate Youth Program

Program category: Awards & Recognitions, Leadership Development

rades 11-12

Two high school juniors or seniors will spend a week studying the legislative process in Washington, DC and receive a \$5,000 scholarship for higher education.

Academic skills: Leadership, critical thinking, cooperation.

Program provider: MN Dept. of Education

Fees and deadlines: Contact Minnesota Department of Education for dates.

Contact information

E-mail: paul.hoffman@state.mn.us

Telephone: (651) 634-2738 Fax: (651) 582-8728

Mailing address:

Paul Hoffman MN Dept. of Education 1500 Highway 36 West Roseville, Minnesota 55113

Walker Art Resource Centers

Program category: Classroom Enrichment Grades K-12

Cademic skills: Critical thinking, creativity. Program provider: Walker Art Center **Contact information** Website: http://artsconnected.org/index.cfm Telephone: (612) 375-7614 Fax: (612) 375-5802 Mailing address: Susan Rotilie Vineland Place Minneapolis, Minnesota 55403

We the People

Program category: Challenges & Competitions Grades 4–12

Academic skills: Recall, critical thinking, cooperation. **Contact** information

Website: http://www.civicallyspeaking.org/

WTP%20main%20page.htm

E-mail: vjohnson@civicallyspeaking.org

Telephone: (612) 624-8112

Fax: (612) 624-6905 Mailing address: Victoria Newcome Johnson MN Center for Comm. Legal Education 104 Humanities Education Center 987 East Ivy Avenue Minneapolis, Minnesota 55455

WordMasters Challenge for Grades 3-8

Program category: Challenges & Competitions Grades 3-8

Students use vocabulary they have studied in advance to complete analogies expressing various kinds of logical relationships. Two levels of difficulty are offered at each grade level. Competitions held at each school with state and national results. This program develops verbal reasoning as well as vocabulary.

Academic skills: Vocabulary, verbal reasoning.

Fees and deadlines: \$75 per grade-level team; R: by Oct. 4; LE: Dec., Feb. & April.

Contact information

Website: www.wordmasterschallenge.com

E-mail: n.mcgrath@worldnet.att.net

Telephone: (201) 327-4201 Fax: (201) 327-6219

Mailing address: Nancy McGrath 213 E. Allendale Ave.

Allendale, New Jersey 07401

WordMasters Challenge for Grades 9-12

Program category: Challenges & Competitions Grades 9-12

Students read and answer multiple-choice questions about selected stories, poems and essays. The texts vary in subject, style and tone, but all offer layers of meaning not always apparent to students on first reading. Competitions (held at each school, with state and national results) help students read insightfully and prepare for both AP English exams, as well as the SAT II in English.

Academic skills: Close reading, analysis, interpretation. Fees and deadlines: \$95 per grade level, or \$170 for two grade levels (9&10 or 11&12), or \$340 for four grades. R: Oct. 1; E: Oct., Dec., Feb., April. **Contact** information

Website: www.wordmasterschallenge.com

E-mail: n.mcgrath@worldnet.att.net

Telephone: (201) 327-4201 Fax: (201) 327-6219

Mailing address:

Nancy McGrath 213 E. Allendale Ave. Allendale, New Jersey 07401



YMCA Model United Nations

Program category: Conferences & Institutes, Leadership Development Grades 7–12

This program asks young people to consider issues on a worldwide basis. Delegates "adopt" countries, research the positions of the countries they represent and develop possible solutions to global problems. Focus is placed on diplomacy and cooperation among a diversity of opinions and world views as well as role-playing and debate.

Academic skills: Critical thinking, public speaking, recognition, leadership development.

Program provider: YMCA Youth in Government Fees and deadlines: Est. \$270 fee (includes lodging); R: Feb. 1, 205-Feb. 2, 2005; Conference March 10-12, 2005. Contact information

 Website: http://www.mnyig.org

 E-mail: kceynowa@ymcampls.org

 Telephone: (612) 823-1381
 Fax: (612) 823-2482

 Mailing address:
 Kelly A. Ceynowa

 YMCA Youth in Government
 YMCA Youth in Government

 4 West Rustic Lodge

Minneapolis, Minnesota 55409



YMCA Youth in Government
Program category: Conferences & Institutes,
Leadership Development
Grades 8–12

This program focuses on state government: Students form "delegations" in local YMCAs

and high schools. With adult advisors, students research and discuss state issues, draft legislation, and develop legal opinions. The culmination of the program is the four-day model government at the State Capitol and conference facilies.

Academic skills: Critical thinking, public speaking, cooperation, leadership development.

Program provider: YMCA Youth in Government Fees and deadlines: Est. \$335 fee (includes lodging); R: Oct. 6, 2004-Oct. 7, 2004; Convention: Oct. 30, 2004; Conference: Jan. 6-9, 2005.

Contact information

 Website: http://www.mnyig.org/programs/programs_mun.html

 E-mail: kceynowa@ymcampls.org

 Telephone: (612) 823-1381
 Fax: (612) 823-2482

 Mailing address:
 Kelly A. Ceynowa

 YMCA Youth in Government

4 West Rustic Lodge

Minneapolis, Minnesota 55409



The YMCA's Youth in Government and Model United Nations programs give participating youth the opportunity to address reallife issues and solutions in their schools and statewide conventions.

Information on former programs not previously listed in this edition of Reach for the Stars:

24

Answers Plus—No current information is available.
Arts and Academic Awards—The Arts and Academic Awards program is no longer available.
Bayer/NSF Community Innovation—Name changed to Christopher Columbus Awards.
Classroom Quality—Name changed to Classroom Success!
Commodity Challenge—Replaced by Global Food Challenge.
Drawing the Way to the Classroom—The Drawing the Way to the Classroom program is no longer available.
MN High School Music Listening Contest—No current information is available.
MN State Spelling Bee—The state spelling bee is no longer held; various regional spelling bees exist.
Project 120 - Students Experiencing Government—No current information is available.

Listing of Programs by Category

Awards & Recognitions

Achievement Awards in Writing Gathering of Champions Jostens Renaissance Lettering for Excellence Minnesota Junior Duck Stamp Program MN Scholastic Arts Exhibition N State Geographers Fair Scholars of Distinction in Science U.S. Senate Youth Program

Challenges & Competitions

Academic Decathlon Academic Triathlon Challenger/Cross Trainer Academic Triathlon Futures Academic Triathlon Venture American Mathematics Competitions-8 (AMC-8) American Mathematics Competitions-10&12 (AMC-10 & AMC-12) Christopher Columbus Awards (formerly Bayer/NSF Community Innovation) Civil War Preservation Trust Poster & Essay Contest **Continental Math League Current Events Challenge** Destination ImagiNation **Economics Challenge** Federal Reserve Essay Contest Festival Quijote FIRST LEGO® League Bermanfest (Deutsches Fest) v Jobal Food Challenge Junior Engineering (JETS) Junior Science/Humanities Symposium (MAS) Kids Philosophy Slam Knowledge Bowl Competition - Jr. High Knowledge Bowl Competition - Sr. High Knowledge Master Open LifeSmarts MAS Science Bowl MAS State Science Fair Math Masters Math Olympiads for Elementary & Middle Schools MATHCOUNTS Minnesota Science Olympiad (High School) Minnesota Science Olympiad (Jr. High School) Minnesota Thinking Cap Quiz Bowl MN Business Professionals of America MN DECA **MN FCCLA MN FFA MN Future Problem Solving** MN Junior HS Math League MN Mathematics League N SC Cyber Knowledge MN State HS Mathematics League MN Student Inventors Congress Mock Trial Program MSHSL 1-Act Play MSHSL Debate MSHSL Music MSHSL Speech

MSHSL Visual Arts National Current Events League National Geographic Bee National Geography Challenge National History Day in Minnesota National Language Arts League National Science League National Social Studies League National Spanish Exam **Project Citizen** Promising Young Writers Program Scholars of Distinction in Applied Human Geography School Chess Association SkillsUSA Minnesota Stock Market Game Super Mileage Challenge TEAMS Teens, Crime and the Community Toshiba/NSTA ExploraVision Awards U.S. National Chemistry Olympiad We the People WordMasters Challenge for Grades 3-8 WordMasters Challenge for Grades 9-12

Classroom Enrichment

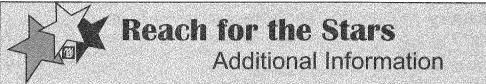
Classroom Plus Classroom Success! (formerly Classroom Quality) Close Up Study Programs Concordia Language Villages ITCEP - Math Enrichment Summer Institute ITCEP - Saturday Morning Math Enrichment Programs Midwest Talent Search/MTS for Young Students (MTSY) Mindworks Minnesota Agriculture in the Classroom Minnesota Junior Duck Stamp Program The Humphrey Forum U of M Talented Youth Math Program Walker Art Resource Centers

Conferences & Institutes

American Legion Auxiliary Girls State American Legion Boys State Annual Kids Plus Conference Civil War Teacher Institute MN Business Venture (MBV) Nobel Conference XL YMCA Model United Nations YMCA Youth in Government

Leadership Development

American Legion Auxiliary Girls State American Legion Boys State MN Business Professionals of America MN DECA MN FCCLA MN FFA SkillsUSA Minnesota U.S. Senate Youth Program YMCA Model United Nations YMCA Youth in Government



Expanded Opportunities for Students

Reach for the Stars offers a concise listing of all programs that have met the criteria for an endorsement by the Academic League, with a cross-reference to skill sets and curricular areas addressed by each program. Use *Reach* for the Stars' listing of Academic League programs to:

- Advance your students' interests and learning.
- Find activities for the classroom or for after-school programs.
- Recognize and reward students for their academic achievement.
- Provide interesting curriculum to help students meet state standards.
- Integrate applications of learning into your classroom.
- Make contacts with sponsoring organizations.
- Rally community support for academic activities.

All programs and activities are listed alphabetically by program name and include a brief description, the grade or age levels that may participate, skill sets used, contact information, fees, and the activity calendar. If you can't find an activity, check the index under Minnesota, MN or National, because several of the programs are statewide or national in scope, and that is reflected in their formal program name. Also, some programs have made slight changes to their name in the past year, which will affect their placement in the catalog.

To participate in an activity, contact the sponsoring organization directly. The sponsor will provide the additional information and support you may need to enroll or participate, as well as any special requirements and deadlines.



Academic League

The Academic League was created in 1988 to provide expanded opportunities for students, to encourage higher student performance through academic challenges, and to create in schools a culture that visibly values and supports academic excellence. Its work is administered though the Academic League Council, whose volunteer members represent the academic challenge coordinators, students, and educator and education stakeholder groups.

The council considers for endorsement academic programs and activities that are available on a statewide basis. It evaluates each activity or program to determine the educational value it will add to schools and students, based on six criteria:

The Minnesota Academic Excellence Foundation (MAEF)

The Minnesota Academic Excellence Foundation was created in 1983 in response to the report, *A Nation at Risk.* MAEF was conceived as an innovative way to leverage intellectual and capital resources from government, business and education to advance levels of school and educator performance in support of higher levels of student achievement. MAEF's mission is to Impact: The benefit to K-12 students in educational, civic social and ethical development.
Value: A minimal cost to participate in the program.
Inclusiveness: The program is appropriate for, and welcomes, students of many backgrounds.
Motivation: Appropriate incentives and awards are used.
Stability: The activity is stable and has long-term goals.
Purpose: The primary purpose of the activity is learning, not fundraising.

The Academic League Council meets twice yearly, and is currently chaired by Beverly Sullivan, an academic coach from Rochester, and Orville Lindquist, state coordinator for YMCA Youth in Government.



recognize and promote the importance of academic excellence in Minnesota elementary and secondary students, schools and communities. In addition to its awards programs, MAEF school improvement initiatives are recognized nationally for improving education delivery and fostering innovative practices in schools and classrooms.

The Center for Academic Excellence (CAE)

The Center for Academic Excellence was founded in 2002 (as the Center for Educational Performance Excellence) to be a catalyst for increasing student achievement through improved school performance and accountability. In addition to delivering programs and Soducts developed by the Minnesota Academic Excellence Foundation, and providing administrative support to the Academic League Council, the Center for Academic Excellence offers its own fee-for-service products, training and consultation, and provides a variety of support services for its member schools and districts.

Membership in the Center for Academic Excellence requires schools or districts to have approved an initial public, school board-level resolution in support of academic excellence, and to renew that commitment with membership renewal. The commitment is to actively

The WEM Foundation Educator Awards

The Educator Awards Program was created in 1998 by the Minnesota Academic Excellence Foundation (MAEF) on behalf of Whitney and Betty MacMillan, who e ardent supporters of teachers and their important role in helping all children achieve academically. Through their WEM Foundation, they seek to bring recognition to the often "unsung heroes" who daily meet the challenges of teaching in a variety of settings. The Center for Academic Excellence administers the award program on their behalf.

There are three categories of Educator Awards, with two winners in each category each receiving an unrestricted \$10,000 award:

• The *Teacher Achievement Awards*, recognizing teachers who support, inspire and assist students to achieve despite barriers to learning,

Recognition for Schools

Baldrige 6 in 2006 – The Center for Academic Excellence works on a contractual basis to help schools and districts target their improvement efforts through use of the Baldrige Criteria for Educational Excellence, which focuses on the school or district as a system geared to increasing its educational value to its students. The Center's goal is to help at least six Minnesota



advocate and act to create a school culture that visibly values academic achievement for all students, to provide expanded opportunities for students to excel, and to support schools and classrooms in this work.

Basic membership services include a certificate of membership, periodic electronic or printed bulletins or newsletters, e-networking, a resource library/clearinghouse, and discounts on fee-based services or products. Other membership packages feature the basic services plus deeper discounts on selected services provided by staff and consultants from the Center for Academic Excellence.

The annual basic membership fees are \$175 for a school district or private school, or \$150 for an individual public or charter school.



- The Academic Coach of the Year Awards, recognizing coaches of student teams who participate and compete in academic challenges endorsed by MAEF's Academic League, and
- The *Ethics in Education Awards*, which recognize educators who exemplify ethical behavior for the teaching profession and promote ethical practices and development for their students through classroom activities or curriculum.

For additional information on educator awards, including ways to submit a nomination, visit the Educator Awards section of the website at www.mnaef.org. Students, their parents, and educators are all eligible to submit one or more nominations, and are strongly encouraged to do so at any time.



schools achieve a Baldrige site visit by 2006 and have at least one site receive an award. For more information on the Baldrige National Quality Program, contact the Center for Academic Excellence (e-mail: maef@mnaef.org; website: www.mnaef.org; phone: 651-999-7346) or visit the Baldrige website at http://www.quality.nist.gov for an overview or a link to the Baldrige Criteria for Educational Excellence.

Reach for the Stars

Affiliates and Partners

Academic League Affiliates

Academic Decathlon Classroom Success Concordia Language Villages **Destination ImagiNation** Gathering of Champions Mock Trial Program YMCA Model United Nations YMCA Youth in Government

Staff

Les Martisko **Executive Director** Wayne Hayes **Program Services** Joyce Swenson **Program Administration**

Program Consultants

Jamie Crannell Gary Floss **Owen Heiberg Rick Hokanson** Lois Mackin Zona Sharp-Burk



Center for Academic Excellence

Phone: 763-807-4628 or 507-389-2461 Email: cae@mncae.org Website: www.mncae.org



A Few Words About Recognizing Outstanding Teaching and Learning...

Te all recognize the value of feeling good about the work we do. Public recognition of our accomplishments often motivates us to set higher goals, and often encourages others to do the same. For the partnering organizations behind the Reach for the Stars catalog, recognizing outstanding teaching and learning is just as important as promoting academic excellence at all levels. At the Center for Academic Excellence, it is our pleasure to work with sponsors and partner with schools and districts to help bring public recognition to deserving students and educators.



SF 1459

Watertown-Mayer ISD 111 Mandatory Statewide Health Insurance For School District Employees and Retirees

Let it be resolved that Education Minnesota Watertown-Mayer ISD 111 opposes the plan to require that all school employees be placed in a mandatory statewide health insurance plan. Approved March 18, 2005

Historic	W-M Trend	MN Average increase
04-05	3% increase	13%
03-04	0% increase	14%
02-03	8% increase	15%
01-02	8% increase	16%
00-01	21% increase	12%

5YR Average

W-M	8%	MN	14%

How did ISD 111 move from a 21% premium increase in 2000 to a 3% premium increase in 2004?

***** Education:

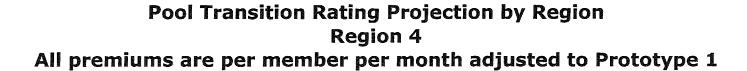
Discuss health insurance with the stakeholders. Describe the plan to them. We are self-insured through Resource Training and Solutions in St. Cloud, MN. We are pooled with several other school districts and the claims are handled through an administrative agreement with Blue Cross Blue Shield. The pool has protected itself with stop-loss on large claims and maintains a reserve fund for unexpectedly high claims. We do not have to pay the Minnesota Care tax because we are self-insured.

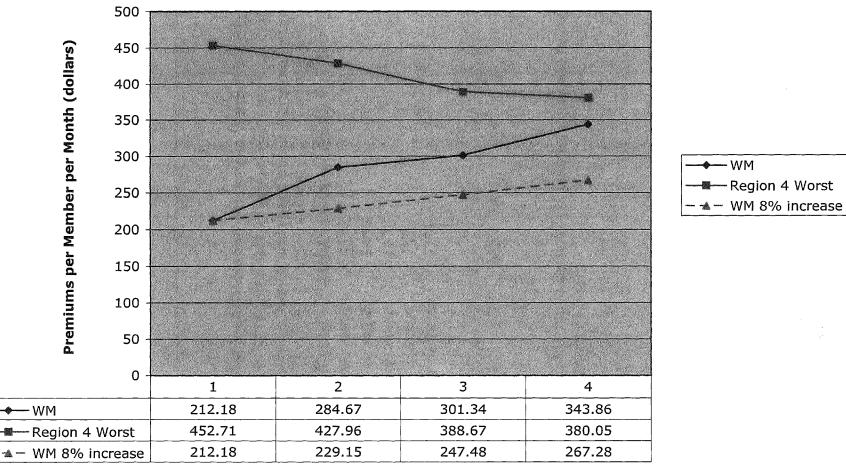
- Why did we have a 21% increase in 2000? What things can we do proactively to assure that we don't see this happen again the following year? Each individual has a responsibility to the group as a whole to use this insurance benefit wisely. Wellness is emphasized. Yearly physicals and mammograms are fully covered. Wellness activities are employed throughout the workplace each year. BCBS provides assistance to those individuals with chronic health problems.
- Be smart health care consumers. Ask questions about a procedure and discuss alternate methods of treatment. An ISD111 teacher that recently visited a doctor about a sinus infection she tends to have once each year was informed that she would be scheduled for an MRI the next day. This teacher told the doctor that she did not want the MRI and that she was going to see her regular doctor regarding her sinus infection. It was taken care of with a prescription for an antibiotic and did not require a procedure costing hundreds of dollars. All members know the high cost of urgent care and emergency room visits and will wait until they can visit the clinic if it is not a true emergency. Families do not take their children in every time they have a sniffle. They learn to recognize minor viral infections and take their children to the doctor only when necessary.

***** Plan Design and Provider:

Is our plan affordable and adequate for our group? ISD111 provides two basic plans for the employees. Each year before renewal we ask questions such as: Should we adjust deductibles or change our preferred provider network? Is Resource Training and Solutions the most efficient and affordable way to obtain health insurance for our district? Would an HSA or HRA be more cost effective? Is our plan fair to our youngest group members all the way to retirees? The ISD111 insurance committee requested presentations on Health Saving Accounts, Health Reimbursement Accounts and VEBAs form several providers. The committee was in the process of selecting the best plan and provider for an HRA when the legislation requiring mandatory statewide health insurance was introduced last session. The selection has been delayed until the outcome of this legislation is known.

- Why does Education Minnesota Watertown-Mayer Oppose This Legislation?
- 1. It is unfair to those districts that actively worked each year at providing quality health insurance at an affordable price. (see graph with data from committee commissioned by the legislature)
- 2. School employees have always included health insurance as one part of a total compensation package bargained at the district level and most districts have significantly different contributions and coverage from one another.
- 3. Mandatory plans stifle innovation and limit those districts attempting to implement new strategies such as HSA, HRA, and VEBA.
- 4. Increased cost to some districts and some school employees by a mandatory plan will cause financial hardships that might negatively impact student learning due to budget constraints.





Years of Implementation



2

4

1

Comments on SF 1459, School District Statewide Health Plan Keith Carlson Executive Director Metropolitan Inter-County Association

SF 1459 Will Have Both Short and Long Term Adverse Effects on Counties

• Although SF 1459 only specifically addresses school districts and their employees and retirees, its indirect impacts will affect counties, their employees and their taxpayers in the short and long term

Short Term Impacts

- Effective Exemption of Statewide School Employee Pool from MCHA Surcharge Will Raise the Surcharge on All Other Purchasers of Traditional Health Insurance Including Counties Purchasing Those Products
- Other Local Governments Including Some Counties who Purchase Their Health insurance Through the Service Cooperatives Will Lose that Option as the Coops Go Out of Business or Become Uncompetitive

- Both Will Raise Affected Counties (and Their Taxpayers') Costs for Health Insurance

• Effective Exemption from HMO Premium Tax Will Adversely Affect Funding of MNCare which Could Increase County Uncompensated Care Costs

3

Metropolitan Inter-County Association

Long Term Impact

Metropolitan Inter-County

Association

- If Counties Follow the School Districts' Lead (if SF 1459 is enacted), They Will:
 - Lose Present Option to Design Health Care Benefit Packages that Best Serve Their Employees and Taxpayers
 - Under SF 1459 and a possible future county plan of a similar nature, some employees will loose benefits, cash in lieu of health insurance and/or employers and employees will pay more for health care insurance
 - Assume Liability for Their Pool's Claims in Excess of Premiums
 - No such liability currently exists for counties that purchase traditional health insurance or for self-insured plans that purchase stop loss coverage

Metropolitan Inter-County Association

Long Term Impact (continued)

Of Greatest Concern to Counties Is the Financial Implications for the State & the Funding of Other Programs

 If Actuary Is Wrong and/or Actual Plan Design Is Not Consistent with the Study (e.g. 100% mandatory participation), There will Be a Shortfall that School Districts Will Initially have to Bear

- Our Fear is that the State Will Ultimately Be Asked to Bear Some or All of that Tab
- Worse, There Will Be a Political Liability That Will Likely Be Converted into a Financial One in Terms of Making "Whole" Those School District Employees Who Lose Health Insurance Benefits and/or Suffer Premium Increases
- Both would Be to the Detriment of Funding for Other Programs
 Metropolitan Inter-County 5
 Association

Conclusions

- Enactment of SF 1459 Bears the Potential of Extraordinary Long Term Financial Risks for the State
 - The State/Local Governments Already Have Significant Long Term Financial Exposure in the Area of Pension Funding. Can We Afford to Make That Financial Exposure Worse?
 - This and Similar Proposals Have Been Studied on Four Different Occasions. Only Once Has It Been Concluded That Statewide Pooling Bears the Potential for Significant Savings
 - School Districts, Cities and Counties Already Pool for Casualty Insurance Purposes. If Statewide Pooling Was the "Silver Bullet" for Constraining or Lowering Health Care Costs, Wouldn't We Already Be Doing It?

Metropolitan Inter-County Association

den e la se		Adopted	3-21-05
	03/17/05	[COUNSEL] KC	SCS1459A-1
1	LOUFEY Senator moves to	amend S.F. No. 1459 as	s follows:
2	Page 3, after line 31,	insert:	
3	" <u>(i) Effective July 1</u> ,	2005, no contract ente	ered into
4	between an eligible employe	er and an eligible emplo	oyee or the
5	exclusive representative of	an eligible employee s	shall contain
6	provisions that establish o	cash payment in lieu of	health
7	insurance to an eligible em	nployee if the employee	is not
8	receiving such payment on c	or before June 30, 2005.	Nothing in
9	this section shall prevent	any eligible employee w	vho otherwise
10	qualifies for payment of ca	ash in lieu of insurance	e on June 30,
11	2005, to continue to receiv	ve this payment."	

-

	Adopted 3-24-05 [COUNSEL] CBS SCS1459A-3
1	Senator Kis (all moves to amend S.F. No. 1459 as follows:
2	Page 2, lines 6, 9, and 11, delete " <u>seven</u> " and insert " <u>six</u> "
3	Page 2, line 8, delete " <u>and</u> "
4	Page 2, line 10, before the period, insert " <u>; and</u>
5	(3) three members appointed by the governor pursuant to
6	section 15.0575"
7	Page 2, line 13, delete " <u>four</u> " and insert " <u>three</u> "
8	Page 2, delete lines 26 to 28
9	Page 2, line 29, delete " <u>(f)</u> " and insert " <u>(e)</u> "
10	Page 3, line 22, after the period, insert "The health plans
11	must use the quality and performance measurements established
12	for use by the state for its employee and public assistance
13	programs.
14	(g) The board must confer with the service cooperatives and
15	make a recommendation to the legislature on how health insurance
16	reserves currently held by the service cooperatives will be
17	dispensed."

		Adopted. 3-21-05
		03/18/05 [COUNSEL] KC SCS1459A-2
	1	Kiscader Senator moves to amend S.F. No. 1459 as follows:
	2	Page 3, after line 31, insert:
	3	"Subd. 5. [MCHA MEMBERSHIP AND ASSESSMENTS.] The board is
~	4	a contributing member of the Minnesota Comprehensive Health
	5	Association and must pay assessments made by the association on
	6	its premium revenues, as provided in section 62E.11, subdivision
	7	5, paragraph (b).
	8	Subd. 6. [PREMIUM TAX OBLIGATIONS.] The board must pay
	9	taxes on premiums as provided in section 297I.05, subdivision 5,
	10	paragraph (c)."
	11	Page 3, line 32, delete "5" and insert "7"
	12	Page 4, line 3, delete " $\underline{6}$ " and insert " $\underline{8}$ "
	13	Page 4, after line 12, insert:
~	14	"Sec. 2. Minnesota Statutes 2004, section 62E.02,
	15	subdivision 23, is amended to read:
	16	Subd. 23. [CONTRIBUTING MEMBER.] "Contributing member"
	17	means those companies regulated under chapter 62A and offering,
	18	selling, issuing, or renewing policies or contracts of accident
	19	and health insurance; health maintenance organizations regulated
	20	under chapter 62D; nonprofit health service plan corporations
	21	regulated under chapter 62C; community integrated service
	22	networks regulated under chapter 62N; fraternal benefit
	23	societies regulated under chapter 64B; the Minnesota employees
	24	insurance program established in section 43A.317, effective July
~~~	25	1, 1993; and joint self-insurance plans regulated under chapter
	26	62H; and the Minnesota School Employee Insurance Board created
	27	under section 62A.662. For the purposes of determining
	28	liability of contributing members pursuant to section 62E.11
	29	payments received from or on behalf of Minnesota residents for
	30	coverage by a health maintenance organization $\mathbf{er}_{, \mathbf{a}}$ community
	31	integrated service network, or the Minnesota School Employee
	32	Insurance Board shall be considered to be accident and health
	33	insurance premiums.
	34	Sec. 3. Minnesota Statutes 2004, section 62E.10,
	35	subdivision 1, is amended to read:
	36	Subdivision 1. [CREATION; TAX EXEMPTION.] There is

Section 3

#### [COUNSEL ] KC SCS1459A-2

03/18/05

established a Comprehensive Health Association to promote the 1 public health and welfare of the state of Minnesota with 2 membership consisting of all insurers; self-insurers; 3 fraternals; joint self-insurance plans regulated under chapter 4 62H; the Minnesota employees insurance program established in 5 section 43A.317, effective July 1, 1993; the Minnesota School 6 Employee Insurance Board created under section 62A.662; health 7 maintenance organizations; and community integrated service 8 networks licensed or authorized to do business in this state. 9 The Comprehensive Health Association is exempt from the taxes 10 imposed under chapter 297I and any other laws of this state and 11 all property owned by the association is exempt from taxation. 12 Sec. 4. Minnesota Statutes 2004, section 62E.11, 13

14 subdivision 5, is amended to read:

Subd. 5. [ALLOCATION OF LOSSES.] (a) Each contributing 15 member of the association shall share the losses due to claims 16 expenses of the comprehensive health insurance plan for plans 17 issued or approved for issuance by the association, and shall 18 share in the operating and administrative expenses incurred or 19 estimated to be incurred by the association incident to the 20 conduct of its affairs. Claims expenses of the state plan which 21 exceed the premium payments allocated to the payment of benefits 22 23 shall be the liability of the contributing members. Contributing members shall share in the claims expense of the 24 25 state plan and operating and administrative expenses of the association in an amount equal to the ratio of the contributing 26 member's total accident and health insurance premium, received 27 from or on behalf of Minnesota residents as divided by the total 28 accident and health insurance premium, received by all 29 30 contributing members from-or on behalf of Minnesota residents, as determined by the commissioner. Payments made by the state 31 32 to a contributing member for medical assistance, MinnesotaCare, or general assistance medical care services according to 33

34 chapters 256, 256B, and 256D shall be excluded when determining
35 a contributing member's total premium.

36

(b) In making the allocation of losses provided in

03/18/05

paragraph (a), the association's assessment against the 1 Minnesota School Employee Insurance Board must equal the product 2 of (1) the percentage of premiums assessed against other 3 association members; (2) .3885; and (3) premiums received by the 4 Minnesota School Employee Insurance Board. For purposes of this 5 calculation, premiums of the board used must be net of rate 6 credits and retroactive rate refunds on the same basis as the 7 premiums of other association members. 8 Sec. 5. Minnesota Statutes 2004, section 297I.05, 9 subdivision 5, is amended to read: 10

Subd. 5. [HEALTH MAINTENANCE ORGANIZATIONS, NONPROFIT HEALTH SERVICE PLAN CORPORATIONS, AND COMMUNITY INTEGRATED SERVICE NETWORKS, AND THE MINNESOTA SCHOOL EMPLOYEE INSURANCE BOARD.] (a) Health maintenance organizations, community integrated service networks, and nonprofit health care service plan corporations are exempt from the tax imposed under this section for premiums received in calendar years 2001 to 2003.

(b) For calendar years after 2003, a tax is imposed on
health maintenance organizations, community integrated service
networks, and nonprofit health care service plan corporations.
The rate of tax is equal to one percent of gross premiums less
return premiums received in the calendar year.

(c) <u>A tax is imposed on the Minnesota School Employee</u>
<u>Insurance Board under section 62A.662</u>. The rate of tax is equal
<u>to .36 percent of gross premiums less return premiums received</u>
<u>in the calendar year</u>.

27 (d) In approving the premium rates as required in sections 28 62L.08, subdivision 8, and 62A.65, subdivision 3, the 29 commissioners of health and commerce shall ensure that any 30 exemption from tax as described in paragraph (a) is reflected in 31 the premium rate.

32 (d) (e) The commissioner shall deposit all revenues,
33 including penalties and interest, collected under this chapter
34 from health maintenance organizations, community integrated
35 service networks, and nonprofit health service plan corporations
36 , and the Minnesota School Employee Insurance Board in the

#### [COUNSEL ] KC SCS1459A-2

#### 03/18/05

1 health care access fund. Refunds of overpayments of tax imposed 2 by this subdivision must be paid from the health care access fund. There is annually appropriated from the health care 3 access fund to the commissioner the amount necessary to make any 4 refunds of the tax imposed under this subdivision." 5 Renumber the sections in sequence and correct the internal 6

7 references

8

Amend the title accordingly

[SENATEE ] mv

1 2	Senator Scheid from the Committee on Commerce, to which was referred
3 4 5 6	<b>S.F. No. 1459:</b> A bill for an act relating to insurance; creating a statewide health insurance pool for school district employees; appropriating money; proposing coding for new law in Minnesota Statutes, chapter 62A.
7 8	Reports the same back with the recommendation that the bill be amended as follows:
9	Page 2, lines 6, 9, and 11, delete " <u>seven</u> " and insert " <u>six</u> "
10	Page 2, line 8, delete " <u>and</u> "
11	Page 2, line 10, before the period, insert " <u>; and</u>
12	(3) three members appointed by the governor pursuant to
13	section 15.0575"
14	Page 2, line 13, delete " <u>four</u> " and insert " <u>three</u> "
15	Page 2, delete lines 26 to 28
16	Page 2, line 29, delete " <u>(f)</u> " and insert " <u>(e)</u> "
17	Page 3, line 22, after the period, insert "The health plans
18	must use the quality and performance measurements established
19	for use by the state for its employee and public assistance
20	programs.
21	(g) The board must confer with the service cooperatives and
22	make a recommendation to the legislature on how health insurance
23	reserves currently held by the service cooperatives will be
24	dispensed."
25	Page 3, after line 31, insert:
26	"(i) Effective July 1, 2005, no contract entered into
27	between an eligible employer and an eligible employee or the
28	exclusive representative of an eligible employee shall contain
29	provisions that establish cash payment in lieu of health
30	insurance to an eligible employee if the employee is not
31	receiving such payment on or before June 30, 2005. Nothing in
32	this section shall prevent any eligible employee who otherwise
33	qualifies for payment of cash in lieu of insurance on June 30,
3.4	2005, to continue to receive this payment.
35	Subd. 5. [MCHA MEMBERSHIP AND ASSESSMENTS.] The board is a
36	contributing member of the Minnesota Comprehensive Health
37	Association and must pay assessments made by the association on
38	its premium revenues, as provided in section 62E.11, subdivision

[SENATEE ] mv SS1459R

	1	5, paragraph (b).
	2	Subd. 6. [PREMIUM TAX OBLIGATIONS.] The board must pay
Sec. 1	3	taxes on premiums as provided in section 2971.05, subdivision 5,
لتغفيله	4	paragraph (c)."
	5	Page 3, line 32, delete "5" and insert "7"
	6	Page 4, line 3, delete " <u>6</u> " and insert " <u>8</u> "
	7	Page 4, after line 12, insert:
	8	"Sec. 2. Minnesota Statutes 2004, section 62E.02,
	9	subdivision 23, is amended to read:
	10	Subd. 23. [CONTRIBUTING MEMBER.] "Contributing member"
	11	means those companies regulated under chapter 62A and offering,
	12	selling, issuing, or renewing policies or contracts of accident
	13	and health insurance; health maintenance organizations regulated
27	14	under chapter 62D; nonprofit health service plan corporations
	15	regulated under chapter 62C; community integrated service
	16	networks regulated under chapter 62N; fraternal benefit
	17	societies regulated under chapter 64B; the Minnesota employees
	18	insurance program established in section 43A.317, effective July
	19	1, 1993; and joint self-insurance plans regulated under chapter
	20	62H; and the Minnesota School Employee Insurance Board created
	21	under section 62A.662. For the purposes of determining
	22	liability of contributing members pursuant to section 62E.11
	23	payments received from or on behalf of Minnesota residents for
	24	coverage by a health maintenance organization $\mathbf{er}_{, \mathbf{a}}$ community
	25	integrated service network, or the Minnesota School Employee
	26	Insurance Board shall be considered to be accident and health
•	27	insurance premiums.
	28	Sec. 3. Minnesota Statutes 2004, section 62E.10,
	29	subdivision 1, is amended to read:
	30	Subdivision 1. [CREATION; TAX EXEMPTION.] There is
	31	established a Comprehensive Health Association to promote the
	32	public health and welfare of the state of Minnesota with
	33	membership consisting of all insurers; self-insurers;
	34	fraternals; joint self-insurance plans regulated under chapter
	35	62H; the Minnesota employees insurance program established in
	36	section 43A.317, effective July 1, 1993; the Minnesota School

#### [SENATEE] mv SS1459R

Employee Insurance Board created under section 62A.662; health maintenance organizations; and community integrated service networks licensed or authorized to do business in this state. The Comprehensive Health Association is exempt from the taxes imposed under chapter 297I and any other laws of this state and all property owned by the association is exempt from taxation. Sec. 4. Minnesota Statutes 2004, section 62E.11,

'

8 subdivision 5, is amended to read:

Subd. 5. [ALLOCATION OF LOSSES.] (a) Each contributing 9 member of the association shall share the losses due to claims 10 expenses of the comprehensive health insurance plan for plans 11 issued or approved for issuance by the association, and shall 12 share in the operating and administrative expenses incurred or 13 estimated to be incurred by the association incident to the 14 conduct of its affairs. Claims expenses of the state plan which 15 exceed the premium payments allocated to the payment of benefits 16 shall be the liability of the contributing members. 17

18 Contributing members shall share in the claims expense of the state plan and operating and administrative expenses of the 19 20 association in an amount equal to the ratio of the contributing member's total accident and health insurance premium, received 21 from or on behalf of Minnesota residents as divided by the total 22 accident and health insurance premium, received by all 23 24 contributing members from or on behalf of Minnesota residents, 25 as determined by the commissioner. Payments made by the state 26 to a contributing member for medical assistance, MinnesotaCare, or general assistance medical care services according to 27 chapters 256, 256B, and 256D shall be excluded when determining 28 a contributing member's total premium. 29

(b) In making the allocation of losses provided in
paragraph (a), the association's assessment against the
Minnesota School Employee Insurance Board must equal the product
of (1) the percentage of premiums assessed against other
association members; (2) .3885; and (3) premiums received by the
Minnesota School Employee Insurance Board. For purposes of this
calculation, premiums of the board used must be net of rate

#### [SENATEE ] mv SS1459R

credits and retroactive rate refunds on the same basis as the
 premiums of other association members.

3 Sec. 5. Minnesota Statutes 2004, section 297I.05,
4 subdivision 5, is amended to read:

5 Subd. 5. [HEALTH MAINTENANCE ORGANIZATIONS, NONPROFIT 6 HEALTH SERVICE PLAN CORPORATIONS, AND COMMUNITY INTEGRATED 7 SERVICE NETWORKS, AND THE MINNESOTA SCHOOL EMPLOYEE INSURANCE 8 <u>BOARD</u>.] (a) Health maintenance organizations, community 9 integrated service networks, and nonprofit health care service 10 plan corporations are exempt from the tax imposed under this 11 section for premiums received in calendar years 2001 to 2003.

(b) For calendar years after 2003, a tax is imposed on health maintenance organizations, community integrated service networks, and nonprofit health care service plan corporations. The rate of tax is equal to one percent of gross premiums less return premiums received in the calendar year.

17 (c) <u>A tax is imposed on the Minnesota School Employee</u>
18 <u>Insurance Board under section 62A.662. The rate of tax is equal</u>
19 <u>to .36 percent of gross premiums less return premiums received</u>
20 <u>in the calendar year.</u>

(d) In approving the premium rates as required in sections 62L.08, subdivision 8, and 62A.65, subdivision 3, the commissioners of health and commerce shall ensure that any exemption from tax as described in paragraph (a) is reflected in the premium rate.

(d) (e) The commissioner shall deposit all revenues, 26 including penalties and interest, collected under this chapter 27 28 from health maintenance organizations, community integrated service networks, and nonprofit health service plan corporations 29 , and the Minnesota School Employee Insurance Board in the 30 health care access fund. Refunds of overpayments of tax imposed 31 by this subdivision must be paid from the health care access 32 There is annually appropriated from the health care 33 fund. access fund to the commissioner the amount necessary to make any 34 refunds of the tax imposed under this subdivision." 35 Renumber the sections in sequence 36

[SENATEE ] mv

SS1459R

Amend the title as follows:

1

9

10 11

12

13 14

Page 1, line 4, after the semicolon, insert "amending
Minnesota Statutes 2004, sections 62E.02, subdivision 23;
62E.10, subdivision 1; 62E.11, subdivision 5; 297I.05,
subdivision 5;"

And when so amended the bill do pass and be re-referred to the Committee on Health and Family Security. Amendments adopted. Report adopted.

her (Committee Chair)