

Minnesota Veterans Homes Board

Bonding Requests Senate Capital Investment Committee 2005

History - Minneapolis Veterans Home (1887)













History - Hastings (Orig. Built as State Hospital in early 1900's) (1978)







HISTORY - Luverne (1994)



HISTORY - Fergus Falls (1997)



Operating Beds

		Skilled	Dom
\$	Minneapolis*	341	61
+	Luverne	85	
*	Silver Bay	89	
0	Fergus Falls***	85	
4	Hastings**		200
	Total	600	356
4	Grand Total	861	current operating beds

- *Mpls leases space (Bldg 16) for Substance Abuse/Transitional Housing (Prodigal/Heilman)
- * Mpls has 16 bed Homeless Dual Diagnosis Pgm (Joint HUD/MVH Funded Pgm)
- **Hastings leases space to Dakota Cty Receiving for Detox/Transitional Housing.
- *** Fergus Falls Leases space for VA Outpatient Clinic

Operations - services provided

- Skilled Nursing
- Special Care Units -Dementia/Alzheimer's
- Domiciliary (Board & Care)Physical Therapy
- Occupational Therapy
- Speech Therapy
- Chiropractic (w/Dr.'s order)
- Recreational Therapy
- Dental
- Podiatry
- Optometry exams
- Hospice

- Social Services
- Mental Health Services
- Incentive Work Therapy
- Drug & Alcohol Counseling
- Transitional care
- Spiritual Care
- Volunteer Programs
- Transportation
- VA CBOC (Fergus Falls)
- Education Affiliations serve as training site
- Geriatric Research Programs with VA/University of MN

Demographics

- Minnesota will have 1.6 million persons age 65 and over by 2030, representing one out of four Minnesotans, compared to one out of every eight today. Even assuming that future elderly will be healthier, Minnesota will have twice the number of elderly with long term care needs in 2030 that it had in 2000
- Approximately 25% of Minnesota's homeless are Veterans.
- The average age of veterans in skilled beds is 78 and increasing.
- The veteran population in Minnesota is estimated at 442,000. It is anticipated that the number of veterans 85+ will peak in 2010, and decline gradually thru 2025.

Demographics

(skilled services)

Age/Yr	2000	2005	2010	2015	2020	2025
75-79	38989	34432	28742	22181	25784	30893
80-84	21554	25782	22607	18978	15027	17641
85+	8639	14867	19354	18865	16590	14002
Total	69182	75081	70703	60024	57401	62536

Waiting List (as of 1/11/05) www.mvh.state.mn.us

Bed Availability Facility Type of Bed No. of operating Beds Female Waiting List Approximate Wait 75 Men: 6-8 months; Women: 5-7 months Skilled Care 85 Domiciliary 199 0 1 week Transitional Housing 1 week Luverne Men: 2-4 months; Women: 12 months + Skilled Care 40 Minneapolis 16 Men: 2-4 months; Women: 2-4 months Domiciliary Skilled Care Limited assistance care: 10-12 318 months; Higher care levels: 10-12 months SCU -Alzheimers 91 See above Limited assistance care: 6-12 months; Higher care levels: 10-12 months Transitional Housing Silver Bay Skilled Care Men: 1/2 - 2 months; Women: 6-10 months SCU/Alzheimers Men: 4-5 months; Women: 6-8 months Waiting List total 455

Planning - Ongoing

PLANNING GOALS

- (1) To take care of what we have...
- (2) To create the most effective clinical setting for the care of Alzheimer's/dementia related illnesses (Alzheimer's - our number one diagnosis) by the development of special care units at all facilities...
- (3) Develop other services and initiatives for dealing with our growing/changing demand ...

PLANNING GOALS (cont)

- (4) Bringing all of our facilities up to today's long term care construction/environment standards...
- (5) Take advantage of other funding sources by leveraging Federal funding through the VA State Home Grant Program...
- (6) To develop a State-wide plan for the development of services for veterans

VA State Home Grant Submissions/Bonding Requests

		(State Home Grant Request	State Portion	Total
1	Asset Preservation	\$	-	\$ 11,006,000.00	\$ 11,006,000.00
2	Minneapolis - Adult Day Care	\$	1,915,550.00	\$ 1,031,450.00	\$ 2,947,000.00
3	Silver Bay - Clinical Upgrade	\$	2,501,850.00	\$ 1,347,150.00	\$ 3,849,000.00
4	Luverne - SCU Addition	\$	524,550.00	\$ 282,450.00	\$ 807,000.00
5	Minneapolis - Kitchen/Dining Renvation	\$	2,994,550.00	\$ 1,612,450.00	\$ 4,607,000.00
6	Fergus Falls - SCU 21 Bed Addition	\$	4,317,300.00	\$ 2,324,700.00	\$ 6,642,000.00
	Total Bonding Requests	\$	12,253,800,00	\$ 17,604,200.00	\$ 29,858,000.00

NOTE 1: These requests have not been adjusted for inflation of 8.63%

NOTE 2: The Governor has recommended \$6 milion for asset preservation and \$306,000 for the Luverne Alzheimer's Unit.

The Luverne project has been adjusted for inflation

VA State Home Grant Submissions/Bonding Requests


Minneapolis Drain Pipe Replacement

- Emergency project which entails replacing almost all the horizontal and vertical drain pipes in a 250 bed resident care building (46 risers).
- 50% of the drain pipes were identified to be a various stages of failure.
- Facility had begin to experience failures in the piping repairing as required.
- Original estimate \$1.1 million
- Final bid \$673,000
- Funded through use of CAPRA funds available at the end of the fiscal year and removed from the bonding list.


1. Asset Preservation

Please see current list - handout.

Minnesota Veterans Home - Minneapolis Asset Preservation Examples



Veterans Home - Minneapolis Asset Preservation Examples(Cont)



Historic Buildings on the campus require consistent maintenance because of the age of the structures.

2. Minneapolis - Adult Day Care



Minneapolis - Adult Day Services

- The Minnesota Long Term Care Initiative recommends continuum of care services.
- Veterans waiting for admission indicate a need and interest in an adult day service.

*{Tronnes-Reiling Study (1991)-CJ Olson Study-State-wide direction-Facility directed strategic plan-WAI Master Plan

Minneapolis - Adult Day Services (Cont)

- Introduces veterans to their preferred facility for care needs and eventual admission.
- Veterans' service organizations support the concept.
- Bonding request for remodeling of Building 4 makes unutilized space available for this service.
- VA has approved 65 % of the cost.

Minnesota Veterans Home-Minneapolis Adult Day Services (Cont)

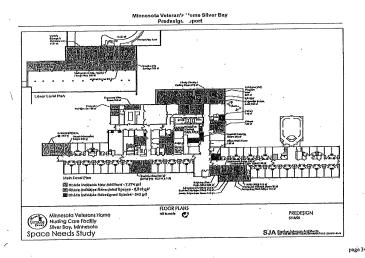
- Operations
 - 5-6 day/week
 - 8-10 hours/day
 - Serving approximately 35 clients per day
- ♦ The Adult Day Service Program would be self supporting and operationally budget neutral.

Minnesota Veterans Home-Minneapolis Adult Day Services (Cont)

- VA provides per diems up to 50% of cost up to \$74.00 per day
- Patient will pay difference



3. Silver Bay - Clinical Upgrade



Silver Bay Clinical Upgrade - Goals

- Correct Fire Marshall citation improve storage
- Correct space deficiencies
- Improve space use
- Bring space available up to current nursing home building standards
- Provide respite/hospice beds
- Intergenerational care
 - Adult Day Care
 - Child Day Care

Study/design development

- Compared existing space with Department of Veterans Affairs and MN Department of Health Building standards
- Identified space deficiencies
- Identified how existing space can be rearranged to correct deficiencies
- Developed plan for adding new space to correct deficiencies

Space Study/design development

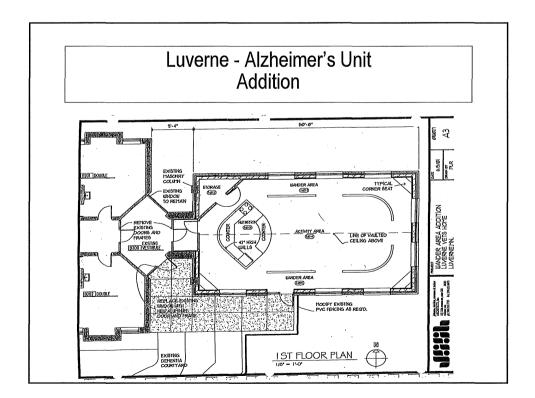
- Plan includes utilization of an undeveloped basement area for storage/vehicle garage
- Reviewed Lake County gap analysis for elder services
- Developed adult day care proposal to meet needs of veterans in area who would benefit by adult day care obviating the need for a skilled care admission

Space Study/design development

- Developed child day care as a means to recruit and retain health care staff in an area difficult to attract new employees
- Developed design elements into roof design to align with clinical upgrade requirements - i.e.
 - * kitchen
 - entrances
 - administrative addition

Space Study/design development - Summary

- Corrects space deficiencies
- Brings facility up to current LTC standards improving resident care spaces
- Develops new services for veterans
- Meets community service needs
- Maximizes use of available federal funds (VA State Home Grant program - 65% share)



Luverne - Project Goals

- The addition of a resident activity area will serve to enhance the quality of life for the residents by reducing the institutional aspects of these spaces, and provides a community based nurturing environment.
- Reduce crowding
- Provide a wandering/activity area
- Provide appropriate dining space










Luverne

Wandering...is a natural behavior and characteristic of many people with dementia and can be a means of both physical and emotional release. For some, it is a coping mechanism to relieve stress and tension. It may be an expression of restlessness, boredom, or the need for exercise. And for some, it may be searching for a part of life lost to the disease or for a person, place, or object from the past.

Luverne

There is also an agitated kind of pacing that occurs with some individuals...since trying to stop the activity may increase agitation and cause anger and frustration, a better alternative is to encourage walking by providing safe, secure, and interesting paths to walk.



١,





Luverne - added value

Due to the steep grade in the area of the proposed addition, it will be more cost effective to construct taller foundation walls than to import and compact large quantities of engineered fill beneath the new addition. Since the volume would already exist, the facility can use this space for storage and protection of vehicles and mechanical space for the new addition.

Total Project Cost \$877,000 (Adjusted for inflation)

State's 35% share \$ 306,000






Minneapolis - Kitchen/Dining Renovation

The kitchen was constructed in 1979. A pre-design study recommended the following:

- Current Replace outdated equipment
- Improve physical layout
- Meet National Sanitation Foundation equipment standards
- Meet Minnesota Mechanical Code for ductwork and hoods
- Construct kitchen to meet standards for food preparation

Kitchen/Dining Remodeling



Minneapolis Dining/Kitchen Renovation

- Goals
 - Improve operational efficiency
 - Hot food production would be relocated to better service the cafeteria serving line and new tray assembly area
 - Hot food production equipment would be upgraded to provide menu flexibility and offer ergonomic and labor saving advantages.

Minneapolis Dining/Kitchen Renovation

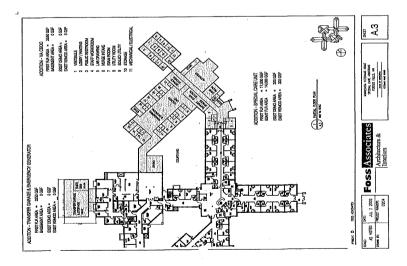
- Cold food production and mixing would be located adjacent to the refrigerator for better access and improved safe food handling practices.
- Expand storage areas
- Improve/expand dining accommodations staff and private family dining rooms
- Improve tray service system

Dining/Kitchen Renovation

- Operating Budget impact
 - Layout and traffic improvements and equipment upgrades improve staff efficiency
 - Reduced energy costs due to upgraded exhaust hood, and associate make-up air and ventilation systems
 - Reduce maintenance costs due to upgraded equipment and finishes
 - Reduced food cost through the potential for increased bulk-buying accommodated by new storage capacity

Estimated Total Cost \$4,375,000

Fergus Falls - Special Care Unit Addition



Project Goals

- To meet the increased demands for skilled nursing beds waiting list ranges from 50-80
- Effectively manage Alzheimer's/dementia residents in a special setting.
- Meet agency goals of providing appropriate settings for residents with special needs which assists in improving the quality of care and services provided.

Background

- Active waiting list of 50 80 applicants
- Inactive waiting list of 15
- 59% of the residents are affected by dementia or Alzheimer's
- Many are in need of dedicated space and programs to meet their everyday needs
- A well designed environment can help maintain dignity, support functional independence, and enhance the sense of well-being.

Project

- Create special care unit with 21 beds
 - 4 semi-private rooms
 - 9 private rooms
 - 2 semi-private rooms (respite/swing beds)
- Provide dedicated (lease space) to US DVA CBOC

Operational Funds Required

- ♦ Total additional square footage of 36,800
 - Dementia/Wandering unit 17,000sf
 - Lower level 14,000sf
 - Garage/generator 3250sf
 - VA CBOC 2550sf
- Annual operational costs (State appropriated funds) projected at:
 - \$2,194,000 (estimated total biennium cost)
 - * 31 FTE

Project

- Total project cost \$6,642,000
 - project submitted to US DVA for state home grant funds - 65% - \$4,317,000
 - Project conditionally approved by VA pending State's 35% commitment of \$2,325000

Planning Goals

- (1) To take care of what we have...
 - → Asset Preservation
 - → Minneapolis Dining/Kitchen Renovation
- (2) To create the most effective clinical setting for the care of Alzheimer's/dementia related illnesses (Alzheimer's - our number one diagnosis) by the development of special care units at all facilities...
 - → Luverne SCU addition
 - → Fergus Falls 21 bed SCU Unit

Planning - Ongoing

PLANNING GOALS

- (3) Develop other services and initiatives for dealing with our growing/changing demand ...
 - → Fergus Falls 21 Bed SCU addition
 - → Minneapolis Adult Day Care
 - → Silver Bay Adult Day Care

PLANNING GOALS (cont)

- (4) Bringing all of our facilities up to today's long term care construction/environment standards...
 - → Silver Bay Clinical update
 - → Minneapolis Kitchen/Dining
 - → Luverne SCU Addition

PLANNING GOALS (cont)

- (5) Take advantage of other funding sources by leveraging Federal funding through the VA State
 - → Home Grant Program...
 - → Luverne SCU Addition
 - → Mpls Adult Day Care
 - → Mpls Kitchen/Dining Renovation
 - → Silver Bay Clinical Upgrade
 - → Fergus Falls 21 bed SCU Addition
 - * \$6.5 Million to leverage \$12.2 Million in VA State Home Grant Funds

PLANNING GOALS (cont)

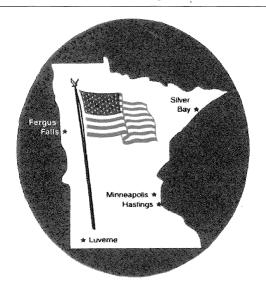
- (6) To develop a State-wide plan for the development of services for veterans
 - → In progress results in FY06 Bonding requests

Summary

Durton	Total Designated Cost	C4-4- D
Project:	Total Estimated Cost	State Portion
Asset Preservation	\$ 11,006,000	\$11,006,000
Minneapolis – Adult Day Care Adult Day Service*	\$ 2,947,000	\$ 1,031,000
Silver Bay- Clinical Upgrade Clinical Upgrade*	\$ 3,849,000	\$ 1,347,000
Luverne- SCU Addition*	\$ 877,000	\$ 306,000
Minneapolis- Kitchen/Dining Renovation*	\$ 4,607,000	\$ 1,612,000
Fergus Falls- SCU Bed Addition Alzheimer's Special Care Unit Bed Addition*	\$ 6,642,000	\$ 2,325,000
Total	\$ 29,928,000	\$ 17,628,000

- Submitted for US Department of Veterans Affairs State Home Grant Fund (65%)
 Luverne project adjusted for inflation

Thank you



Declaration	Cost	Asset Preservation Project list - as of 1/7/2005	Cost
Project Description Silver Bay	(000's)	Comments	(000's
lurse Call/Communication System	\$45	Replace- high repair cost identified	\$45
lew coil for Air handler #2	\$10	Replace- high maintenance item	\$10
ish room floor replacement	\$10	safety and sanitary issues	\$10
lew Generator	\$75	Increase size of Generator	\$75
turner Units/Boilers	\$25	Worn- need new - fuel burner deficiency Upgrade boiler	\$25
eraft system - Boiler #2 tesident Room Floor Restoration	\$15 \$140	Re-construct floor sub structure - vinyl inlaid	\$15 \$140
Valk in Freezer - Kitchen	\$25	Larger capacity - better location	Ψ1 4 0
ishwasher heater	\$10	large ongoing repair item	
DC 'Bldg control system	\$22	Utilities lowered as result of managing bldg. With computer controls	
Silver Bay Total	\$377	Subtotal	\$320
Luverne			
reen Wing Living Room Alteration Iain Entry Canopy	\$87	Resident Program Improvement Enclose front entry /Resident comfort-protection	\$87
nain Entry Canopy Install Larger Port Phone System	\$100 \$50	Need larger size port	\$100 \$50
ighting Retro-fit	\$30	Utility deficiency noted	\$30
Nurse Call system	\$56	High repairs noted	\$56
hiller Replacement	\$350	Replace - High maintenance	
Luverne Total	\$673	Subtotal	\$323
Minneapolis			
mergency Lighting Study Project	\$275	Code/Fire marshall issue	\$275
ldg 17Central Bath Remodel	\$300	Upgrade - replace fixtures	\$300
ldg 9 Central Shower Tile Replacement	\$20	Water infiltration	\$20
ldg 6 Tub Room Floors	\$200	Need re-grading - sloping to drain	\$200
ire Alarm upgrades B-10 & 18	\$20	code compliance	\$20
ldg 17 Resident Bathroom Remodel	\$300	Replace tile, soiled walls	\$300
ldg 6 Central Bath	\$200	floor upgrade	\$200
ldg 17 Windows	\$300	Upgrade- Leakage Noted	\$300
ldg 18 Sprinkler System	\$40	code compliance	\$40
ignage - Bldg's and Campus directional	\$150	Campus Egress	\$150
ridge Repairs	\$100	Mn.Dot Bridge inspection	\$100
Bldg 15 -Agency Educ. Center of excellence	\$150	Remodel lower level into educ center	\$150
ldg 17 -Rehab Department upgrade/Pharmacy	\$250	Enlarge Pharmacy space-move to bldg 6	\$250
ampus Security	\$150	cameras-lighting-card swipe	\$150
ldg 14 Roof Replacement, Power Plant	\$100	Roof failure	\$100
ldg 14 A Window Replacement, Wood Shop	\$100	windows inoperable - non insulated metal frames	\$100
dg 17 ceilings	\$125	replace tile -decorate	\$125
uck Pointing Historic Bldgs campus	\$100	Mortar cracks noted between bricks - Monitor- repair	\$100
dg 9 - Ventilate/repair exterior walls	\$200	leaching of moisture into bldg -exterior walls	\$200
ldg 17 - New Freight Elevator	\$600	New elevator shaft-cab	
entral chiller plant - Campus	\$1,500	economics - maintenance	
dg 6 maintenance catwalks	\$20	maintenance - egress issues	
dg 17 Remodel Central Dayrooms	\$350	Resident care issue Decorate Potential water infiltration resident activity space	
dg 6 Exterior Foundation water proof	\$750	Subtotal	\$3,080
Minneapolis - Total astings	\$6,300	Subjutal	φ3,000
epair Shower Floor 23-308, partitions	\$45	floor cracks- leaking; partition replacement	\$45
-23-Air Conditioning Unit - Canteen	\$10	Climate control for shelf stock	\$10
-23 Access Ladder - roof	\$10	Safety egress for maintenance staff	\$10
-23 - Handi-cap lifts-Chapel-Medical Records	\$130	Handicapped egress for east level	\$130
dg 23 - Expand 415, 419, & nursing wait area	\$120	program space upgrade	\$120
dg 30 & 33 Fire Alarm System	\$65	Upgrade to a reliable system	\$65
dg 20 Water Heaters-w DDC controls	\$65	Utility Deficiencies noted	\$65
dg 23 - tile floor in 160 and 162,VCT in laundry DC maintenance program- campus	\$12 \$65	Flooring substructure upgrade and floor Identify operational efficiencies	\$12 \$65
ampus Parking lots-B-25 road- curbs	\$350	Re-construct campus parking lots	\$350
23 Winter Cooling in Kitchen	\$10	Climate control - Food prep area	\$10
23- Install roof above new Handicap- ramp	\$40	Enclose area above handicaped egress entrance	\$40
oor Lock System - Campus	\$130	Upgrade campus security	\$130
pgrade Telephone System - Campus	\$15	Larger Port size - capacity needed	\$15
dg. 23 Knee Wall behind, tiered	\$100	ergonomics issue - lawn mowing	\$100
dg 23 - Rebuild Stairs, windows	\$150	Terazzo floor and step repair/replacement	\$150
dg 23 Re-roof above kitchen dg 23- re-roof above loading dock	\$50 \$50	Replace roof - out of warranty Exterior envelope - resident safety	\$50 \$50
dg 34 & 36 Elec Service	\$60	Security issue - no lighting in or around bldg	\$60
dg 25 Load Dock and Handicap Entrance	\$100	Ergonomics issue - Truck unloading	\$100
n Tube covers - B-23	\$75	Replace old damaged covers	\$75
ility Tunnel to B-33	\$100	Provide utilities to storage and mechanic garage	
dg 33 Windows and Overhead doors	\$65	Service transportation garage doors - large repairs noted	
ell pump and VFD, cap old well -Campus	\$150	upgrade campus water system	
dg 36, floor, doors, siding repair	\$25	Building needs misc. repair	
dg 23 Plaster Crafts Room,wall repair -Paint	\$10	repair plaster walls Improve resident rooms	
dg 25 Sprinkler Heads - Ceilings dg 23-Water proof ext. Connect storm to drain	\$10 \$650	Potential water infiltration - resident activity space	
dg 33 Ventilation System in Garage	\$30	OSHA requirement	
dg 25 Remove and replace sanitary sewer	\$40	Old tile system needs replacement	
Hastings Total	\$2,732	Subtotal	\$1,652
rgus Falls			
enerator upgrade	\$250	Increase output - wired to run facility - peak shaving Economics	\$250
corporate radius turns on main ducts-AH 1,2,3	\$30	Energy savings	\$30
dg#3 - Bldg renovation	\$25	needs roof, windows, floor leveling	\$25
esident room lift system	\$320	resident room remodeling to accommodate lift	\$320
re Lane access road	\$40 \$35	Re-construct road bed to include curb/asphalt energy savings- condensation reduction	
e-insulate roof valleys dg #2 - Re-build building	\$50	replace existing storm damaged building	
	\$750	Subtotal	\$625
Ferdus Fails Total	7.00		\$6,000
Fergus Falls Total	1	Governor's Recommendation	
MVH Agency Total Request	\$10,832	Asset Preservation	
	\$10,832		

BONDING 2005 (add 000 to each number)

Project	Gove	rnor	Sena	ate
Fund	2005 Rec's		S. F. 1 - 1/18/05	
U of M	Total	State	Total	State
	Project	Share	Project	Share
Systemwide-HEAPR Traditional	90,000	45,100	90,000	50,000
Duluth Life Science	14,000	10,103	15,100	10,100
Mpls-Kolthoff Hall-Chemistry Program-Renewal	24,000	17,381	26,100	17,400
Minneapolis-Education Sciences(was MRRC)	20,000	14,448	21,700	14,500
Academic Health Center-Renovation	15,750	10,428	17,400	11,600
Duluth - Recreational Sports Addition	12,000	0	13,000	8,700
Morris - District Facilities	8,000	2,890	8,690	5,800
Grand Rapids Research & Outreach Center			424	283
Bond	183,750	100,350	192,414	118,383

_		runu	2000 RE		0.1.1-	1/10/05
	U of M		Total	State	Total	State
! [Project	Share	Project	Share
ſ	Systemwide-HEAPR Traditional		90,000	45,100	90,000	50,000
- 1	Duluth Life Science		14,000	10,103	15,100	10,100
١	Mpls-Kolthoff Hall-Chemistry Program-Renews	al	24,000	17,381	26,100	17,400
	Minneapolis-Education Sciences(was MRRC)		20,000	14,448	21,700	14,500
-	Academic Health Center-Renovation		15,750	10,428	17,400	11,600
	Duluth - Recreational Sports Addition		12,000	. 0	13,000	8,700
ı	Morris - District Facilities		8,000	2,890	8,690	5,800
١	Grand Rapids Research & Outreach Center		·	,	424	283
- (•	Bond	183,750	100,350	192,414	118,383
· '				· · · · · · · · · · · · · · · · · · ·		
	MnSCU		Total	State	Total	State
			Project	Share	Project	Share
	HEAPR*		49,000	49,000	60,000	60,000
3	Winona SU - Pasteur Hall Science		11,118	7,412	11,118	7,412
,	MSU Moorhead - Hagen Hall Science		10,477	6,985	10,477	6,985
,	Century CTC Technology Center		4,888	3,259	4,888	3,259
	St Cloud SU - Centennial/Riverview		3,150	2,100	3,150	2,100
- 1	Lake Superior - Acad & Student Services		0,100	2,100	11,243	7,495
ĺ	St Cloud TC - Workforce/"G" Wing		1,065	710	15,056	10,037
2	South Central TC - Applied Lab		5,157	3,438	5,157	3,438
	Inver Hills CC Student Services		0,107	0,400	6,045	4,030
	Systemwide Science Lab Renovations		9,668	6,445	9,668	6,445
5	Systemwide Workforce Training Classrooms		2,173	1,449	6,083	4,055
,	Systemwide Technology-Updated Classsroom		2,000	1,333	4,019	2,679
,	Systemwide Demolition	15	1,625	1,083	1,625	1,083
	Systemwide Program Consolidation		0	•	2,173	
3	Systemwide Land Acquisition		0	0 0	2,173	1,449 1,449
)	Dakota TC - Info Tech & Telecomm		0			
			0	0	7,387	4,925
1	MSCTC Fergus Falls			0	7,604	5,069
2	MSCTC Moorhead - Science & Trades		0	0	7,061	4,707
3	Bemidji SU/TC - Bridgeman		0	0	10,863	7,242
4	MSC-SETC Winona		0	0	3,802	2,535
5	St Paul College - Construction Trades		0	0	10,993	7,329
6	MSU Mankato - New Science/Trafton Renov		0	0	2,560	1,707
7	St Cloud SU - Brown Hall/Math & Science		0	0	900	600
8	Rochester CTC - Health Science		0	0	12,759	8,506
9	Mpls CTC - Health & Science		0	0	900	600
0	Century CTC - Science & Library		0	0	1,000	667
1	Riverland CTC - Science Labs		0	0	5,540	3,693
2	ARCC Cambridge - Academic Bldg		0	0	10,483	6,989
3	FonduLac TCC - Library & Cultural Design		0	0	635	423
4	MSU Moorhead - MacLean Design		0	.0	500	333
5	Central Lakes CTC - Heavy Equip & Music		0	0	5,953	3,969
6	Northland CTC - Workforce Add & Nursing		0	0	2,156	1,437
7	1	Total	100,321	83,214	243,971	182,647
8	*Excuding HEAPR, 1/3 used for user financed share	GO/UF	17,107	17,107	61,324	61,324
9	1	Bond	83,214	83,214	182,647	182,647

	Project	Governor	Senate
	Education	COVOLITO	
52			
1	Duluth Grant School	1,157	1,157
	Red Lake School - Capital Loan	24,040	24,040
1	East Metro Magnet/Crosswinds	1,083	1,083
	Library Capital Improvement Grants	0	2,000
1	Early Childhood Facilities	Ö	500
58	Bond	26,280	28,780
59			
	Minnesota State Academies		
61			
	Asset Preservation	4,255	4,255
	West Wing Noyes Phase Two	0	1,586
64	Bond	4,255	5,841
65			
	Perpich Arts Center		
67	. orpicit / title delite.		
	Asset Preservation	558	558
	Beta Building Demolition	525	525
	Alpha Building Renovation	810	810
71	Theater Capital Improvement	0	90
72	Bond	1,893	1,983
73	2010	.,,,,,,,,,,,,,,,,,,,,,,,,,,,,,,,,,,,,,,	
74	DNR		
75			l
76	Flood Hazard Mitigation Grants	20,000	[32,180]
77	Ada		500
78	Breckenridge		3.250
79	Canisteo Mine		1,000
80	Dawson		200
81	East Grand Forks		11,000
82	Montevideo	•	1,980
83	Golden Valley		300
84	Granite Falls		2,600
85	Green Meadow Dam		100
86	Inver Grove Heights		500
87	Little McDonald Lake		250
88	Minneapolis		200
89	Oakport Township		3,000
90	St Louis Park		1,000
91	Grand Marais Creek		2,600
92	Manston Slough		200
93	Whiskey Creek		200
94	Roseau River WMA		367
95	Palmville		323
96	Malung		110
97	Two River Ross Impoundment		100
98	Warren		400
99	Austin/Southeastern MN-Flood Damage Repair		2,000
100	Dam Repair and Removal	1,150	1,000
101	RIM - Critical Habitat Match	4,000	3,000
102	RIM - Wildlife Area Land Acquisition	12,000	10,000
103	Fisheries Acquisition & Improvement	1,050	1,050
104	Water Access Acquisition & Fishing Piers	3,500	3,500
105	Red River of the North Canoe Route	0	500
106	Stream Protection & Restoration	500	500
107	Reforestation	3,000	3,000
	Metro Greenways & Natural Areas	1,000	1,000
109	Native Prairie Bank Easements	1,000	1,000
	SNA's Acquisition & Development	300	1,000
	• • • • • • • • • • • • • • • • • • •		1

State Trail Acquisition & Development		Project	Governor	Senate
112 Goodhue Pioneer 560 560 130 131 130				
131 Gitchi Gami	1		2,000	
115 Blazing Star				
Shooting Star				5
117	1	•		. 1
Hearland Gateway 400				
191 Gateway 400				
Milltown				
Paul Bunyan 400 1,500 122 Paul Bunyan Hwy 197 500 123 Paul Bunyan Hwy 197 500 124 Freston-Forestville Blufflands 435 500 5		· · · · · · · · · · · · · · · · · · ·		1
Paul Bunyan Bridge				
Paul Bunyan Hwy 197 500				ş
Preston-Forestville Blufflands		, ,		.,
Casey Jones				· 1
Chester Woods Blufflands				1
MN River				1
Lake Koronis 365 County Forest Land Reforestation 1,000 1,00				1
County Forest Land Reforestation				
130		i e	1 000	
RIM - Wildlife Management Area Development 600 6		1 *	•	
State Forest and Forest Legacy Land Acquisition 1,000 2,000 1,		, ·		
Forest Roads & Bridges				3
State Park Acquisition 2,000 3,000		,		, i
Green Leaf State Park 1,000 State Park Bldg Dev 3,000 6,900 6,900		1	. , -	
State Park Bldg Dev 3,000 6,900		,	2,000	0,000
Red River Rec Area 2,900 Big Bog 1,400 Grand Portage 1,800 Lake Superior Safe Harbor 2,000 2,000 3,600 4,500 4,500 4,500 4,500 6100 Office Renovation 800 1,000 3,600 6100 Office Facilities Development 0 3,600 6100 Office Final Park Requisitions & Betterment [21,964] 6100 Office of Environmental Assistance 0 3,600 Office O		· '	3 000	e ann
Big Bog 1,400 Grand Portage 1,800 Lake Superior Safe Harbor 2,000 2,000		1	0,000	0,000
Grand Portage 1,800 Lake Superior Safe Harbor 2,000 2,000 2,000		i		
Lake Superior Safe Harbor				
Statewide Asset Preservation		I compared to the compared to	2 000	2 000
Field Office Renovation		, ·		
143 Office Facilities Development 0 3,600 144 Fergus Falls 1,300 3,600 146 Glenwood 2,300 1,000 147 Metro Regional Park Acquisitions & Betterment [21,964] 148 Metro Reg Parks Improvements 7,000 7,000 149 Grand Rounds National Scenic Byway 250 JD Rivers Urban Ag Awareness Center-Planning 50. 151 Henry Park 1,750 Hasting River Flats 0 1,000 152 Hasting River Flats 0 1,000 153 Minneapolis Parks-Lake of Isles Flood Mitigation 0 2,500 154 Ramsey County - Lake Links Trail 0 100 155 Como Park Zoo 300 300 Desnoyer Park - St Paul 0 388 Raspberry Island 0 5,676 158 S St Paul Port Crosby 0 5,000 Greater Minnesota Regional Parks 3,000 117,779 160 Bond 77,150 117,779 161 Bond 14,000 14,000 165 Bond 14,000 14,000			•	
Fergus Falls 1,300 Glenwood 2,300 Local Inititative Grants 1,000		1		
145		•	J	0,000
Local Inititative Grants		· · · · · · · · · · · · · · · · · · ·		
147 Metro Regional Park Acquisitions & Betterment [21,964] 148 Metro Reg Parks Improvements 7,000 7,000 149 Grand Rounds National Scenic Byway 250 JD Rivers Urban Ag Awareness Center-Planning 50 Thenry Park 1,750 151 Henry Park 1,750 Thenry Park 1,750 Thenry Park 1,750 152 Hasting River Flats 0 1,000 153 Minneapolis Parks-Lake of Isles Flood Mitigation 0 2,500 154 Ramsey County - Lake Links Trail 0 100 155 Como Park Zoo 300 300 156 Desnoyer Park - St Paul 0 388 157 Raspberry Island 0 5,676 S St Paul Port Crosby 0 5,000 159 Greater Minnesota Regional Parks 3,000 3,000 160 Bond 77,150 117,779 161 Bond 77,150 14,000 162 Bond 14,000 14,000 163 Bond 14,000 14,000 166 Bond 14,000 14,000 167 Capital Assistance Program Bond 4,000 4,000		1		1 000
148 Metro Reg Parks Improvements 7,000 7,000 149 Grand Rounds National Scenic Byway 250 7,000 7,000 150 JD Rivers Urban Ag Awareness Center-Planning 50 1,000 151 Henry Park 1,750 1,000 152 Hasting River Flats 0 1,000 153 Minneapolis Parks-Lake of Isles Flood Mitigation 0 2,500 154 Ramsey County - Lake Links Trail 0 100 155 Como Park Zoo 300 156 Desnoyer Park - St Paul 0 388 157 Raspberry Island 0 5,676 158 S St Paul Port Crosby 0 5,676 158 S St Paul Port Crosby 0 5,000 160 Bond 77,150 117,779 161 162 Pollution Control Agency 14,000 14,000 163 Bond 14,000 14,000 166 Bond 14,000 14,000 167 Copital Assistance Program Bond 4,000 4,000				
149 Grand Rounds National Scenic Byway 250 150		'	7.000	
JD Rivers Urban Ag Awareness Center-Planning			.,	.,555
Henry Park 1,750 Hasting River Flats 0 1,000		1	50.	
Hasting River Flats		_		
Minneapolis Parks-Lake of Isles Flood Mitigation 0 2,500		1 -	0	1.000
154 Ramsey County - Lake Links Trail 0 100 155 Como Park Zoo 300 156 Desnoyer Park - St Paul 0 388 157 Raspberry Island 0 5,676 158 S St Paul Port Crosby 0 5,000 159 Greater Minnesota Regional Parks 3,000 160 Bond 77,150 117,779 161 Pollution Control Agency 163 Closed Landfill Bonding 14,000 14,000 165 Bond 14,000 14,000 166 167 Office of Environmental Assistance 168 Capital Assistance Program Bond 4,000 4,000		1 -		
155		·		
Desnoyer Park - St Paul		1		
157 Raspberry Island 0 5,676 158 S t Paul Port Crosby 0 5,000 159 Greater Minnesota Regional Parks 3,000 160 Bond 77,150 117,779 161 162 Pollution Control Agency 163 164 Closed Landfill Bonding 14,000 14,000 165 166 167 Office of Environmental Assistance 168 169 Capital Assistance Program Bond 4,000 4,000			0	
158 S St Paul Port Crosby 0 5,000 159 Greater Minnesota Regional Parks 3,000 160 Bond 77,150 117,779 161 162 Pollution Control Agency 163 164 Closed Landfill Bonding 14,000 14,000 165 Bond 14,000 14,000 166 167 Office of Environmental Assistance 168 169 Capital Assistance Program Bond 4,000 4,000				
159 Greater Minnesota Regional Parks 3,000 Bond 77,150 117,779 161			Ō	
160 Bond 77,150 117,779 161				-,
161		1		117.779
Pollution Control Agency 14,000 14,000 14,000 14,000 14,000 14,000 14,000 14,000 165 8 8 8 8 8 8 8 8 8				
163 164 Closed Landfill Bonding 14,000 14,000 165 Bond 14,000 14,000 166 167 168 169 Capital Assistance Program Bond 4,000 4,000		Pollution Control Agency		
164 Closed Landfill Bonding 14,000 14,000 165 Bond 14,000 14,000 166 167 Office of Environmental Assistance Capital Assistance Program Bond 4,000 4,000				
165 Bond 14,000 14,000 166 167 168 169 Capital Assistance Program Bond 4,000 4,000		Closed Landfill Bonding	14,000	14.000
166 167 Office of Environmental Assistance 168 169 Capital Assistance Program Bond 4,000 4,000		<u> </u>	•	
167 Office of Environmental Assistance 168 169 Capital Assistance Program Bond 4,000 4,000				
168 169 Capital Assistance Program Bond 4,000 4,000			· · · · · · · · · · · · · · · · · · ·	
169 Capital Assistance Program Bond 4,000 4,000				
		Capital Assistance Program Bond	4,000	4,000

	Project		Gover	nor	Senate
	Water & Soil Resources Board				
172					
173	RIM & CREP Conservation Easements		23,000		23,000
174	Local Govt Road Wetland Replacement		4,362		4,362
175	Streambank, Lakeshore, Erosion Control		0		500
176	Area 2 Minn River Flooding		0		500
177	Canby Prairie Farm Center		0		935
178		Bond	27,362		29,297
179					
	Agriculture				
181	Rural Finance Authority Loans	UF	18,000		
	Joint Plant Pathology Research Facility		0		245
183	Ag Water Mgmt Research Partnership		619		619
184		Total	18,619		864
185		UF	18,000		0
186		Bond	619		. 864
187					
	Zoological Gardens				
189					
190	Zoo Master Plan Design/Construction		20,640		6,000
191	Asset Preservation		6,000		6,000
192		Bond	26,640		12,000
193				·	
	Administration				
195	DOT Transportation	THB	9,342		
196	Statewide CAPRA		4,000		4,000
	Agency Relocation	GF	4,882		
	Asset Preservation - Admin Properties		6,600		4,000
199	Ford Building Demolition		1,176		
200	Parking	UF	1,779		1,637
201	Cass Gilbert Park-Repairs		94		87
202	Worker's Memorial		0		400
203		Total	27,873		10,124
204		GF	4,882		0
205		UF	1,779		1,637
206		THB	9,342		0
207		Bond	11,870		8,487
208					
209	CAAPB				
210			_		
211	Design of Capitol Interior Renovation		0		1,200
212	Capitol Building Repair	ъ .	2,357		2,370
213		Bond	2,357		3,570
214	[A				
215	Amateur Sports Commission				
216	National Mallachall Contan Dhagail	D	•		0.000
217 218	National Volleyball Center Phase II	Bond	0		3,200
219	Military Affairs				
220	Williary Allairs				
220	Asset Preservation		4,000		4,000
221	Facility Life/Safety		1,000		1,000
	Facility Life/Salety	Bond			•
223 224		DONG	5,000		5,000
225	Veterans Affairs				
226	Veteralis Alians				
227	Minnesota WW II Memorial	Bond	670		670
228	IMMINGSOLD VAVA II IMEMORIAL	Dona	010		370
229					

	Project		Govern	or Senate	
	Public Safety				٦
	Blue Earth Regional Fire & Police		0	642	- 1
	Rochester Regional Pub Safety Training		0	627	- 1
233		Bond	0	1,269	口
	Transportation	· · · · · · · · · · · · · · · · · · ·			٦
236	Transportation				1
	Local Bridge Replacement		28,000	40,000)
	Local Road Improvement		10,000	10,000)
	Mankato Headquarters	THB	16,620		-
	Small Capital Projects	THB	4,128		
241	Rail Service Improvements		0	· 3,000	
242 243	Port Development Assistance Northstar Commuter Rail		0 37,500	3,700 37,500	- 1
	Duluth Aerial Lift Bridge		0 0	1,000	
245	Lake County - Forest Hwy 11		Ö	590	- 1
246	St Paul Holman Field Flood Protection		2,000		
247	St. Cloud Airport - Land Acquistion			2,000)
248	Metropolitan Council				-
249	Central Corridor Transitway-St. Paul to Mp	ls	0	5,250	- 1
250	Rush Line Corridor Bus Way		0	1,000	- 1
251 252	Red Rock Line Corridor Transitway	Total	0 98,248	1,000 105,040	- 1
253		THB	20,748	·	
254		Bond	77,500	105,040	- 1
255					
256	Metropolitan Council				٦
257	Cedar Ave Busway		10,000	•	
258		Bond	10,000		0
259	Model				\neg
260 261	Health				
262	HCMC Crisis Intervention Center		0	1,400	ا م
263		Bond	ō	1,400	
264					_
265	Human Services				٦
266					
267	St. Peter RTC New Facilities Sex Offender		3,259	3,259	- 1
268 269	Forensic Nursing Facility Systemwide Demolition/Redevelopment		12,600 6,150	1,600 5,000	- 1
270	Systemwide Roof Repair & Replacement		1,014	1,014	
271	Systemwide Asset Preservation		4,000	4,000	- 1
272	Grave markers at RTC's		0	300	
273		Bond	27,023	15,173	3
274					_
275	Veterans Home Board				
276	Agest Proposition		6 000	4.40	۱
277 278	U TO THE PARTY OF		6,000 0	4,400 1,03	
	Silver Bay Master Plan Renovation		0	1,03 1,34	
	Luverne Dementia Unit/Wander Area		306	30	- 1
	Mpls Dining/Kitchen Renovation		0	1,60	
282	Fergus Falls Special Care Unit		0	2,32	
283		ome	0	1,00	
284		Bond	6,306	12,00	9
285					_
286 287					
288	l l		84,844	71,37	ا م
289	1		11,000	10,00	1
290	1		20,848		ŏ
291	, ,	1	380	35	0
292		Bond	117,072	81,72	0
293					
294	,		4		
295	1		15,000		0
296 297	, -		14,380 10,000	16,28 10,00	
	Wastewater Infrastructure		10,000	30,60	
200	Tradicional initial and a delaire		10,000	30,00	۱ ۲

<u>Project</u>	Gove	rnor Senate
Wastewater Infrastructure Administration GF	200	
Wastewater Infrastructure Admin 600		
Aurora Sanitary Sewer 1,500	•	
Central Iron Range Sanitary Sewer 1,700 Duluth Sanitary Sewer 4,950	0	
Duluth Sanitary Sewer 4,950 Eagle Bend Sanitary Sewer 1,700	U	
Mille Lacs Area Sanitary Sewer 1,700		
Two Harbors Sanitary Sewer 1,500	0	
USDA Rural Dev-Corrective Action 5,000	Ū	
Impaired Water/Total Maximun Daily Load Grants	s 0	3,00
Mayo Clinic/U of M Biotechnology Facility	21,726	21,72
Rural Infrastructure	. 0	14,00
Buffalo Lake Garage & Street Repair	690	69
Burnsville Water Supply	0	3,50
Crookston & Red Lake Falls Riverbank Protection	ո 0	4,10
Detroit Lakes Regional Historical Pavilion and Ba	nd 0	50
Duluth Entertainment & Convention Center Arena	a 0	1,50
Lake Superior Zoo Master Plan	0	40
Gaylord Multicultural Center	0	37
Laurentian Energy Wood Yard	0	2,50
Lewis & Clark Rural Water System	2,000	2,00
Colin Powell Youth Leadership Center	4,595	2,00
Lowry Avenue Corridor	0	1,50
Minnesota Planetarium & Space Discovery Shubert Performing Arts & Educ Center	0	24,00
Minneapolis Sears Site-Renovation/Remodeling	0	10,00
Moorhead Hjemkomst Interpretive Center	0	5,00 1,00
Roseau Infrastructure-Flood Damage Repair	10,662	10,66
St Paul Bioscience Corridor	0,002	5,00
Ordway Center Renovation	· ·	8,00
St Paul Phalen Blvd	1,500	4,00
Winona Shakespeare Festival	. 0	25
Austin/Southeastern MN-Flood Damage Repair		2,00
Blooming Prairie-Flood Repairs 200		
Virginia Heating Systems - Planning		1,00
To		185,58
GF		
Во	nd 90,553	185,58
Housing Finance Agency		
Housing Finance Agency		
Permanent Supportive Housing Loans	20,000	20,00
Hennepin Ctny-Housing & Redevelopment	20,000	4,25
Bo	nd 20,000	24,25
	20,000	EA-T 9 EA
IRRRB		
Mesabi Station	0	1,80
Во	nd 0	1,80
MN Historical Society		
Historic Sites Asset Preservation	7,167	7,16
Fort Snelling Revitalization	1,979	1,97
Kelley Farm Land Acquisition	0	70
Maplewood Bruentrup Farm	0	15
Во	nd 9,146	9,99
Finance - Bond Sale Expense TH	ID 20	
Finance - Bond Sale Expense TH		1,02
To		· · · · · · · · · · · · · · · · · · ·
10	tai 134	1,02
General Obligation Bonds To	tal 743,974	975,70
Macheral Chination Bonns 'n		

6