This document is made available electronically by the Minnesota Legislative Reference Library as part of an ongoing digital archiving project. http://www.leg.state.mn.us/lrl/lrl.asp

State Budget and Tax Update LCPFP Budget Balancing Subcommittee Oct. 19, 2009



NATIONAL CONFERENCE of STATE LEGISLATURES

The Forum for America's Ideas

From a Presentation By Corina Eckl Fiscal Program Director



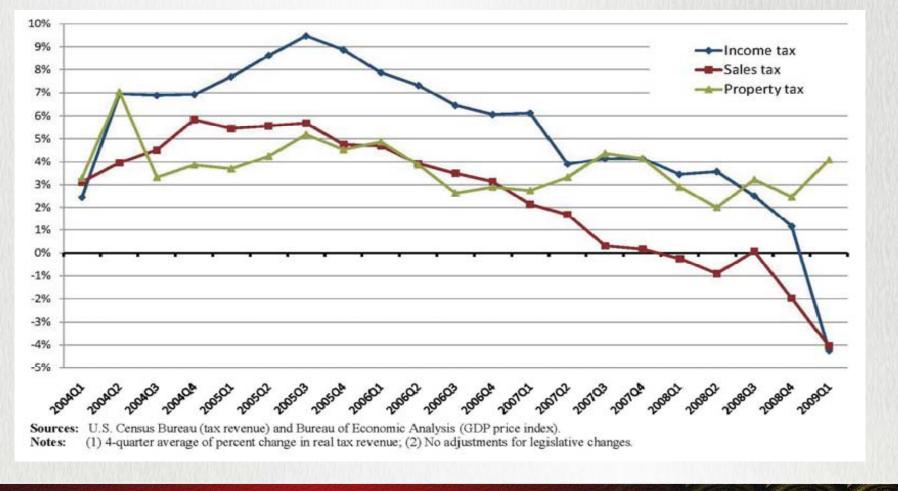
The Forum for America's Ideas

Overview

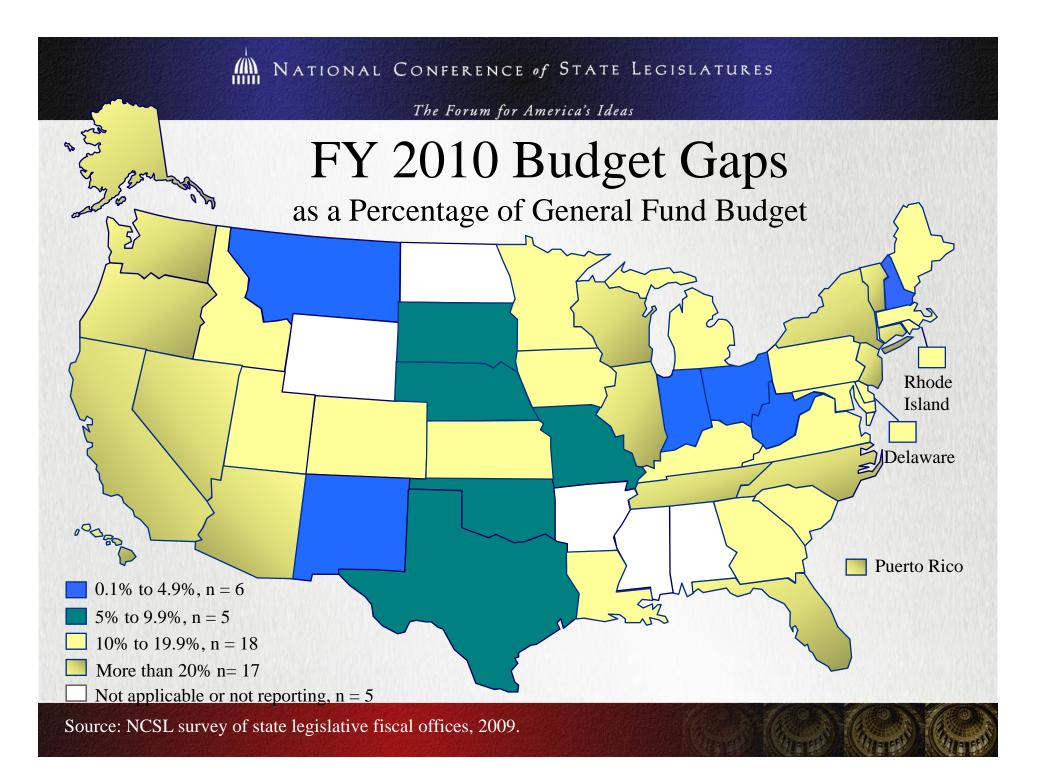
- The state fiscal situation is dire.
- The current revenue situation is nearly unprecedented, at least in recent decades.
- To date, states have reported a total estimated budget gap of \$382.8 billion (FY 2008 through FY 2012).

The Forum for America's Ideas

Year-Over-Year Percent Real Change in Major Taxes Four-Quarter Average of Percent Change



Source: The Nelson A. Rockefeller Institute of Government. State Revenue Report, July 2009.

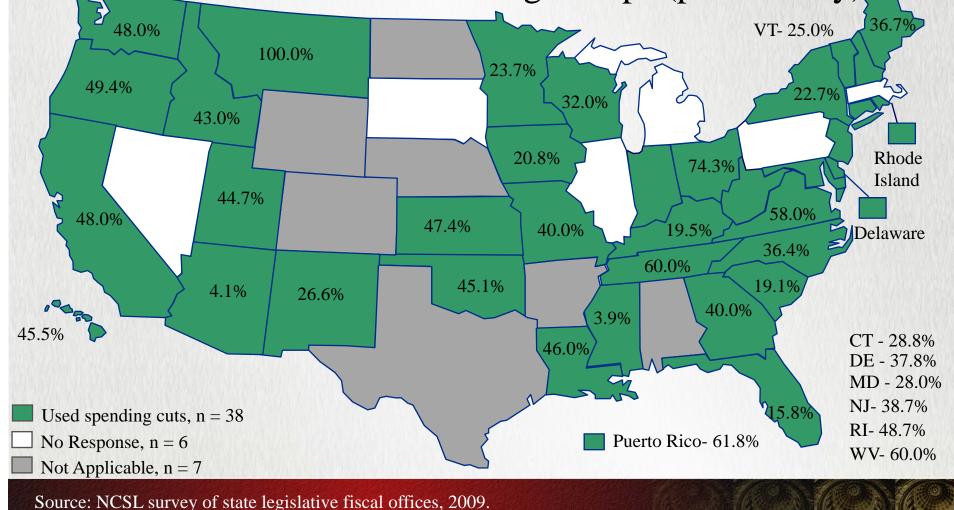


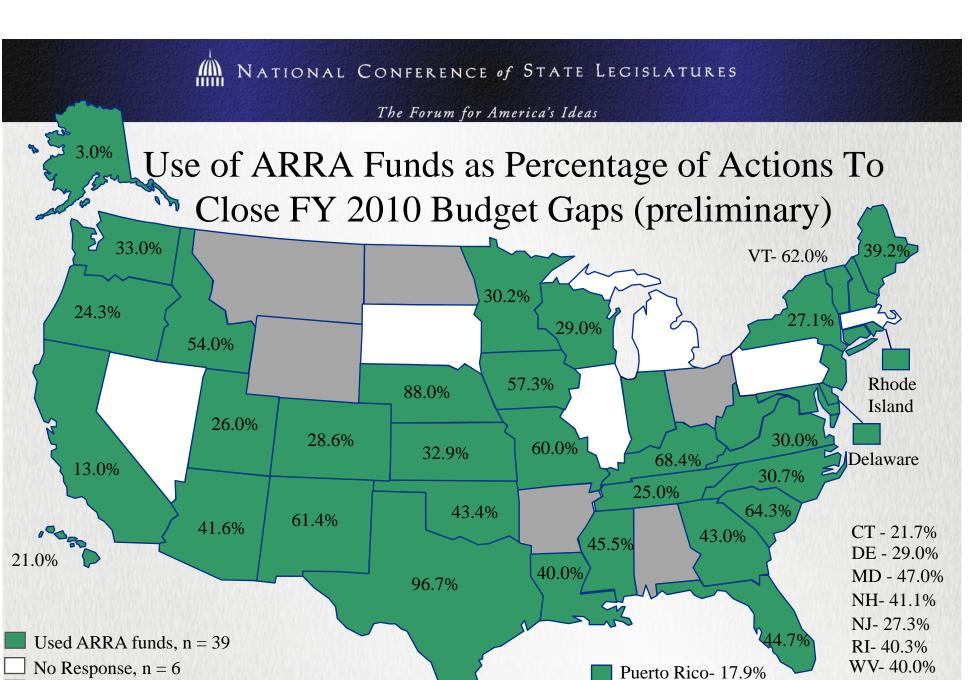


17.0%

The Forum for America's Ideas

Use of Spending Cuts as Percentage of Actions To Close FY 2010 Budget Gaps (preliminary)





Source: NCSL survey of state legislative fiscal offices, 2009.

Not Applicable, n = 6

The Forum for America's Ideas

Percentage Change in Total FY 2010 Operating Funds Without and With ARRA Funds (Selected States)

State	Percent Change <i>Without</i> ARRA	Percent Change <i>With ARRA</i>	State	Percent Change Without ARRA	Percent Change With ARRA
Alabama	-15.1%	7.6%	Nebraska	0.9%	6.5%
Georgia	-8.1%	-0.3%	New York	0.8%	7.3%
Hawaii	4.3%	11.3%	North Dakota	23.0%	38.5%
Idaho	-11.4%	-3.5%	Oklahoma	-6.4%	2.1%
Indiana	1.2%	7.0%	South Carolina	-3.2%	10.6%
Iowa	-3.2%	3.1%	South Dakota	0.0%	7.6%
Minnesota	-4.6%	2.7%	Vermont	-7.1%	-2.3%
Missouri	-9.7%	-0.6%	West Virginia	1.0%	8.0%



The Forum for America's Ideas

Budget Gap Numbers

Past and Current Recession

Past Re	ecession	Current Recession		
Fiscal Year	Amount (in Billions)	Fiscal Year	Amount (in Billions)	
2002	\$37.2	2008	\$12.8	
2003	\$79.0	2009	\$116.7	
2004	\$83.7	2010	\$144.8*	
2005	\$37.0	2011	\$61.6**	
2006	\$26.9	2012	\$46.9**	
Total	\$263.8	Total	\$382.8*	

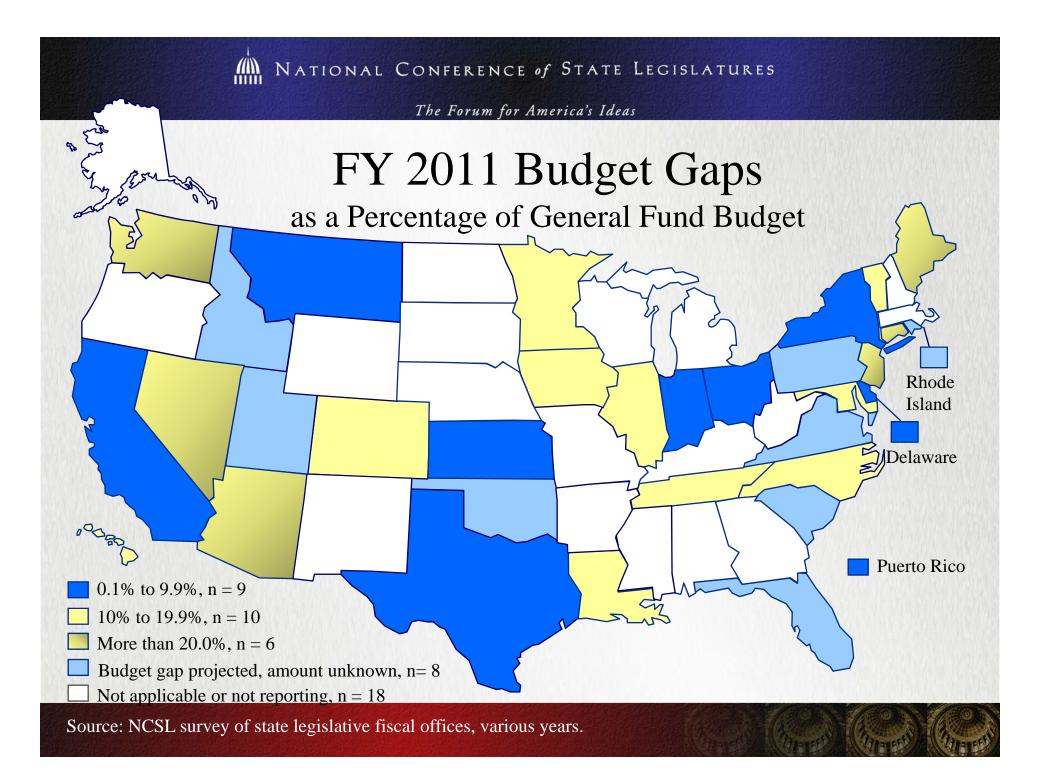
Past Recession: March 2001 to November 2001 (8 months)

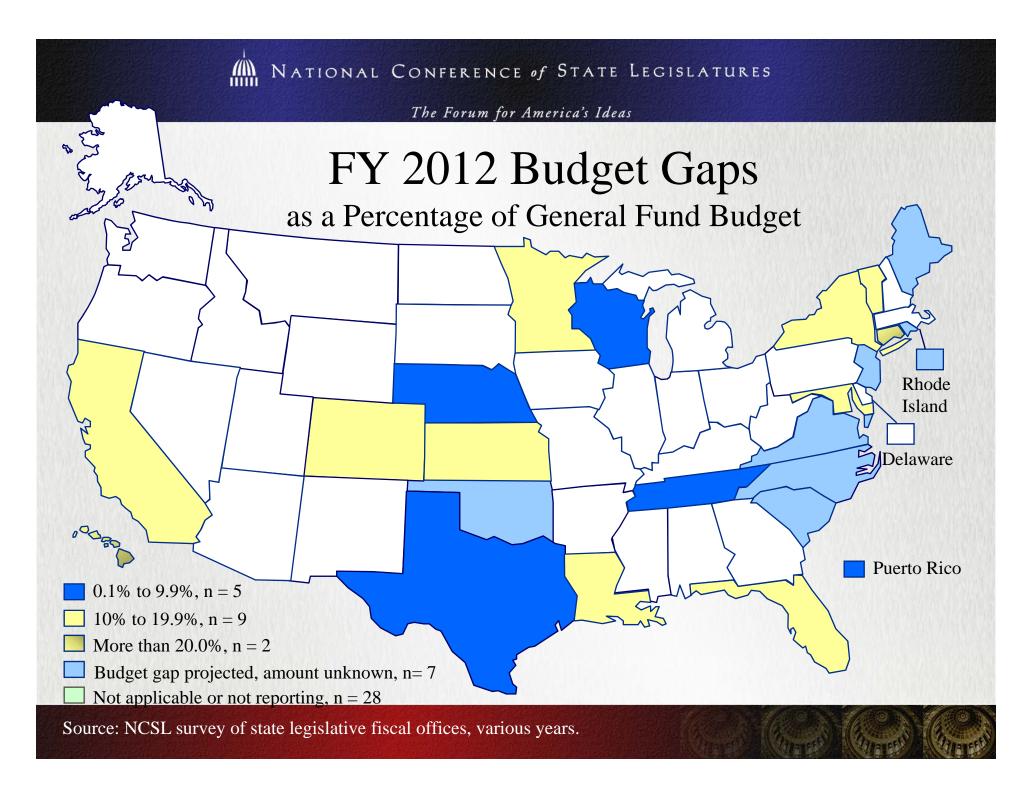
Current Recession: Began December 2007 to present (21 months)

*Preliminary figure

** Projected figure

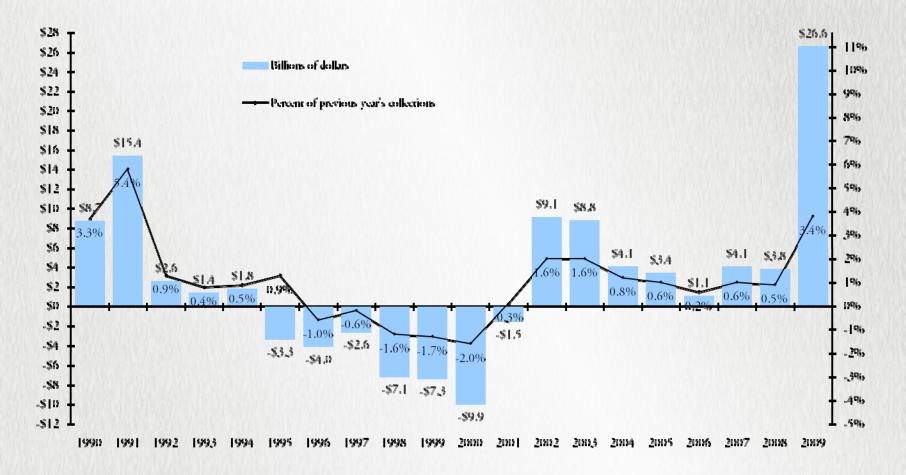
Source: NCSL survey of state legislative fiscal offices, various years.





The Forum for America's Ideas

Net State Tax Changes by Year of Enactment



Source: NCSL survey of legislative fiscal offices, various years. 2009 figures represent 44 reporting states. States not included are: AZ, HI, MI, OH, PA, and RI.



The Forum for America's Ideas

Conclusion

- The states are facing a "cliff" once ARRA funding ends.
- State governments will face budgetary problems at least 12 months after the US recession ends.
- States are bracing for prolonged fiscal problems.

www.ncsl.org

For more information