BONDING 2006(add 000 to each number)

	Project Fund		Request		Governor	
1	U of M		Total	State	State	
2			Project	Share	Share	
3	HEAPR		80,000	80,000	40,000	
4	Carlson School of Mgmt Expansion		39,900	26,600	26,600	
5	Duluth Labovitz School of Bus & Infrastructur	e	23,000	15,333	15,333	
6	Science Teaching & Student Services		62,000	41,334	41,334	
7	Medical Research Bldg/Infrastructure Ph 1		60,000	40,000	4,346	
8	Regional Centers & Stations		4,200	2,800	l ol	
9		Bond	269,100	206,067	127,613	
10						
11	MnSCU		Total	State	State	
12	· · · · · · · · · · · · · · · · · · ·	e e e e e e e e e e e e e e e e e e e	Project	Share	Share	
13	HEAPR*	GO	110,000	110,000	20,000	
14	MSU Mankato - New Science/Trafton Renov		32,900	21,944	21,944	
15	St Cloud SU - Math & Science Add & Renov		14,000	9,338	9,338	
16	Century CTC New Scienc/Library		19,900	13,273	13,273	
17	FonduLac TCC - Library & Cultural Addition		12,390	8,264	0	
18	MSU - Moorhead - MacLean Renovation		9,680	6,457	0	
19	Mpls CTC - Health & Science Renovation		18,874	12,589	12,589	
20	St Paul - Transp & Applied Tech Lab		3,000	2,000	2,000	
21	Bemidji SU - Sattgast Science Add & Renov		700	467	467	
22	MSC-SETC Red Wing - LRC & Student Servs	5	4,855	3,238	3,238	
23	Normandale CC - Classroom Renov & Add		5,125	3,418	3,418	
24	Inver Hills CC - Classroom Add & Renov		700	467	0	
25	St Cloud SU - Riverview Hall Renov		4,500	3,000	0	
26	Winona SU - Maxwell Hall Renov		11,186	7,461	7,461	
27	Systemwide Science Lab & Workforce		5,140	3,428	3,428	
28	Systemwide Demolition	GO	1,660	1,660	0	
29	Systemwide Property Acqusition		11,440	7,630	4,567	
30	North Hennepin - Bus & Tech Add & Renov		700	467	0	
31	Northland CTC - E Grand Forks - Nurs & Lib		600	400.	0	
32,	MSU Moorhead - Lommen Hall Add & Renov		600	400	0	
33	Lake Superior CTC - Health & Science		840	560	0	
34	Metropolitan SU - Smart Classroom Center		4,880	3,255	0	
35	Alexandria TC - Law Enforcement Center		840	560	0	
36	Metro/MCTC - Co-Located Law Enforcement		700	467	0	
37	NHED Mesabi - Eveleth - Industrial Shop		4,300	2,868	0	
38	Southwest MSU - Science & HRI Lab Renov		500	334	o	
39	Winona SU - Memorial Hall Expansion & Ren		400	267	0	
40	Project totals		280,410	224,361	101,732	
41	•	GO/UF	56,049	56,049	40,798	
42		Bond	224,361	224,345	101,732	
43						
44	Total Project/Recommendations		280,410	280,410	142,530	
45			200, 110	200,410	·¬∠,000	
46						
47						
47	· · ·					
40						

ı.

	Project	Reques	t	Governor
49	Education		<u> </u>	
50				· · ·
51	Nett Lake Facility Construction		10,698	0
52	Red Lake School - Capital Loan	1 · · · ·	55,383	10,000
53	Duluth Grant School		1,634	10,000
54	Osseo - NW Hennepin Regional Family Cntr		1,500	o
55	Library Capital Improvement Grants		2,000	0
56	Library Capital Improvement Grants	Bond	71,215	10,000
56 57		BUTIU	/1,210	10,000
58	Minnesota State Academies			
50 59	Minnesola State Academies			
	Asset Bressenuction		4 500	2 500
60	Asset Preservation		4,509	2,509
61	MSAD Frechette Renovation		5,557	5,557
62	Roads & Parking	Dand	1,525	0
63		Bond	11,591	8,066
64 65	Dernich Arte Conter			
65 66	Perpich Arts Center			
66	Accest Dressmustion		1.054	1.054
67	Asset Preservation	Devel	1,051	1,051
68		Bond	1,051	1,051
69	DND			
70	DNR			
71			40.000	
72	Flood Hazard Mitigation Grants		12,000	9,000
73	Dam Repair and Removal		2,000	2,000
74	Wildlife Area Acquisition & Improvement		20,000	15,000
75	Forestland Conservation Esements		10,000	10,000
76	State Parks - Rehab & Restoration		10,000	3,000
77	State Parks - Bldg Rehab		10,000	3,000
78	Fisheries		6,000	4,000
79	Reforestation of State Lands		6,000	4,000
80	State Forest Land Acquisition		6,000	4,000
81	State Parks - Land Acquisition		6,000	2,000
. 82	SNA's Acquisition & Dev		5,000	3,000
83	Water Access Acquis & Dev & Fishing Piers		5,000	3,000
84	State Trail Acquisition & Rehab Iniatiative-DN	R Request 5 Mill	32,110	2,000
85	Safe Harbors		3,000	0
86	Stream Restoration		2,000	2,000
87	Local Community Grants		2,000	0
88	Native Prairie		1,000	1,000
89	Waterfowl Habitat Structures		1,000	1,000
90	Fish Hatcheries		1,000	1,000
91	Metro Greenways & Natural Areas		1,000	0
92	Statewide Asset Preservation		3,000	2,000
93	Buying Out Trust Fund Lands	• *	5,000	1,000
94	Forest Roads & Bridges		2,000	0
95	Field Office Consolidation & Improvements	-	3,000	ŏ
96	Big Bog Recreation Area		1,600	0
90 97	Off-Road Vehicle Recreation Area	UF	1,500	1,500
97 98	Camper Cabins - Senate GO	UF	2,000	2,000
98 99		Total	159,210	75,500
		UF		
100			3,500	3,500
101		Bond	155,710	72,000

102	Project	Request		Governor
103	Pollution Control Agency	······		
104 105 106	Closed Landfill Bonding Capital Assistance Program	Dand	33,500 42,200	7,150 4,000
107 108		Bond	75,700	11,150
108	provide a state of the state of			
110				
111			25,400	25,400
112		GF	4,750	4,750
113			3,500	3,500
114		GF	700	700
115		01	5,000	0
116		GF	260	Ő
117			500	ő
118			500	Ő
119			2,200	0
120		Total	42,810	34,350
121		GF	5,710	5,450
122		Bond	37,100	28,900
123		Bond		20,000
124	Agriculture			
125		·	•	
126	Joint Biosafety Lab Facilities		1,500	1,500
127	Municipal Reforestation		20,000	0
128		Bond	21,500	1,500
129				
130	Zoological Gardens			
131				
132	Asset Preservation		10,000	8,000
133	Zoo Master Plan Design/Construction		16,000	13,000
134		Bond	26,000	21,000
135				
136	Administration Example			
137				
138	DOT Exterior	THB	10,161	10,161
	Statewide CAPRA		5,000	5,000
140	Asset Preservation - Admin Properties		5,862	5,862
			0,002	
141	Asset Preservation	GF	330	330
141 142		OTH		330 0
141 142 143	Asset Preservation Long Range Commuting Plan(Parking Fund) Long Range Commuting Plan		330	
141 142 143 144	Asset Preservation Long Range Commuting Plan(Parking Fund) Long Range Commuting Plan Lease Savings Opportunites	OTH GF	330 0 150 4,642	0
141 142 143 144 145	Asset Preservation Long Range Commuting Plan(Parking Fund) Long Range Commuting Plan Lease Savings Opportunites Lease Savings Opportunites	OTH GF GF	330 0 150 4,642 420	0 0 0 0
141 142 143 144 145 146	Asset Preservation Long Range Commuting Plan(Parking Fund) Long Range Commuting Plan Lease Savings Opportunites Lease Savings Opportunites Agency Relocation	OTH GF	330 0 150 4,642 420 500	0 0 0
141 142 143 144 145 146 147	Asset Preservation Long Range Commuting Plan(Parking Fund) Long Range Commuting Plan Lease Savings Opportunites Lease Savings Opportunites Agency Relocation New State Office Bldg Predesign & Design	OTH GF GF	330 0 150 4,642 420 500 3,000	0 0 0 0
141 142 143 144 145 146 147 148	Asset Preservation Long Range Commuting Plan(Parking Fund) Long Range Commuting Plan Lease Savings Opportunites Lease Savings Opportunites Agency Relocation New State Office Bldg Predesign & Design Stassen/Freeman Tunnel	OTH GF GF	330 0 150 4,642 420 500 3,000 2,482	0 0 0 200
141 142 143 144 145 146 147	Asset Preservation Long Range Commuting Plan(Parking Fund) Long Range Commuting Plan Lease Savings Opportunites Lease Savings Opportunites Agency Relocation New State Office Bldg Predesign & Design	OTH GF GF	330 0 150 4,642 420 500 3,000	0 0 0 200 0
141 142 143 144 145 146 147 148 149 150	Asset Preservation Long Range Commuting Plan(Parking Fund) Long Range Commuting Plan Lease Savings Opportunites Lease Savings Opportunites Agency Relocation New State Office Bldg Predesign & Design Stassen/Freeman Tunnel	OTH GF GF GF	330 0 150 4,642 420 500 3,000 2,482	0 0 0 200 0 0
141 142 143 144 145 146 147 148 149	Asset Preservation Long Range Commuting Plan(Parking Fund) Long Range Commuting Plan Lease Savings Opportunites Lease Savings Opportunites Agency Relocation New State Office Bldg Predesign & Design Stassen/Freeman Tunnel	OTH GF GF GF	330 0 150 4,642 420 500 3,000 2,482 400	0 0 200 0 0 0
141 142 143 144 145 146 147 148 149 150 151 152	Asset Preservation Long Range Commuting Plan(Parking Fund) Long Range Commuting Plan Lease Savings Opportunites Lease Savings Opportunites Agency Relocation New State Office Bldg Predesign & Design Stassen/Freeman Tunnel	OTH GF GF GF Total GF OTH	330 0 150 4,642 420 500 3,000 2,482 400 32,947	0 0 200 0 0 21,553
141 142 143 144 145 146 147 148 149 150 151	Asset Preservation Long Range Commuting Plan(Parking Fund) Long Range Commuting Plan Lease Savings Opportunites Lease Savings Opportunites Agency Relocation New State Office Bldg Predesign & Design Stassen/Freeman Tunnel	OTH GF GF GF Total GF	330 0 150 4,642 420 500 3,000 2,482 400 32,947 1,400	0 0 200 0 0 21,553 530

1:07 PM

	Project	Reque	est	Governor
155				
156	СААРВ			
157				
158	Capitol Interior Renovation - Phase 1		23,485	0
159	Capitol Interior Renovation - Phase 1	GF	2,916	0
160		Total	26,401	0
161		GF	2,916	0
162	·	Bond	23,485	0
163		· · · · · · · · · · · · · · · · · · ·		
164	Military Affairs			
165	a.			
166	Asset Preservation		5,200	5,200
167	Facility Life/Safety		1,000	1,000
168	Range Lead Abatement & Conversion	γ. A na ha na hagi kati na hagi pana g	1,029	1,029
169	Facility ADA Compliance		1,400	1,400
170		Bond	8,62 9	8,629
171		· · · · · · · · · · · · · · · · · · ·		
172	Transportation		·	
173				
174	Mankato Headquaters	тнв	18,228	18,228
175	Northstar Commuter Rail		60,000	60,000
176	Greater MN Transit		7,100	Ó
177	Hennepin Cnty Lowry Ave Bridge-CSAH #153	3	24,300	ol
	Local Bridge Replacement		70,000	30,000
179	Local Road Improvement		20,000	10,000
180	Chaska Truck Station	THB	6,949	6,949
181	Arden Hills Training Center Addition	THB	4,507	0
	Maple Grove/Osseo Truck Station	THB	11,677	ŏ
183	Rail Service Improvements		6,000	ő
184	Port Development Assistance		6,000	ő
185		Total	234,761	125,177
186		THB	41,361	25,177
187		Bond	193,400	100,000
188		Donu	155,400	100,000
189	Metropolitan Council		,	
190				
	1.35W/ Rue Ponid Transit		8 200	a 200
	I-35W Bus Rapid Transit		8,300	8,300
192	Central Corridor Transitway-St. Paul to Mpls		10,000	2,500
193	Cedar Ave Bus Rapid Transit		5,000	5,000
194	Metropolitan Regional Parks	Tabal	11,000	11,700
195		Total	34,300	27,500
196				
	Health			
198	· · · · · · · · · · · · · · · · · · ·			_
	Minneapolis/St Paul Water Interconnection		10,000	0
200	· · · · · · · · · · · · · · · · · · ·	Bond	10,000	0

202 Human Services 203 Moose Lake - Design/Construct Phase 1 44,580 44,580 204 Moose Lake - Design/Phase 2 3,200 3,200 205 Systemwide Demolifor/Redevelopment 7,000 7,000 207 St Peter - Construct New Program Bidg 2,500 2,500 208 Systemwide Asset Preservation 4,000 4,000 201 Systemwide Asset Preservation 4,000 4,000 214 Setter Preservation 10,005 6,000 214 Asset Preservation 2,261 0 214 Silver Bay Master Plan Renovation 4,861 0 214 Lowerne Dementia Unit/Wander Area 599 599 214 Pergus Pails Special Care Unit 7,699 6,37 214 Statings Supportive Housing 6,953 0 214 Pergus Pails Special Care Unit 7,699 6,37 226 Diade Care Unit 7,699 6,37 227 Corrections Stakopee Fence 5,89 4,922 <th>201</th> <th><u>Project</u></th> <th>Reque</th> <th>est</th> <th>Governor</th>	201	<u>Project</u>	Reque	est	Governor
204 Moose Lake - Design/Construct Phase 1 44,580 44,580 205 Moose Lake - Design Phase 2 3,200 3,200 205 Systemwide Demolition/Redevelopment 7,000 7,000 207 St Peter - Construct New Program Bidg 2,500 2,500 208 Systemwide - Campus Security/Safety 2,500 2,500 209 Systemwide Asset Preservation 4,000 4,000 211 Bond 65,280 65,280 212 Veterans Home Board - - 214 Asset Preservation 10,005 6,000 216 Mpls Emergency Power 2,261 0 217 Mplis Adult Day Care 2,261 0 218 Subre Bay Master Plan Renovation 5,331 5,331 219 Mplis Phase 2 - Assisted Living Cottage 20,104 0 214 Asset Preservation 175 0 214 Msset Preservation 5,331 5,331 217 Mplis Phase 3 - Skilled Nursing Development 175	202	Human Services			
205 Moose Lake - Design Phase 2 3,200 3,200 206 Systemwide Demolition/Redevelopment 7,000 7,000 207 St Peter - Construct New Program Bldg 2,500 2,500 208 Systemwide - campus Security/Safety 2,500 2,500 209 Systemwide - campus Security/Safety 2,500 1,500 2010 Systemwide - campus Security/Safety 2,600 4,000 2011 Bond 65,280 65,280 2012 Bond 65,280 65,280 2012 Veterans Home Board 2,457 2,457 214 Masset Preservation 10,005 6,000 215 Asset Preservation 4,851 0 216 Biter Bay Master Plan Renovation 5,331 5,331 217 Mpls Adult Day Care 2,663 0 218 Mastings Supportive Housing 6,953 0 214 Asster Hane Renovation 5,375 5,375 216 Bond 60,435 15,002		Moose Lake - Design/Construct Phase 1		44,580	44,580
206 Systemwide Demolition/Redevelopment 7,000 7,000 207 St Peter - Construct New Program Bldg 2,500 2,500 208 Systemwide - Campus Security/Safety 2,500 2,500 209 Systemwide - Campus Security/Safety 2,500 4,000 201 Systemwide - Asset Preservation 4,000 4,000 201 Eond 65,280 65,280 201 Eond 66,280 65,280 202 Veterans Home Board 10,005 6,000 204 Mpls Emergency Power 2,457 2,457 214 Silver Bay Master Plan Renovation 4,851 0 214 Imple: Adult Day Care 2,261 0 214 Silver Bay Master Plan Renovation 5,331 5,331 215 Fergus Falls Special Care Unit 7,699 637 216 Demod 60,435 15,024 226 Corrections 5,375 5,375 227 Stillwater Seg Unit 19,580 19,580					
207 St Peter - Construct New Program Bidg 2,500 2,500 208 Systemwide Construct New Program Bidg 2,500 2,500 209 Systemwide Construct New Program Bidg 2,500 2,500 209 Systemwide Act Repair & Replacement 1,500 1,500 210 Bond 65,280 65,280 211 Bond 65,280 65,280 212 Veterans Home Board 2,457 2,457 214 Mpls Emergency Power 2,457 2,457 215 Asset Preservation 4,851 0 214 Luverne Dementia Unit/Wander Area 599 599 215 Mpls Special Care Unit 7,699 637 216 Hastings Supportive Housing 6,953 0 217 Fergus Falls Special Care Unit 7,699 637 218 Phase 3 - Skilled Nursing Development 175 0 226 Corrections 5,375 5,375 227 Corrections 5,375 5,375		-			
209 Systemwide Roof Repair & Replacement 1,600 1,500 210 Systemwide Asset Preservation 4,000 4,000 211 Bond 65,280 65,280 212 Veterans Home Board 10,005 6,000 214 Asset Preservation 10,005 6,000 214 Asset Preservation 2,261 0 214 Silver Bay Master Plan Renovation 4,851 0 214 Luverne Dementia Unit/Wander Area 599 599 200 Mpls Dining/Kitchen Renovation 5,331 5,331 211 Fergus Falls Special Care Unit 7,699 637 212 Mpls Phase 2 - Assisted Living Cottage 20,104 0 213 Hastings Supportive Housing 6,953 0 214 Stikapoee Fanes 27,993 27,993 215 Shakopee Fence 5,899 5,899 216 Kotrections 5,375 5,375 217 Corrections 5,375 5,375 218	207			2,500	2,500
Systemwide Asset Preservation 4,000 4,000 211 Bond 65,280 65,280 212 Veterans Home Board 10,005 6,000 214 Saset Preservation 10,005 6,000 215 Asset Preservation 10,005 6,000 216 Mpls Emergency Power 2,457 2,457 217 Mpls Adult Day Care 2,457 2,457 218 Silver Bay Master Plan Renovation 4,851 0 219 Leverne Dementia Unit/Wander Area 599 599 210 Higs Palse 2 - Assisted Living Cottage 20,104 0 211 Fergus Falls Special Care Unit 7,699 633 0 212 Mpls Phase 3 - Skilled Nursing Development 175 0 213 Shakopee Expansion - Phase 2 27,993 27,993 214 Asset Preservation 5,375 5375 215 Shakopee Expansion - S,375 5,375 216 Corrections 5,899 4,922 211	208	Systemwide - campus Security/Safety		2,500	2,500
Bond 65,280 65,280 211 Veterans Home Board	209			1,500	1,500
212 Veterans Home Board 214 Asset Preservation 10,005 6,000 216 Mpls Emergency Power 2,457 2,457 217 Mpls Adult Day Care 2,261 0 218 Silver Bay Master Plan Renovation 4,851 0 219 Luverne Dementia Unit/Wander Area 599 599 220 Mpls Dining/Kitchen Renovation 5,331 5,331 217 Fergus Falls Special Care Unit 7,699 637 220 Mpls Phase 2 - Assisted Living Cottage 20,104 0 223 Hastings Supportive Housing 6,953 0 224 Mpls Phase 3 - Skilled Nursing Development 175 0 225 Corrections 5,375 5,375 226 Stillwater Seg Unit 19,580 19,580 231 Shakopee Fence 5,899 4,922 233 Lino Lakes - Medical Bldg Renovate & Equip 2,494 2,494 244 Asset Preservation 20,000 10,000 236	210			4,000	4,000
Veterans Home Board 213 Veterans Home Board 214 Asset Preservation 10,005 6,000 15 Asset Preservation 2,457 2,457 217 Mpls Adult Day Care 2,261 0 218 Silver Bay Master Plan Renovation 4,851 0 219 Luverne Dementia Unit/Wander Area 599 599 200 Mpls Dining/Kitchen Renovation 5,331 5,331 217 Fergus Falls Special Care Unit 7,699 637 220 Mpls Phase 2 - Assisted Living Cottage 20,104 0 221 Mpls Phase 3 - Skilled Nursing Development 175 0 226 Bond 60,435 15,024 227 Corrections 5,375 5,375 228 Faribault Expansion - Phase 2 27,993 27,993 231 Lino Lakes - Medical Bldg Renovate & Equip 2,494 2,494 244 Asset Preservation 20,000 10,000 237 Bord Lakes - Medical Bldg Renovate & Equip 2,494	211		Bond	65,28 0	65,280
214 Asset Preservation 10,005 6,000 216 Mpls Emergency Power 2,457 2,457 217 Mpls Adult Day Care 2,261 0 218 Silver Bay Master Plan Renovation 4,851 0 219 Luverne Dementia Unit/Wander Area 599 599 200 Mpls Dining/Kitchen Renovation 5,331 5,331 211 Fergus Falls Special Care Unit 7,699 637 220 Mpls Dhase 2 - Assisted Living Octtage 20,104 0 231 Hastings Supportive Housing 6,953 0 244 Mpls Phase 3 - Skilled Nursing Development 175 0 256 Bond 60,435 15,024 276 Corrections 5,375 5,375 281 Shakopee Expansion 5,375 5,375 292 Shakopee Fence 5,889 4,922 203 Bitlwater Seg Unit 19,580 19,580 294 Asset Preservation 20,000 10,000 204 <td></td> <td></td> <td></td> <td></td> <td></td>					
215 Asset Preservation 10,005 6,000 216 Mpls Emergency Power 2,457 2,457 217 Mpls Adult Day Care 2,261 0 310 Easy Master Plan Renovation 4,851 0 11 Fergus Falls Special Care Unit 7,699 637 Mpls Phase 2 - Assisted Living Cottage 20,104 0 122 Mpls Phase 2 - Assisted Living Cottage 20,104 0 133 Hastings Supportive Housing 6,953 0 Mpls Phase 3 - Skilled Nursing Development 175 0 1426 Easy Supportive Housing 5,375 15,024 126 Faribault Expansion - Phase 2 27,993 27,993 128 Faribault Expansion - Phase 2 27,993 27,993 129 Stillwater Seg Unit 19,580 19,580 121 Inc Lakes - Medical Bidg Renovate & Equip 2,494 2,494 233 Lino Lakes - Medical Bidg Renovate & Equip 2,494 2,494 234 Asset Preservation 20,000 10,000 235 Redevelopment Grant Program 10,000	213	Veterans Home Board	All and a second second		
216 Mpls Emergency Power 2,457 2,457 217 Mpls Adult Day Care 2,261 0 318 Silver Bay Master Plan Renovation 4,851 0 11 Luverne Dementia Unit/Wander Area 599 599 220 Mpls Dining/Kitchen Renovation 5,331 5,331 221 Mpls Phase 2 - Assisted Living Cottage 20,104 0 31 Hastings Supportive Housing 6,953 0 322 Mpls Phase 3 - Skilled Nursing Development 175 0 323 Stillwater Seg Unit 19,580 19,580 324 Faribault Expansion - Phase 2 27,993 27,993 327 Shakopee Erence 5,899 4,922 323 Stillwater Seg Unit 19,580 19,580 335 Shakopee Fence 5,899 4,922 344 Asset Preservation 20,000 10,000 35 Shakopee Fence 5,899 4,922 344 Asset Preservation 20,000 10,000 35 Red Wiing - Education Bldg 6,230 0	214				
217 Mpls Adult Day Care 2,261 0 218 Silver Bay Master Plan Renovation 4,851 0 219 Luverne Dementia Unit/Wander Area 599 599 200 Mpls Dining/Kitchen Renovation 5,331 5,331 211 Fergus Falls Special Care Unit 7,699 637 220 Mpls Phase 2 - Assisted Living Cottage 20,104 0 223 Hastings Supportive Housing 6,953 0 224 Mpls Phase 3 - Skilled Nursing Development 175 0 225 Bond 60,435 15,024 226 Faribault Expansion - Phase 2 27,993 27,993 227 Corrections 5,375 5,375 228 Stillwater Seg Unit 19,580 19,580 229 Shakopee Erence 5,899 4,922 231 Shakopee Fence 5,899 4,922 232 Lino Lakes - Medical Bldg Renovate & Equip 2,494 2,494 24 Asset Preservation 20,000 10,000 239 Employment & Economic Development 88,571 70,36	215	Asset Preservation	 Source and the state and the state and the second seco	10,005	6,000
218 Silver Bay Master Plan Renovation 4,851 0 219 Luverne Dementia Unit/Wander Area 599 599 220 Mpis Dining/Kitchen Renovation 5,331 5,331 217 Fergus Falls Special Care Unit 7,699 637 220 Mpis Phase 2 - Assisted Living Cottage 20,104 0 223 Mpis Phase 2 - Assisted Living Cottage 20,104 0 224 Mpis Phase 3 - Skilled Nursing Development 175 0 225 Eond 60,435 15,024 226 Eond 60,435 15,024 227 Corrections 27,993 27,993 229 Faribault Expansion - Phase 2 27,993 27,993 230 Stillwater Seg Unit 19,580 19,580 231 Shakopee Expansion 5,375 5,375 232 Shakopee Fence 5,899 4,922 233 Lino Lakes - Medical Bldg Renovate & Equip 2,494 2,494 244 Asset Preservation 20,000 10,000 233 Employment & Economic Development 10,000	216		• · · · · · · · · · · · · · · · · · · ·		2,457
219 Luverne Dementia Unit/Wander Area 599 599 220 Mpls Dining/Kitchen Renovation 5,331 5,331 221 Fergus Falls Special Care Unit 7,699 637 222 Mpls Phase 2 - Assisted Living Cottage 20,104 0 223 Hastings Supportive Housing 6,953 0 224 Hastings Supportive Housing 6,953 0 225 Bond 60,435 15,024 226 Torrections 7 7 227 Corrections 19,580 19,580 228 Faribault Expansion - Phase 2 27,993 27,993 230 Stillwater Seg Unit 19,580 19,580 231 Shakopee Expansion 5,375 5,375 232 Lino Lakes - Medical Bldg Renovate & Equip 2,494 2,494 243 Asset Preservation 20,000 10,000 235 Red Wiing - Education Bldg 6,230 0 244 Asset Preservation 20,000 13,000	217	Mpls Adult Day Care		2,261	0
220 Mpis Dining/Kitchen Renovation 5,331 5,331 221 Fergus Falls Special Care Unit 7,699 637 222 Mpis Phase 2 - Assisted Living Cottage 20,104 0 223 Hastings Supportive Housing 6,953 0 224 Mpis Phase 3 - Skilled Nursing Development 175 0 225 Bond 60,435 15,024 226 Corrections 7,993 27,993 227 Corrections 5,375 5,375 228 Stillwater Seg Unit 19,580 19,580 229 Faribault Expansion - Phase 2 27,993 27,993 231 Shakopee Expansion 5,375 5,375 232 Shakopee Expansion 20,000 10,000 233 Lino Lakes - Medical Bldg Renovate & Equip 2,494 2,494 244 Asset Preservation 20,000 10,000 236 Public Safety Training Centers 1,000 0 240 Employment & Economic Development 7,500 13,000 241 Redevelopment Grant Program 10,000 13					
221 Fergus Fails Special Care Unit 7,699 637 222 Mpls Phase 2 - Assisted Living Cottage 20,104 0 223 Hastings Supportive Housing 6,953 0 224 Mpls Phase 3 - Skilled Nursing Development 175 0 225 Bond 60,435 15,024 226 Faribault Expansion - Phase 2 27,993 27,993 227 Corrections 5,375 5,375 228 Faribault Expansion - Phase 2 27,993 27,993 230 Stillwater Seg Unit 19,580 19,580 231 Shakopee Expansion 5,375 5,375 232 Shakopee Fence 5,899 4,922 233 Lino Lakes - Medical Bldg Renovate & Equip 2,494 2,494 234 Asset Preservation 20,000 10,000 235 Red Wing - Education Bldg 6,230 0 236 Public Safety Training Centers 1,000 0 236 Bond 88,571 70,364 237 Employment & Economic Development 10,000 13,000 <td></td> <td></td> <td></td> <td></td> <td></td>					
222 Mpis Phase 2 - Assisted Living Cottage 20,104 0 223 Hastings Supportive Housing 6,953 0 Mpis Phase 3 - Skilled Nursing Development 175 0 226 Bond 60,435 15,024 227 Corrections 27,993 27,993 27,993 228 Faribault Expansion - Phase 2 27,993 27,993 27,993 229 Faribault Expansion - Phase 2 27,993 27,993 27,993 230 Stillwater Seg Unit 19,580 19,580 19,580 233 Shakopee Expansion 5,375 5,375 5,375 234 Lino Lakes - Medical Bldg Renovate & Equip 2,494 2,494 24 Asset Preservation 20,000 10,000 235 Red Wiing - Education Bldg 6,230 0 236 Public Safety Training Centers 1,000 0 237 Bond 88,571 70,364 238 Employment & Economic Development 20 10,000 241 </td <td></td> <td></td> <td></td> <td></td> <td></td>					
223 Hastings Supportive Housing 6,953 0 224 Mpls Phase 3 - Skilled Nursing Development 175 0 226 Bond 60,435 15,024 226 Corrections 7 7 227 Corrections 19,580 19,580 228 Stillwater Seg Unit 19,580 19,580 231 Shakopee Expansion 5,375 5,375 232 Shakopee Fence 5,899 4,922 233 Lino Lakes - Medical Bldg Renovate & Equip 2,494 2,494 244 Asset Preservation 20,000 10,000 235 Red Wiing - Education Bldg 6,230 0 236 Employment & Economic Development 10,000 0 237 Bond 88,671 70,364 238 Employment Grant Program 20,000 13,000 239 Employment & Economic Development 15,000 7,500 240 Stocience Bus Dev Grant Program 10,000 10,000 237 Boscience Bus Dev Public Infrastructure 15,000 15,000					637
Mpls Phase 3 - Skilled Nursing Development 175 0 225 Bond 60,435 15,024 226 Corrections 7 7 227 Corrections 7,993 27,993 229 Faribault Expansion - Phase 2 27,993 27,993 230 Stillwater Seg Unit 19,580 19,580 231 Shakopee Expansion 5,375 5,375 232 Shakopee Fence 5,899 4,922 233 Lino Lakes - Medical Bldg Renovate & Equip 2,494 2,494 2449 Asset Preservation 20,000 10,000 235 Red Wing - Education Bldg 6,230 0 240 Bond 88,571 70,364 238 Employment & Economic Development 10,000 13,000 240 Kedevelopment Grant Program 20,000 13,000 240 Employment & Economic Development 15,000 15,000 240 GF 300 300 300 241 Redevelopm					0
Bond 60,435 15,024 226					0
226 227 Corrections 228 229 Faribault Expansion - Phase 2 230 Stillwater Seg Unit 19,580 231 Shakopee Expansion 5,375 5,375 5,375 Shakopee Fence 2,494		Mpls Phase 3 - Skilled Nursing Development			
227 Corrections 228 Faribault Expansion - Phase 2 27,993 27,993 230 Stillwater Seg Unit 19,580 19,580 231 Shakopee Expansion 5,375 5,375 232 Shakopee Fence 5,899 4,922 233 Lino Lakes - Medical Bldg Renovate & Equip 2,494 2,494 244 Asset Preservation 20,000 10,000 235 Red Wiing - Education Bldg 6,230 0 236 Public Safety Training Centers 1,000 0 237 Bond 88,571 70,364 238 Employment & Economic Development 20,000 13,000 239 Employment & Economic Development 20,000 13,000 240 Redevelopment Grant Program 10,000 10,000 241 Redevelopment Grant Program 10,000 10,000 242 Bioscience Bus Dev Grant Program 10,000 15,000 244 Wastewater Infrastructure GF 300 300		L	Bond	60,435	15,024
228 229 Faribault Expansion - Phase 2 27,993 27,993 230 Stillwater Seg Unit 19,580 19,580 231 Shakopee Expansion 5,375 5,375 232 Shakopee Expansion 5,375 5,375 232 Shakopee Fence 5,899 4,922 233 Lino Lakes - Medical Bldg Renovate & Equip 2,494 2,494 244 Asset Preservation 20,000 10,000 235 Red Wiing - Education Bldg 6,230 0 240 Bond 88,571 70,364 238 Employment & Economic Development 7,500 240 Redevelopment Grant Program 20,000 13,000 241 Redevelopment Grant Program 10,000 10,000 242 Greater MN Bus Dev Public Infrastructure 15,000 7,500 244 Wastewater Infrastructure GF 300 300 245 Wastewater Infrastructure 35,000 0 0 244 Redevelopment GF 300 300 245 Wastewater Infrastructure					
229 Faribault Expansion - Phase 2 27,993 27,993 230 Stillwater Seg Unit 19,580 19,580 231 Shakopee Expansion 5,375 5,375 232 Shakopee Fence 5,899 4,922 233 Lino Lakes - Medical Bldg Renovate & Equip 2,494 2,494 234 Asset Preservation 20,000 10,000 235 Red Wiing - Education Bldg 6,230 0 236 Public Safety Training Centers 1,000 0 237 Bond 88,571 70,364 238 Employment & Economic Development 20,000 13,000 240 Steiscience Bus Dev Grant Program 10,000 10,000 240 Greater MN Bus Dev Public Infrastructure 15,000 7,500 241 Redevelopment Grant Program 20,000 13,000 242 Kastewater Infrastructure GF 300 300 244 Redevelopment Grant Program 15,000 15,000 15,000 244 Redevelopment Grant Program 15,000 15,000 10,000 <t< td=""><td></td><td>Corrections</td><td></td><td></td><td></td></t<>		Corrections			
230 Stillwater Seg Unit 19,580 19,580 231 Shakopee Expansion 5,375 5,375 232 Shakopee Fence 5,899 4,922 233 Lino Lakes - Medical Bldg Renovate & Equip 2,494 2,494 234 Asset Preservation 20,000 10,000 235 Red Wiing - Education Bldg 6,230 0 236 Public Safety Training Centers 1,000 0 237 Bond 88,571 70,364 238 Employment & Economic Development 7,000 13,000 240 Greater MN Bus Dev Grant Program 10,000 10,000 240 Greater MN Bus Dev Public Infrastructure 15,000 7,500 244 Wastewater Infrastructure 15,000 300 300 244 Wastewater Infrastructure GF 300 300 244 Wastewater Infrastructure GF 300 38,800 244 Wastewater Infrastructure GF 300 300 245 Wastewater Infrastructure GF 300 300 <td< td=""><td></td><td></td><td></td><td></td><td>07.000</td></td<>					07.000
231 Shakopee Expansion 5,375 5,375 232 Shakopee Fence 5,899 4,922 233 Lino Lakes - Medical Bldg Renovate & Equip 2,494 2,494 234 Asset Preservation 20,000 10,000 235 Red Wiing - Education Bldg 6,230 0 236 Public Safety Training Centers 1,000 0 237 Bond 88,571 70,364 238 Employment & Economic Development					
232 Shakopee Fence 5,899 4,922 233 Lino Lakes - Medical Bldg Renovate & Equip 2,494 2,494 234 Asset Preservation 20,000 10,000 235 Red Wiing - Education Bldg 6,230 0 236 Public Safety Training Centers 1,000 0 237 Bond 88,571 70,364 238 Employment & Economic Development 20,000 13,000 240 Greater MN Bus Dev Grant Program 10,000 10,000 242 Bioscience Bus Dev Grant Program 10,000 10,000 243 Greater MN Bus Dev Public Infrastructure 15,000 7,500 244 Wastewater Infrastructure GF 300 300 245 Wastewater Infrastructure GF 300 300 246 US EPA Drinking Water/Wastewater Cap 38,800 38,800 38,800 247 Impaired Waters-Max Daily Load Grants 35,000 0 0 248 Total 136,094 85,200 300 300 249 Total 136,094 85,					
233 Lino Lakes - Medical Bldg Renovate & Equip 2,494 2,494 234 Asset Preservation 20,000 10,000 235 Red Wiing - Education Bldg 6,230 0 236 Public Safety Training Centers 1,000 0 237 Bond 88,571 70,364 238 Employment & Economic Development 20,000 13,000 240 Siscience Bus Dev Grant Program 10,000 10,000 242 Bioscience Bus Dev Public Infrastructure 15,000 7,500 244 Wastewater Infrastructure GF 300 300 245 Wastewater Infrastructure GF 300 300 246 US EPA Drinking Water/Wastewater Cap 38,800 38,800 247 Impaired Waters-Max Daily Load Grants 35,000 0 248 Total 136,094 85,200 250 GF 300 300 249 Total 136,094 85,200 250 GF 300 300 241 Bond 135,794 84,900 <td></td> <td></td> <td></td> <td></td> <td></td>					
234 Asset Preservation 20,000 10,000 235 Red Wiing - Education Bldg 6,230 0 236 Public Safety Training Centers 1,000 0 237 Bond 88,571 70,364 238 Employment & Economic Development					
235 Red Wiing - Education Bldg 6,230 0 236 Public Safety Training Centers 1,000 0 237 Bond 88,571 70,364 238 Employment & Economic Development		.			
236 Public Safety Training Centers 1,000 0 237 Bond 88,571 70,364 238 Employment & Economic Development					
Bond 88,571 70,364 238 Employment & Economic Development		-			-
238 239 Employment & Economic Development 240 241 241 Redevelopment Grant Program 20,000 13,000 242 Bioscience Bus Dev Grant Program 10,000 10,000 243 Greater MN Bus Dev Public Infrastructure 15,000 7,500 244 Wastewater Infrastructure 15,000 15,000 245 Wastewater Infrastructure GF 300 300 246 US EPA Drinking Water/Wastewater Cap 38,800 38,800 248 North Mpls WFC Repair 1,994 600 249 Total 136,094 85,200 250 GF 300 300 250 Bond 135,794 84,900		Public Safety fraining Centers	Bond		1
239 Employment & Economic Development 240 241 Redevelopment Grant Program 20,000 13,000 242 Bioscience Bus Dev Grant Program 10,000 10,000 243 Greater MN Bus Dev Public Infrastructure 15,000 7,500 244 Wastewater Infrastructure 15,000 15,000 245 Wastewater Infrastructure GF 300 300 246 US EPA Drinking Water/Wastewater Cap 38,800 38,800 247 Impaired Waters-Max Daily Load Grants 35,000 0 0 249 Total 136,094 85,200 250 GF 300 300 251 Bond 135,794 84,900		L	DUIN	00,071	10,304
240 241 Redevelopment Grant Program 20,000 13,000 242 Bioscience Bus Dev Grant Program 10,000 10,000 243 Greater MN Bus Dev Public Infrastructure 15,000 7,500 244 Wastewater Infrastructure 15,000 15,000 245 Wastewater Infrastructure GF 300 300 246 US EPA Drinking Water/Wastewater Cap 38,800 38,800 247 Impaired Waters-Max Daily Load Grants 35,000 0 248 North Mpls WFC Repair 1,994 600 249 Total 136,094 85,200 250 GF 300 300 251 Bond 135,794 84,900		Employment & Economic Development			
241 Redevelopment Grant Program 20,000 13,000 242 Bioscience Bus Dev Grant Program 10,000 10,000 243 Greater MN Bus Dev Public Infrastructure 15,000 7,500 244 Wastewater Infrastructure 15,000 15,000 245 Wastewater Infrastructure GF 300 300 246 US EPA Drinking Water/Wastewater Cap 38,800 38,800 247 Impaired Waters-Max Daily Load Grants 35,000 0 248 North Mpls WFC Repair 1,994 600 249 Total 136,094 85,200 250 GF 300 300 251 Bond 135,794 84,900		Employment & Economic Development			
242 Bioscience Bus Dev Grant Program 10,000 10,000 243 Greater MN Bus Dev Public Infrastructure 15,000 7,500 244 Wastewater Infrastructure 15,000 15,000 245 Wastewater Infrastructure GF 300 300 246 US EPA Drinking Water/Wastewater Cap 38,800 38,800 247 Impaired Waters-Max Daily Load Grants 35,000 0 248 North Mpls WFC Repair 1,994 600 249 Total 136,094 85,200 250 GF 300 300 251 Bond 135,794 84,900		Redevelopment Grant Program		20.000	13 000
243 Greater MN Bus Dev Public Infrastructure 15,000 7,500 244 Wastewater Infrastructure 15,000 15,000 245 Wastewater Infrastructure GF 300 300 246 US EPA Drinking Water/Wastewater Cap 38,800 38,800 247 Impaired Waters-Max Daily Load Grants 35,000 0 248 North Mpls WFC Repair 1,994 600 249 Total 136,094 85,200 250 GF 300 300 251 Bond 135,794 84,900					
244 Wastewater Infrastructure 15,000 245 Wastewater Infrastructure GF 300 300 246 US EPA Drinking Water/Wastewater Cap 38,800 38,800 247 Impaired Waters-Max Daily Load Grants 35,000 0 248 North Mpls WFC Repair 1,994 600 249 Total 136,094 85,200 250 GF 300 300 251 Bond 135,794 84,900					
245 Wastewater Infrastructure GF 300 300 246 US EPA Drinking Water/Wastewater Cap 38,800 38,800 247 Impaired Waters-Max Daily Load Grants 35,000 0 248 North Mpls WFC Repair 1,994 600 249 Total 136,094 85,200 250 GF 300 300 251 Bond 135,794 84,900					
246 US EPA Drinking Water/Wastewater Cap 38,800 38,800 247 Impaired Waters-Max Daily Load Grants 35,000 0 248 North MpIs WFC Repair 1,994 600 249 Total 136,094 85,200 250 GF 300 300 251 Bond 135,794 84,900			GF		
247 Impaired Waters-Max Daily Load Grants 35,000 0 248 North Mpls WFC Repair 1,994 600 249 Total 136,094 85,200 250 GF 300 300 251 Bond 135,794 84,900					
248 North MpIs WFC Repair 1,994 600 249 Total 136,094 85,200 250 GF 300 300 251 Bond 135,794 84,900					
249 Total 136,094 85,200 250 GF 300 300 251 Bond 135,794 84,900				•	-
250 GF 300 300 251 Bond 135,794 84,900			Total		
251 Bond 135,794 84,900					
	252				,

	Project	Request		Governor
253	Political Subdivisions			
254		i.		
255	Agassiz Recreational Trail Bridges		648	. 0
256	Ah-Gwah-Ching RTC Redevelopment & Reuse Grants		3,111	0
257	Aitkin County-Great River Road Paving		1,750	0
258	Aitkin County-Long Lake Conservation Cntr-Repairs		1,000	0
259	Albert Lea-Sanitary/Storm Sewer Lift Stations		542	0
260	Albert Lea-Contaminated Soil/Water Site Cleanup-Matched	,	917	0
261	Albert Lea-Katherine Island Stablization/Revital		142	0
262	Askov Wastewater Treatment Facility		4,500	0
263	Anoka Cnty/Lino Lakes I-35 & CSAH 23 Interchange	THB	2,860	0
264	Austin - Flood Mitigation		5,704	0
265	Bemdji - Paul Bunyan Land Acquisition		2,000	0
266	Bemdji - Paul Bunyan Trail Improvements & Repairs		325	0
267	Bemidji - Paul Bunyan State Trail Bridge Over TH 197		500	0
268	Bemidji - Regional Event Center - Predesign		3,000	3,000
269	Big Bog Recreation Area		1,600	0
270	Big Stone Nat'l Wildlife Refuge Bike Trail to Ortonville		226	0
271	Bioscience Greater Mn Infrasturcture Grants		5,000	0
272	Bird Island Sewer Separation		2,900	0
273	Blooming Prairie Street & Sewer Improvements Grant		1,500	0
274	Bloomington Cedar Avenue Old Bridge Trail Connection		300	0
275	Bloomington Ski Jump		550	0
276	Brainerd RTC Redevelopment & Reuse of Facilities		1,000	0
277	Brooten & St. Martin Wastewater Treatment Systems		3,640	0
278	Bufflands Trail-Preston to Forestville State Park		2,900	0
279	Bufflands Trail-Root River Segment in Houston Cnty	•	2,000	0
280	Burnsville Water Treatment		3,000	0
281	Carlton County-St Louis River Trail		500	0
282	Carlton City Water Tower		250	0
283	Central Iron Range Sanitary Sewer Construction		20,000	0
284	Central MN Regional Parks Coordinating Board:			
285	Kraemer Lake park site acquisition(Stearns Cnty)		1,250	. 0
286	Xcel Regional Trail design/construction(Sherburne Cnty)		485	0
287	River Bluffs Regional Park Improvements(St. Cloud)		2,200	0
288	Cloquet Business Park Infrasturcture		1,000	. 0
289	Coleraine CSAH 61 and Powell Ave Infrastructure		515	0
290	Cold Springs Rocori Trail Connection Improvements		1,000	0
291	Cuyana Lakes Trail Acquisition & Developmlent		1,100	0
292	Cottage Grove TH 10/61 Corridor Improvements		1,000	0
293	Dakota Co - Comm & Public Safety Supt Center		13,860	0
294	Dakota Co - Cedar Ave Bus Rapid Transit		5,000	0
295	Dakota Co - Empire Township Wetlands Acquisition		7,000	0
296	Dakota Co - Affordable Assisted Living Development		3,100	0
297	Dakota Co - Regional Travel Demand Study		200	o
298	Dakota Co - Brown to Green-Waste Cleanup/Redev		1,100	0
299	Dakota Co - Byllesby Dam Improvements/Public Safety		500	0
299 300	Dakota Co - Lebanon Hills Flood Mitigation		1,500	Ő
300	Dakota Co - Robert Street Corridor		2,000	0
301 302	Dawson Community Swimming Pool		1,285	Ő
	Dayton Land Acquisition I-94/Brockton Ln Interchange		1,600	0
303	Delano Flood Hazard Mitigation		1,200	0
304	Detroit Lakes Multi-Use Trail to Heartland Trail		4,620	. 0
305			33,737	0
306	Duluth DECC-Design and Construct New Arena		55,151	0

		Project	lequest		Governor
3	307	Duluth Skyline Parkway Corridor Improvements	-	500	0
	308	Duluth Bayfront-Public Water Access Improvemnts		325	0
	309	Duluth Lake Superior Zoo-Repairs and Improvements	;	200	0
	310	Duluth Native American Heritage Center-Predesign/Design		100	0
	311	East Bethel Wastewater Treatment Plant Construction		5,200	0
	312	East Range Sanitary Initiative(Aurora, Hoyt Lakes)		350	0
	313	Ellendale Sewer & Water Infrastructure		3,000	o
	314	Ely Joint Public Works Facility	· .	1,400	o
	315	Eveleth Water Treatment Facility Renovation		2,200	ō
		Fairmont Southern Minnesota Educational Campus	1	528	ŏ
	316	Faribault City Water Reclamation Plant		6,000	ő
	317			750	o
	318	Faribault New National Guard Armory Land Acquisition		1,800	0
	319	Faribault Safety & Capacity Improvements TH60		2,500	0
	320	Fergus Falls Prairie Wetlands Environmental Learning Center		2,500	0
	321	Fridley Springbrook Nature Center Redevelop & Expand		2,500	o
	322	Gateway Trail Acq & Dev-Pine Point to O'Brien St Parks			1
	323	Glacial Lakes St Trail-Paynesville to Richmond		1,000	0
	324	Gonvick Northern Emergency Training Center		2,000	0
	325	Goodhue Pioneer Trail-Acquisition & Development		500	0
	326	Grand Rapids South Side Fire Hall		1,111	0
	327	Grand Rapids EDA: North Central Res & Tech Lab		3,000	
	328	Great River Road Restoration Grant-MN Missip Parkway Com	m	3,400	0
	329	Hennepin Co Lowry Ave Corridor Improvements-Phase II		5,000	0
	330	Hennepin Co Center for Changing Lives-Affordable Housing		5,000	0
3	331	High-speed Rail Line Between St. Paul and Chicago		10,000	0
3	332	Houston Cnty Historical Soc Museum Addition-Design/Constru	uct	500	0
3	333	International Wolf Center Building Renovations(Ely)		250	0
3	334	Inver Grove Hts - Heritage Village Park-Mississippi River		8,301	0
3	335	Itasca Co Public Infrastructure - for Mesabi Energy Project		4,620	0
3	336	Jackson Cnty Trail Connections-Acquisition & Construction		413	0
3	337	Kenyon Embankment Removal Project		250	0
З	338	Itasca Co Infrastructure - for Minnesota Steel Plant		52,000	7,000
3	339	Kittson Cnty Flood Hazard Mitigation		159	0
3	340	Kittson Cnty Local Road Improvements		1,222	0
3	341	Kittson Cnty Flood Dike Repairs-St. Vincent		455	0
З	342	Koochiching Co Plasma Gasification Clean Energy		10,000	1,000
З	343	Lake Avenue Regional Trail-White Bear Lake		191	0
З	344	Lake County TH61 - Split Rock River to Silver Bay		2,416	0
Э	345	Lake County Forest Hwy 11 reconstruction		348	0
З	346	Lake County Two Harbors Ped/Bike Trails		223	0
З	347	Lake Superior Safe Harbors Improvements		3,000	0
	348	Lake Township Waste Water Treatment Facility		5,955	0
	349	Lewis & Clark Rural Water System-State Match		3,200	0
		Little Falls Zoo Improvements		400	0
	351	Luce Line Trail Paving Winsted to Hutchinson		1,493	0
		Maplewood Bruentraub Farm		150	0
		Marshall-Southwest Regional Multipurpose Event Center		12,774	0
	354	McGregor Reroute Treated Water Discharge		100	0
		McLeod Co Glencoe RR Congestion Mitigation		700	0
	356	Mendota Heights Pilot Knob Historic Site, Trail, Overlook		50	0
		Mesabi Trail-Boundry Waters Connection		950	o
		Met Council Sustainable Energy Center		3,000	o
		Midway Township(St Louis Cnty) Sanitary Sewer		600	o
		Mill Towns Trail Construction		4,468	o
Ľ				.,	- 1

	·	,		
	Project	Request		Governor
361	Mill Towns Trail Links-Cannon Valley & Sakatah Hills Trails		2,50 0	0
	Mille Lacs/Garison/Kathio Wastewater Collection System		1,000	0
363	Mississipi W Reg Park-Cntr Sustainable Energy		3,000	0
364	Monson Lake State Park-Construct Utility Hookups		50	0
365	Mountain Iron construct Renewable Energy Park		500	0
366	Mpls Park Bd- Lake of the Isles		5,000	0
367	Mpls Park Bd- Grand Rounds - Parkway Lighting		1,000	0
368	Mpls Park Bd- Grand Rounds - Missing Link		250	0
369	Mpls Park Bd-East Phillips Cultural & Community Center		3,500	0
370	Mpls Park Bd- JD Rivers Urban Ag Center		2,500	0
371	Mpls Shubert Theater Construct & Furnish		15,000	0
372	Mpls University Research Park Infrast Improvements		6,640	0
373	Mpls Heritage Park Redevelopment	4 · · · ·	6,000	0
374	Mpls Cedar Lake Trail Phase 3 Improvements	os actor a compression	1,816	,
375	Mpls Target Center Debt Relief		71,000	0
376	Mpls MacPhail Center Music Bldg Grant(15 mill match)		5,000	0
377	Mn River Trail-LacqQuiParle-Montevideo Predesign/Design		125	0
378	Mn River Trail-Granite Falls/Montevideo Acquisition & Dev		3,800	0
379	Mn River Trail-Granite Falls/Upper Sioux Predesign/Design		. 125	0
380	MN Valley Reg Rail Authority - Rehab Rail Line		4,000	0
381	New London Dam Repairs & Rehabilitation		2,000	. 0
382	Northshore Trail Development for ATV		300	0
383	Oakport Township Flood Mitigation		13,000	0
384	Ortonville Bonanza Eduction Center Grant		300	0
385	Otter Tail River River Restoration Grant		320	0
386	Palisade Wastewater Treatment Expansion		199	0
387	Perham Resources Recovery Facility		3,000	0
388	Polk County Design & Consturct 10 Ton Road		250	0
389	Ramsey Co Central Corridor-Design/Constuction		50,000	0
390	Ramsey Co Union Depot Revitalization		12,500	0
391	Ramsey Co Rush Line Park & Ride Lots		1,000	0
392	Ramsey Co Lower Afton Trail		321	0
393	Rapidan Dam GF		60	0
394	Red Lake River Corridor/Canoe Access		910	0
395	Red Rock Corridor Transitway-Pre Eng/Env Review		1,000	0
396	Red Wing Community Arts & Rec Center		400	0
397	Redwood Falls Lake Redwood Reservoir Reclamation		1,600	0
398	Richfield 17th Ave Pkwy Airport Traffic Mitigation		4,632	0
399	Richfield Recreation Asset Replacement		550	0
400	Richmond Wastewater Treatment Improvements		3,966	0
401	Ridgewater College Renovate Instructional Space		800	. 0
402	Riverland Cmnty Coll-Rehab HVAC, Roof, Labs, Campus		7,650	0
403	Rochester Infrastructure-new Bioscience Dev Cntr Grant		8,000	0
404	Rochester Regional Pub Safety Training/Rehab-Phase I		1,771	0
405	Rochester Volleyball Center Expansion		3,500	0
406	Roseville John Rose MN OVAL Improvements		960	0
407	Royalton Wastewater Treatment System		1,530	0
408	Scott Co Regional Public Safety Training Facility		4,220	0
409	Shell Rock Stormwater Flood - Ditch 16(Freeborn Cnty)		490	0
410	Shell Rock Stormwater Flood - Pickerel Lake(Freeborn Cnty)	300	0
411	Silver Bay Redev of Apartment Complex-Affordable Housing	J	170	0
412	Slayton Regional Event Center		1,000	0
413	Soo Line Trail Head Warming House-Bowlus(Morrison Cnty)) .	175	0
414	Soo Line Trail Park & Ride-Little Falls(Morrison Cnty)		101	0
				•

	Project	Request	Governor
415	Soo Line Trail Park & Ride, Restroom Facilit(Morrison Cnty)	125	5 0
416	Soo Line Trail Recreation Multiuse Bridge-Over Hghwy 169	25	0 0
417	South St Paul Port Crosby site closure/redmediation	4,500	0 0
418	St Cloud Civic Center Expansion/Renovation	10,000	0 0
419	St Cloud Regional Airport Property Acquisition	2,000	2,000
420	St Cloud Tech College-Purchase Land & Bldg-Science Labs	3,400	
421	St Louis Co NE MN Commuter Rail Initiative	2,575	5 0
422	St Louis Co Infrast for Mesabi Energy Project (LTV site)	2,310	
423	St Louis Park TH7/ Wooddale Intersection Reconstruction	1,000	0 0
424	St Louis River Trail	50	0 0
425	St Michael Improvements Adjacent to TH 241	2,605	5 0
426	St Paul Asian Community Center	4,500	1
427	St Paul Ordway Renovation	12,000	
428	St Paul Pierce Butler Route Extension	10,000	
429	St Paul Great River Park Area Improvements	12,050	
430	St Paul Como Zoo Renovations & Exhibit	10,000	
431	St Paul Union Depot Access Improvements	7,500	
432	St Paul Bioscience Infrastructure Improvements	3,700	
433	Staples US10 and Railroad Tracks Overpass Design/Constru	uct 700	
434	Thomson Light Industrial Park Infrastructure	400	
435	Three Rivers Park - Silver Lake Rec Area Improvements	2,250	
436	Transitional (\$10) & Homeless(\$33) in Housing Finance	10,000	
437	Trunk Highway 610 THB	110,000	
438	Trunk Highway 610 - TH 169 to I94 THB	6,000	1
439	Univ of MN Plasma Tech-Biomass Materials	5,000	1
440	Verndale Regional Family Resource Center-Design/Construction		
441	Virginia Regional Medical Center Helipad	750	
442	Virginia TH 53 Relocation - EIS	500	
443	Wadena Cnty Reg Justice Cntr-Construct 66 Bed Facility	16,595	
444	Walker Area Community Center Grant	200	
445	Washington Co Red Rock Transitway	1,000	
446	Washington Co Rail Authority-High Speed Rail Corridor	10,000	
447	Watkins Infrastructure/Reconstruction	7,171	
448	Wells City Hall-Renovate, Furnish & Equip	285	
449	Western Mesabi Mine Canisteo Outflow	2,783	1
450	White - Road/Rec Trail/Multi Use/ Various Connections	500	
451	Wild Rice Watershed District(Clay & Norman Cnties):	0.05	
452	Upper Felton Flood Water Storage Area	2,650	
453	Wild Rice River Flood Protection	770	
454	Wild Rice River South Branch Acquire Storage Areas	1,500	
	Willmar new Wastewater Treatment Plant/Upgrades	4,000	
456	Willmar Rice Hosp/UoM Regional Dental Clinic-Construct	500	0 0

	Project		Request		Governor		
457	Windom Wastewater Line Extension		385	0			
458	Winnebago Area Museum Native American		524	0			
459	Winona Shakespeare Festival Center Prede		250	0			
460	Woodbury - Radio Drive & I94 Interchange	•		15,000	ol		
461	Workforce Centers(2) Development-Design			850	o		
462	Worthington Infrastructure Replace and Rep	airs Grant		300	o		
463	Worthington Soil Remediation Grant			800	ō		
464	Wrenshall Water Tower/Storage/Improveme	nts		150	ō		
465	Wright Cnty-Stanley Eddy Reg Park Land Ad			6,000	Ö		
466		Total		891,788	13,000		
467		GF	-	60	0		
468		THB		118,860	o		
469		Bond	a grant and	772,868	13,000		
470		Dona	4.14 p	112,000	10,000		
471	Housing Finance Agency			<u></u>	1		
472							
473	Permanent Supportive Housing Loans			33,000	25,000		
474	Land Acquisition Revolving Loans			5,000	20,000		
475		Bond		38,000	25,000		
475		Bulla		30,000	25,000		
477							
478		and the	1		•		
479	Historic Sites Asset Preservation			5,491	4,000		
480	Fort Snelling Revitalization			22,649	1,100		
481	County and Local Preservation Grants			2,500	1,000		
482	History Center Visitor Services			2,300	572		
483	State Capitol Visitor Services	GF		550			
	Kelley Farm Revitalization	Gr		300	0		
484					0		
485	Heritage Trails	, Totol		685	0		
486		Total		32,747	6,672		
487		GF		550	0		
488	· · · · · · · · · · · · · · · · · · ·	Bond		32,197	6,672		
489 400	Finance						
490 491	Finance						
	Bond Sale Expenses			886	886		
492	Boliu Sale Expenses		4a4	000	000		
,494 495							
495 496							
		saanasaa ka ta saaraa ka saaraa					
	Summary	•	~	EEG 202	007.045		
498	Totals	05	2,	556,393	897,045		
499	General Fund	GF	~	10,936	6,280		
500	General Obligation Bonds	Bond	2,	315,510	811,129		
501	General Obligation Bonds-User Financed	GO/UF		59,549	44,298		
502	Parking Fund	OTH		0	0		
503	Trunk Highway Bonds	тнв		170,382	35,338		
504				2,556,377	897,045		
505							

Debt Management Presentation

Prepared by the Minnesota Department of Finance

March 2006

OFFICIAL STATEMENT DATED SEPTEMBER 21, 2005

NEW ISSUE

RATING: Moody's: Aa1 Standard & Poor's: AAA Fitch's: AAA

In the opinion of Dorsey & Whitney LLP, Minneapolis, Minnesota, bond counsel, according to present federal and Minnesota laws, regulations, rulings and decisions, the interest to be paid on the Bonds is not includable in gross income for federal income tax purposes or in taxable net income of individuals, estates or trusts for Minnesota income tax purposes; is subject to Minnesota franchise taxes imposed on corporations and financial institutions; is not an item of tax preference includable in alternative minimum taxable income for purposes of the federal alternative minimum tax applicable to all taxpayers or the Minnesota alternative minimum tax applicable to individuals, estates and trusts; and is includable in adjusted current earnings of corporations in determining alternative minimum taxable income for purposes of federal and Minnesota alternative minimum taxes. For a discussion of tax matters see "Tax Exemption and Collateral Tax Matters" herein.

\$557,960,000 STATE OF MINNESOTA

General Obligation State Bonds

Dated: October 1, 2005

Due: October 1, as shown below

Year	Amount	Interest Flate	Price or Yield	CUSIP 604129	Year	Amount	Interest Rate	Price or Yield	CUSIP 604129
2006	\$25,515,000	5.00%	2.80%	AA4	2016	\$27,000,000	5.00%	3.69%	ALO
2007	\$36,430,000	5.00	2.88	AB2	2017	\$18,725,000	5.00	3.74	AM8
2008	\$38,640,000	5.00	2.97	AC0	2018	\$18,725,000	5.00	3.79	AN6
2009	\$38,630,000	5.00	3.05	AD8	2019	\$18,725,000	5.00	3,84	AP1
2010	\$38,600,000	5.00	3.13	AE6	2020	\$18,725,000	5.00	3.91	AQ9
2011	\$36,560,000	5.00	3.25	AF3	2021	\$18,725,000	5.00	3.96	AR7
2012	\$39,000,000	5.00	3.37	AG1	2022	\$18,725,000	5.00	3.98	AS5
2013	\$36,445,000	5.00	3.44	AH9	2023	\$18,725,000	5.00	4.02	ATЗ
. 2014	\$36,370,000	5.00	3.53	AJ5	2024	\$18,725,000	5.00	4.06	AUO
2015	\$36,245,000	5.00	3.61	AK2	2025	\$18,725,000	5.00	4.10	AV8

(Plus accrued Interest from October 1, 2005)

The Bonds comprise \$285,400,000 General Obligation State Various Purpose Bonds, \$111,600,000 General Obligation State Trunk Highway Bonds, and \$160,960,000 General Obligation State Refunding Bonds.

THE BONDS ARE GENERAL OBLIGATIONS OF THE STATE AND THE FULL FAITH AND CREDIT AND TAXING POWERS OF THE STATE ARE IRREVOCABLY PLEDGED FOR THE PAYMENT OF THE BONDS AND INTEREST THEREON WHEN DUE.

The Bonds maturing after October 1, 2015 will be subject to redemption and prepayment by the State as provided herein.

Form and Payment:

The Bonds will be available to the purchasers in book entry form only, and initially will be registered in the name of Cede & Co., nominee of The Depository Trust Company, New York, New York, which will act as securities depository for the Bonds.

The Bonds are offered by the State subject to the legal opinions of Dorsey & Whitney LLP, bond counsel, as to the validity of the Bonds and tax exemption, and of the State Attorney General as to the validity of the Bonds. Delivery will be made on or about October 3, 2005.

This cover page contains certain information for quick reference only. It is *not* a summary of this issue or this Official Statement. Investors must read the entire Official Statement to obtain information essential to the making of an informed investment decision.

Debt Management Policy

The Debt Management Policy was established in 1979. It is an executive policy that is not established in law.

- ✓ Maintain-Regain AAA/Aaa bond ratings
- \checkmark Minimize state borrowing costs
- \checkmark Provide a reasonable financing capacity within a prudent debt limit

Debt Management Policy Guidelines

Debt Guidelines	<u>2006-07</u>	<u>2008-09</u>	<u>2010-11</u>
3 percent General Fund debt service ratio	2.44%	2.84%	2.65%
2.5 percent debt to personal income	1.84%	1.88%	1.68%
Debt Retirement Plan			
40 percent retired within five years	40.1%	40.1%	40.8%
70 percent retired within ten years	70.5%	70.2%	71.6%
February 2006 Forecast Governor's Capital Budget			

Historical Bond Authorizations

			a			Total
Legislative	Total Governor's	General Fund	User Financing	Trunk Highway	Total Direct	Capital Budget ⁽²⁾
<u>Session</u>	Recommendation	Supported Bonds ⁽¹⁾	Supported Bonds	Supported Bonds	Appropriations	(All Funding Sources)
1983	54,203,600	112,445,000	30,000,000	56,000,000	10,285,700	208,730,700
1984	132,582,000	155,540,000	0	0	33,621,400	189,161,400
1985	374,858,300	168,300,000	0	0	24,086,900	192,386,900
1986	0	16,000,000	70,000,000	0	100,000	86,100,000
1987	679,244,700	469,519,200	0	0	22,670,000	492,189,200
1988	393,911,800	8,000,000	20,000,000	0	0	28,000,000
1989	137,474,000	170,139,000	0	0	2,103,000	172,242,000
1990	228,130,000	307,020,000	82,324,000	0	14,797,000	404,141,000
1991	133,495,000	28,000,000	220,065,000	0	3,000,000	251,065,000
1992	223,000,000	218,562,667	36,317,333	0	14,002,000	268,882,000
1993	138,699,000	64,540,000	5,000,000	0	3,000,000	72,540,000
1994	648,226,000	636,699,000	74,656,000	0	28,008,000	739,363,000
1995	5,835,000	10,027,000	23,773,000	0	507,000	34,307,000
1996	557,595,000	488,056,667	81,768,333	0	44,541,000	614,366,000
1997	0	144,930,000	0	0	22,400,000	167,330,000
1998	1,015,988,000	483,538,000 ⁽³⁾	25,607,000	0	501,890,000	1,011,035,000
1999	0	115,905,000 ⁽⁴⁾	440,000	0	0	116,345,000
2000	499,638,000	467,145,000	71,816,000	100,100,000	186,907,000	825,968,000
2001	575,570,000	98,205,000	19,000,000	0	0	117,205,000
2002	844,559,000	570,127,000 ⁽⁵⁾	78,700,000	10,115,000	14,186,000	673,128,000
2003	0	189,281,000	47,634,000	510,510,000	0	747,425,000
2004	754,320,000	0	0	0	0	0
2005	816,052,000	885,892,000	77,088,000	0	0	962,980,000
2006	897,195,000	0	0	0	0	

⁽¹⁾ The Ten-year Average used for forecasting debt service is currently \$560 million for even-numbered years and \$135 million for odd-numbered years.

⁽³⁾ Includes \$400 million converted to General Fund cash after the November, 1998 revenue forecast.

 ⁽⁴⁾ Does not include \$400 million converted from General Fund cash to Bonds originally appropriated in 1998.
 ⁽⁵⁾ Does not include \$75.12 million converted from General Fund cash to Bonds originally appropriated in 1998, 1999 and 2000. Includes capital appropriations from the 2002 flood bill.

GENERAL OBLIGATION BONDS OUTSTANDING FEBRUARY 1, 2006

	Principal	
Type	Amount	
Building	635,295,000	
Transportation	125,189,000	
Pollution Control	54,940,000	
Waste Management	3,300,000	
Refunding Bonds	674,479,000	
Reinvest in Minnesota	680,000	
Landfill	11,735,000	
Infrastructure Development Bonds	358,821,000	
Various Purpose	1,123,420,000	
Total Category 1		2,987,859,000
School Loan	43,700,000	
School Loan Refunding	29,325,000	
Municipal Energy Building	1,495,000	
Rural Farm Authority	67,600,000	
Game and Fish Building	<u>16,000</u>	
Total Category 2		142,136,000
Trunk Highway	432,725,000	
Trunk Highway Refunding	<u>780,000</u>	
Total Category 3		433,505,000
State Sports & Health Club Tax Bonds		
Refunding Bonds	<u>1,945,000</u>	
Total Category 4		<u>1,945,000</u>
Total Outstanding February 1, 2006		<u>3,565,445,000</u>

GENERAL OBLIGATION BONDS AUTHORIZED, ISSUED AND UNISSUED February 1, 2006 (\$ in Thousands)

Authorizations Previously Dated February 1, Remaining Total Authorization (1)(2) Law Authorizing Authorization **Purpose of Issue** Issued 2006 1990,Ch.610 \$270,129.1 Building \$270,126.0 . \$0.0 \$3.1 523,849.0 Building 1994,Ch.643 523,874.5 0.0 \$25.5 Building 1996, Ch. 463 478,672.9 478,505.0 0.0 \$167.9 37,544.5 Building X1997, Ch. 2 37,525.0 0.0 \$19.5 Building 1999, Ch. 240 439,530.1 437,665.0 \$1,865.1 0.0 2000, Ch. 479 Trunk Highway 100,100.0 98,850.0 0.0 \$1,250.0 \$21,446.3 Various Purpose 2000, Ch. 492 528,426.3 506,980.0 0.0 X2001, Ch. 12 Various Purpose 117,205.0 112,750.0 0.0 \$4,455.0 7,800.0 Various Purpose 2002, Ch. 280 0.0 0.0 \$7,800.0 \$5,660.0 Various Purpose 2002, Ch. 374 75,120.0 69,460.0 0.0 Various Purpose 2002, Ch. 393 624,712.0 566,545.0 0.0 \$58,167.0 Trunk Highway X2002, Ch. 1 10,115.0 10,100.0 0.0 \$15.0 Various Purpose X2002, Ch. 1 16,315.0 13,600.0 0.0 \$2,715.0 X2003, Ch. 19, Art.3 \$140,650.0 Trunk Highway 400,400.0 259,750.0 0.0 Trunk Highway X2003, Ch. 19, Art.4 103,500.0 \$6,610.0 110,110.0 0.0 Various Purpose X2003, Ch. 20 236,915.0 190,600.0 0.0 \$46,315.0 2005, Ch. 20 214,259.0 944,980.0 Various Purpose 0.0 \$730,721.0 X2005, Ch. 3 2,500.0 **Rural Finance Authority** 18,000.0 3,000.0 \$12,500.0 Totals \$4,939,949.6 \$3,896,564.0 \$3,000.0 \$1,040,385.6

What Capital Projects Are Eligible For Bond Financing?

Article XI, Section 5, of the Minnesota Constitution states the requirement for incurring public debt (general obligation bonds). Subdivision (a) states "to acquire and to better public lands and buildings and other public improvements of a capital nature, and to provide money to be appropriated or loaned to any agency or political subdivision of the state for such purposes."

This means that the constitution requires four tests to be met.

- The project for which the bonds are to be issued must be publicly owned.
- \checkmark The project must be a capital expenditure.
- \checkmark The project must be a public purpose.
- ✓ The purpose for which bonds are to be issued must be clearly set forth in the law.

Other Constitutional Provisions For Which Debt May Be Issued

- ✓ Repel invasion or suppress insurrection
- ✓ Borrow temporarily
- \checkmark Refund outstanding bonds of the state or any of its agencies
- \checkmark Establish and maintain highways
- \checkmark Promote forestation and prevent and abate forest fires
- Construct, improve and operate airports and other air navigation facilities
- Develop the state's agricultural resources by extending credit on real estate
- Improve and rehabilitate railroad right-of-way and other facilities whether public or private

Bond Ratings

Bonds are rated by three credit rating agencies

- Moody's Investors Service
- Standard and Poor's Corporation
- Fitch Rating Service

A bond credit rating is a measure of risk to investors


- AAA is the highest rating
- D bonds are in default

The higher the credit rating the lower the risk.

The higher the credit rating the lower the interest rate.

Bond Ratings

S&P	Moody's	Meaning					
AAA	Aaa	Best quality, with the smallest risk; issuers exceptionally stable and dependable					
AA	Aa	High quality, with slightly higher degree of long-term risk					
A	A	High-medium quality, with many strong attributes, but somewhat vulnerable to changing economic conditions					
BBB	Baa	Medium quality, currently adequate but perhaps unreliable over long term					
BB	Ba	Some speculative element, with moderate security but not well safeguarded					
В	В	Able to pay now but a risk of default in the future					
ccc	Caa	Poor quality, clear danger of default					
CC	Са	Highly speculative quality, often in default					
С	С	Lowest-rated with poor prospects of repayment though may still be paying					
*	D	In default					



Governor's 2006 Capital Budget

Total Recommendation =

\$897 Million

General Fund G.O. Bonding =

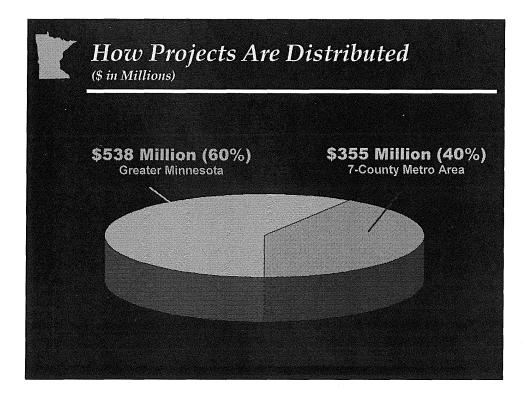
\$811 Million

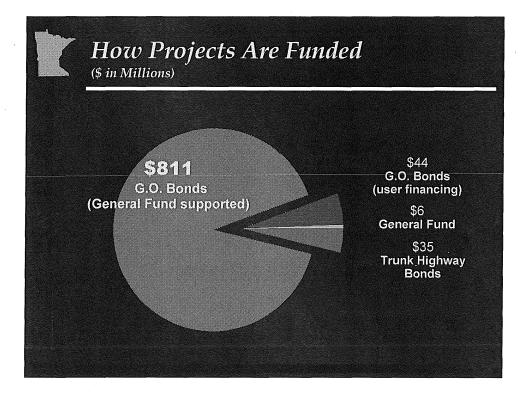
Capital Budget Challenges

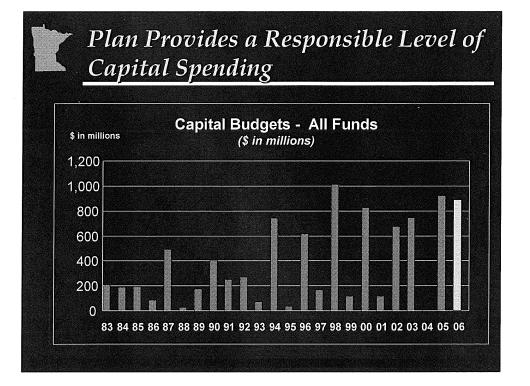
- ✓ \$963 million capital budget approved last year still in pipeline
- ✓ Unbridled appetites over \$2 billion in new capital requests, nearly half from local units and higher education
- Lack of consensus and consistent criteria on a growing list of "amenities" – regional event centers, arts facilities and stadiums

A Balanced Approach Guided Capital Budget Decisions

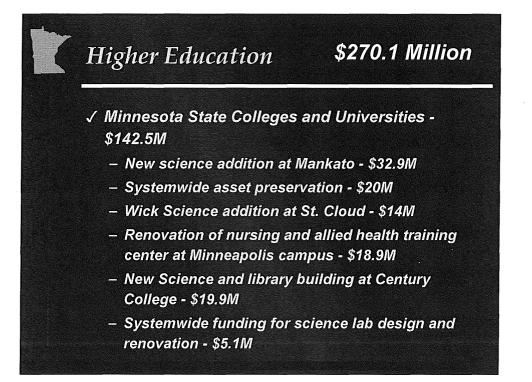
- ✓ Make selective strategic investments that will yield significant long-term benefits
- ✓ Balance regional significance and statewide issues
- ✓ Combine new projects with preservation of existing assets
- Recognize fiscal constraints on debt service and operating budget costs

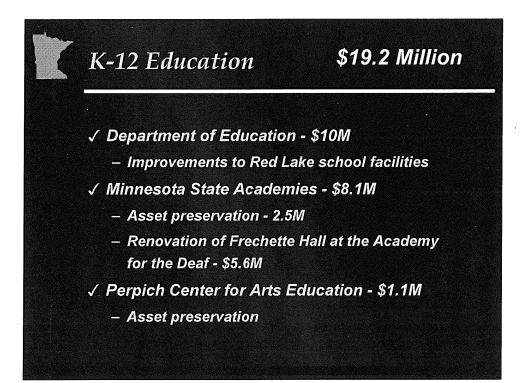


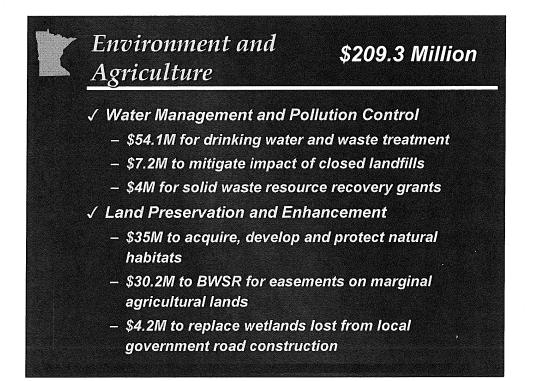




Governor Balanced Priority and Needs	Areas
➤Education (Higher Ed and K-12)	\$289
≻Environment and Agriculture	209
≻Transportation	141
≻Health and Human Services	80
≻Criminal Justice	70
≻Economic Development	63
≻State Agencies	30
≻Local Projects	13
Total Recommendation	\$897
not add due to rounding, bond sale expenses	







Environment and Agriculture

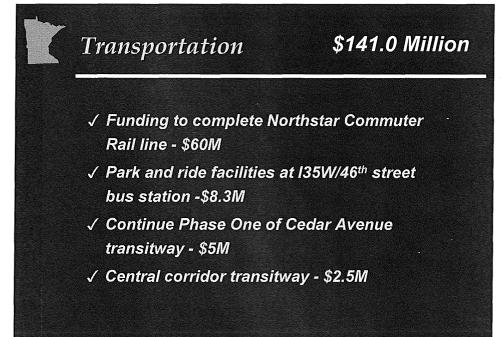
\$209.3 Million

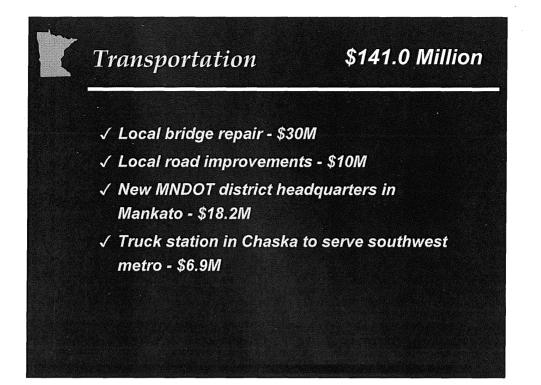
✓ Enhanced Recreational Opportunities

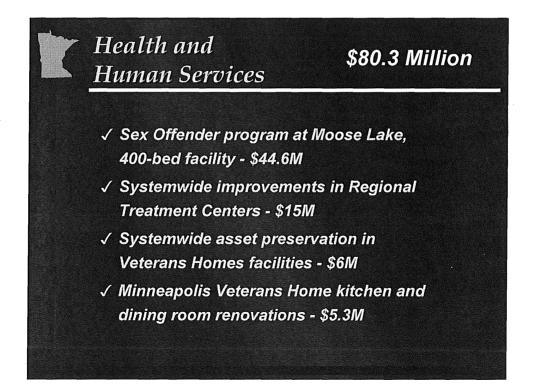
- \$21M to the Minnesota Zoo for Master Plan and asset preservation
- \$19.7M to DNR and Met Council for state and regional park acquisition and facilities
- \$9.0M for acquisition and construction of fisheries, fishing piers, and water fowl habitat structures
- \$2.0M for state trails

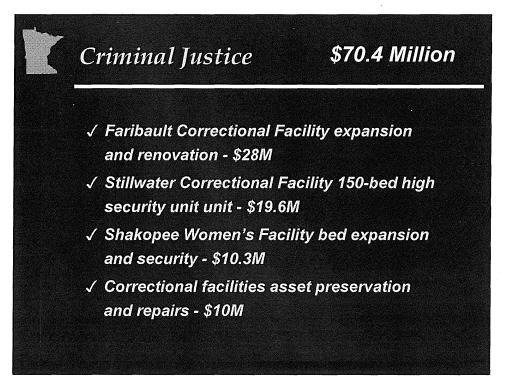
✓ Health and Safety

- \$11M for flood mitigation and dam safety
- \$1.5M to upgrade ag-public health lab











- ✓ Permanent supportive housing \$25M
- ✓ Redevelopment Grant program to renew old commercial and industrial sites - \$13M

\$62.8 Million

- ✓ Bioscience Business Development program, including Rochester development center -\$10M
- ✓ Greater Minnesota Business Development Infrastructure Grants - \$7.5M
- ✓ Urgent repairs to state and local historic sites - \$6.7M

State Agencies

\$30.3 Million

- ✓ Military facility asset preservation, life safety improvements, firing range rehab and ADA projects - \$8.6M
- ✓ Replacing structural support exterior of Mn/DOT Building - \$10.2M
- ✓ Seven asset preservation projects in capital complex - \$6.2M



\$13.0 Million

- ✓ Infrastructure design to support new energy and steel plants in Itasca county - \$7.0M
- ✓ St Cloud regional airport \$2.0M
- ✓ Bemidji events center design \$3.0M
- ✓ Renewable Energy Clean Air project in Koochiching county – \$1.0M

Growing List of Amenity Projects Requires a Different Approach

- ✓ Increasing amounts of requests for sports, arts, and regional event centers
- ✓ Inconsistent approaches leading to unrealistic expectations and potential unfairness
- ✓ Lack of consistent criteria is creating uncertainty, not decisions
- ✓ Better criteria for evaluating requests will be applied



- ✓ Minimum 50 percent non-state financial support
- ✓ Referendum required when local taxes not authorized by current law are used
- ✓ Clear regional or statewide significance
- ✓ Timely opportunities, ready for development and construction
- ✓ Local support formally demonstrated

View the detail and additional information online:

Visit the web at:

http://www.finance.state.mn.us

2006–2011 Minnesota Capital Budget



Presented by Governor Tim Pawlenty to the 84th Legislature







Executive Summary

January 17, 2006

2006 – 2011 Capital Budget

Executive Summary

Overview
Higher Education
K–12 Education
Environment and Agriculture
Transportation
Health and Human Services
Criminal Justice
Housing and Economic Development 11
State Agencies
Grants to Political Subdivisions

Appendix

Recommendations by Agency,												
Project and Funding Source												15

This document and the more detailed capital budget materials may be found at the Department of Finance's website: www.finance.state.mn.us.

This document is also available in an alternate format.

Overview

The Governor recommends a total capital budget of \$897 million. This includes \$811 million for projects financed with general-fund-supported bonds, \$44 million in user-financed bonding, \$6 million in general funds and \$35 million in trunk highway fund bonds.

The Governor's 2006 capital budget recommendations strike a balance between investing in basic state infrastructure and supporting key strategic initiatives. Investments in our natural resources will preserve Minnesota's environment and recreational opportunities for future generations. Public safety will be protected through the construction of secure facilities to house the most dangerous offenders. Transportation efficiency is enhanced through investments in metro and rural infrastructure. And finally, economic vitality is sustained through support for new ventures in higher education and targeted business development.

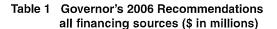
Current Opportunities—Future Costs

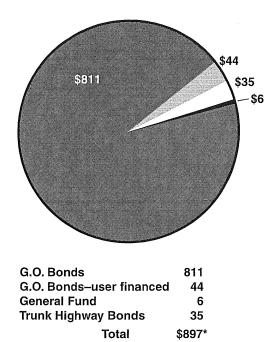
As always, a capital budget lays out an important vision and direction for the state, one that goes far beyond the political or programmatic demands of a single legislative session. This long-term benefit is financed by long-term borrowing, ensuring that the cost and benefits of a project are balanced between the taxpayers of today and tomorrow.

As every household knows, buying on credit, particularly when the bills are spread out over many years, can lead to unrealistic appetites. Last year's bonding totaled \$963 million, but since then, another \$2 billion of requests have been submitted. Of the requests, nearly half come from local government and higher education alone—with over \$570 million from local governments, \$206 million from the University of Minnesota and \$281 million from MnSCU.

Table 2 Historical bonding bill funding (\$ in millions)				
	G.O. bonding	All sources		
1996	488	614		
1998	484	1011		
2000	467	826		
2002	570	673		
2005	886	963		
2006-Governor's recommendation	811	897		

In the current fiscal year, the state will make debt service payments of \$352 million for the \$3.6 billion in outstanding bonds. In addition, over \$1 billion in previously authorized bonding has not yet been sold. Our debt management guidelines require that we spend no more than 3 percent of our non-dedicated general fund revenues in each biennium to pay for debt. The Governor's recommendations for 2006 stay within these guidelines, and recognize the importance of carefully evaluating both the present and future benefits of capital decisions.





* Numbers do not equal \$897 due to rounding.

Strategic Investments

The Governor's capital budget recommendations include many proposals that take advantage of current opportunities to continue the state's competitive edge.

Protect Wildlife Habitat. In the face of rapidly disappearing forest and other wildlife habitat, the Governor's budget includes \$35 million to acquire, develop, and protect natural habitats in Minnesota for years to come. This includes \$15 million for wildlife management acquisition and \$10 million for a new plan to work with private parties to obtain permanent easements that preserve large tract forests in northern Minnesota.

Invest in Future Business Strategies. The

Governor's budget includes \$10 million to spur cutting-edge bioscience development, \$26.6 million to design and construct new facilities at the University of Minnesota's Carlson School of Management, and \$15.3 million to construct a new building for the Labovitz School of Business and Economics on the University of Minnesota Duluth campus.

Develop Permanent Solutions to Homelessness.

Responding to the social and financial costs of chronic homelessness, this budget recommends \$25 million for permanent housing solutions to stabilize households and improve our communities.

Upgrade Agriculture/Public Health Labs. With growing concern over animal-borne diseases such as avian influenza, \$1.5 million is proposed for construction of more secure laboratory facilities to ensure safe testing and research of these highly infectious diseases.

Complete Northstar Commuter Rail. This budget recommends \$60 million to finish work on the Northstar rail line, creating a fast, new transit route in the northwest metropolitan area.

Improve Public Attractions. The Governor recommends \$13 million to spur new exhibits and facilities at the Minnesota Zoo as well as \$1.1 million to begin design work on updated facilities at historic Fort Snelling.

Basic Bricks and Mortar

The capital budget also addresses ongoing building and infrastructure needs so that people can continue to receive the basic services they expect from state government. These projects include:

Minnesota Sex Offender Program Expansion.

A total of \$44.6 million is recommended for construction of the first phase of an expansion at Moose Lake, including a 400-bed residential structure with accompanying treatment space for civilly commited individuals. This arrangement provides significantly more beds than earlier plans and allows the departments of Human Services and Corrections to cooperatively manage facility needs.

Stillwater Prison. This \$19.6 million will build a 150bed high security unit to house extremely high-risk, violent and dangerous offenders.

Faribault Prison Expansion. Recognizing growing prison populations, the Governor's budget includes \$28 million for a net addition of 181 beds. This is in addition to the \$84.8 million, 700-bed expansion funded in the 2005 bonding bill.

Safety. To prevent future flood emergencies, the Governor's budget recommends \$11 million for flood hazard mitigation projects and renovation of hazardous publicly owned dams.

Asset Preservation. The capital budget also includes flexible funding to help address smaller, often routine repair and replacement projects. These recommendations include:

Administration Asset	
Preservation Programs	\$10.9 million
Corrections Asset Preservation	\$10.0 million
Human Services Asset Preservation and Roof Repair	\$5.5 million
Military Affairs Asset Preservation, Life Safety and Lead Abatement	\$8.6 million
Historic Sites Asset Preservation	\$4.0 million
Minnesota State Academies	\$2.5 million
Minnesota State Colleges and Universities HEAPR	\$20.0 million
State Park Buildings and Infrastructure	\$6.0 million
Other DNR Asset Preservation	\$2.0 million
Perpich Center for the Arts	\$1.1 million
University of Minnesota HEAPR	\$40.0 million
Veterans Homes Board	\$6.0 million
Minnesota Zoo	\$8.0 million

Higher Education

The Governor's recommendations for higher education total \$270.1 million in general obligation bonding.

The recommendations reflect the Governor's commitment to support science teaching and other academic priorities at the University of Minnesota (U of M) and the Minnesota State Colleges and Universities (MnSCU).

The Governor recommends \$127.6 million in state bonding for the **University of Minnesota**, with an additional \$43 million investment by the University.

Projects for the University include:

- \$40 million for higher education asset preservation and replacement (HEAPR), to maintain university facilities throughout the state.
- \$26.6 million to design and construct new facilities for the Carlson School of Management on the Minneapolis campus.
- \$15.3 million to construct a new building for the Labovitz School of Business and Economics on the Duluth campus.
- \$41.3 million to design and construct a new Science Teaching and Student Services building on the Minneapolis campus.
- \$4.3 million for predesign and design of a new medical bioscience building on the University's Minneapolis campus.

The Governor recommends \$142.5 million in state bonding for **MnSCU**, with MnSCU responsible for \$40.8 million of this amount.

Key MnSCU projects include:

- \$32.9 million to design and construct a new science addition to Trafton Hall on the Minnesota State Mankato campus.
- \$14 million to design and construct a new addition to the Wick Science Building on St. Cloud State University's campus.
- \$19.9 million for a new science and library building at Century College.

- \$18.9 million to renovate a nursing and allied health training center and to create a science lab and classroom facility at the Minneapolis Community and Technical College campus.
- \$5.1 million to design and renovate science labs and applied technology labs at 10 smaller campuses systemwide.
- \$11.2 million to renovate Winona State University's Maxwell Hall.
- \$20 million for higher education asset preservation and replacement (HEAPR), to maintain MnSCU facilities across the state.

U of M at a glance

The U of M has four campuses, one collaborative center, seven research and outreach centers, and 18 extension offices.

- The U of M has 811 buildings, encompassing 28.5 million square feet.
- Two-thirds of the buildings are on the U of M Twin Cities campus.

MnSCU at a glance

- MnSCU has 32 institutions on 53 campuses.
- MnSCU has 800 buildings, encompassing 24 million square feet.
- The average age of MnSCU buildings is 34 years.

K–12 Education

The Governor's recommendations for K-12 Education total \$19.2 million in general obligation bonding.

These recommendations reflect the unique role that the state plays in helping to finance school facilities in certain circumstances. While most districts fund their facilities through a combination of local property tax proceeds and state aid through the debt service equalization program, a few districts do not have an adequate property tax base to utilize this program. The Governor's recommendations reflect the need for the state to play a primary role in financing those facilities. Similarly, the Minnesota State Academies for the Deaf and the Blind in Faribault and the Perpich Center for Arts Education in Golden Valley are funded solely through state appropriations, with the state therefore responsible for maintaining those facilities.

Projects for K-12 Education include:

- \$8.1 million for the Minnesota State Academies, including \$2.5 million for asset preservation and \$5.6 million for renovation of Frechette Hall on the campus of the Academy for the Deaf.
- \$1.1 million for asset preservation at the Perpich Center for Arts Education.
- \$10 million for additional improvements to the Red Lake school district facilities. During the 2005 session, \$18 million was appropriated for construction and renovation of the Red Lake Middle School and the Red Lake High School.

K–12 Education at a glance

- The Minnesota State Academies have 15 main buildings totaling 388,921 square feet.
 Two of the buildings are on the National Register of Historic Places.
- The Perpich Center for Arts Education has five buildings totaling 185,039 square feet.

Environment and Agriculture

The Governor's recommendations for Environment, Natural Resources and Agriculture total \$203.6 million in general obligation bonding and \$5.8 million in other sources for a total of \$209.3 million.

These recommendations reflect the Governor's commitment to preserve, protect and enhance the state's natural resources and to provide outdoor recreation opportunities that foster appreciation for and stewardship of the environment.

Key projects include:

Water Management and Pollution Control

- \$54.1 million to the Public Facilities Authority for loans and grants to local units of government for drinking water and wastewater treatment facility improvements.
- \$7.2 million to the Pollution Control Agency (PCA) to mitigate the environmental impacts of closed landfills.
- \$4 million to PCA for solid waste capital assistance grants to local units of government to construct solid waste resource recovery facilities as an alternative to landfill disposal.

Land Preservation and Enhancement

- \$35 million to the Department of Natural Resources (DNR) for funds to acquire, develop and protect fish, wildlife and plant habitats in Minnesota.
- \$30.2 million to the Board of Water and Soil Resources (BWSR) to acquire easements on marginal agricultural lands for habitat and water quality improvement.
- \$4.2 million to replace wetlands lost as a result of local government road construction.

Enhanced Recreational Opportunities

- \$21 million to the Minnesota Zoo (\$13 million to implement their current master plan and \$8 million for asset preservation).
- \$19.7 million to the DNR and the Metropolitan Council for state and regional park acquisition and facilities improvement.

- \$9 million for acquisition and construction of fisheries, fishing piers and water fowl habitat structures to support sustainable hunting and fishing opportunities.
- **\$2** million for state trails.
- \$2 million in user-financed bonds to construct camper cabins in state parks.
- \$1.5 million in user-financed bonds to acquire and construct an off-highway vehicle recreation area in southern Minnesota.

Health and Safety

- \$11 million for constructing flood hazard mitigation projects and renovating hazardous publicly owned dams.
- \$1.5 million to upgrade the agriculture/public health laboratory building to ensure that scientists can safely test for infectious diseases of zoonotic origin (animal-borne that can transfer to humans) such as avian influenza.

Environment and Agriculture *at a glance*

- The state is responsible for ongoing maintenance of 112 closed landfill sites statewide.
- Over 1 million acres of sensitive lands have been preserved for wildlife management and species preservation.
- The state's 68 parks hosted more than 8 million visitors in 2004.
- The state operates and maintains 1,100 miles of state trails.
- The Minnesota Zoo has over 1 million visitors annually.
- There are 800 publicly owned dams in the state.

Transportation

The Governor's recommendations for transportation total \$115.8 million in general obligation bonding and \$25.2 million in trunk highway bonding for a total recommendation of \$141.0 million.

These recommendations reflect the Governor's commitment to improve Minnesota's highway systems and transit facilities.

Key projects include:

- \$60 million to complete funding for the Northstar Commuter rail line.
- \$8.3 million for construction of Park and Ride and passenger facilities at the I35W/46th Street in-line bus station for the I-35W Bus Rapid Transitway.
- \$5 million to continue work on Phase 1 of the Cedar Avenue Transitway.
- **\$2.5** million for the Central Corridor transitway.
- \$30 million to replace or rehabilitate deficient local bridges throughout the state.
- \$10 million to assist cities, counties and townships with local road improvements.
- \$18.2 million in Trunk Highway bonding for construction of a new district headquarters in Mankato to improve highway construction and maintenance.
- \$6.9 million in Trunk Highway bonding for construction of a new truck station in Chaska to serve TH212 and other highways in the southwest metro.

Transportation *at a glance*

- Minnesota's Trunk Highway system is about 12,000 miles.
- The entire road system in the state consists of 130,000 miles.
- Almost 5,500 local bridges have been improved with state bonding funds since 1977.
- The Hiawatha LRT line provided 7.1 million rides in its first full year of operation.

Health and Human Services

The Governor's recommendations include \$65.3 million for the Department of Human Services facilities and \$15.0 million for Veterans Homes facilities, for a total recommendation of \$80.3 million.

These recommendations reflect the Governor's emphasis on ensuring public safety by addressing the rising number of civilly committed sex offenders. Due to the unanticipated population growth in the Minnesota Sex Offender Program and at the Minnesota Security Hospital, new resources are recommended to add residential and program space to treat these individuals. The Governor recommends security upgrades at all of the Department of Human Services' secure program sites, and supports the continuing transition of mental health programs from regional treatment centers into community-based settings.

The Governor's recommendations for the Veterans Homes Board balance the need to maintain properties with the need to improve the care and quality of life for residents at a number of facilities.

Key projects include:

- \$44.6 million for design and construction of the first phase of an expansion of the Minnesota Sex Offender Program at Moose Lake, including a 400-bed residential structure and treatment space for civilly committed individuals.
- \$15.0 million for system-wide improvements to the regional treatment centers, including \$2.5 million for security upgrades, \$4 million for asset preservation, \$1.5 million for roof maintenance, and \$7 million to continue campus reuse and redevelopment efforts.
- \$6 million for system-wide asset preservation to ensure that the Veterans Homes facilities, some of the oldest in the state, are properly maintained.
- \$5.3 for renovation and remodeling of the Minneapolis Veterans Home kitchen and dining room, to update the facility and add additional capacity.

Health and Human Services at a glance

State-operated services, Department of Human Services

- These campuses include 252 stateowned buildings with over 3.5 million square feet on 1,494 acres.
- The estimated replacement value is \$560 million.

Veterans Homes Board

- The five sites include 50 state-owned buildings with 771,765 square feet on 220 acres.
- The estimated replacement value is \$131 million.

9

Criminal Justice

The Governor's recommendations for public safety total \$70.4 million in general obligation bonding.

These recommendations reflect the Governor's commitment to increase the capacity of the state's correctional facilities for housing felony offenders committed under the state's criminal sentencing laws, while also directing resources toward facility maintenance and security improvements.

Key projects include:

- \$28 million to continue expansion and renovation of the Minnesota Correctional Facility-Faribault. This project will include the construction of a new 416-bed housing unit; renovation of an existing living unit for use as long-term-care housing; demolition of outdated living units and updating of infrastructure. On net, the project will create an additional 181 beds.
- \$19.6 million to provide a new, high-security 150bed segregation unit at the Minnesota Correctional Facility-Stillwater.
- \$5.4 million to add 92 beds for female offenders at the Minnesota Correctional Facility-Shakopee. This expansion will increase total capacity to 641.
- \$4.9 million to build a fence and security system at the Minnesota Correctional Facility-Shakopee.
- \$2.5 million to remodel existing space at the Minnesota Correctional Facility-Lino Lakes. These renovations will help to consolidate exisiting activities and provide additional space for health, psychological and dental services.
- \$10 million for systemwide asset preservation. These funds will address needs such as emergency lighting, reroofing, window replacement and tuckpointing.

Criminal Justice at a glance

- Minnesota has 10 correctional facilities located throughout the state.
- Approximately 9,050 adult offenders and 200 juvenile offenders were housed by the Department of Corrections as of July 2005.

Housing and Economic Development

The Governor's recommendations for economic development total \$62.8 million in general obligation bonding.

These recommendations reflect the Governor's commitment to ending homelessness, revitalizing communities and preserving our links to the past.

Key projects include:

- \$25 million for permanent supportive housing, extending the effort begun in the last bonding bill to provide an innovative solution to the problem of chronic homelessness.
- \$13 million for the redevelopment grant program that provides funds to local governments to help renew old commercial and industrial sites.
- \$10 million for the Bioscience Business Development program, building on previous efforts to help bioscience companies establish a solid foothold in Minnesota. This recommendation includes \$8 million for the Rochester bioscience development center.
- \$7.5 million for Greater Minnesota business development infrastructure grants to help provide the public infrastructure needed to attract businesses to communities in greater Minnesota.
- \$6.7 million to fund the most urgent repairs to both state- and locally owned historic sites.
- \$600,000 for critical repairs to the North Minneapolis Workforce Development Center.

Housing and Economic Development *at a glance*

- There are over 20,000 homeless people in Minnesota.
- By 2010, 4,000 housing units will be needed for the long-term homeless.
- The average redevelopment grant is \$425,000.
- The average business development grant is \$400,000.

State Agencies

The Governor's recommendations for state agencies include \$19.5 million in general obligation bonding and \$10.8 million in other sources, for a total recommendation of \$30.3 million.

These recommendations reflect the Governor's commitment to preserve and repair state-owned buildings so they can continue to provide value to the public; and to avoid future funding emergencies.

Key projects include:

- \$8.6 million for improvements at armories and military facilities throughout the state. Specific projects include asset preservation, life safety improvements, indoor firing range rehabilitation and conversion and Americans with Disability Act (ADA) projects.
- \$10.2 million for replacement of the structural support system for the granite panels on the exterior of the Mn/DOT building.
- \$6.2 million for seven asset preservation projects to improve buildings in the capitol complex.
 Projects include replacement of the History Center roof, repair of the Capitol Building public entrance landing, and lead abatement and renovation of the Administration Building.

State Agencies at a glance

- The Department of Administration maintains
 3.6 million square feet of space in 20
 buildings in and near the Capitol Complex.
- The current estimated replacement value of Administration-managed buildings is \$1.1 billion.
- The Department of Military Affairs manages 2.4 million square feet of facilities, including 1,450 buildings on 53,000 acres at Camp Ripley; 588,200 square feet in 63 National Guard Logistical facilities; and 1.7 million square feet in 64 National Guard Training and Community Centers (armories).

Grants to Political Subdivisions

The Governor's capital budget includes funding for a range of local projects. In most instances, these funds are distributed through established programs in various state agencies, ensuring that the most qualified projects receive state funding.

Of the projects discussed in previous pages, several of them included key recommendations for local communities, including:

- \$54.1 million to the Public Facilities Authority for loans and grants to local governments to develop drinking water and wastewater improvements.
- \$11.7 million for priority projects of the Metropolitan Council Regional Parks program, including funds for Port Crosby clean-up and Lake of the Isles restoration.
- \$4 million to the Pollution Control Agency for solid waste capital assistance grants.
- \$10 million for bioscience business development through the Department of Employment and Economic Development (DEED), including \$8 million to help develop the infrastructure sought by the City of Rochester.
- \$30 million for local bridge improvements and
 \$10 million for local road improvements, through the Department of Transportation.
- \$13 million for DEED's Redevelopment Grant Program.
- \$7.5 million for DEED's Greater Minnesota
 Business Development Public Infrastructure Grant
 Program.

í

In addition to these statewide programs, 66 local entities submitted 116 requests for consideration in this capital budget—over \$570 million for 2006 alone. (Many requests also anticipate state bonding assistance in 2008 and 2010.) In his recommendations, the Governor includes the following projects:

- \$7.0 million for infrastructure design to support new energy and steel plants in Itasca County. This funding replaces local support that might otherwise have come from the 21st Century Mineral Fund.
- \$2.0 million for land acquisition at the St. Cloud regional airport to ensure adequate buffer space in a rapidly growing community.
- \$3.0 million for Bemidji Events Center design.
- \$1.0 million for a Renewable Energy Clean Air Project in Koochiching County.

This page intentionally left blank.

Appendix

Recommendations by Agency, Project and Funding Source

This page intentionally left blank.

Governor's 2006 Capital Budget

Recommendations by Agency, Project and Funding Source (Dollars in Thousands)

	Governor's Recommendation	
Administration		
MnDOT Building Exterior	10,161	ТН
Statewide CAPRA	5,000	
Asset Preservation	6,192	GO & GF
Long Range Commuting Plan	150	UF
Agency Relocation	200	GF
Agriculture		
Joint Biosafety Laboratory Facilities	1,500	
Corrections		
Minnesota Correctional Facility (MCF) – Faribault, Phase 2	27,993	
MCF-Stillwater, Segregation Unit	19,580	••
MCF-Shakopee, Expansion	5,375	r
		Projects are financed solely
MCF-Shakopee, Security Fence	4,922	with general obligation (GO)
MCF-Lino Lakes, Medical Building	2,494	bonds, unless identified with
Systemwide Asset Preservation	10,000	the following notations:
Education		GF: General Fund Cash TH: Trunk Highway Bonding
Red Lake Facility Remodeling/Construction	10,000	UF: User Financing
Employment & Economic Development		
Redevelopment Grant Program	13,000	
Bioscience Business Dev. Public Infrastructure Grant Program	10,000	
Greater MN Business Dev. Public Infrastructure Grant Program		
Wastewater Infrastructure Fund	15,300	GO & GF
US EPA Drinking Water/Wastewater Capitalization	38,800	
North Minneapolis Workforce Center Repair	600	
Finance		
Bond Sale Expenses	886	GO & TH
Grants to Political Subdivisions		
Bemidji Event Center Design	3,000	
Itasca County Energy Plant and Steel Mill Infrastructure Design		
Koochiching County Renewable Energy Clean Air Project	1,000	
St. Cloud Regional Airport Land Acquisition	2,000	
Housing Finance Agency		
Permanent Supportive Housing Loans	25,000	
Human Services		
	11 EQO	
Minnesota Sex Offender Program Expansion: Phase One	44,580	
Minnesota Sex Offender Program Expansion: Design, Phase The		
Systemwide Campus Redevelopment/Reuse/Demolition	7,000	
St. Peter, New Program Building	2,500	
Systemwide Campus Security/Safety Improvements	2,500	
Systemwide Roof Repair/Replacement	1,500	
Systemwide Asset Preservation	4,000	1

17

Governor's Recommendations by Agency, Project and Funding Source

	Governor's Recommendation	on
Metropolitan Council	neoonnendau	
I-35W Bus Rapid Transit Facilities	8,300	
Central Corridor Transitway	2,500	
Cedar Avenue Bus Rapid Transit (BRT)	5,000	
Metropolitan Regional Parks	11,700	
Military Affairs		
Asset Preservation	5,200	
Facility Life-Safety Improvements	1,000	Projects are financed sole
Range Lead Abatement and Conversion	1,029	with general obligation (G
Facility ADA Compliance	1,400	bonds, unless identified v the following notations:
Minnesota Historical Society		GF: General Fund Cash
Historic Sites Asset Preservation	4,000	TH: Trunk Highway Bond UF: User Financing
Historic Fort Snelling Museum and Revitalization	1,100	
Sesquicentennial County & Local Historic Preservation Grants	1,000	
History Center Visitor Services Upgrades	572	
Minnesota State Academies		
Asset Preservation	2,509	
Frechette Dormitory Renovation, Academy for the Deaf	5,557	
Minnesota State Colleges & Universities		
Higher Education Asset Preservation & Rehabilitation (HEAPR)	20,000	
MSU Mankato, Trafton Science Addition & Renovation	32,900	GO & UF
St. Cloud SU, Wick Science Addition & Renovation	14,000	GO & UF
Century CTC, New Science/New Library Building	19,900	GO & UF
Minneapolis CTC, Science & Health Renovation	18,874	GO & UF
St. Paul College, Transportation & Applied Technology Lab	3,000	GO & UF
Bemidji SU, Sattgast Science Addition & Renovation	700	GO & UF
MSC-SETC Red Wing, LRC, Student Service Renovation	4,855	GO & UF
Normandale CC, Classroom Renovation & Addition	5,125	GO & UF
Winona SU, Maxwell Hall Renovation	11,186	GO & UF
Systemwide - Science Lab & Applied Technology Initiative	5,140	GO & UF
Systemwide - Property Acquisition	6,850	GO & UF
Natural Resources		
Flood Hazard Mitigation Grants	9,000	
Dam Repair/Reconstruction/Removal	2,000	
Fish Hatchery Improvements	1,000	
Fisheries Acquisition and Improvement	4,000	
Large Scale Forest Conservation Easements	10,000	
Native Prairie Bank Easements and Development	1,000	
Scientific and Natural Area (SNA) Acquisition & Development	3,000	
State Forest Land Acquisition	4,000	
State Land Reforestation	4,000	
State Park Building Rehabilitation	3,000	
State Park Infrastructure Rehab and Natural Resources Restoration		
State Park and Recreation Area Acquisition	2,000	
State Trail Acquisition, Rehab and Repair	2,000	
Stream Protection and Restoration	2,000	
Water Access Acquisition, Development and Fishing Piers	3,000	
	,	
Waterfowl Habitat Structures	1,000	

Governor's Recommendations by Agency, Project and Funding Source

Natural Resources, continued	Governor's Recommendation	
Statewide Asset Preservation Buying Out Trust Fund Lands	2,000 1,000	
Off-Road Vehicle Recreation Area State Park Camper Cabins	1,500 2,000	UF UF
Perpich Center for Arts Education		
Asset Preservation	1,051	
Pollution Control Agency		
Closed Landfill Bonding	7,150	
Capital Assistance Program	4,000	
Transportation		
Mankato Headquarters Building	18,228	TH
Northstar Corridor Rail Project	60,000	
Local Bridge Replacement & Rehabilitation	30,000	
Local Road Improvement Grants Chaska Truck Station	10,000 6,949	TH
	0,949	
University of Minnesota		
Higher Education Asset Preservation & Rehabilitation (HEAPR)		
Carlson School of Management Expansion	26,600	GO & UF
Labovitz School of Business and Infrastructure	15,333	GO & UF
Science Teaching and Student Services	41,334	GO & UF GO & UF
Medical Biosciences Building/Infrastructure-Phase I	4,346	GU & UF
Veterans Homes Board		
Asset Preservation	6,000	
Minneapolis Emergency Power Repairs	2,457	
Luverne Dementia Unit/Wander Area	599	
Minneapolis Dining/Kitchen Renovation Fergus Falls Special Care Unit	5,331 637	
reigus rails Special Cale Offic	037	
Water & Soil Resources Board		
RIM Reserve Program and CREP II	30,150	GO & GF
Local Government Road Wetland Replacement	4,200	GO & GF
Zoological Gardens		
Asset Preservation	8,000	
Zoo Master Plan Design/Construction	13,000	
TOTAL, All Funds	897,195	

Projects are financed solely with general obligation (GO) bonds, unless identified with the following notations:

GF: General Fund Cash TH: Trunk Highway Bonding UF: User Financing

19